

股份代號 Stock Code: 1257

(於開曼群島註冊成立之有限公司) (Incorporated in the Cayman Islands with limited liability)

2021 ANNUAL REPORT 年報



Corporate Profile 公司簡介

情繁生態環境 築夢美麗中國

Devoted to Ecology and Environment for a Beautiful China

hina Everbright Greentech Limited ("Everbright Greentech" or the "Company" or together with its subsidiaries, the "Group") is a professional environmental protection service provider in China, with its businesses focusing on integrated biomass utilisation, hazardous and solid waste treatment, environmental remediation, solar energy and wind power, it listed on the Main Board of The Stock Exchange of Hong Kong Limited (the "Stock Exchange") on 8 May 2017 (Stock Code: 1257). Upholding its philosophy of leading the way through business innovations, Everbright Greentech took a pioneer role to introduce integrated urban and rural waste treatment project in Mainland China. Currently, the Company has its business coverage spanning across 15 provinces, autonomous region and Hong Kong Special Administrative Region ("Hong Kong") in China, and spreads far to Germany.

國光大綠色環保有限公司(「光大綠色環保」或「本公司」或連同其附屬公司「本集團」) 為中國專業環保服務提供者,專注於生物 質綜合利用、危廢及固廢處置、環境修復、光伏發 電及風電業務,於二零一七年五月八日在香港聯合 交易所有限公司(「聯交所」)主板上市(股份代號: 1257)。光大綠色環保堅持以業務創新引領發展, 率先在國內推出城鄉垃圾統籌處理項目。目前,本 公司業務覆蓋中國15個省份、自治區以及香港特別 行政區(「香港」),並遠播德國。

With strong support from China Everbright Group Limited ("China Everbright Group") and the controlling shareholder, China Everbright Environment Group Limited ("CEEGL"), and leveraging on its own extensive experience in the development and operation of diversified project portfolio as well as its unparalleled market expansion capability, the Group will continue to follow the instruction to be "Prudent, Proactive and Practical", bearing in mind its initial commitment and mission as it strives incessantly to become a leader in China's environmental business sector.

依託中國光大集團股份公司(「中國光大集團」)這一 堅實後盾及控股股東中國光大環境(集團)有限公司 (「光大環境」)的強力支持,憑藉開發及運營多元化 項目組合的豐富經驗和強大的市場拓展能力,本集 團將繼續堅持「穩、進、實」的發展思路,不忘初心, 牢記使命,為發展成為中國環保行業的翹楚不懈奮 鬥。



Contents 目錄←

Corporate Information 公司資料	2	Independent Auditor's Report 獨立核數師報告	145
Financial Highlights 財務摘要	4	Consolidated Statement of Profit or Loss 綜合損益表	153
Corporate Milestones 企業大事概要	6	Consolidated Statement of Comprehensive Income 綜合全面收益表	154
Chairman's Statement 主席報告	10	Consolidated Statement of Financial Position 綜合財務狀況表	155
Management Discussion and Analysis 管理層討論及分析	16	Consolidated Statement of Changes in Equity 綜合權益變動表	157
Summary of the Sustainability Report 可持續發展報告摘要	56	Consolidated Statement of Cash Flows 綜合現金流量表	159
Corporate Governance Report 企業管治報告	70	Notes to the Financial Statements 財務報表附註	162
Directors and Senior Management 董事及高級管理人員	109	Financial Summary 財務概要	287
Report of the Directors	118		

Corporate Information 公司資料

DIRECTORS

WANG Tianyi** (Chairman) QIAN Xiaodong* (Chief Executive Officer) YANG Zhiqiang* (Vice President) LO Kam Fan* (Chief Financial Officer) GUO Ying** SONG Jian** CHOW Siu Lui*** Philip TSAO*** YAN Houmin***

- Executive Director
- ** Non-executive Director
 *** Independent Non-executive Director

COMPANY SECRETARY

CHOW Wing Man

REGISTERED OFFICE

Cricket Square Hutchins Drive, PO Box 2681 Grand Cavman, KY1-1111 Cayman Islands

CORPORATE HEADQUARTERS AND PRINCIPAL PLACE OF BUSINESS IN HONG KONG

Room 3602, 36/F. Far East Finance Centre 16 Harcourt Road Hong Kong

PRINCIPAL BANKERS

Agricultural Bank of China Limited Bank of China (Hong Kong) Limited

Bank of China Limited

Bank of Communications Co., Ltd. Hong Kong Branch China Construction Bank (Asia) Corporation Limited

China Construction Bank Corporation China Development Bank Corporation

China Everbright Bank Co., Ltd., Hong Kong Branch

Far Eastern International Bank Co., Ltd., Hong Kong Branch

Hang Seng Bank (China) Limited

Industrial and Commercial Bank of China Limited

Industrial and Commercial Bank of China (Asia) Limited

Industrial Bank Co., Ltd.

Mizuho Bank, Ltd., Hong Kong Branch

Nanyang Commercial Bank Limited

OCBC Wing Hang Bank Limited

Postal Savings Bank of China Co., Ltd.

Taipei Fubon Commercial Bank Co., Ltd.

The Bank of East Asia, Limited

董事

王天義**(主席) 錢曉東*(行政總裁) 楊志強*(副總裁) 盧錦勳*(財務總監) 郭穎** 宋儉** 鄒小磊*** 曹為實*** 嚴厚民***

公司秘書

周詠零

註冊辦事處

Cricket Square Hutchins Drive, PO Box 2681 Grand Cayman, KY1-1111 Cayman Islands

公司總部 及香港主要營業地點

香港 夏慤道16號 遠東金融中心 36樓3602室

主要往來銀行

中國農業銀行股份有限公司

中國銀行(香港)有限公司

中國銀行股份有限公司

交通銀行股份有限公司(香港分行)

中國建設銀行(亞洲)股份有限公司

中國建設銀行股份有限公司

國家開發銀行股份有限公司

中國光大银行股份有限公司香港分行

遠東國際商業銀行股份有限公司香港分行

恆生銀行(中國)有限公司

中國工商銀行股份有限公司

中國工商銀行(亞洲)有限公司

興業銀行股份有限公司

瑞穗銀行有限公司(香港分行)

南洋商業銀行有限公司

華僑永亨銀行有限公司

中國郵政儲蓄銀行股份有限公司

台北富邦商業銀行股份有限公司

東亞銀行有限公司

SOLICITORS

Grandall Law Firm (Beijing) Zhonglun W&D Law Firm (Shenzhen) Li & Partners

AUDITOR

Ernst & Young
Registered Public Interest Entity Auditor

PRINCIPAL SHARE REGISTRAR AND TRANSFER OFFICE

Conyers Trust Company (Cayman) Limited Cricket Square Hutchins Drive, PO Box 2681 Grand Cayman, KY1-1111 Cayman Islands

HONG KONG BRANCH SHARE REGISTRAR

Tricor Investor Services Limited Level 54, Hopewell Centre 183 Queen's Road East Hong Kong

WEBSITE

www.ebgreentech.com

PUBLIC RELATIONS

Citigate Dewe Rogerson

SHARE INFORMATION

Listed on the Main Board of The Stock Exchange of Hong Kong Limited

Stock Code: 1257

律師

國浩律師(北京)事務所 北京市中倫文德(深圳)律師事務所 李偉斌律師行

核數師

安永會計師事務所 註冊公眾利益實體核數師

主要股份過戶登記處

Conyers Trust Company (Cayman) Limited Cricket Square Hutchins Drive, PO Box 2681 Grand Cayman, KY1-1111 Cayman Islands

股份過戶登記香港分處

卓佳證券登記有限公司 香港 皇后大道東183號 合和中心54樓

電子網址

www.ebgreentech.com

公關顧問

哲基傑訊

股份資料

香港聯合交易所有限公司 主板上市

股份代號:1257

Financial Highlights 財務摘要

		2021 二零二一年 HK\$'000 港幣千元	2020 二零二零年 HK\$'000 港幣千元	Percentage Change 百分比 變動
RESULTS	業績			
Revenue	收益	8,446,999	9,835,376	-14%
EBITDA ⁽¹⁾	除利息、税項、折舊			
	及攤銷前盈利(1)	2,837,942	3,064,595	-7%
Profit attributable to equity	本公司權益股東應佔盈利			
shareholders of the Company		1,110,385	1,502,532	-26%
Return on shareholders' equity (%)	股東資金回報(%)	8.40	13.10	-4.70 ppt
Basic earnings per share (HK cents)	每股基本盈利(港仙)	53.74	72.72	-26%
FINANCIAL POSITION	財務狀況			
Total assets	資產總額	40,539,581	35,264,668	15%
Total liabilities	負債總額	26,394,214	22,397,827	18%
Equity attributable to equity	本公司權益股東應佔權益			
shareholders of the Company		13,761,195	12,524,282	10%
Net asset value per share	本公司權益股東應佔每股			
attributable to equity shareholders	資產淨值(港幣元)			
of the Company (HK\$)		6.66	6.06	10%
Cash and bank balances	現金及銀行結餘	2,644,110	2,727,053	-3%
Gearing ratio ⁽²⁾ (%)	資產負債比率⑵(%)	65.11	63.51	1.60 ppt
Current ratio (%)	流動比率(%)	137.50	156.20	-18.70 ppt

⁽¹⁾ EBITDA is the profit for the year before deduction of interest, taxation, depreciation and amortisation.

Gearing ratio is calculated by total liabilities over total assets.

EBITDA即本年度除利息、税項、折舊及攤銷前盈利。 資產負債比率是按負債總額除以資產總額計算。

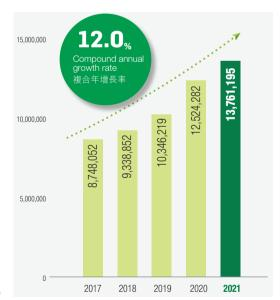
⁽²⁾ (1) (2)





EQUITY ATTRIBUTABLE TO EQUITY SHAREHOLDERS OF THE COMPANY HK\$'000

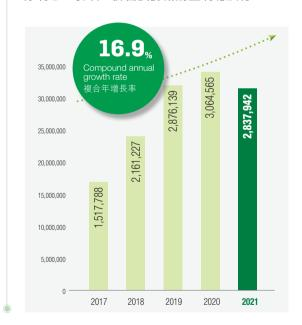
本公司權益股東應佔權益 港幣千元



EBI

EBITDA HK\$'000

除利息、税項、折舊及攤銷前盈利 港幣千元



Corporate Milestones 企業大事概要



January 2021

 Gutian Waste-to-energy Project in Fujian Province was completed and commenced operation

February 2021

- Signed the heat supply supplementary agreement of Zhongxiang Integrated Biomass and Waste-to-energy Project in Hubei Province for an additional heat supply capacity of 330,000 tonnes per year
- Received the "Best in ESG Awards Main Board Small Market Capitalisation" and "Best in Reporting Awards — Main Board — Small Market Capitalisation" in the BDO ESG Awards 2021

March 2021

 Acquired 60% equity interests in Everbright Kellon Green Energy Limited (formerly known as Kellon Green Energy Limited) to expand our solar energy project business to Hong Kong for the first time

April 2021

- Successfully issued the first asset-backed notes ("ABN")
 based on receivables in connection with additional
 subsidies for renewable energy power prices of the state
 (the "State Subsidies") with an issue amount of RMB589
 million in further diversification of our financing options
- Shayang Integrated Biomass and Waste-to-energy Project (Waste-to-energy) in Hubei Province was completed and commenced operation

May 2021

- Lintao Waste-to-energy Project in Gansu Province and Dali Waste-to-energy Project in Shaanxi Province successively passed the "72+24-hour" test run, were completed and commenced operation
- Signed for Carbon Neutrality and Urban Environmental Stewardship Project in Jiangsu Province followed by implementation of the first County-wide Solar Energy Advancement Project in Feng County in December 2021

June 2021

- Signed for Xuzhou End-of-Life Tyre Integrated Utilisation in Jiangsu Province
- The first Songyang Integrated Hazardous Waste Treatment Project in Zhejiang Province was completed and commenced operation
- Signed for Zhongjiang Integrated Biomass and Waste-to-energy Project (Waste-to-energy) in Sichuan Province



2021年1月

• 福建省古田垃圾發電項目建成投運

2021年2月

- 簽訂湖北省鐘祥生物質及垃圾發電一體 化項目供熱補充協議,新增供熱能力每 年33萬噸
- 榮獲BDO環境、社會及管治大獎2021中的「ESG最佳表現大獎 主板小型市值」及「最佳ESG報告 主板小型市值」 獎項

2021年3月

收購光大佳安綠色能源有限公司(前稱 佳安綠色能源有限公司)60%股權,將光 伏發電項目業務版圖首次延伸至香港

2021年4月

- 成功發行首單以國家可再生能源電價附加補助資金(「國補」)應收賬款為基礎的資產支持票據(「資產支持票據」),發行規模為人民幣5.89億元,進一步豐富融資渠道
- 湖北省沙洋生物質及垃圾發電一體化項目(垃圾發電)建成投運

2021年5月

- 甘肅省臨洮垃圾發電項目及陝西省大荔 垃圾發電項目相繼通過「72+24小時」試 運行並建成投運
- 簽署江蘇省碳中和及城市環境管家項目,並於2021年12月在豐縣落地首個光 伏整縣推進項目

2021年6月

- 簽署江蘇省徐州廢舊輪胎綜合利用項目
- 浙江省松陽首個危廢綜合處置項目建成 投運
- 簽署四川省中江生物質及垃圾發電一體 化項目(垃圾發電)



July 2021

- Haimen Integrated Solid Waste Treatment Project in Jiangsu Province was completed and commenced operation
- Successfully issued the nation's first carbon-neutral and rural vitalisation green panda medium-term notes for an amount of RMB1 billion to provide long-term financial assurance for the Company's sustainable development

August 2021

- Received the "EcoChallenger" certificate and the "3 Years +
 EcoPioneer" logo in the "BOCHK Corporate Environmental
 Leadership Awards 2020" jointly organised by the
 Federation of Hong Kong Industries and Bank of China
 (Hong Kong) Limited
- Received the Green and Sustainable Finance Certification Scheme Certificate 2021 for "Pre-issuance Stage of Green Bond (Use of Proceeds Instrument)" from Hong Kong Quality Assurance Agency

September 2021

 Signed for Huai'an Integrated Biomass and Waste-to-energy Project (Waste-to-energy Phase II) in Jiangsu Province and Mianzhu Integrated Biomass and Waste-to-energy Project (Waste-to-energy Phase II) in Sichuan Province

October 2021

- Wenling Integrated Hazardous Waste Treatment Project (Phase I) in Zhejiang Province was completed construction
- Received the "Best Case Study Award of Corporate Governance of China Enterprise 2021" in the "Gold ESG Awards 2021" presented by Cailianpress
- Entrusted underlying assets for the amount of RMB193 million to JIC Trust Company Limited

December 2021

- Received the "Special Mention for ESG in the Non-Hang Seng Index (Small Market Capitalization) Category" in the "Best Corporate Governance & ESG Awards 2021" presented by the Hong Kong Institute of Certified Public Accountants ("HKICPA")
- Huangshi Integrated Hazardous Waste Treatment Project in Hubei Province was completed construction, the largest venous industrial park project invested in and built by Everbright Greentech
- Zhangjiagang Hazardous Waste Incineration Project and Hazardous Waste Landfill Project in Jiangsu Province were completed and commenced operation



2021年7月

- 工蘇省海門固廢綜合處置項目建成投運
- 成功發行全國首單碳中和及鄉村振興綠 色熊貓中期票據,發行規模為人民幣10 億元,為本公司可持續發展提供長遠的 資金保障

2021年8月

- 榮獲香港工業總會與中國銀行(香港)有限公司聯合主辦的「中銀香港企業環保領先大獎2020」的「環保優秀企業」證書及「3年+環保先驅」標誌
- 獲香港品質保證局頒發「綠色貸款(有特定募集資金用途的工具)的發行前階段」 綠色和可持續金融認證計劃證書2021

2021年9月

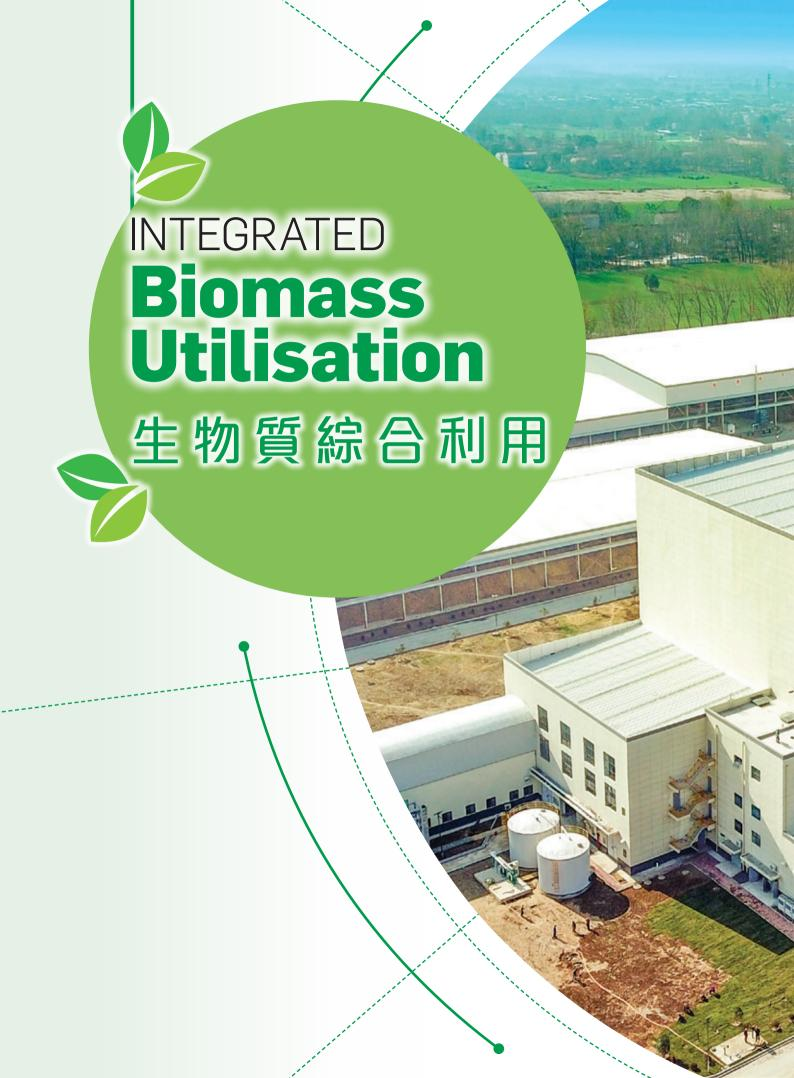
 簽署江蘇省淮安生物質及垃圾發電一體 化項目(垃圾發電二期)及四川省綿竹生 物質及垃圾發電一體化項目(垃圾發電 二期)

2021年10月

- 浙江省溫嶺危廢綜合處置項目一期建成 完工
- 榮獲財聯社頒發的「2021年度中國企業 ESG「金E獎」評選」的「2021中國企業 ESG最佳公司治理案例獎」
- 向中建投信託股份有限公司委託價值為 人民幣1.93億元的基礎資產

2021年12月

- 榮獲香港會計師公會(「香港會計師公會」)頒發的「2021最佳企業管治及ESG大獎」的「ESG報告評判嘉許 非恆生指數成份股(小市值)組別」
- 光大綠色環保投資建設最大規模的靜脈 產業園項目一湖北省黃石危廢綜合處置 項目建成完工
- 江蘇省張家港危廢焚燒項目及危廢填埋 項目建成投運





Chairman's Statement 主席報告

REINFORCING PRINCIPAL BUSINESSES AND PREPARING FOR TRANSFORMATION

Exploring New Business Frontiers

穩主業、謀轉型

探索業務新領域



"Following the inclusion of 'carbon peak' and 'carbon neutrality' ("Dual Carbon") in the overall ecological civilisation planning, the development of ecological civilisation in China has entered a new phase of synergistic governance in 'waste reduction' and 'carbon reduction'. The nation's '14th Five-Year Plan' period has become a critical five-year period for China's sustained effort to improve its ecological quality, as well as a crucial period and window for the ongoing battle against pollution in order to attain carbon peak by 2030. In this new development period, the environmental industry will become an increasingly prominent sector in social and economic development. As a builder and participant in the development of the ecological civilisation, Everbright Greentech will establish itself in transformative development and bring its endogenic vibrancy into play in adherence to the corporate mission of being 'Devoted to Ecology and Environment for a Beautiful China' and the corporate vision of endeavouring to 'Create Better Investment Value and Undertake More Social Responsibility', focusing on the Dual Carbon goals and persisting in an innovation-driven approach as it seeks to reinforce its principal businesses and foundation while grasping firmly the abundant opportunities for development in the industry to drive the long-term development of the Company with an exalted profile, higher standards and superior management."

「隨著『碳達峰』、『碳中和』(「雙碳」)納入生態文明建設整體佈局,中國的生態文明建設事業進入『減污』與『降碳』協同治理的新階段。國家『十四五』成為中國持續改善生態環境質量的關鍵五年,也是繼續深入打好污染防治攻堅戰,實現二零三零年前碳達峰的關鍵期和窗口期。新的發展時期,環保行業在社會經濟發展中的位置也變得越來越突出。作為生態文明建設事業的建設者和參與者,光大綠色環保將秉承『情繁生態環境,築夢美麗中國』的企業使命和『創造更多投資價值,承擔更多社會責任』的企業追求,立足轉型發展,激發內生活力,聚焦雙碳目標,堅持創新引領,著力固本強基,牢牢抓住行業發展的廣闊商機,以更高的格局、更高的標準、更優的管理推動本公司長足發展。」

Chairman 主席

WANG Tianyi
王天義

Chairman's Statement 主席報告

Dear Shareholders,

Year 2021 has been a most extraordinary year for the Chinese economy. During the year, the COVID-19 pandemic continued to plague the world. Against the backdrop of increasingly complicated global economic trends, China was actively coordinating epidemic prevention and control on one hand and economic and social development on the other, as it bucked the overall trend to report economic recovery and robustly advanced towards qualitative development, assuring a sound commencement for the nation's "14th Five-Year Plan" with strong resilience and momentum in a solid stride towards the comprehensive development of a modernised socialist nation.

Year 2021 has been a significant milestone for the development of China's ecological civilisation. During the year, China made the historic move of including Dual Carbon in its overall planning for the development of ecological civilisation, calling for faster establishment of a sound economic regime compatible with green and low-carbon circular development. A number of regulations were promulgated and implemented in relation to the timetable and roadmap for emission reduction, complemented by a range of policies and measures, while the national carbon trading market was re-opened. Under the Dual Carbon strategy, "waste and carbon reduction" as well as "efficiency enhancement through synergy" were promoted as the focus for advancing qualitative economic development, giving rise to unprecedented development opportunities for the environmental industry.

尊敬的各位股東:

二零二一年是中國經濟極不平凡的一年。這一年,新冠病毒疫情繼續在全球流行。在世界經濟走勢趨於複雜的背景下,中國積極統籌疫情防控和經濟社會發展,實現經濟逆勢復甦,朝著高品質發展的方向破浪前行,以強大的韌性、奮進的姿態,實現國家「十四五」規劃良好開局,邁出全面建設社會主義現代化國家的堅實步伐。

二零二一年是中國生態文明建設具有里程碑意義的一年。這一年,中國歷史性地將雙碳納入生態文明建設整體佈局,提出加快建立健全綠色低碳循環發展的經濟體系。圍繞減排目標的時間表和路線圖,先後頒佈和落地實施多項制度辦法,配套出台一系列政策措施,並重啟全國碳交易市場。在雙碳戰略的下,推動「減污降碳」與「協同增效」,成為促進經濟高質量發展的著力點,環保行業迎來前所未有的發展良機。

Chairman's Statement 主席報告

Year 2021 has also been a year of hard-earned progress for Everbright Greentech. During the year, we held firm to our goals and the operation-oriented approach with unwavering commitment to our primary objectives. We tackled the market and policy influence by reinforcing principal businesses and preparing the transformation. We made continuous efforts to enhance the operational quality of our existing businesses and explore new ones, emphasising prudence in actions and preservation of our strengths. During the year, we endeavoured to achieve new breakthrough in business transformation with a special focus on the Dual Carbon strategy; strive for operational stability and sustainability with a special focus on quality and efficiency enhancement; and reinforce our principal businesses with a special focus on resources and market. Thanks to the diligent effort of all staff members at Everbright Greentech, the heat supply market of the integrated biomass utilisation business was further expanded, while further success for the end-of-life tyre disposal project was reported. In our first move to deploy in the solar energy market since our listing, we made our business debut in Hong Kong, while exploring a variety of novel businesses to stock up ample power for our transformative development.

Year 2021 has been a year of value creation for Everbright Greentech. During the year, we continued to enhance our competence in environmental, social and governance ("ESG") in tandem with the mission of being "Devoted to Ecology and Environment for a Beautiful China", as we endeavoured to incorporate the philosophy of economic, environmental and social sustainability into our business and management practices and deliver value to the Company. As an established environmental business, we actively promoted energy conservation and emission reduction in ongoing contribution to the cause of waste and carbon reduction. We continued to fulfill our responsibility in opening our environmental facilities to the public as part of our effort to promote and publicise concepts and knowledge in ecological and environmental protection, earning critical acclaim from the community. In recognition of the Company's contributions in serving the nation's development of ecological civilisation and undertaking social responsibility, Everbright Greentech received the "EcoChallenger" certificate in the "BOCHK Corporate Environmental Leadership Awards 2020" jointly organized by the Federation of Hong Kong Industries and Bank of China (Hong Kong) Limited, as well as the "Special Mention for ESG in the Non-Hang Seng Index (Small Market Capitalization) Category" in the "Best Corporate Governance and ESG Awards 2021" presented by the HKICPA in 2021.

二零二一年是光大綠色環保創造價值的一年。這 一年,我們秉持「情繫生態環境,築夢美麗中國」 的使命,繼續加強環境、社會及管治(「環境、社 會及管治」)能力建設,致力將經濟、環境及社會 可持續發展理念融入業務和管理常規之中,並為 本公司創造價值。我們立足環保事業,積極推動 節能減排,持續為減污與降碳提供助力。我們一 如既往推動環保設施向公眾開放責任,持續對外 宣傳和普及生態環保理念和知識,收獲來自社會 各界的高度評價。憑藉本公司在服務國家生態文 明建設及承擔社會責任方面的貢獻,二零二一 年,光大綠色環保榮獲香港工業總會與中國銀行 (香港)有限公司聯合主辦的「中銀香港企業環保 領先大獎2020」的「環保優秀企業」証書及獲得香 港會計師公會頒發的「2021最佳企業管治及ESG 大獎」的「ESG報告評判嘉許 - 非恆生指數成份 股(小市值)組別」。

Chairman's Statement 主席報告

Riding with the wind to challenge uncharted horizons. Year 2022 is a year of intensive implementation and execution of the nation's "14th Five-Year Plan", as well as a crucial year for the nation's roll-out of the Dual Carbon strategic plan. Everbright Greentech will conduct research on policies and market developments in a proactive manner and seize opportunities for development arising in the progress of the nation's "14th Five-Year Plan" and Dual Carbon strategy, in a bid to cement our leading position in the industry and step up with the development of new markets. We will be engaged in proactive participation and pre-emptive planning, in order to maintain stable operation of our existing businesses while actively fostering new niches for business growth. The Group will facilitate management efficiency by enhancing end-to-end management of its operating activities. Meanwhile, we will continue to increase our investment in innovation to ensure stable development of our principal businesses while advancing transformation, as we seek to deliver sustainable return to investors and contribute our strengths to the ecological and environmental protection.

浩渺行無極,揚帆但信風。二零二二年是國家「十四五」規劃密集落地之年,也是國家開啟雙碳戰略佈局的關鍵之年。光大綠色環保將積極研判政策與形勢,把握國家「十四五」規劃和雙碳戰略位,加快開拓新的市場,主動參與、先期謀劃,保持現有業務穩定經營的同時,積極培養新的報長點。本集團將通過強化經營活動的全流程管理釋放管理效能,持續加大創新投入,繼續穩主業、促轉型,為廣大投資者創造可持續回報,為生態環保事業貢獻光大力量。

On behalf of the Group and the board of directors (the "Directors") of the Company (the "Board"), I would like to express my most sincere gratitude to all the shareholders, investors and business partners for their support and encouragement. Sincere appreciation is also due to the Directors, the management team and all other staff members for their concerted effort which has underpinned Everbright Greentech's stable and sustainable development.

承蒙各方的支持與鼓勵,本人謹代表本集團和本公司董事(「董事」)會(「董事會」)向全體股東、廣大投資者、合作夥伴致以最誠懇的感謝。感謝各位董事、管理層以及全體員工,光大綠色環保因有你們的齊心協力才能行穩致遠!

WANG TIANYI

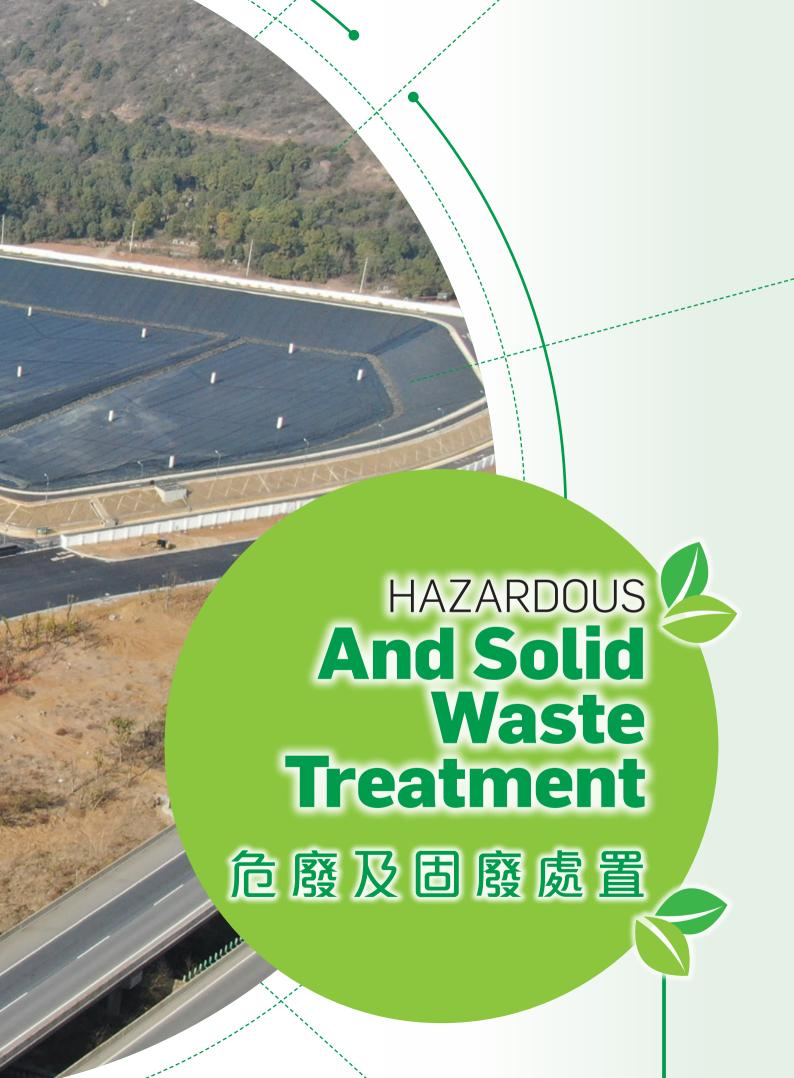
Chairman Hong Kong, 8 March 2022

王天義

主席

香港,二零二二年三月八日





OPERATING RESULTS

In 2021, the epic changing international scene was evolving at an increasing pace, while the once-in-a-century pandemic continued to ravage. Thanks to the substantial progress in vaccination across various countries, coupled with stimulus measures which had a boosting effect on retail spending and investment, the world economy negotiated a trend-bucking recovery amidst complicated international situations. As the first major economy to emerge from the shadow of the epidemic with the most comprehensive recovery in industrial chain, China provided a strong driving force for global economic recovery with its rapid economic pick-up and became a new engine heralding world economic growth, particularly through active promotion of the low-carbon green economic development model.

Reviewing 2021, the Chinese government unprecedentedly included Dual Carbon in its overall planning for the construction of ecological civilisation and developed a new "low-carbon green industry" in terms of policy, market and technology with consistently enriched substance. In connection with policy, the building of "1+N" policy regime was accelerated and the timetable and roadmap for Dual Carbon targets were planned. In connection with the market, a system of carbon trading rules was developed and improved and the China Carbon Emission Trade Exchange and its first contract fulfillment cycle was officially commenced. In connection with the technology, the "Action Plan for Technology-supported Carbon Peak and Carbon Neutrality" was drafted in a bid to create breakthrough with a special focus on critical low-carbon green technologies. The combined effect of these factors has rendered the low-carbon green industry a new blue ocean market. With its double attributes of pollution alleviation and carbon reduction in close tandem with the national Dual Carbon development strategy, the environment business continues to embrace favorable opportunities for development.

經營業績

二零二一年,百年變局加速演進,世紀疫情持續延宕。得益於各國在疫苗接種方面取得重要進展,有力的刺激措施對消費和投資起了提振作用,世界經濟在錯綜複雜的國際形勢中逆勢復甦。作為最早走出疫情陰霾,產業鏈恢復最完善的主要經濟體,中國經濟快速回暖為世界經濟復甦注入強大動能,尤其是積極倡導的綠色低碳經濟發展模式,成為引領世界經濟增長的新引擎。

As a provider of specialised environmental protection services in China, the Group laid out plans for a new phase of qualitative development and achieved steady development in various business segments in 2021, persisting in prudent progress with a special focus on management enhancement and emphasis on innovation- and reform-driven measures in ongoing firm adherence to the corporate mission of being "Devoted to Ecology and Environment for a Beautiful China" and the corporate vision of endeavouring to "Create Better Investment Value and Undertake More Social Responsibility".

作為一家中國專業環保服務提供商,二零二一年,本集團繼續秉承「情繫生態環境,築夢美麗中國」的企業願景,踐行「創造更好投資價值,承擔更多社會責任」的企業追求,堅持穩中求進, 聚焦管理提升,突出創改驅動,為新一輪高質量發展謀篇佈局,實現各項業務穩健發展。

The Group is principally engaged in the businesses of integrated biomass utilisation, hazardous and solid waste treatment, environmental remediation, solar energy and wind power. As of 31 December 2021, the Group had 136 environmental protection projects with a total investment of approximately RMB32.669 billion and had undertaken 42 environmental remediation projects, with a total contract amount of approximately RMB1.165 billion.

本集團主營業務包括生物質綜合利用、危廢及固廢處置、環境修復、光伏發電及風電等。截至二零二一年十二月三十一日,本集團已落實環保項目136個,總投資額達約人民幣326.69億元,累計承接環境修復項目42個,涉及總合同金額約人民幣11.65億元。

In terms of market development, the Group was engaged in full-gear efforts towards business transformation. The integrated biomass utilisation business has been transforming towards a value-added business model, while continuous progress was made in the heat supply market. The hazardous and solid waste treatment business was steadily transforming to the role of an industrial environmental protection service provider alongside the end-of-life tyre disposal project obtaining further success. In our first move to deploy in the solar energy market since our spinoff listing, we expanded our distributed rooftop solar energy business by advancing projects on a county-wide basis, while making our business debut in the Hong Kong market. Moreover, the Group engaged in in-depth research of market opportunities in the strategic context of Dual Carbon in an active bid to explore new commercial models and growth niches.

市場拓展方面,本集團全力推動轉型發展。生物質綜合利用業務向高附加值方向轉型,供熱市場開發工作持續推進;危廢及固廢處置業務穩步向工業環保服務商轉型,廢舊輪胎處置項目再下一城;並自分拆上市以來首次佈局光伏市場,拓展分佈式屋頂光伏整縣推進項目,業務版圖首次延伸至香港地區。此外,本集團深入研究雙碳戰略背景下的市場機遇,積極探索新的商業模式,謀求打造新的增長極。

During the year under review, the Group secured 17 new projects and entered into 2 supplementary agreements for biomass heat supply, involving an additional total investment of approximately RMB1.2 billion and environmental remediation projects with a contract amount of approximately RMB150 million. Such new projects included 3 integrated biomass utilisation projects, 1 hazardous and solid waste treatment project, 13 solar energy projects and 6 environmental remediation projects. In terms of project scale, our capacity for power generation was increased by 39.07 MW, daily household waste processing capacity was increased by 1,300 tonnes, while our designed capacity for steam supply and hazardous and solid waste treatment were increased by approximately 600,000 tonnes and 100,000 tonnes per annum, respectively.

2份生物質供熱補充協議,涉及新增總投資額約人民幣12億元及環境修復項目合同總金額約人民幣1.50億元。新項目包括3個生物質綜合利用項目、1個危廢及固廢處置項目、13個光伏發電項目和6個環境修復項目。項目規模方面,新增發電裝機規模39.07兆瓦,新增生活垃圾處理能力約每日1,300噸,新增設計蒸汽供應能力約每年60萬噸,新增危廢及固廢設計處理能力約每年10萬噸。

於回顧年度內,本集團共取得17個新項目及簽署

In terms of project construction, the Group continued to ensure steady progress in the construction work of its projects in adherence to the 7 principles of "productivity, efficiency, quality, cost-effectiveness, legitimacy, safety and integrity", deliberating and exploring new construction plans to accommodate new project types. During the year under review, 17 new projects started implementation while 28 projects had completed construction and commenced operation. As at 31 December 2021, the Group had 23 projects under construction or implementation, including 10 hazardous and solid waste treatment projects and 13 environmental remediation projects. With a strong emphasis on construction safety, construction quality and work scheduling for projects under construction, the Group has enhanced safety management at project sites through ongoing optimisation of its construction management system and framework.

工程建設方面,本集團貫徹工程建設「多快好省法安廉」七字訣,針對新的項目類型鑽研和探索新的施工方案,穩步推進旗下項目工程建設。於回顧年度內,新執行或開工項目17個,完工及投運項目28個。於二零二一年十二月三十一日,本集團在建或執行中的項目共23個,包括10個危廢及固廢處置項目及13個環境修復項目。本集團高度重視在建項目施工安全、建造品質和建設進度,通過不斷優化工程管理制度架構,提高施工現場管理水平。

In terms of technology research and development, the Group emphasises technological innovation as the driving force for the Company's development, as all technological research underway are in tandem with the requirements of the Company's business transformation. During the year under review, the Group's research effort focused on carbon neutrality, solar energy storage and charging integration, recycled use of bulk industrial solid waste, remediation of old landfill sites, end-of-life tyre recycling and incineration of hazardous waste with high sulphuric and halogenic contents, which provided support for the technical feasibility of its new business categories. During the year under review, the project for the "Development and Application of Safe, Clean and Efficient Incineration Technology for General Combustible Industrial Solid Waste", an international cooperation project in technology innovation of the Group under the National Key Research and Development Programme, commenced successfully with preliminary completion of interim tasks. As of 31 December 2021, the Group held 205 authorised patents, including 25 invention patents, 175 utility model patents, and 5 software copyrights.

In terms of operational management, the Group is committed to enhancing its operational safety level by improving the quality and efficiency of its project operations through delicacy management. During the year under review, the Group rolled out trial operations of autonomous fuel intake and storage projects for 5 integrated biomass utilisation projects and explored means to curb fuel prices and improve fuel quality, providing assurance for the new model of fuel supply. To enhance operating efficiency, the Group rolled out benchmarking management on all fronts during the year under review to procure the application of uniform, standardised, timely and accurate key benchmarks for the production management system, whereby benchmarking and ranking among commenced projects were conducted regularly such that backward projects would benchmark themselves against advanced counterparts to make up for the gap so as to improve their economic efficiency for a more solid foundation for delicacy management. During the year under review, the Group continued to deepen the implementation of its environmental, safety, health and social responsibility ("ESHS") management system by drafting safety management standards for high-risk operations to supplement the regime of safety management systems. In-depth effort was made to the commencement of investigation and treatment of hazards to reduce the risk of accidents. Information on pollutant discharge by project companies was monitored on a real-time basis to facilitate environmental management in a more regulated manner and assist in the Company's effective management of ESG risks.

運營管理方面,本集團致力於通過精細化管理提 高項目運營質量和運營效率,增強安全運營等 級。於回顧年度內,本集團針對旗下5個生物質 綜合利用項目開展燃料自主收儲試點,探索壓降 燃料價格,提高燃料質量,保障燃料供應的新模 式;為提高運營效率,本集團於回顧年度內全面 開展運行對標管理工作,推進生產管理系統主要 指標的統一及規範,做到及時與準確,定期組織 開展項目間對標排名,促進落後項目對標先進項 目,彌補差距,從而提升經濟效益,做到夯實精 細化管理基礎。於回顧年度內,本集團繼續深化 落實環境、安全、健康及社會責任(「ESHS」)制 度,編寫高風險作業安全管理標準,完善安全管 理制度體系;深入開展隱患排查治理工作,降低 事故風險;實時跟蹤項目公司污染物排放信息, 規範環境管理,協助本公司有效管理環境、社會 及管治相關風險。

20

Management Discussion and Analysis 管理層討論及分析

In terms of risk management, the Group has applied risk assessment in the full process of market development, project construction and project operation, and has consistently enhanced the effectiveness of its risk assessment and its risk management standard. During the year under review, the Group formulated "Greentech Risk Appetite 2021" and conducted comprehensive risk inspection of its project companies. Risk statistics and audit on various aspects such as contract management and performance, financial management, production safety and emission compliance, among others, were conducted and a "Risk and Internal Control Management Report" was drawn up to furnish recommendations in operations and compliance to the project companies. During the year under review, the Group achieved notable results in risk management by drawing on the prospective and precautionary natures of risk management.

In 2021, the Group's operating activities were considerably affected by the pandemic. As a result of delays in the export trade for plate materials owing to the pandemic, the supply of processing residues such as bark and scrap among raw materials required in the integrated biomass utilisation business decreased and fuel prices were on the rise. Affected by the suspension or reduced production of upstream waste-generating enterprises, the volume and unit price for processing of the hazardous and solid waste treatment business registered declines. To address these impacts, the Group conducted trial operation of a voluntary biomass fuel collection and storage system to develop a model of fuel acquisition directly connected to the source of fuel supply, in order to safeguard fuel supply and lower fuel prices. The hazardous and solid waste treatment business maintained its customer resources through regional modulation centres on the back of the "major customer" regime, while enhancing information and resource sharing among marketing staff of various projects to increase market shares.

風險管理方面,本集團將風險評估應用於市場拓展、工程建設和項目運營全流程,並不斷增強風險評估效果,提高風險管理水平。於回顧年度內,本集團編製《綠色環保2021年度風險偏好》,對旗下項目公司進行了全面性風險檢查,並開展了風險點統計工作,圍繞合同管理與履行、財務管理、安全生產、達標排放等多個方面進行審計,並已記錄在《風險及內控管理報告》,以此向各項目公司提出運作及經營合規方面的建議。於回顧年度內,本集團切實發揮風險管理的前瞻性和預警作用,風險管控效果顯著。

二零二一年,疫情對本集團經營活動帶來一定程度的影響。由於疫情使板材出口貿易受阻,生物質綜合利用業務所需的原料中樹皮、邊角料等加工剩餘物減少,燃料價格上漲。危廢及固廢處置業務受到上游產廢企業停工或減產影響,處理單價有所下滑。針對這些影響,本集團試點生物質燃料自主收儲體系,建立直接與燃料供應源頭聯繫的燃料收購模式,保障燃料供應,降低燃料價格。危廢及固廢處置業務依託「大客戶」體系,通過區域調度中心維護客戶資源,加強項目間市場拓展人員的資訊互通、資源分享,提升市場佔有率。

In 2021, the Group continued to enhance the development of its ESG competence and fulfill its social responsibility as an established environmental business and contribute its strengths to China's green and sustainable development, winning critical acclaim from the community. During the year under review, the Group received the "EcoChallenger" certificate and the "3 Years + EcoPioneer" logo in the "BOCHK Corporate Environmental Leadership Awards 2020" jointly organised by the Federation of Hong Kong Industries and Bank of China (Hong Kong) Limited, was awarded the "Special Mention for ESG in the Non-Hang Seng Index (Small Market Capitalization) Category" in the "Best Corporate Governance and ESG Awards 2021" presented by the HKICPA, received the "Best Case Study Award of Corporate Governance of China Enterprise 2021" in the "Gold ESG Awards 2021" by Cailianpress, and the "Most Investment Value Award in the Greater Bay Area" in "The Greater Bay Area Navigation Award" by Hong Kong Ta Kung Wen Wei Media Group.

As a member of the Standing Executive Committee of the Biomass Energy Branch of China Association for the Promotion of Industrial Development ("BEIPA"), the Group worked in tandem with BEIPA in the development of "Group Standards under the Voluntary Greenhouse Gas Emission Reduction Audit Guide for Biomass Energy and Power Generation Projects" during the year under review to support the national initiatives of Dual Carbon. To ensure healthy and sustainable development of the industry, we have formulated the "Propositions Relating to Regulations for Automatic Monitoring Data Marking of Pollutant Discharge Entities in Thermal Power, Cement and Paper Industries (Trial)" for timely submission to competent industry authorities. With a strong emphasis on close liaison with industry associations and competent industry authorities, the Group is committed to driving qualitative development of the industry as a whole through industry associations.

二零二一年,本集團繼續加強環境、社會和管治能力建設,立足環保事業,承擔社會責任,為中國的綠色可持續發展事業貢獻自己的力量,受到社會的廣泛讚譽。於回顧年度內,本集團榮獲主業總會與中國銀行(香港)有限公司聯合主辦的「中銀香港企業環保領先大獎2020」的「環保養秀企業」證書及「3年+環保先驅」標誌;獲得香港會計師公會頒發的「2021最佳企業管治及ESG大獎」的「ESG報告評判嘉許一非恆生指數成份股(小市值)組別」;榮獲財聯社舉辨的「2021年度中國企業ESG『金E獎』評選」中「2021中國企業最佳公司治理案例獎」的殊榮;及香港大公文匯傳媒集團主辦的「領航『9+2』第二屆粵港澳大灣區最具投資價值獎」的殊榮。

作為中國產業發展促進會生物質能產業分會(「生物質能產業促進會」)的常務理事單位,於回顧年度內,本集團配合生物質能產業促進會,開發《生物質能發電項目溫室氣體自願減排核算指南團體標準》,為國家雙碳提供助力;為保證行業健康可持續發展,編製了《關於對《火電、水泥和造紙行業排污單位自動監測數據標記規則(試行)》的相關建議》,並適時呈遞行業主管部門。本集團重視與行業協會及行業主管部門的聯繫,致力於通過行業協會推動行業整體向更高質量發展。

The Group firmly believes that commitment to public accountability and acceptance of public scrutiny are requisite conditions for driving the sustainable development of an ecological and environmental enterprise. During the year under review, the Group continued to fulfill the responsibility of opening its environmental facilities to the public with more intensive actions and facilitated disclosure of environmental information with a high level of transparency, as flue emission and sewage discharge data of all projects in operation, among others, were synchronised with and instantly uploaded to government regulatory platforms, while environmental impact assessment reports and environmental surveillance data of projects were also disclosed to the public via various media for governmental and public supervision. Our environmental facilities were open to the public on a normalised basis. As of 31 December 2021, a total of 44 projects were officially opened to the public and 248 offline open-to-the-public activities was held, receiving a total of 4,500 visitors, while 1 online open-house activity was also hosted, attracting more than 9,785 views.

運營項目的煙氣、污水排放等資料均與政府監管平台聯網實時上傳,亦通過各種媒體途徑對項目環境影響評價報告、環境監測資料等進行公示,接受政府及公眾監督。環保設施常態化地向公眾開放,截至二零二一年十二月三十一日,本公司正式開放項目共44個,累計開展線下公眾開放活動248次,共接待4,500人次,開展線上開放活動1次,吸引超過9,785次瀏覽。

本集團持續強化等建項目管理及穩步推進項目建設;運營服務聚焦提質增效,不斷優化生產技術

本集團堅信,敢於向公眾擔當,接受公眾監察是

促進生態環保企業可持續發展的必要條件。於回 顧年度內,本集團繼續深化落實環保設施向公眾

開放責任,高度透明的環境資訊披露,旗下所有

The Group continued to enhance project management at the preparatory stage and drive steady progress of project construction. In connection with operation services, our focused effort in quality and efficiency enhancement with ongoing optimisation of our production technology indicators to accommodate the new market environment has driven continuous growth in revenue from operation services. During the year under review, the Group's revenue amounted to approximately HK\$8,446,999,000, which represented a 14% decrease compared to HK\$9,835,376,000 for 2020. EBITDA decreased by 7% to approximately HK\$2,837,942,000 compared to HK\$3,064,595,000 for 2020. Profit attributable to equity shareholders of the Company for the year was approximately HK\$1,110,385,000, decreasing by 26% compared to HK\$1,502,532,000 for 2020. Basic earnings per share for 2021 was HK53.74 cents, HK18.98 cents less compared to HK72.72 cents for 2020. The Group was backed by ready access to various financing options and ample cash flow with sound financial indicators. As at the end of the year, cash and bank balances amounted to approximately HK\$2,644,110,000 and total bank loan facilities amounted to HK\$24,334,199,000, including unutilised bank loan facilities of HK\$7,907,465,000. The aggregate amount of available cash and unutilised bank loan facilities was approximately HK\$10,551,575,000.

設;運營服務聚焦提質增效,不斷優化生產技術 指標,適應新的市場環境,帶動運營服務收益持 續增長。於回顧年度內,本集團錄得收益約港幣 8,446,999,000元,較二零二零年之港幣 9,835,376,000元減少14%。除利息、税項、折舊 及攤銷前盈利約港幣2,837,942,000元,較二零二 零年之港幣3,064,595,000元減少7%。本年度本 公司權益股東應佔盈利約港幣1,110,385,000元, 較二零二零年之港幣1,502,532,000元減少26%。 二零二一年每股基本盈利為53.74港仙,較二零 二零年之72.72港仙減少18.98港仙。本集團融資 管道暢通,資金充裕,各項財務指標穩健。截至 本年年底現金及銀行結餘約港幣2,644,110,000 元,銀行貸款總額度為港幣24,334,199,000元, 其中,未使用銀行貸款額度為港幣7,907,465,000 元,可動用現金及未使用銀行貸款額度共達約港 幣 10,551,575,000元。

lack

The decrease in revenue and profit attributable to equity holders reflected primarily the Group's proactive adjustment of its development strategy to accommodate changes in national policies and market developments, which resulted in the decline in revenue and profit from construction services. Profit contributions from operations were also affected by rising prices for biological raw materials and the decline in unit prices for hazardous and solid waste treatment. Meanwhile, the volumes of on-grid electricity through integrated biomass utilisation, household waste processed, steam supply and hazardous and solid waste treatment continued to rise in line with the growth in projects under operation, driving the increase in revenue from operation services by 25% from HK\$5,098,641,000 for 2020 to HK\$6,350,948,000 for the year.

本年度收益及權益股東應佔盈利減少主要由於本集團在國家政策和市場行情的變化下,主動調整了本公司發展戰略,致建造服務收益及盈利有所減少。而運營方面亦受到生物原材料價格上漲及危固廢處理單價下降而影響盈利貢獻。同時,受惠運營項目增長帶動,生物質綜合利用上網電量、生活垃圾處理量、蒸汽供應量以及危廢及固廢處理量均持續上升,使運營服務收益由二零二零年度之港幣5,098,641,000元增加至本年度港幣6,350,948,000元,增幅達25%。

In January 2021, the Company received the notice of registration acceptance issued by the National Association of Financial Market Institutional Investors in respect of the Company's application for the proposed issuance of ABN with the maximum registered principal amount of RMB2 billion in the national inter-bank bond market in the People's Republic of China (the "PRC"). The registered principal amount shall be valid for 2 years from the date of the notice of registration acceptance, being 27 January 2021. The targeted subscribers for the ABN shall be institutional investors in the national inter-bank bond market in the PRC. The ABN shall be traded in the national inter-bank bond market.

於二零二一年一月,本公司收到由中國銀行間市場交易商協會就本公司申請於中華人民共和國(「中國」)全國銀行間債券市場建議發行註冊本金金額上限為人民幣20億元資產支持票據而發出的接受註冊通知書,而此註冊本金金額將於接受註冊通知書日期(即二零二一年一月二十七日)起有效,為期兩年。資產支持票據發行對象為全國銀行間債券市場內的機構投資者。有關資產支持票據將於全國銀行間債券市場流通。

In April 2021, the Company completed the issuance of the first ABN with the receivables in connection with State Subsidies as underlying assets (the "ABN Series I 2021"). The ABN Series I 2021 has an issue size of RMB589 million and a term of 3 years, subject to revolving purchase arrangements, with the first 2 years being the revolving purchase period. The issue size of the preferred ABN is RMB569 million, accounting for 96.6% of the total issue size and carrying a coupon rate of 4.05%. The issue size of the subordinated ABN is RMB20 million. Proceeds from the issuance of ABN Series I 2021 will be applied as replenishment of general working capital or for the repayment of borrowings to financial institutions. As at 31 December 2021, the unissued registered capital of the Company's remaining ABN with State Subsidies receivables as underlying assets amounted to RMB1,411 million.

In July 2021, the Company completed the issuance of second tranche of medium-term notes, namely the 2021 Green Medium-term Note (Series 1) (Bond Connect/Carbon-neutral Bond/Rural Vitalisation) (the "2021 Green Medium-term Notes (Series 1)") for an amount of RMB1 billion with a maturity period of 3+2 years at a coupon rate of 3.5% per annum for the first 3 years. The Company shall be entitled to adjust the coupon rate of the 2021 Green Medium-term Notes (Series 1) on the third anniversary of the issuance date. The adjusted coupon rate shall remain unchanged for the last 2 years. The proceeds from issuance of the 2021 Green Medium-term Notes (Series 1) will be used for the repayment of project loan of relevant agricultural and forestry integrated biomass utilisation projects. As at 31 December 2021, the Company's outstanding medium-term notes had an unissued registered principal amount of RMB1.5 billion.

In October 2021, the Company further disposed receivables amounting to RMB193 million in connection with the State Subsidies as underlying assets under the ABN Series I 2021. The further disposal can help replenish the working capital of the Group within a reasonable time, and enable the Group to optimize its financing structure and manage its overall financing cost within a reasonable range.

BUSINESS REVIEW AND PROSPECT

Business Review

During the year under review, revenue generated from integrated biomass utilisation, hazardous and solid waste treatment, environmental remediation and solar energy and wind power segments amounted to approximately HK\$8,446,999,000 in aggregate, comprising approximately HK\$1,736,617,000 from construction services, representing a 61% decrease compared to HK\$4,462,629,000 for 2020, and approximately HK\$6,350,948,000 from operation services, representing a 25% increase compared to HK5,098,641,000 for 2020. Analysed by nature of revenue, construction services, operation services and finance income accounted for 21%, 75% and 4%, respectively, of the total revenue.

於二零二一年七月,本公司完成發行第二期中期票據,即二零二一年度第一期綠色中期票據(債券通/碳中和債/鄉村振興)(「二零二一年度第一期綠色中期票據」),發行金額為人民幣10億元;期限為三年加兩年;票面利率於首三年為每年3.5%。本公司有權於發行日期後三週年調整二二年度第一期綠色中期票據的票面利率。經調整之票面利率於最後兩年須維持不變。發行二零二一年度第一期綠色中期票據所得款項將用於償還相關農林生物質綜合利用項目的項目貸款。截至二零二一年十二月三十一日,本公司餘下中期票據未發行之註冊本金額為人民幣15億元。

於二零二一年十月,本公司根據以國補為基礎資產的二零二一年度第一期資產支持票據進一步出售應收賬款金額為人民幣193,000,000元。進一步出售事項有助於在合理時間內補充本集團的營運資金,讓本集團完善融資架構,並控制本集團的整體融資成本在合理範圍內。

業務回顧及展望

業務回顧

於回顧年度內,生物質綜合利用、危廢及固廢處置、環境修復和光伏發電及風電分部的收益合計達約港幣8,446,999,000元,其中建造服務收益約港幣1,736,617,000元,較二零二零年之港幣4,462,629,000元減少61%,至於運營服務收益約為港幣6,350,948,000元,較二零二零年之港幣5,098,641,000元增加25%。按收益性質分析,建造服務、運營服務及財務收入分別佔總收益21%、75%及4%。

Major financial data of integrated biomass utilisation, hazardous and solid waste treatment, environmental remediation and solar energy and wind power projects for 2021 are summarised as follows:

二零二一年生物質綜合利用、危廢及固廢處置、 環境修復和光伏發電及風電項目之主要財務數據 如下:

			Hazardous	2021 二零二一年				Hazardous	2020 二零二零年		
		Integrated biomass utilisation	and solid waste treatment	Environmental remediation	Solar energy and wind power		Integrated biomass utilisation	and solid waste treatment	Environmental remediation	Solar energy and wind power	
		projects 生物質 綜合利用	projects 危廢及 固廢處置	projects 環境修復	projects 光伏發電 及風電	Total 소원	projects 生物質 綜合利用	projects 危廢及 固廢處置	projects 環境修復	projects 光伏發電 及風電 項目	Total
		項目 HK\$'000 港幣千元	項目 HK\$ '000 港幣千元	項目 HK\$'000 港幣千元	項目 HK\$'000 港幣千元	合計 HK\$'000 港幣千元	項目 HK\$'000 港幣千元	項目 HK\$'000 港幣千元	項目 HK\$'000 港幣千元	^{現日} HK\$'000 港幣千元	合計 HK\$'000 港幣千元
Revenue — construction services — operation services — finance income	收益 一 建造服務 一 運營服務 一 財務收入	859,786 5,052,601 352,348	876,831 774,542 7,086	- 318,320 -	205,485 —	1,736,617 6,350,948 359,434	3,869,337 4,182,317 266,740	593,292 557,647 7,366	– 167,656 –	- 191,021 -	4,462,629 5,098,641 274,106
		6,264,735	1,658,459	318,320	205,485	8,446,999	8,318,394	1,158,305	167,656	191,021	9,835,376
EBITDA	除利息、税項、 折舊及攤銷前 盈利	2,060,530	686,664	42,182	189,181	2,978,557	2,557,204	419,733	39,223	181,365	3,197,525

The Group remains committed to enhancing value for the shareholders of the Company (the "Shareholders"). To reward the Shareholders for their support while taking into account the Group's long-term sustainable development, the Board has recommended a final dividend of HK4.0 cents per share for the year ended 31 December 2021 (2020: HK7.0 cents per share) to the Shareholders.

本集團繼續為本公司股東(「股東」)創優增值,為 回饋股東的支持及考慮本集團的長期可持續發展,董事會建議截至二零二一年十二月三十一日 止年度向股東派發末期股息每股4.0港仙(二零二 零年:每股7.0港仙)。

Integrated biomass utilisation

The Group mainly utilises biomass raw materials to generate both electricity and heat. Biomass raw materials are categorised into yellow culms and grey culms. Yellow culms consist of agricultural residues, such as wheat straw, rice straw, corn straw, rice husks, peanut husks, etc.; while grey culms consist of forestry residues such as branches, barks and other manufacturing wood wastes, etc. In addition, the Group has developed a unique business model of urban-rural integration combining the construction of integrated biomass utilisation projects and waste-to-energy projects for integrated treatment of agricultural and forestry residues and rural household wastes in a pioneering attempt at treatment of the ecological environment in county areas. The unique advantage of the Group's urban-rural integration model means that it could significantly lower the operating costs of the project and enhance our competitiveness in the industry.

The comprehensive biomass raw material supply regime has safeguarded sufficient fuel supply for and stable operation of the integrated biomass utilisation projects, while the Group has also curbed fuel cost by acquiring biomass raw materials in nearby regions through regional coordination initiatives.

生物質綜合利用

本集團主要利用生物質原材料發電及供熱。生物質原材料分為黃稈和灰稈,黃稈主要為農業廢棄物,如麥稈、稻稈、玉米稈、稻殼、花生殼栗之。 灰稈主要為林業廢棄物,如樹枝、樹皮及其他的 產木材廢料等。除此之外,本集團開發出獨特則 城鄉一體化業務模式,將生物質綜合利用項目則 垃圾焚燒發電項目融為一體建設,統籌處理農林 廢棄物及農村生活垃圾,開創了縣域生態環境 理的先河。本集團的城鄉一體化模式獨具優勢,可以顯著降低項目的運營成本,提升行業競爭力。

完善的生物質原材料供應體系保障了生物質綜合 利用項目燃料的充分供應及穩定運營。本集團通 過區域統籌鄰近生物質原材料收購,控制燃料成 本。 As of 31 December 2021, the Group had a total of 53 integrated biomass utilisation projects, located variously in 10 provinces in China, including mainly Anhui Province, Jiangsu Province, Shandong Province, Hubei Province and Henan Province, etc. Such projects commanded a total investment of approximately RMB16.746 billion and provided an aggregate power generation designed capacity of 1,059 MW, an aggregate annual biomass processing designed capacity of 8,089,800 tonnes, and a daily aggregate household waste processing designed capacity of approximately 11,210 tonnes.

截至二零二一年十二月三十一日,本集團共擁有53個生物質綜合利用項目,分佈在中國境內10個省份,主要位於安徽省、江蘇省、山東省、湖北省及河南省等地。該等項目涉及總投資額約人民幣167.46億元,總設計發電裝機容量達1,059兆瓦,生物質總設計處理能力達每年約8,089,800噸,生活垃圾總設計處理能力達每日約11,210噸。

During the year under review, the Group operated and completed 50 integrated biomass utilisation projects, generating approximately 6,027,143 MWh of on-grid electricity which represented an increase of 12% over 2020; the Group's volume of steam supplied was approximately 2,154,671 tonnes, representing an increase of 60% over 2020; and the Group processed approximately 7,964,335 tonnes of biomass raw materials and approximately 2,918,918 tonnes of household waste, representing increases of 19% and 28% over 2020 respectively. As of 31 December 2021, the Group had 3 integrated biomass utilisation projects under preparation, with an aggregate power generation designed capacity of 32 MW and an aggregate daily household waste processing designed capacity of approximately 1,300 tonnes.

於回顧年度內,本集團運營及完工的生物質綜合利用項目共50個,提供上網電量約6,027,143兆瓦時,較二零二零年增加12%;提供蒸汽供應量約2,154,671噸,較二零二零年增加60%;及處理生物質原材料約7,964,335噸及生活垃圾約2,918,918噸,分別較二零二零年增加19%及28%。截至二零二一年十二月三十一日,本集團籌建生物質綜合利用項目共3個,總設計發電裝機容量32兆瓦,總設計生活垃圾處理能力約每日1,300噸。

During the year under review, the Group's integrated biomass utilisation projects contributed EBITDA of approximately HK\$2,060,530,000, a decrease of 19% compared to 2020. The integrated biomass utilisation projects contributed net profit of approximately HK\$1,059,693,000, decrease of 28% compared to 2020. The decrease in profit was mainly attributable to the decrease in the number of projects under construction resulting in the corresponding decrease in revenue generated from construction services, as well as the increase in operating costs driven by rising biomass raw materials prices during the year under review.

於回顧年度內,本集團的生物質綜合利用項目貢獻除利息、税項、折舊及攤銷前盈利約港幣2,060,530,000元,較二零二零年減少19%。生物質綜合利用項目貢獻淨盈利約港幣1,059,693,000元,較二零二零年減少28%。盈利減少主要由於在建項目數目減少以致建造服務收益相對減少,加上於回顧年度內受生物質原材料價格上漲影響,令運營成本增加所致。

Major operating and financial data of the integrated biomass utilisation segment for 2021 are summarised as follows:

二零二一年生物質綜合利用分部之主要運營與財 務數據摘要如下:

		2021 二零二一年	2020 二零二零年
Integrated biomass utilisation projects On-grid electricity (MWh) Biomass raw materials processing volume	生物質綜合利用項目 上網電量(<i>兆瓦時)</i> 生物質原材料處理量(<i>噸</i>)	6,027,143	5,365,724
(tonnes) Household waste processing volume (tonnes)	生活垃圾處理量(噸)	7,964,335 2,918,918	6,707,958 2,271,844
Volume of steam supplied (tonnes) EBITDA (HK\$'000)	蒸汽供應量(噸) 除利息、税項、折舊及	2,154,671	1,343,552
	攤銷前盈利(港幣千元)	2,060,530	2,557,204

Hazardous and solid waste treatment

The Group is principally engaged in the safe treatment and integrated utilisation of wastes including general industrial solid wastes, hazardous wastes and infectious animal carcasses. Currently, the Group conducts the disposal by way of incineration, landfill, physicochemical treatment and integrated utilisation.

The Group is a leading industry player in the hazardous waste treatment business, with capabilities for safely disposing of 44 out of 46 categories of hazardous wastes listed in the National Catalog of Hazardous Wastes. During the year under review, we continued to explore the potential of the general industrial solid waste electricity and heat cogeneration business. The Group is well-positioned to fully meet various requirements of customers on the back of its solid technical strengths and ability to provide one-stop services.

As of 31 December 2021, the Group had a total of 61 hazardous and solid waste treatment projects, located variously in 10 provinces and autonomous region in China, including mainly Jiangsu Province, Shandong Province, Anhui Province, Hubei Province, Zhejiang Province, etc. Such projects commanded a total investment of approximately RMB14.472 billion and an aggregate annual processing designed capacity of approximately 2,941,900 tonnes.

危廢及固廢處置

本集團主要從事一般工業固廢、危險廢物、病死 動物等的安全處置和綜合利用,目前採用的處置 方式包括焚燒、填埋、物化處理及綜合利用等。

本集團的危廢處置業務在行業中位於前列位置,可安全處置《國家危險廢物名錄》所列46類危廢中的44類,並於回顧年度內繼續挖掘一般工業固廢熱電聯供業務發展潛力。雄厚的技術實力、一站式的服務能力令本集團可全面滿足各類客戶需求。

截至二零二一年十二月三十一日,本集團共擁有 61個危廢及固廢處置項目,分佈在中國境內10個 省份及自治區,主要位於江蘇省、山東省、安徽 省、湖北省、浙江省等地。該些項目涉及總投資 額約人民幣144.72億元,總設計處理能力達每年 約294.19萬噸。

During the year under review, the Group operated and completed 36 hazardous and solid waste treatment projects. For detoxification treatment, approximately 245,676 tonnes of hazardous and solid waste were treated in total, a 51% increase compared to 2020. For integrated resource utilisation, 23,003 tonnes of hazardous and solid waste were treated, increasing by 51% compared to 2020, and approximately 9,490 tonnes of recycled products were sold, a 65% increase compared to 2020. There were 10 hazardous and solid waste treatment projects under construction with an aggregate annual hazardous waste processing designed capacity of 972,500 tonnes.

於回顧年度內,本集團運營及完工的危廢及固廢 處置項目36個,無害化處置方面,共處置危廢及 固廢約245,676噸,較二零二零年增加51%;資源 綜合利用方面,共處置危廢及固廢23,003噸,較 二零二零年增加51%,並銷售資源化利用產品約 9.490噸,較二零二零年增加65%。在建危廢及固 廢處置項目10個,總設計危廢處理能力達約每年 972.500噸。

During the year under review, the Group's hazardous and solid waste treatment projects contributed EBITDA of approximately HK\$686,664,000, increase of 64% compared to 2020. Hazardous and solid waste treatment projects contributed net profit of approximately HK\$364,210,000, increasing by 79% over 2020. The increase in profit was mainly attributable to the increase in the number of projects under construction qualified for contributions to revenue generated from construction services during the year under review.

於回顧年度內,本集團的危廢及固廢處置項目貢 獻除利息、税項、折舊及攤銷前盈利約港幣 686.664.000元,較二零二零年增加64%。危廢及 固廢處置項目貢獻淨盈利約港幣364,210,000元, 較二零二零年增加79%。盈利增加主要由於回顧 年度內符合貢獻建造服務收益的在建項目數目增 加。

Major operating and financial data of the hazardous and solid waste treatment segment for 2021 are summarised as follows:

二零二一年危廢及固廢處置分部之主要運營與財 務數據摘要如下:

		2021 二零二一年	2020 二零二零年
Hazardous and solid waste treatment projects	危廢及固廢處置項目		
Hazardous and solid waste processing volume (tonnes)	危廢及固廢處理量(噸)		
 Detoxification treatment 	- 無害化處置	245,676	166,825
 Integrated resource utilisation 	- 資源綜合利用	23,003	15,276
Sales volume of recycled products (tonnes)	資源化利用產品銷售量		
	(噸)	9,490	5,768
EBITDA (HK\$'000)	除利息、税項、折舊及攤		
	銷前盈利(港幣千元)	686,664	419,733

Environmental remediation

The Group's environmental remediation business covers mainly the restoration of industrial contaminated sites, restoration of contaminated farmland, ecological restoration for mines and landfills, treatment of industrial gas emission, integrated treatment of oil sludge, treatment of river and lake sediments and industrial sludge, construction and operation of wetland parks, environmental stewardship services and anti-seepage at landfill sites.

In connection with qualifications, as of 31 December 2021, the Group held the following accreditations: First-grade Professional Contracting Qualification for Environmental Protection Projects, Second-Grade General Contractor for Municipal Public Works, Third-Grade General Contractor for Construction Works. Environmental Engineering EPO License (Class B) (for pollution remediation and prevention of water pollution), Environmental Pollution Control License (Class A) (remediation of contaminated sites) in Jiangsu Province, Environmental Pollution Control License (Class B) (contaminated water body remediation) in Jiangsu Province, General Contractor for Environmental Pollution Control License (First Class) (remediation of contaminated sites) in Jiangsu Province and General Contractor for Environmental Pollution Control License (Second Class) (contaminated water body remediation) in Jiangsu Province. It had also obtained an "AAA" corporate credit rating given by a credit rating agency, as well as ISO9001, OHSAS18001 and ISO14001 management system accreditations. In addition, the Group holds the China National Accreditation Services for Conformity Assessment (CNAS) qualification accreditation certificate which qualifies it to issue test data and results to third parties as valid proof for certification purposes.

環境修復

本集團的環境修復業務主要涵蓋工業污染場地修復、污染農田修復、礦山及填埋場生態修復、工業廢氣治理、油泥綜合治理、河湖底泥及工業污泥治理、濕地公園建設和運營、環保管家服務及填埋場防滲工程等。

資質方面,截至二零二一年十二月三十一日,本集團已具備環保工程專業承包一級、市政公用工程總承包二級、建築工程施工總承包三級、環境工程設計專項乙級(污染修復工程和水污染防治工程專業)、江蘇省環境污染治理能力評價甲級(污染場地修復)、江蘇省環境污染治理北升評價工級(污染水體修復)、江蘇省環境污染治理工程總承包能力評價二級(污染水體修復)等資質,獲批信用評級機構企業資信等級AAA證書並通過ISO9001、OHSAS18001及ISO14001管理體系認證。本集團亦持有中國合格評定國家認可委員會(CNAS)資質認定證書,可對外出具具有證明效力的檢驗檢測資料和結果。

As of 31 December 2021, the Group had 13 environmental remediation projects under implementation, which were located variously in Jiangsu Province, Anhui Province and Tianjin, with a total contract amount of approximately RMB603 million. There were also 3 projects in the preparatory stage, with a total contract amount of approximately RMB122 million.

截至二零二一年十二月三十一日,本集團執行中的環境修復項目共13個,分別主要位於江蘇省、安徽省和天津市,涉及總合同金額約人民幣6.03億元;另有3個項目處於籌建階段,涉及總合同金額約人民幣1.22億元。

During the year under review, the Group's environmental remediation projects contributed EBITDA of approximately HK\$42,182,000, an 8% increase compared to 2020. Environmental remediation projects contributed net profit of approximately HK\$15,831,000, which was broadly unchanged compared to 2020.

於回顧年度內,本集團的環境修復項目貢獻除利息、稅項、折舊及攤銷前盈利約港幣42,182,000元,較二零二零年增加8%。環境修復項目貢獻淨盈利約港幣15,831,000元,與二零二零年大致持平。

Major financial data of the environmental remediation segment for 2021 are summarised as follows:

二零二一年環境修復分部之主要財務數據摘要如 下:

		2021 二零二一年	2020 二零二零年
Environmental remediation projects EBITDA (HK\$'000)	環境修復項目 除利息、税項、折舊及 攤銷前盈利 <i>(港幣千元)</i>	42,182	39,223

Solar energy and wind power

As of 31 December 2021 the (

As of 31 December 2021, the Group has 16 solar energy projects completed and in operation and 2 wind power projects in operation located in Jiangsu Province, Anhui Province, Shanxi Province, Hong Kong and Germany, respectively, involving a total investment of approximately RMB1.418 billion and providing an aggregate power generation designed capacity of 127.66 MW. The Group is responsible for building, managing and operating these projects and selling electricity generated to local power grid companies.

光伏發電及風電

截至二零二一年十二月三十一日,本集團共有16個運營和建成完工的光伏發電項目以及2個運營的風電項目,分別分佈於江蘇省、安徽省、山西省、香港及德國,涉及總投資額約人民幣14.18億元,總設計發電裝機容量為127.66兆瓦。本集團負責建造、管理及運營該些項目,並將電力售予地方電網公司。

During the year under review, the Group's solar energy and wind power projects sold approximately 282,976 MWh of electricity, representing a 10% increase compared to 2020. The projects contributed EBITDA of approximately HK\$189,181,000, representing a 4% increase compared to 2020. Solar energy and wind power projects contributed net profit of approximately HK\$73,110,000, which was largely flat compared to 2020.

於回顧年度內,本集團的光伏發電及風電項目已售電力共約282,976兆瓦時,較二零二零年增加10%,貢獻除利息、稅項、折舊及攤銷前盈利約港幣189,181,000元,較二零二零年增加4%。光伏發電及風電項目貢獻淨盈利約港幣73,110,000元,與二零二零年大致持平。

Major operating and financial data of the solar energy and wind power segment for 2021 are summarised as follows:

二零二一年光伏發電及風電分部之主要運營與財 務數據摘要如下:

		2021 二零二一年	2020 二零二零年
Solar energy and wind power projects On-grid electricity (MWh)	光伏發電及風電項目 上網電量(<i>兆瓦時)</i> 除利息、税項、折舊及	282,976	257,781
EBITDA (HK\$'000)	辦到前盈利 <i>(港幣千元)</i>	189,181	181,365

With a consistent commitment to the dual emphasis on social as well economic benefits, the Group has made vigorous effort in driving energy conservation and discharge reduction. During the year under review, the Group generated approximately 6,310,119 MWh of green electricity, which was sufficient for the annual electricity consumption of 5,258,432 households, reducing standard coal consumption by 2,524,048 tonnes and carbon dioxide (CO₂) emissions by 5,247,423 tonnes, while saving 820,315,462 trees. The Group also treated 725,662.3 m³ of leachate in its waste-to-energy power plants and hazardous waste landfills and removed 31,154 tonnes of chemical oxygen demand.

本集團始終致力於社會與經濟效益雙重並舉,積極推動節能減排。於回顧年度內,本集團共提供綠色電力約6,310,119兆瓦時,可供5,258,432個家庭一年使用,相當於節約標煤2,524,048噸,減少二氧化碳(CO₂)排放5,247,423噸及減少森林樹木砍伐820,315,462株,以及共處理垃圾發電廠及危廢填埋場的滲濾液725,662.3立方米,共去除化學需氧量31,154噸。

Business Prospects

Since the conclusion of the 18th National Congress of the Communist Party of China, China has devoted effort as never seen before to the development of an ecological civilisation, culminating in the full accomplishment of the periodic goals and missions for the critical battle against pollution. In the next stage, ecological protection initiatives will focus on the underlying issues and trend-oriented issues of environmental pollution and conduct in-depth environmental treatment in key regions and key industries. Meanwhile, the Chinese economy has transitioned from rapid growth to the new stage of qualitative growth. To drive the transformation and upgrade of industry mix, Dual Carbon will inevitably lead to extensive and profound economic revolution as it ushers in a new low-carbon green era. With the ongoing progress of the "14th Five-Year Plan" period, the development of China's ecological civilisation has entered into a critical stage underpinned by a strategic direction focused on carbon reduction to enhance synergy between waste reduction and lower carbon emission and facilitate a change from quantitative to qualitative improvement for the ecological environment.

業務展望

As a strategic plan for the next 40 years, the primary task of Dual Carbon, in terms of timetable and roadmap, is to drive adjustments to the energy mix and solve the problem of resources and environmental constraints. On that basis, the relevant competent authorities have proposed issue-specific policy measures. Regarding energy, the "Pilot Scheme for Promoting Rooftop Distributed Solar Energy" and "Guide Opinion for Energy Storage Construction" promulgated by the National Energy Administration to procure further reduction of fossil energy consumption and increase in the proportion of clean energy will contribute to the blooming development of the new energy sector. In connection with resources, the "Guide Opinion on the Integrated Utilisation of Bulk Solid Waste", published by the National Development and Reform Commission with the aim of enhancing efficiency of the utilisation of bulk solid waste resources, calls for utilisation of high value added coal gangue, fly ash and industrial tailings. In connection with the environment sector, the second round of trial operations under the ecologyoriented development model ("EOD Model") launched by the Ministry of Ecology and Environment as part of its effort to explore means of integrating ecological treatment projects with resources and industrial development projects has presented new opportunities in the environmental remediation sector. Given its close accord with the positioning of the Group's energy, resources and environmental businesses, the Dual Carbon strategy will definitely have a positive and profound impact on the Company's transformation and development.

雙碳作為未來四十年的戰略規劃,從其時間表和 路線圖上來看,首要工作是推動能源結構調整, 破解資源與環境約束問題,相關行業主管部門也 已據此提出了一些針對性政策措施。能源方面, 為進一步減少化石能源消耗,提高清潔能源佔 比,國家能源局推出了《屋頂分佈式光伏開發推 進試點方案》和《儲能建設指導意見》,新能源行 業方興未艾;資源方面,為推進大宗固廢資源利 用效率,國家發展改革委員會印發《大宗固體廢 棄物綜合利用指導意見》,煤矸石、粉煤灰、工業 尾礦的高附加值利用被提上日程;環境方面,為 探索將生態環境治理項目與資源、產業開發項目 一體化實施方式,生態環境部啟動第二批生態環 境導向的開發模式(「EOD模式」)試點,環境修復 領域迎來新的機遇。雙碳戰略與本集團能源、資 源、環境的業務定位高度統一,勢必對本公司轉 型發展產生積極而深遠的影響。

While trading at the China Carbon Emission Trade Exchange officially commenced in 2021, it has remained rather monotonous in terms of participating principals, sectors and the purpose of trading, and the varieties of products traded and model of trading have vet to be enriched and improved. In 2022, the China Carbon Emission Trade Exchange will undergo its second carbon trading contract performance cycle and will commence the registration of China Certified Emission Reduction projects and issuance of emission reduction quota. The critical task for the development of the China Carbon Emission Trade Exchange in the next stage would be looking for ways to expand its industry coverage, gradually enrich the varieties, mode and principal of trading and boost active market trading on the back of sound operation of the carbon market for the power generation market. As an environmental enterprise principally engaged in integrated biomass utilisation, wind power and solar energy, the Group's projects hand out enormous potential in the development of carbon emission assets. As such, the Company will enhance management of its carbon assets and closely monitor the development of the national carbon market.

In 2022, schemes and initiatives under the "14th Five-Year Plan" will be intensively implemented, and the nation's environmental protection industry will welcome an important period of opportunities for robust development under the profound impact of the development strategy underpinned by the development of the ecological civilisation and Dual Carbon. With the gradual improvement in quality standard of the industry and the industrial policies becoming more mature, market competition is set to escalate. Amidst challenges as well as opportunities, the Group continued to persist in development in "three dimensions": extending the length of the industry chain, penetrating the depth for more market shares and broadening the scope of our business. By aiming at "delivering value" and starting with "reforms and improvements" alongside in-depth research on measures and methods, the Group will drive quality and efficiency improvement in the existing business while exploring new business directions to seize new market opportunities.

二零二二年是「十四五」各項規劃密集落實和執行之年,在生態文明建設和雙碳發展戰略的深入影響下,我國環保產業迎來蓬勃發展的重要機遇期。隨著產業逐步向更高質量邁進,行業政數間,時難入成熟階段,行業競爭必將進一步加劇。面對機遇與挑戰,本集團繼續堅持「三度並舉」,即延長產業鏈的長度,挖掘市場佔領的深度以及拓展業務範圍的寬度,以「價值創造」為目標,以「改革提升」為抓手,透徹研究措施辦法,推動現有業務提質增效,不斷探索新的業務方向,搶抓新的市場機遇。

•

The Group will continue to persist in the business philosophy of "reinforcing principal business" and "driving transformation" in a further effort to reinforce the foundation of its principal businesses and optimise its operational and management regime, while guiding the Company's transformation with technology innovation. To solidify its foundation for development, the integrated biomass utilisation business will vigorously drive the coordinated development of the heat supply, kitchen waste and sludge businesses, while promoting the experience of the fuel collection and storage system to enhance the operational quality and efficiency of projects. The hazardous and solid waste treatment business will enhance its regional market coordination mechanism to develop customer resources and procure further cost reduction, so as to enhance its market competitiveness. The environmental remediation business will improve its environmental remediation work management regime by optimising its environmental treatment model to continuously enhance its credibility and strength.

本集團將繼續堅持「穩主業」、「促轉型」的經營思路,進一步鞏固主營業務基礎,優化運營管理體系,同時以技術創新為引領,推動本公司轉型發展。為夯實發展根基,生物質綜合利用業務的發展力推進供熱、餐廚、污泥等協同業務的發展人力推進供熱、餐廚、污泥等協同業務的發展人力推進供熱、餐廚、污泥等協同業務的發展更變大,量大力推進供熱。是過過一步降低運營成本,量,一步降低運營成本境治理模式,完善環境修復工程管理體系,持續提升資信實力。

To accelerate the pace of business transformation and upgrade, the Group will conduct policy, market and technology research with a specific focus on frontier developments of the industry and identify higher quality markets, more advanced technologies and projects with higher value, in order to reserve driving power for the Company's latest strategic transformation. Seizing market development opportunities presented by the Dual Carbon goal, the Group will vigorously advance the integrated energy service business through the coordination of solar energy, wind power, energy storage and the biomass projects in operation with a special emphasis on the market for county-wide solar energy projects, in a bid to forge a provider of one-stop services in "Carbon Neutrality". In the meantime, in tandem with a business positioning underpinned by the integration of four areas: environment, resources, energy and climate, we will also monitor segments such as waste-free city development, resources recycling and energy utilisation tiers, while actively expanding our landfill remediation EPC business and strengthening the development of businesses relating to contaminated sites, landfill remediation and leachate treatment to usher in a new cycle of value growth.

Moving forward, with the solid back-up of China Everbright Group and strong support of CEEGL, the Company's controlling shareholder, and on the back of its extensive experience in the development and operation of diversified project portfolios and strong ability in market development, the Group will work in close tandem with national policies and market trends with a firm strategic focus, as it continues to uphold the corporate vision of endeavouring to "Create Better Investment Value and Undertake More Social Responsibility" and strive incessantly to become a leader in China's environmental business sector.

展望未來,依託中國光大集團這一堅實後盾及本公司控股股東光大環境的強力支援,憑藉開發及運營多元化項目組合的豐富經驗和強大的市場拓展能力,本集團將緊跟國家政策、把握市場動向,保持戰略定力,繼續秉承「創造更好投資價值,承擔更多社會責任」的企業願景,為發展成為中國環保行業的翹楚不懈奮鬥。

FINANCIAL REVIEW

Financial position

As at 31 December 2021, the Group's total assets amounted to approximately HK\$40,539,581,000 (31 December 2020: HK\$35,264,668,000) with net assets amounting to approximately HK\$14,145,367,000 (31 December 2020: HK\$12,866,841,000). Net asset value per share attributable to equity shareholders of the Company was HK\$6.66 per share, an increase of 10% as compared to HK\$6.06 per share as at the end of 2020. As at 31 December 2021, the gearing ratio (total liabilities over total assets) of the Group was 65.11%, an increase of 1.60 percentage points as compared to that of 63.51% as at the end of 2020. The current ratio of the Group was 137.50%, a decrease of 18.70 percentage points as compared to that of 156.20% as at the end of 2020.

Financial resources

The Group adopts a prudent approach on cash and financial management to ensure proper risk control and lower the costs of funds. It finances its operations primarily with internally generated cash flow, proceeds from the issuance of medium-term notes and ABN and bank loans. As at 31 December 2021, the Group had cash and bank balances of approximately HK\$2,644,110,000, a decrease of HK\$82,943,000 as compared to HK\$2,727,053,000 at the end of 2020. Most of the Group's cash and bank balances were denominated in Hong Kong dollars and Renminbi.

財務回顧

財務狀況

於二零二一年十二月三十一日,本集團之總資產約為港幣40,539,581,000元(二零二零年十二月三十一日:港幣35,264,668,000元),淨資產則約港幣14,145,367,000元(二零二零年十二月三十一日:港幣12,866,841,000元)。而本公司權益股東應佔每股資產淨值為港幣6.66元,較二零二零年年底之每股港幣6.06元增加10%。於二零二一年十二月三十一日,本集團之資產負債比率(總負債除以總資產)為65.11%,較二零二零年年底之63.51%增加1.60個百分點。本集團之流動比率為137.50%,較二零二零年年底之156.20%下降18.70個百分點。

財務資源

本集團對現金及財務管理採取審慎的原則,妥善管理風險及降低資金成本。運營資金主要來自內部現金流、發行中期票據及資產支持票據所得資金及銀行提供之貸款。於二零二一年十二月三十一日,本集團持有現金及銀行結餘約港幣2,644,110,000元,較二零二零年年底之港幣2,727,053,000元減少約港幣82,943,000元。本集團大部分現金及銀行結餘均為港幣及人民幣。



Indebtedness

The Group endeavours to develop a diverse range of financing options and increasing banking facilities to reserve funds for the development of its environmental protection business. As at 31 December 2021, the Group had outstanding borrowings of approximately HK\$20,551,096,000, an increase of approximately HK\$3,617,723,000 as compared to HK\$16,933,373,000 as at the end of 2020. The borrowings included secured interest-bearing borrowings of approximately HK\$9,720,331,000 (31 December 2020: HK\$8,566,054,000) and unsecured interest-bearing borrowings of approximately HK\$10,830,765,000 (31 December 2020: HK\$8,367,319,000). The borrowings of the Group were denominated in Renminbi and Hong Kong dollars, representing 76% and 24% of the total respectively. The majority of the Group's borrowings were subject to floating rates. As at 31 December 2021, the Group had banking facilities of approximately HK\$24,334,199,000 (31 December 2020: HK\$22,038,898,000), of which approximately HK\$7,907,465,000 (31 December 2020: HK\$7,591,705,000) was unutilised. The tenor of banking facilities ranged from 1 year to 18 years.

Foreign exchange risks

The Company's financial statements are denominated in Hong Kong dollars, which is also the functional currency of the Company. The Group's investments made outside Hong Kong (including Mainland China) may incur foreign exchange risks. The Group's operations have been predominantly based in Mainland China, which makes up over 95% of its total investments and revenue. The majority of the Group's assets, borrowings and major transactions are denominated in Renminbi, forming basically a natural hedging effect. The Group closely manages its foreign exchange risk through the optimal allocation of borrowings in different currencies, moderate control of borrowings in non-base currencies, and adoption of appropriate financial instruments.

負債狀況

本集團致力擴闊不同的融資途徑及提升銀行貸款 額度,儲備資金配合環保業務的發展。於二零 二一年十二月三十一日,本集團尚未償還貸款 總額約港幣20.551.096.000元,較二零二零年 年底之港幣16,933,373,000元增加約港幣 3,617,723,000元。貸款包括有抵押之計息借貸約 港幣9,720,331,000元(二零二零年十二月三十一 日:港幣8,566,054,000元)及無抵押之計息借貸 約港幣10.830,765,000元(二零二零年十二月 三十一日:港幣8,367,319,000元)。本集團的貸 款以人民幣及港幣為單位,分別佔總數76%及 24%。本集團的大部分貸款均為浮動利率。於二 零二一年十二月三十一日,本集團之銀行融資額 度約港幣24,334,199,000元(二零二零年十二月 三十一日:港幣22,038,898,000元),其中約港幣 7,907,465,000元(二零二零年十二月三十一日: 港幣7,591,705,000元) 為尚未動用之額度,銀行 融資額度為一至十八年期。

外匯風險

本公司之列賬及功能貨幣均為港幣。本集團投資於香港以外地區(包括中國內地)存在外匯風險。一直以來,中國為本集團之主要業務所在地,佔總投資及收益超過95%以上。本集團大部分資產、貸款及主要交易以人民幣為單位,基本形成一種自然的對沖。本集團通過合理匹配各種貨幣貸款,適量控制非本位幣貸款,及採用合適的金融工具以密切管理外匯風險。

Pledge of assets

Certain banking facilities of the Group were secured by certain revenue rights, contract assets and receivables in connection with the Group's service concession arrangements, bank deposits, mortgages on property, plant and equipment and right-of-use assets of the Group. As at 31 December 2021, the aggregate net book value of assets pledged amounted to approximately HK\$21,584,176,000 (31 December 2020: HK\$19,019,934,000).

Commitments

As at 31 December 2021, the Group had purchase commitments of approximately HK\$620,324,000 (31 December 2020: HK\$1,104,064,000) under the construction contracts and capital commitments relating to capital injection in an associate and a joint venture of approximately HK\$36,535,000 (31 December 2020: HK\$35,405,000) and NiI (31 December 2020: HK\$3,575,000) respectively.

Contingent liabilities

As at 31 December 2021, the Group did not have any contingent liabilities (31 December 2020: Nil).

Tax relief and exemption

The Company is not aware of any tax relief and exemption available to the Shareholders by reason of their holding of the Company's shares.

Service concession arrangements

The Group entered into Build-Operate-Transfer ("BOT") and Build-Operate-Own ("BOO") arrangements in respect of its projects.

The Group concluded that all the BOT arrangements and certain BOO arrangements are service concession arrangements under Hong Kong (International Financial Reporting Interpretations Committee) ("HK(IFRIC)") Interpretation 12, because the local government controls and regulates the services that the Group must provide with the infrastructure at a pre-determined service charge. In respect of BOT arrangements, upon expiry of concession right agreement, the infrastructure has to be transferred to the local government at nil consideration. Infrastructure for BOO arrangements is used in the service concession arrangements for its entire or substantial useful life.

資產抵押

本集團若干銀行融資以本集團服務特許經營權安排下之若干收益權、合約資產及應收款項、銀行存款、物業、廠房及設備之按揭及使用權資產作為抵押。於二零二一年十二月三十一日,已抵押資產之賬面淨值總額約港幣21,584,176,000元(二零二零年十二月三十一日:港幣19,019,934,000元)。

承擔

於二零二一年十二月三十一日,本集團為建造合約而訂約之採購承擔約港幣620,324,000元(二零二零年十二月三十一日:港幣1,104,064,000元),以及與注資一家聯營公司及一家合營企業相關的資本承擔分別約港幣36,535,000元(二零二零年十二月三十一日:港幣35,405,000元)及無(二零二零年十二月三十一日:港幣3,575,000元)。

或有負債

於二零二一年十二月三十一日,本集團並無任何 或有負債(二零二零年十二月三十一日:無)。

税務寬減及豁免

本公司概不知悉有任何因股東持有本公司股份而 享有税務寬減及豁免。

服務特許經營權安排

本集團就其項目訂立建造 - 運營 - 轉移 $(\lceil BOT \rfloor)$ 及建造 - 運營 - 擁有 $(\lceil BOO \rfloor)$ 安排。

本集團認為所有BOT安排及若干BOO安排均屬香港(國際財務報告詮釋委員會)(「香港(國際財務報告詮釋委員會)」) 詮釋第12號下的服務特許經營權安排,因為當地政府控制並監管有關服務,而本集團必須按預定服務費提供基礎建設。就BOT安排而言,在特許經營權協議到期後,有關基礎設施將無償轉歸當地政府所有。就BOO安排而言,在服務特許經營權安排下所使用之基礎設施於其整個或大致上整個可使用年期使用。

The following chart sets forth a summary of the accounting treatment for service concession arrangements and non-service concession arrangements under Hong Kong Financial Reporting Standards ("HKFRSs"):

下表載列根據香港財務報告準則(「香港財務報告 準則」)對服務特許經營權安排及非服務特許經營 權安排進行會計處理之概要:

- payment for construction costs is classified under investing activities 建造成本支付款項分類至投資活動項下 - service fee received is classified under operating activities 已收服務費用分類至經營活動項下

,		CERVICE CONCECCION ARRANGEMENT			
		SERVICE CONCESSION ARRANGEMENT 服務特許經營權安排			
	Projects with guaranteed revenue stream		Construction phase 建設階段	Operation phase 運營階段	
Projects fulfiling all of (1), (2) and (3) 滿足第(1) · (2)及(3)項標準的項目 CRITERIA 標準 (1) The grantor of the project controls or regulates what services we must provide with the infrastructure, to whom we must provide the service, and at what price 項目的委託人控制或監管我們必須向基建提供之服務・服務	有保證收益流的項目	Statement of profit or loss 損益表	 construction revenue recognised 已確認建造收益 construction costs charged 己扣除建造成本 finance income recognised 已確認財務收入 	- operation revenue (service fee received/ receivables less partial settlement of the service concession assets recognised during the construction phase) recognised 已確認經營收益(於建設階段已收/應收服務 費用減服務特計經營權資產部分還款) - finance income recognised 已確認財務收入	
		Statement of financial position 財務狀況表	- the consideration receivable for the construction service is recognised as service concession assets, which is an interest bearing contract asset 就建造服務的應收代價確認為計息合約資產的服務特許經營權資產 - finance income receivable is classified as service concession assets 應收財務收入分類為服務特許經營權資產	operation phase 服務特許經營權資產將由運營階段收取的服	
		Cash flow 現金流量	- payment for construction costs is classified under operating activities 建造成本支付款項分類至經營活動項下 no cash flow effect for construction revenue and finance income 對建造收益及財務收入並無現金流量影響	- service fee received is classified under operating activities 已收服務費用分類至經營活動項下	
對象以及服務價格 (2) The grantor of the project controls, through ownership, beneficial entitlement or otherwise, any significant residual interest in the infrastructure at the end of the service concession arrangement or the infrastructure is used in the service concession arrangement for its entire useful life 項目的委託人在服務特許經營權安排有效期結束時,通過所有權、實益權益或其他方式控制基建之任何重大剩餘利益,或該基建已被服務特許經權安排於整個使用年期內使用	Projects with non-guaranteed revenue stream 無保證收益流的項目 Other projects 其他項目	SERVICE CONCESSION ARRANGEMENT 服務特許經營權安排			
			Construction phase 建設階段	Operation phase 運營階段	
		Statement of profit or loss 損益表	- construction revenue recognised 已確認建造收益 - construction costs charged 已扣除建造成本	- operation revenue (service fee received/ receivable) recognised 已確認經營收益(已收/應收服務費用) - amortisation charge of intangible assets 無形資產攤銷費用	
		Statement of financial position 財務狀況表	 the consideration receivable for the construction service is recognised as intangible assets 就建造服務的應收代價確認為無形資產 	- intangible assets are amortised on a straight- line basis over the estimated useful life 無形資產以預計使用年限按直線基準攤銷	
(3) The infrastructure is constructed or acquired from a third party for the purpose of the service concession arrangement or is an existing infrastructure of the grantor of the project to which we are given access for the purpose of the service concession arrangement. 該基建由出於服務特許經營權安排的目的建設或自第三方收購;或基建為我們項目的委託人的已有基建,而我們出於服務特許經營權安排的目的獲權利使用		Cash flow 現金流量	 payment for construction costs is classified under investing activities 建造成本支付款項分類至投資活動項下 no cash flow effect for construction revenue 對建造收益並無現金流量影響 	- service fee received is classified under operating activities 已收服務費用分類至經營活動項下	
		NON-SERVICE CONCESSION ARRANGEMENT 非服務特許經營權安排			
			Construction phase 建設階段	Operation phase 運營階段	
		Statement of profit or loss 損益表	- nil 無	- operation revenue (service fee received/receivable) recognised 已確認經營收益(已收/應收服務費用) - depreciation charge of property, plant and equipment 物業、廠房及設備折舊費用	
		Statement of financial position 財務狀況表	- construction costs are capitalised as construction in progress and classified under property, plant and equipment 建造成本資本化為在建工程並分類至物業、廠房及設備項下	- upon completion of the construction, construction in progress is reclassified to the relevant categories under property, plant and equipment 建設完成後,在建設施重新分類至物業、廠房及設備的相關類別下 - cost of the infrastructure is depreciated on a straight-line basis over the estimated useful life 基建成本以預計使用年限按直線基準減值	

Cash flow 現金流量

As of 31 December 2021, the Group had a total of 104 projects had completed construction or commenced operation and 10 projects under construction, in which 51 integrated biomass utilisation projects and 15 hazardous and solid waste treatment projects are accounted for as service concession arrangements. Most of the integrated biomass utilisation projects and some of the hazardous and solid waste treatment projects are accounted for as service concession arrangements. The construction contracts for the biomass portion of our integrated biomass and waste-to-energy projects and some of our hazardous and solid waste treatment projects are recorded under "intangible assets", while the construction contracts for the waste-to-energy portion of our integrated biomass and waste-to-energy projects and some of our hazardous and solid waste treatment projects are recorded under "service concession assets".

截至二零二一年十二月三十一日,本集團擁有104個完工或運營項目及10個在建項目,其中:51個生物質綜合利用項目及15個危廢及固廢處置項目入賬列作服務特許經營權安排劃分的項目。我們的大多數生物質綜合利用項目及部分危廢及固廢處置項目入賬列作服務特許經營權安排。生物質及垃圾發電一體化項目生物質部分及若干危廢及固廢處置項目的建造合約於「無形資產」列賬,而生物質及垃圾發電一體化項目垃圾發電部分及部分危廢及固廢處置項目的建造合約於服務特許經營權資產項下列賬。

The following table sets forth a breakdown of the construction revenue recorded under intangible assets and service concession assets for projects accounted for as service concession arrangements during the years ended 31 December 2021 and 31 December 2020.

下表載列截至二零二一年十二月三十一日及二零二零年十二月三十一日止年度,入賬列作服務特許經營權安排的項目的無形資產及服務特許經營權資產項下錄得的建造收益的明細。

Construction revenue recorded as additions to:

錄得作為增置的建造收益:

		2021 二零二一年 HK\$'000 港幣千元	2020 二零二零年 HK\$'000 港幣千元
Intangible assets Service concession assets	無形資產 服務特許經營權資產	1,148,285 588,332	2,304,535 2,158,094
Total	總計	1,736,617	4,462,629

INTERNAL MANAGEMENT

Strengthening corporate management is the cornerstone that ensures efficient, healthy and sustainable development of an enterprise. The Group has always upheld a "People-oriented, Pragmatic, Creative and Systematic" management philosophy, as it continues to develop and improve its management system and mechanism with a special emphasis on fostering a corporate management culture that encourages participation by all employees, so as to enhance management awareness and effectively raise its management standards.

During the year under review, against the backdrop of the persistent spreading of the COVID-19 pandemic and austere conditions in the industry, the Group further enhanced its internal management and sought to enhance efficiency through management efforts as it improved the "weekly meeting" mechanism to strengthen the interaction between the headquarters and the project companies, to follow up and jointly solve issues in project operation in a timely manner with stronger execution and operational competence. Focused on future development, we advanced corporate transformation and upgrade with more robust strategic guidance and a technology-driven approach emphasising reform and innovation.

The Group is committed to the introduction of industry-leading technologies to empower the investment, construction and operation sectors, in an ongoing effort to enhance the enterprise's ability to produce benefit and efficiency. Informatisation in operation management is vigorously promoted, extending the boundaries of management and enhancing the standardisation, sophistication and systematisation of operational management with the aid of information technology. Comprehensive cost management on projects has been implemented with the enhancement of cost management awareness and the establishment of a long-term system. Meticulous effort was devoted to the building of the biomass fuel intake and transit regime and the power consumption management regime of project plants, while the "cost reduction and efficiency enhancement" initiative was vigorously promoted. Exchange with industry peers was broadened while deepening internal benchmarking and appraisal management. Inspirations were drawn from role-model vanguard projects to drive synchronous development of all projects in a balanced manner.

內部管理

加強企業管理是確保企業高效、健康和可持續發展的基礎。本集團一直奉行「以人為本、求真務實、開拓創新、規範管理」的管理理念,不斷完善管理制度,建立健全管理機制,著力營造全員參與的管理文化,強化管理意識,有效提升企業管理水平。

於回顧年度內,在新冠病毒疫情持續發酵、行業 形勢依然嚴峻的背景下,本集團進一步加強內部 管理,從管理中要效益,改進「週工作會議」機 制,強化總部與項目公司聯動,及時跟進、合力 解決項目運營中出現的問題,提高執行力和運營 能力;著眼未來發展,強化戰略引領、技術驅動, 突出改革創新,推進企業轉型升級。

本集團致力於引進行業先進技術,賦能投資、建設、運營領域,不斷提升企業創效能力;大力推進運營管理信息化建設,利用信息化技術拓展管理邊界,提升運營管理標準化、精細化、系統化水平;強化成本管理觀念,建立長效機制,對項目實施全過程成本管控;抓緊抓實生物質燃料收運體系和各項目廠用電管理體系建設,大力推行「降本增效」行動;擴大行業交流,深化內部對標和考核管理工作,發揮先進項目的激勵和帶動作用,推動所有項目齊頭並進均衡發展。

42

Management Discussion and Analysis 管理層討論及分析

Improvements have been made to the risk management regime, to strengthen know-how training and practical drills in relation to the ESHS management system and risk management system. A comprehensive risk inspection with collective involvement across different departments has been organised to procure closed-loop rectification of problems identified. To complement efforts of the Internal audit department, "Risk management-oriented auditing" has been incorporated into our audit process, whereby reviews on the operating conditions and viability of our risk management system from an audit point of view has been conducted to ensure effective implementation and stringent execution of all management systems.

完善風險管理體系,加強ESHS管理體系及風險 管理體系知識培訓和實操訓練:開展多部門共同 參與的全面風險大檢查,督促問題項目進行整改 閉環:配合內部審計部將「風控導向審計」植入審 計工作,從審計角度檢視風險管理系統的運作情 況及可行性,確保各項管理制度有效落地並嚴格 執行。

The Group has always been highly concerned with legal compliance of project construction and has rigorously implemented requirements for work progress to ensure that the commencement and construction of all projects are compliant with relevant laws and regulations. In consistent adherence to the operating principle of "Distinction, Perfection and Near-zero Discharge and Excellence", the Company has enhanced management over projects in operation in terms of production safety and emission compliance. Competitions in terms of four indicators, namely, "Expenditure Reduction, Efficiency Enhancement, Energy Saving and Cost Control", have been organised across the board subject to assurance against significant safety or environmental incidents. Moreover, a "Five Minors Innovative Award" has been introduced to encourage staff creativity and facilitate the Company's high-quality development through innovation.

本集團一貫重視推進項目合法合規開工並嚴格落實工程進度要求,確保各項目合法合規開工建設:堅守「精益求精、追求完美,近零排放、追求卓越」的經營原則,加強對運營項目的安全生產和達標排放管理,在確保無重大安全和重大環境事故前提下,全面開展「比節支節流,比開源增效,比能耗下降,比成本降低」的四比活動;設置「五小創新獎」,鼓勵全體員工的創新精神,以創新推動本公司高水準發展。

During the year under review, the Company held management committee meetings on a monthly basis to conduct reviews on project investment, preparation, construction and operation. The Investment Project Risk Review Committee and the Engineering Technology Committee played their part effectively to review project investments and construction plans according to stringent standards. In the meantime, members of the Management Committee deliberated on corporate transformation and development strategies and important tasks of the enterprise in a collective effort to drive the stable development of the Group.

於回顧年度內,本公司每月均召開管理委員會會議,審議項目投資、籌建、在建及運營的情況, 發揮投資項目風險評審委員會和工程技術委員會 的作用,以嚴格的標準審議項目投資和建造方 案;同時,管理委員會成員集思廣益,群策群力 積極研究企業轉型發展戰略,商討企業重要工 作,推動集團穩健發展。

Y '

HUMAN RESOURCES

With a special emphasis on human resource management, the Group makes reasonable plans to structure its human resource requirements according to the Company's business development trends to provide an ongoing drive force for its rapid development. During the year under review, the Group continued to actively promote and attract talents through internal training, open recruitment and on-campus recruitment, among others. We seek to improve staff quality through different approaches, such as collective external training, internal associations, technical exchange sessions and personal learning programmes. The Group has also provided different types of trainings designed to explore the potentials of employees, with a view to achieving co-development with employees and sharing with them the rewards of its business achievements.

To enhance technical exchanges and capitalise on its technical resources, the Group made active efforts to build an internal team of lecturers during the year under review and ensured continuous improvements in their teaching standards through selection examination, training and education, so that they could pass on their expertise to upgrade the skills of other employees. In addition to induction training for new employees to facilitate swift integration, special centralised training sessions for general managers, chief commanders and back-up officers were also organised, contributing to significant enhancement in management efficiency and organisational effectiveness. To further enhance its talent pool, in addition to on-campus recruitment of fresh graduates, competitive appointment and selection of talents were promoted to seek internal potentials, with a view to fostering a fair, equitable and open environment for employee selection and appointment underpinned by a stronger competitive sense and positive competition. Meanwhile, the selection and training of back-up personnel has been enhanced, such that staff with the right caliber and ambition can undertake more appropriate positions to play to their strengths and enhance efficiency.

人力資源

本集團一直特別重視人力資源管理工作,根據公司業務發展趨勢合理規劃人力資源需求結構,為本公司的高速發展提供持續動力。於回顧年度內,不斷通過自主培養、社會招聘、校園招聘等方式積極提拔及引進人才,採用集中外訓、內部組織、技術交流、個人學習等方式不斷提升員工質素。本集團亦提供不同類型的培訓以不斷挖掘員工的潛力,著眼於員工與公司共同成長、共享成果。

To establish a scientific and standardised human resources management system, develop an effective and execution-friendly mechanism conducive to the selection, training, appointment and retainment of high-calibre talents and build a first-rate team of talents, the Group announced during the year a series of administrative measures, including "Administrative Measures for Staff Recruitment and Appointment", "Administrative Measures for Staff Induction, Probation and Formal Employment", "Regulations for the Selection and Appointment of Officers", "Everbright Greentech Management Administrative Regulations for Remuneration and Benefits", "Everbright Greentech Administrative Measures for Staff Resignation" and "Everbright Greentech Administrative Regulations for Officers' Resignation and Turnover of Duties".

為了建立科學規範的人力資源管理制度,形成有效管用、簡便易行、有利於優秀人才的選、育、用、留機制,打造一流人才隊伍,本集團於年內發佈了一系列管理辦法,包括《員工招聘與錄用管理辦法》、《員工入職、試用、轉正管理辦法》、《幹部選拔任用規定》、《光大綠色環保薪酬福利管理制度》、《綠色環保員工離職管理辦法》、《綠色環保幹部離任交接管理規定》等相關制度。

The Group is committed to foster a workplace characterised by diversity, inclusivity and mutual respect at work for all employees and believes that it should be safeguarded by a relevant mechanism, under which everyone is entitled to equal opportunities for job positions under the system. The Company also believes that the availability of diverse talents is closely associated with corporate development. Hence it is vigorously procuring talents from diverse backgrounds and strives to foster a harmonious, inclusive and diverse workplace for staff of different genders from different ethnic, cultural or professional backgrounds.

本集團致力為全體員工建立一個多元共融以及在工作間互相尊重的工作環境,並提倡以機制提供保障,在制度及工作崗位前人人享有平等機會。本公司亦相信人才多樣性與企業發展關係密不可分,致力延攬多元人才,並努力為不同性別、來自不同種族、文化或專業背景的員工打造和諧共融的多元工作環境。

As at 31 December 2021, the Group had over 3,800 employees in total in Hong Kong and Mainland China. Total staff cost for 2021 was HK\$774,257,000 (2020: HK\$638,850,000). Employees are remunerated according to their qualifications, experiences, job nature and performance, with reference to market conditions. Apart from the discretionary performance bonus, the Group also provides staff with other benefits such as medical insurance and mandatory provident fund.

於二零二一年十二月三十一日,本集團在香港及中國內地合共僱用逾3,800名員工。二零二一年年度之總員工成本為港幣774,257,000元(二零二零年:港幣638,850,000元)。僱員之薪酬乃根據資歷、經驗、工作性質、表現以及市場情況計算釐定。除酌情獎勵花紅外,本集團亦提供其他福利予員工,包括醫療保險及強積金計劃。

•

PRINCIPAL RISKS AND UNCERTAINTIES

During the year under review, the Group placed a stronger emphasis on the effectiveness of risk control on the back of an improved internal control and risk management system. Feasible and effective risk mitigation measures were implemented by improving the internal environment, enhancing dissemination of information and conducting specific inspections, among others, to address material risks of the Group which had been identified and evaluated. Key risks associated with the development of the Group's environmental business included policy changes, trade receivables, environmental compliance and safety management. investment and business development, construction work budget and cost management, as well as recruitment and staff allocation. In addition to the above-mentioned material risks, the Group has also implemented effective preventive measures against the ongoing COVID-19 pandemic and continued to monitor global climate change. In particular, contingency plans and reasonable response measures have been put in place to address risks which might result from extreme weather.

The risk of policy changes refers to the risk of failure to respond to changes in national policies and business models in a timely and effective manner resulting in an adverse impact on the business of the Group, which will affect its compliance, operation and finance. For example, this risk might result in higher operating costs, greater pressure on emission or failure to obtain new energy subsidies in a timely manner, thereby increasing the pressure on operations. The Group has been closely monitoring adjustments to national environmental policies and has been actively involved in advancing national strategies and macro-policies in tandem with the requirements of national development strategies and environmental policies and prudent investment principles, making adjustments to its development approach in response to changes in environmental policies. In the meantime, we have furnished advice and suggestions to relevant policy-making authorities through industry associations and expert teams, in a bid to ensure that the actual conditions and needs of the industry would be taken into consideration by the nation in its policy formulation. The Group has conducted in-depth and detailed analysis on national industrial development strategies and made pre-emptive moves in project deployment to explore new business frontiers in response to national macro-control measures and specific policies on the environmental industry. We intend to seize development opportunities by employing innovative business models, in order to accomplish the stated objective of sustainable development.

主要風險及不確定性

政策變動風險指未能及時有效應對國家政策調整 及商業模式變化而對本集團業務帶來負面影響的 風險,對合規、運營、財務方面存在影響,如可 能導致運營成本上升、排放壓力增加或未能及時 取得新能源補貼,加大運營壓力。本集團一直密 切關注國家對環保政策的調整,堅持順應國家發 展戰略及環保政策要求、穩妥審慎的投資原則, 積極參與國家戰略及宏觀政策的推進,順應環保 政策的變化而調整本集團發展路線。本集團通過 行業協會、專家團隊等向相關政策制定部門諫言 獻策,力求國家在制定政策時會考慮到行業的真 實情況及需求。本集團細緻深入分析國家產業發 展戰略,針對國家對於環保行業的宏觀調控及具 體政策,提早進行項目佈局,拓展新型業務領 域。創新商業模式,抓住發展機遇,實現可持續 發展的預定目標。

The risk of trade receivables refers to the risk of incurring bad debt losses that would affect the Company's profit and solvency owing to the failure to collect trade receivables in a timely manner. With a strong emphasis on trade receivable management, the Group has announced and implemented pertinent rules and regulations to conduct regular analyses on the overall profile of trade receivables, on the basis of which specific call targets and plans have been formulated to ensure reasonable trade receivable turnover periods and the effective implementation of a mechanism for collection. Appraisals of trade receivable collection have also been conducted to effectively implement the clear-up of trade receivables. Regular analysis reports on trade receivable collection, including reports on ageing management and analysis management, have been prepared. Cross-checking with clients has been conducted on a quarterly basis to facilitate examination of trade receivables. Regarding commercial customers, continuous improvements to customer credit check have been made and a management model comprising screening prior to granting credit, supervision of the granting process, and designated tracking after granting is being formed. Flexibility in credit policies and call strategies are afforded in relation to different customers and instant adjustments have been made to reduce the probability of bad debts.

The risk associated with environmental compliance and safety management can be distinguished into the risk associated with environmental compliance and the risk associated with safety management. The risk associated with environmental compliance refers to the risk of exceeding environmental emission limits, safety incidents and adverse external conditions resulting in an adverse impact on project construction and operation. Excessive emission or illicit operations may in the worst case result in administrative penalties, affect tax rebates and oblige the Company to shut down or suspend operations, thereby compromising its reputation. The risk of safety management refers to the risk of safety liability incidents occurring as a result of deficiencies in the safety management regime, imperfections in the safety management system and ineffective implementation of safety management measures, thereby affecting the reputation, compliance and finance of the Company. The Group has persisted in work design optimisation, stringent quality control over project construction and efficiency upgrade for equipment in a bid to enhance project management standards. We have also exercised stringent control over emission indicators to ensure the compliance with emission standards. The Group has consistently procured the project companies to commence requisite technological upgrades. We have developed a centralised environmental information platform and appointed qualified third-party inspection bodies to conduct environmental monitoring according to plans. We have continued to disclose the environmental emission data of its waste-to-energy projects in a proactive move to subject itself to the supervision of the general public. The Group has upheld the principle of "safety comes first in development" and continued to improve, as well as resolutely and consistently implement, its safety management regime, and to fulfill its responsibility in safety management. The Group has conducted itself in strict accordance with the ESHS management regime with consistent implementation of the "Standard Operating Procedure" ("SOP") and formulation of contingency plans for accidents. Safety inspections within the system have been conducted monthly and quarterly to identify and eliminate safety hazards and avoid safety liability incidents. The Group has also conducted numerous sessions of safety training for the learning of safety management knowledge and enhancement of safety risk awareness, with a view to curbing any potential risks at source and improving its safety management standards. Property and liability insurances have been purchased based on the specific conditions of individual projects to transfer the risks as necessary.

環境合規與安全管理風險可分為環境合規風險與 安全管理風險。環境合規風險指環保排放超標、 安全事故、不良外部環境等對項目的建設及運營 帶來負面影響的風險。超標排放或違規操作的最 嚴重影響可能會受到行政處罰,影響退稅或被迫 關停,影響本公司聲譽。安全管理風險指安全管 理體系不健全、安全管理制度不完善、安全管理 措施不到位等原因導致的發生安全責任事故的風 險,為本公司帶來聲譽、合規及財務影響。本集 團一貫堅持優化工程設計、嚴控項目建設品質、 提升設備效能,提高項目管理水準,嚴格控制排 放指標,保證達標排放。本集團不斷推動各項目 公司開展必要的技改工作,並構建統一的環境資 訊平台,委託具有資質的第三方檢測單位按計劃 開展環境監測工作。繼續堅持垃圾發電項目的環 保排放資料公開,主動接受社會及公眾的監督。 本集團始終堅持「生命至上、安全發展的原則」, 持續完善並堅決貫徹執行安全管理體系,落實安 全管理責任。本集團堅持ESHS管理體系,貫徹執 行「標準作業程式」(SOP)、制定了事故應急預案 並每個月、每季度均在系統內進行安全檢查,查 找並消除安全隱患,避免安全責任事故的發生。 本集團亦多次開展安全培訓工作,學習安全管理 知識、提高安全風險意識、防微杜漸,提升安全 管理水準。針對各項目的特殊情況,購買財產及 責任保險,進行必要的風險轉移。

The risk associated with investment and business development refers to the risk of intense competition in the industry affecting the Group's business expansion capacity and the investment return of its projects, resulting in an impact on the Company's business development and financial conditions. The principal operations of the Group, comprising integrated biomass utilisation, hazardous waste treatment, solar energy and wind power, are all subject to intense market competition. The Group has refrained from unwarranted expansion, investment with insignificant profit return and low price competition. We have optimised our project evaluation system and procedure with the establishment of the investment project risk examination committee, which conducts examination on investment project risks to enhance the quality of investment project evaluation and strengthen risk management prior to investment in projects. The Group places strong emphasis on building partnerships and engaging in friendly information sharing with leading fellow enterprises in the industry to closely monitor movements and trends in the industry. Market information is generated on a regular basis to facilitate comprehensive monitoring and analysis of competitors, market status, market investment information, national policies and regulations, status of industry development, frontier developments in technology and organisational management, among others. Internal information packs such as the regular monthly report on market development information and the annual industry analysis report and national market investment guide are prepared. Relevant competition strategies are formulated on a regular basis according to market trends. Regular meetings are held for project companies to facilitate information-sharing and put together different ideas. Reference materials in the forms of minutes, documents and special-topic publications are provided to relevant departments for studying and to the management as reference for decision-making.

投資與業務開發風險指在業內對手的激烈競爭 下,影響本集團的業務拓展能力及項目投資回報 的風險,對本公司業務發展及財務帶來影響。本 集團主營業務包括生物質綜合利用、危廢處置、 光伏發電及風電等均處於較為激烈的市場競爭狀 態。本集團不作盲目擴張、不作無效益投資、不 作低價競爭;優化項目評審制度與流程,設置投 資項目風險審核委員會進行投資項目風險審核, 提升投資項目評審品質,加強投資項目事前風險 管控。本集團重視加強與行業內優秀企業建立合 作夥伴關係並開展友好交流,即時掌握行業動態 及發展趨勢。定期蒐集市場訊息,對競爭對手、 市場現狀、市場投資情況、國家政策制度、行業 發展現狀、技術前沿、組織管理等方面進行全面 把控分析。每月定期完成市場拓展資訊報告表; 每年完成行業分析報告、全國市場投資指引等內 部資料。定時根據市場趨勢,制定相應的競爭策 略。定期組織各項目公司進行交流分享和思路整 合,並以紀要、檔案、專題刊等形式,供相關部 門學習及為管理層決策提供參考。

The risk associated with construction work budget and cost management refers to the risk of incurring investment overruns as a result of inadequate assessment of essential factors such as technical requirements, design scheme, work schedule requirements, project work quality and fundamental conditions for construction, or inaccurate calculation of work volume, during the stage of construction work budget, thereby affecting the Company's financial conditions. The Group has been engaged in ongoing efforts to enhance standardisation of work sites by consistently substantiating its suppliers' list to enable selection of high-calibre partners, while exercising reasonable control over budgets and cost estimation. During the year, the Group enhanced the feasibility studies in depth and quality to bring them closer to the design tasks and increase the accuracy of budget estimates. The furnishing of information between the equipment manufacturers and the design institutes was expedited, while the order for information supply among various equipment was internally clarified to facilitate the streamlining and implementation of the accountability system for incorporation in the appraisal. Thorough understanding of investments made in similar projects was sought in our due diligence process at the preliminary stage; thorough consideration was given to the feasibility and economics of the technical processes at the stage of feasibility study; and construction work was carried out in strict accordance with the design scheme at the construction stage. Equipment tenders commenced only after the completion of preliminary procedures. Work progress requirements were strictly specified with specific penalty terms in the tenders for civil engineering and installation contractors. Control measures and assessments were implemented at each milestone during the course of construction. Optimised designs were sought to maximise reduction in construction work cost. The suppliers' list was expanded and communication with suppliers (construction work contractors in particular) was enhanced to lower project cost.

工程預算與造價管理風險指在工程預算階段,未 能對技術要求、設計方案、工期要求、工程品 質、建設基礎條件等要素進行充分評估,或者對 工程量計算不準確,造成投資失控的情況,對本 公司財務帶來影響。本集團不斷提升工程現場的 標準化水準,不斷充實供應商庫,選擇優秀合作 夥伴,合理控制預算與工程造價。本集團在本年 度提高可行性研究報告深度及品質,使其與設計 工作緊密結合,提升預算的準確性。加快各設備 廠家和設計院之間的相互提資速度,內部理清各 設備間的提資順序,開展責任制梳理和落實工 作,納入考核。在項目前期,充分瞭解同類型項 目的投資情況;在可研階段,充分考慮到工藝的 可行及經濟性;在建設階段,嚴格按照設計方案 進行建設,落實完前期手續後,再進行設備招標 工作;在土建及安裝單位招標過程中,嚴格明確 進度要求,並提出針對性的罰則;在施工過程中 落實每個進度節點的管控,做好每個節點考核。 通過優化設計,儘量降低工程造價;拓展供應商 範圍,加強與供應商(特別是施工單位)的溝通, 降低工程造價。

The risk associated with recruitment and staff allocation refers to the insufficiency of existing staff backup capacity or establishment for important functions and positions, or inability to recruit sufficient management and technical personnel (especially the recruitment of technology team leaders) and experienced staff affecting the fulfilment of the Company's strategic and operating goals, thereby affecting the Company's development, finance and operation. The Group has sought to enhance its efficiency in recruitment and expand its recruitment channels through a variety of means, such as formulating plans to recruit talents from relevant specialised tertiary colleges and exploring the establishment of a long-term staff recruitment mechanism. We have also commenced the assessment of specialised job skills to procure better match between job requirements with staff competence. The Group is committed to improving its overall human resources management standard with greater efforts to maintain and manage staff relations to enhance staff unity and solidarity. Active efforts are being made to investigate the reasons for staff resignation and improve relevant management processes, with a view to making anticipatory preparations that would alleviate the adverse impact of staff turnover on the Company's production and operation. More duty-specific training sessions have been provided to enhance staff performance at job positions.

lack

Risks associated with the COVID-19 pandemic. The COVID-19 pandemic has resulted in significant fluctuations in the prices of raw materials and eco-friendly consumables, thereby affecting the stability of the operation of project companies. Undersupply of raw materials will prevent the projects from reaching their design capacities, thereby resulting in an adverse impact on the Company's operations. Leveraging its strength in scale, the Group has continued to drive technological innovation and encourage staff inspiration, while promoting the experience of advanced projects to enhance production and operational management. Biomass fuel has been put to reasonable use and resources within the system have also been allocated in a reasonable manner. In connection with solid waste raw materials, more types of materials have been processed in greater volumes. Eco-friendly consumables have been put to reasonable use to enhance efficiency. Ongoing effort has also been made by the Group to broaden suppliers' channels, such that reasonable volumes could be maintained to ensure the sufficiency of raw materials. As the pandemic has basically come under effective control in China now, the Group's project companies have started to engage in normalised anti-epidemic measures. Staff health conditions are being closely monitored and the health impact of the pandemic is effectively countered through body temperature monitoring, health code inspection, distribution and use of anti-epidemic supplies and vaccination, thereby safeguarding the normal operation of the Company's production and business.

*新冠病毒疫情風險。*新冠病毒疫情對於原材料價 格、環保耗材價格都造成較大波動,從而對各項 目公司穩定運營造成影響。原材料供應不足將會 導致各項目無法達到設計產能要求,對本公司經 營造成不利影響。本集團發揮規模優勢,持續推 動技術創新,激發員工活力,總結推廣先進項目 經驗,加強生產運營管理。對於生物質燃料採取 合理使用,合理調配本系統內資源;對於固廢原 料,拓展處理品種,增加處理數量;對於環保耗 材,合理使用,提高使用效率。本集團亦不斷拓 寬供應商供貨管道,維持合理數量,確保原材料 充足。目前國內疫情已經基本得到有效控制,本 集團內各項目公司均進入抗疫常態化階段,時刻 關注員工健康狀況,通過監測體溫、健康碼檢 查、發放並使用防疫物品、注射疫苗等方式,有 效抵禦了疫情對員工健康的影響,從而保障了本 公司生產經營的正常進行。

Global climate change has left a material impact on the environment for human survival and, as an enterprise dedicated to environmental improvement, the Group has been monitoring such issue on an ongoing basis. During the year, effective preventive measures were adopted against risks for the Company's project construction and operation that might result from natural calamities, such as flood, hailstorm, persistently high or persistently low temperature, torrential rain, gale and thunderstorm, arising from extreme weather conditions. Measures to address extreme weather have been taken into consideration at the outset of project design, in order to strengthen the projects' ability to withstand disasters. During project operation, plans are drawn up to implement safety measures during extreme weather, while drills are being organised to enhance our ability to deal with such conditions. For projects susceptible to the impact of extreme weather, such as solar energy projects and wind power projects, relevant insurance have been taken out specifically, in addition to due preparations in the stages of project design, construction and operation, to avoid significant loss. Meanwhile, the Group has actively participated in and supported government authorities in the organisation of environmental projects conducive to the attainment of Dual Carbon, especially projects on safe disposal of waste, clean renewable energy and environmental remediation projects relating to soil, the atmosphere and water bodies, in a persistent effort to contribute to the improvement of the environment.

ENVIRONMENTAL AND SOCIAL MANAGEMENT

The Group has continued to make improvements to its ESHS management system, driving ongoing upgrades in the external as well as internal management of environment, safety, occupational health and social responsibility and improving systematic, regulated, standardised and delicacy management throughout the Group to maximise control over relevant risks and eliminate management deficiencies.

全球氣候變化對人類生存環境造成了重大影響, 本集團作為致力於環境改善的企業,對此持續保 持關注。本年度,針對極端天氣現象所引起的自 然災害,如洪水、冰雹、持續高溫、持續低溫、 暴雨、大風及雷電等,對本公司項目建設及運營 可能產生的風險進行有效防範。從項目設計開始 就考慮到極端天氣發生時的應對,提高項目對災 害的抵禦能力。項目運營期間,針對極端天氣編 製安全措施預案並組織演習,提高應對能力。對 於易受極端天氣影響的項目,如光伏發電項目及 風力發電項目,除在項目設計、建設及運營各階 段進行準備外,還有針對性投保相應保險,避免 出現重大損失。同時,本集團亦推動積極參與及 配合相關政府部門進行有助於實現雙碳的環保項 目,特別是對各類廢棄物進行安全處置、清潔可 再生能源,對土壤、大氣及水體進行環境修復相 關領域項目,力求不斷改善環境。

環境和社會管理

本集團不斷改進ESHS管理體系,推動環境、安全、職業健康和社會責任等內外部管理的不斷提升,優化本集團的系統化、規範化、標準化和精細化管理,最大限度管控相關風險,消除管理缺陷。

.

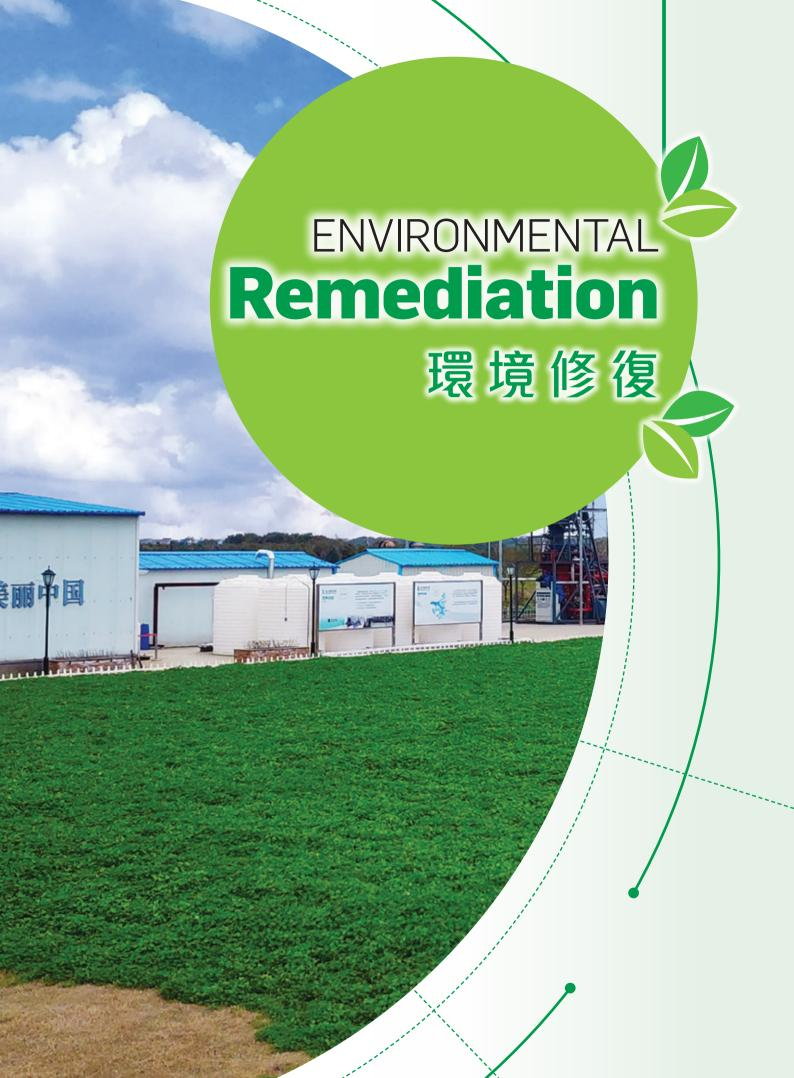
In 2021, the Group focused on enhancing management over operators of relevant parties and high-risk operations and exercised effective control over operational risks with the drafting of 9 standard regulatory procedures for high-risk operations and the launching of 17 joint inspections on specific areas. Regarding environmental management, the environmental management system was updated for better applicability with enhanced process supervision and pre-emptive warning to ensure compliant emission. In connection with epidemic prevention, the Group vigorously fulfilled its social responsibilities on top of persistent implementation of normalised epidemic control measures and was commended and honoured by the government for sending selected volunteers to assist the local governments of epidemic-affected areas to handle infected medical waste.

二零二一年度,本集團重點加強對相關方作業人員和高風險作業的管控,起草高風險作業管控標準程序9項,開展聯合專項檢查17次,有效地對作業風險進行管控;環境管理方面,對環境管理制度進行了適用性更新,強化過程監管和事面預警,確保達標排放;疫情防控方面,本集團在堅持落實常態化疫情防控措施的同時,積極承擔社會責任,選拔志願者赴疫區協助地方政府處理涉疫醫療廢棄物,獲得政府嘉許和榮譽。

The performance of the operations and environmental services of the Group's projects are gauged in strict adherence to relevant standards and requirements of their respective environmental impact assessment reports, taking into account the expectations of the neighboring communities. Major laws, regulations and standards applicable to the Group's projects include the "Environmental Protection Law of the People's Republic of China", the "Production Safety Law of the People's Republic of China", the "Labor Law of the People's Republic of China", the Standard for Pollution Control on the Municipal Solid Waste Incineration (GB18485-2014), Directive 2010/75/EU and its relevant Annexes/ Amendments, the Emission Standard of Air Pollutants for Thermal Power Plants (GB13223-2011), the Standard for Pollution Control on the Hazardous Waste Landfill (GB18598-2019) and the Standard for Pollution Control on Hazardous Waste Incineration (GB18484-2020), among others. No breach of the said laws and regulations and environmental standards resulting in significant loss for and impact to the Group was recorded in 2021.

本集團項目運營和環境服務的表現嚴格按照相關標準及環境影響評價報告的要求,並將周邊社區期望納入考慮。適用於本集團項目的主要法規和標準包括:《中華人民共和國環境保護法》、《中華人民共和國安全生產法》、《中華人民共和國勞動法》、生活垃圾焚燒污染控制標準(GB18485-2014)和歐盟指引2010/75/EU及其相關附表/修訂、火電廠大氣污染物排放標準(GB13223-2011)、危險廢物填埋污染控制標準(GB18598-2019)以及危險廢物焚燒污染控制標準(GB18484-2020)等。本集團於二零二一年沒有因違反以上法律法規及環保標準而導致重大損失和影響的記錄。









Sustainability Governance Structure 可持續發展管治架構



We are committed to incorporating the philosophy of economic, environmental and social sustainability into our business and management practices, with specific responsible units named for the three dimensions of supervision, decision-making and execution. During the year under review, the Company added the new requirements for expertise and experience in responsibilities relating to risk management and sustainability in its "Nomination Policy" to support the Company's strategy and goals. Under the leadership of the Board, the Sustainability Committee and sustainability working groups enable the senior management to work with the subsidiaries and functional departments in a concerted manner with joint responsibility to drive the Group's sustainability efforts. The Sustainability Committee and sustainability working groups hold regular meetings and report to the Board. Furthermore, our enterprise risk management process provides comprehensive coverage of various risks, taking into account the effective preventive measures that were adopted against risks for the Company's project construction and operation that might result from climate change. Assisted by the Audit and Risk Management Committee and the Sustainability Committee, the Board has reviewed our risks and performance in sustainability to ensure that the Group has established and maintained an appropriate and effective risk management and internal control system. The annual risk management review indicates that our existing control measures are generally effective despite the macro-economic conditions and the higher risk levels of individual risk factors owing to the COVID-19 pandemic.

我們致力將經濟、環境及社會可持續發展理念融入業務和管理常規之中,明確監督、決策及執行三個層面的負責 單位。於回顧年度內,本公司在《提名政策》中新增風險和可持續發展責任專業知識及經驗的要求,以配合本公司 戰略和目標。董事會率領可持續發展委員會及各個工作小組,讓高級管理層和各子公司及職能部門以同心協調、 共同負責的態度攜手推動本集團在可持續發展的工作。可持續發展委員會及各個工作小組定期舉行會議,並向董 事會作彙報。此外,企業風險管理流程全面覆蓋各項風險,其中包括氣侯變化對本公司項目建設及運營所可能產 生的風險進行有效防範。在審核及風險管理委員會及可持續發展委員會的協助下,董事會已檢閱可持續發展的風 險和表現,以確保本集團建立及維持適當及有效的風險管理及內部監控系統。年度風險管理檢視結果顯示,儘管 宏觀經濟形勢和新冠病毒疫情增加個別風險的風險值,現有管控措施基本有效。

Full text of the sustainability report will be posted on the websites 完整版可持續發展報告將於本年度稍後時間上載 of Everbright Greentech under the section "CSR" on the 至光大綠色環保網站主頁「社會責任」一欄及香港 homepage and Hong Kong Exchanges and Clearing Limited 交易及結算所有限公司(「港交所」)網站。 ("HKEx") later this year.



Assessing and determining risks and opportunities relating to the Group's sustainability, formulating relevant management directives and supervising the effectiveness of work done, assuming overall responsibility for the Group's ESG strategies and reporting.

評估及釐定本集團的可持續發展風險及機遇,制定相應管理方針和監督工作成效,為本集團的環境、社會及管治 策略及匯報承擔整體責任。



Comprising the Chief Executive Officer and 3 Independent Non-executive Directors to assist the Board in the implementation and supervision of the Group's sustainability work and report to the Board on the Group's sustainability matters on a regular basis.

由行政總裁及三位獨立非執行董事組成,協助董事會履行及監察本集團可持續發展的工作,並定期向董事會彙報本集團可持續發展相關事宜。



Formed by principals of relevant departments and staff members appointed by the principals, the "Operational Management Working Group", "Employment and Community Investment Working Group", and "Compliance and Risk Working Group" support the Group's sustainability initiatives.

由相關部門主管及各主管委派員工組成「運營管理工作小組」、「僱傭及社區投資工作小組」和「合規與風險工作小組」,支持本集團在可持續發展的工作。

Following the formulation of sustainability strategies in 2020, the Group has identified 7 priority areas based on the sustainability trends most relevant to its business. They include climate change, circular economy, cyber security and data privacy, technological development, supply-chain management, investment in sustainability and employee inclusivity and equal opportunity. The current review attests to our determination to "Create Better Investment Value and Undertake More Social Responsibility". The progress of relevant initiatives will be presented in greater detail in the annual sustainability report to be published later this year.

隨著我們在二零二零年開展制定可持續發展戰略 工作,本集團根據與業務最為相關的可持續趨勢 設定7個優先工作範疇,包括氣候變化、循環經 濟、網絡安全及數據隱私、技術發展、供應鏈管 理、可持續發展投資及員工共融及平等機會。是 次檢討見證我們為持份者「創造更好投資價值, 承擔更多社會責任」的決心。有關的工作進度將 會在本年度稍後時間發表的年度可持續發展報告 中詳細彙報。

Priority areas 優先工作範疇

Background 背景描述

Performance and progress during the year 年度表現和進程

Climate change



Emissions reduction targets have been set for each country under the "Paris Agreement", aiming to control global warming during the century within 2 degrees Celsius since the level of the Industrial Revolution. In response to the challenge of climate change, the Chinese government and Hong Kong SAR Government have announced the longterm goal of achieving carbon neutrality in 2060 and 2050, respectively. However, climate change has already created numerous problems, such as rising sea levels, frequent extreme weather and torrential rain that causes mudflows, posing real threats to corporations operating in different regions, such as damage to equipment, staff casualties and loss of data, among others.

• The Group actively reduced greenhouse gas ("GHG") emissions and worked to lower emissions in accordance with international carbon reduction targets. Moreover, professionals were invited to conduct research on how to improve quality and enhance efficiency at various projects, with the aim of reducing energy consumption and thereby lowering GHG emissions. In Henan Province, for example, the Xiayi Integrated Project, Zhecheng Integrated Project and Sheqi Integrated Project carried out conversions to attain ultra-low emissions during the year, which were expected to reduce the emission of nitrogen oxides and sulphur dioxide by approximately 320 tonnes annually.

- The Group conducted in-depth research on market opportunities under the strategic backdrop of Dual Carbon and actively explored new business models, in a bid to foster new growth poles. During the year under review, we completed the "Greentech Carbon Neutrality Research Report" and the preliminary research for developing carbon reduction assets to prepare the Company for the development of carbon reduction assets.
- The Group appreciates that it is imperative to take the climate change issue into consideration when formulating its policies and long-term plans. We will conduct a comprehensive analysis to further assess the impact of climate change on our business, so as to improve long-term as well as short-term response measures, such as contingency plans for extreme weather and expanding sources for the supply of raw materials, among others.

Performance and progress

Priority areas 優先工作範疇

Background 背景描述

during the year 年度表現和進程

氣候變化



《巴黎協定》設定各國的減排目標,致力在本世紀內把全球氣溫自工業革命以來的增幅控制在攝氏兩度以內。為回應氣候變化的挑戰,中國政府和香港特區政府更先後宣佈了在二零六零年及二零五零年達致碳中和的遠大目標。然而,氣候變化已引起許多問題,如海平面上升、極端天氣頻繁以及大雨引發泥石流等,對企業於不同地區的營運構成實體威脅,如設備損壞、員工傷亡和數據丢失等。

- 本集團積極減少溫室氣體排放,並致力 按照國際減碳目標降低排放量。此外, 我們邀請專業人士對多個項目進行提質 增效調研,旨在減少消耗能源,以減少 相關的溫室氣體排放。以河南省為例, 夏邑一體化、柘城一體化、社旗一體化 項目於年內進行了超低排放改造,預計 每年共可減氮氧化物和二氧化硫約 320噸。
- 本集團深入研究雙碳戰略背景下的市場機遇,積極探索新的商業模式,謀求打造新的增長極。我們於回顧年度內完成《綠色環保碳中和調研報告》以及碳減排資產開發前期調研,為本公司碳減排資產開發做好準備。
- 本集團明白在制定集團政策及長遠計劃 時必須考慮到氣候變化問題。我們將會 進行綜合分析以進一步評估氣候變化對 業務的影響,以便完善長遠和短期應對 措施,例如極端天氣應急預案、拓展原 料供應來源等。

Priority areas

優先工作範疇

Circular economy



Background

背景描述

The circular economy stresses efficiency for the use of resources. An increasing number of corporations are exploring the feasibility of incorporating such concept in their business models, such as increased recycling and extension of useful life of products. The Chinese government has amended the "Circular Economy Promotion Law of the People's Republic of China" with the aim of enhancing efficiency in the use of resources and achieving sustainable development. The implementation of stringent national and regional policies will accelerate the general transformation of the society to circular economy. As a result, environmental enterprises will embrace massive opportunities for development.

Performance and progress during the year 年度表現和進程

- The Group was driving transformation in full force. The integrated biomass utilisation business was steering transition towards high value-added operations, as we continued to advance in our development in the heat supply market; the hazardous and solid waste treatment business was steadily transforming into an industrial environmental service provider, underpinned by the successful launch of the end-of-life tyre recycling business; we entered the solar market for the first time since our spinoff listing as our business presence was extended to Hong Kong. With a strong emphasis on creating driving force through technological innovation, the Group is commencing technological research to ensure our technologies meet the needs of our business transformation.
- To implement the national and provincial principle of giving priority to water conservation, local regions were actively driving water conservation initiatives in cities to increase the efficiency of water consumption; following joint examination by multiple parties, Everbright Biomass Energy (Weihai) Limited, Everbright Biomass Energy (Chuzhou) Company Limited*, Everbright Biomass Energy (Lingbi) Limited and Everbright Environmental Energy (Lingbi) Limited* were granted the status of provincial water conservation enterprise for the year 2021. The Group will continue to solidify its achievements in water conservation to bring into full play its role as an exemplary in water conservation and consistently improve its standard in water conservation management.

Priority areas 優先工作範疇

Background 背景描述

Performance and progress during the year 年度表現和進程

循環經濟



循環經濟強調資源使用的效率,越來越多 企業開始探討將此納入其商業模式的可行 性,如增加產品回收利用及延長使用壽命 等。中國政府已修訂《中華人民共和國循 環經濟促進法》,旨在繼續提高資源使用 效率,實現可持續發展。國家及地區相關 政策的收緊,將會加快整個社會轉型至循 環經濟的速度,環保企業亦將從中獲得大 量發展機遇。

- 本集團全力推動轉型發展。生物質綜合利用業務向高附加值方向轉型,供熱市場開發工作持續推進;危廢及固廢處置業務穩步向工業環保服務商轉型,成功開拓廢舊輪胎資源化利用策務;自分拆上市以來首次佈局光伏市場,業務版圖延伸至香港地區。本集團高度重視通過技術創新發展創造動力,並正在開展技術研究工作深入契合本公司業務轉型發展的需要。
- 為貫徹落實國家、省節水優先方針,各地方區域積極推進城市節水工作,提高用水效率;經過多方聯合審查,光大生物能源(威海)有限公司、光大生物能源(靈璧)有限公司及光大環保能源(靈璧)有限公司獲確定為二零二一年度省級節水型企業。本集團將繼續鞏固節水工作成果,充分發揮節水示範作用,不斷提升節水管理水平。

Priority areas

Background

背景描述

during the year 年度表現和進程

Performance and progress

優先工作範疇

privacy



Cyber security and data With the ongoing development of the information-based society, cyber security and data privacy has become one of the issues that corporations are bound to face in their operations. As an environmental enterprise, we are required to process massive customer information and environmental data in our daily operations. Hence, we are subject to the issue of cyber security and data protection on a massive scale.

網絡安全及數據隱私



隨著信息化社會的不斷發展,網絡安全及 數據隱私已成為企業於營運過程中不得不 面對的問題之一。作為環保企業,日常營 運需處理大量客戶信息以及環保數據,因 此將會面對數量龐大的網絡安全及數據保 護問題。

- The Group has formulated the "Confidentiality Regulations" for the protection of the Group's confidential information, including customer information and privacy, against illicit use. Staff privy to confidential information are required to receive prejob confidentiality training. During the year under review, the "staff cyber information security awareness training and cyber security management training for information management officers" was arranged to enhance staff awareness for cyber information security and competence in preventing and handling cyber security incidents.
- To enhance management of inside information disclosure, the Group amended its "Policy and Procedures on Disclosure of Inside Information" during the year, providing detailed guidelines to all employees to ensure strict compliance with pertinent laws and regulations. Furthermore, we published the notice of "Code of Corporate Conduct (Trial)" during the year to specify the code of conduct for all employees, including compliance with national and corporate regulations on confidentiality.
- 本集團已制定《保密制度》,致力維護 本集團秘密不被違規使用,其中包括客 戶資料和隱私。此外,所有涉密崗位人 員上崗前須接受相關培訓。於回顧年度 內,我們為員工安排「員工網絡信息安 全意識培訓暨信息管理專員網絡安全管 理培訓」,以加强他們對網絡信息安全 的意識及預防及處理網絡安全事件的 能力。
- 為加強內幕消息披露管理,本集團年內 修訂了《內幕消息披露政策及程序》, 向所有僱員提供詳細指引,確保嚴格遵 循有關法律和法規。此外,我們年內印 發的《企業行為守則(試行)》通知,明 確全體員工行為,包括遵守國家和公司 的保密規定。

Priority areas 優先工作範疇

Background

背景描述

According to the "China Renewable Energy Development Report 2019" published by China Renewable Energy Engineering Institute, China currently ranks first in the world in terms of installed capacity for wind power and is expected to sustain rapid growth in the future, thereby offering opportunities for development to environmental companies engaged in renewable energy. Conversely, the rapid development of renewable energy will oblige environmental companies to upgrade their technologies and management competence in this sector.

Performance and progress during the year 年度表現和進程

- During the year under review, the Group's research effort focused on carbon neutrality, solar energy storage and charging integration, recycled of bulk industrial solid waste, remediation of old landfill sites, end-of-life tyre recycling and incineration of hazardous waste with high sulphuric and halogenic contents, which provided support for the technical feasibility of its new business categories. The project for the "Development and Application of Safe, Clean and Efficient Incineration Technology for General Combustible Industrial Solid Waste", an international cooperation project in technology innovation of the Group under the National Kev Research and Development Programme, commenced successfully with preliminary completion of interim tasks, and provided nationwide technical support for 3 hazardous waste incineration projects, including Lianyungang Phase III, Haimen and Wenling.
- The Group developed the group standards of the audit guide for voluntary GHG emission reduction by biomass power generation projects in collaboration with BEIPA and formulated the "Propositions Relating to Regulations for Automatic Monitoring Data Marking of Pollutant Discharge Entities in Thermal Power, Cement and Paper Industries (Trial)" to drive qualitative development of the industry as a whole.



Technological development

Priority areas 優先工作範疇

Background 背景描述

during the year 年度表現和進程

Performance and progress

技術發展



據中國水電水利規劃設計總院發佈的《中國可再生能源發展報告2019》披露,目前中國的風力發電裝機容量已居世界第一,並預計未來會繼續快速增長,為從事可再生能源發展的環保企業帶來發展機遇。而可再生能源的快速發展亦將迫使環保企業必須提升其相應技術和管理能力。

- 於回顧年度內,本集團重點圍繞碳中和、光儲充一體化、大宗工業固廢資源化利用、老舊填埋場修復、廢舊輪胎資源化利用、高硫高鹵素危廢焚燒等方面開展研究工作,為新業務類型的技術可行性提供支撐。本集團國家重點研發計劃國際科技創新合作專項一「一般可燃工業固廢安全清潔高效焚燒技術開發及應用」項目順利啟動,階段性工作初步完成,並為連雲港三期、海門及溫嶺等3個危廢焚燒項目建設提供了全國技術支持。
- 本集團配合生物質能產業促進會,開發生物質能發電項目溫室氣體自願減排核算指南團體標準,並編製了《關於對《火電、水泥和造紙行業排污單位自動監測數據標記規則(試行)》的相關建議》,以推動行業整體向更高質量發展。

Priority areas 優先工作範疇

Background 背景描述

Performance and progress during the year 年度表現和進程

Supply-chain management



Supply-chain management is closely associated with corporate development, and the environmental and social risks inherent in the supply chain will affect a corporation's sustainability performance. Therefore, efficient supplier management will be one of the crucial trends for sustainable development in the future.

• The Group has formulated the "ESG Policy" which specifically requires due diligence on the supply chain to ensure there are no practices of child labour or forced labour in any form, serious health and safety risks and environmental risks, among others.

• The "Measures for Suppliers' Management" provides for the management of suppliers by tiers, stipulating the management duties of each tier such as the development, inspection and subsequent dynamic assessment of suppliers, among others. Suppliers in violation of rules will forthwith be included in the list of disqualified suppliers and be subject to restrictions in participating tenders.

• 本集團已制定《環境、社會及管治政 策》,明確説明應對供應鏈進行盡職調 查,保證絕不出現任何形式的童工、強 制勞工、嚴重健康安全風險以及環境風 險等。

• 《供應商管理辦法》明確供應商分層級 管理,並列明各個層級的管理職責,包 括供應商開發、考察及後期動態評價 等。若供應商出現任何違規行為,則立 即列入不合格供應商名單,並限制參加 投標。

供應鏈管理



供應鏈管理已與企業的發展息息相關,供 應鏈內的環境和社會風險將會影響企業的 可持續發展表現。因此,關於供應商的高 效管理將是未來可持續發展的關鍵趨勢之

Priority areas 優先工作範疇

Background 背景描述

Performance and progress during the year 年度表現和進程

Sustainable investment



In recent years, as sustainability has been increasingly valued by governments, corporations and the general public, investment in sustainable development has become an important means to advance corporate sustainability and as one of the directions in future development.

• In July 2021, the Company successfully issued the nation's first carbon-neutral and rural vitalisation green panda medium-term notes for an amount of RMB1 billion. The successful issuance of the carbon-neutral and rural vitalisation notes represented Everbright Greentech's active response to and solid implementation of China Everbright Group's action plan for Dual Carbon expedition and transition to low-carbon operation, as well as the rural vitalisation scheme comprising "Four Principal Plans" and "Creating 800 Projects".

- In future, we will procure efficient application of the issue proceeds to grasp opportunities in the green business. We will continue to fully utilise various financing instruments in the bond market and facilitate the issuance of the remaining credit limit as and when appropriate to provide long-term financial coverage for the Company's sustainable development.
- 於二零二一年七月,本公司成功發行全國首單碳中和及鄉村振興綠色熊貓中期票據,發行規模為人民幣10億元。本次碳中和及鄉村振興票據的成功發行是光大綠色環保對中國光大集團推進雙碳、加快綠色低碳轉型行動方案,以及實施「四大計劃」、「打造八百工程」鄉村振興方案的積極回應和有力踐行。
- 未來,我們將高效利用募集資金,牢牢 把握綠色機遇,繼續充分利用債券市場 的各種融資工具,適時推動剩餘額度發 行工作,為本公司可持續發展提供長遠 的資金保障。

可持續發展投資



近年來,隨著可持續發展日益受到政府、 企業以及民眾的重視,可持續發展投資已 成為促進企業可持續發展的重要手段,以 及未來發展的方向之一。

Priority areas 優先工作範疇

Background 背景描述

Performance and progress during the year 年度表現和進程

opportunity



Staff inclusivity and equal As one of the important aspects of sustainability, staff inclusivity and equal opportunity has garnered increasing public attention. People of different genders, nationalities, cultural upbringings and academic backgrounds as well as those with disabilities will bring to the enterprise ideas and insights from different perspectives, enabling the enterprise to develop new strategies to address risks as well as opportunities that might emerge in its operations.

• In persistent adherence to the "peopleoriented" principle for development in its daily operations, the Group attaches great importance to the protection of staff interests, which includes respect and protection of human rights, the fostering of sound employment relationship and absolute prohibition of child or forced labour. Moreover, we have formulated the "Human Resources Management Policy" for our Hong Kong employees during the year to further regulate the process and management of staff recruitment.

The Group practices equal treatment of all staff and ensures equal opportunity in recruitment, salaries and wages, promotion, training and career development; in the meantime, we continue to develop a workplace with gender diversity and ensure special care for female and ethnic minority staff in relation to holidays and benefits, working environment, learning and group activities.

- 本集團於日常運營過程中堅持「以人為 本」的發展理念,重視對於員工權益的 維護,例如尊重及保障人權,建立良好 勞資關係及堅決杜絕童工及強制勞工。 此外,我們年內為香港僱員制定《人力 資源管理制度》,進一步規模招募流程 和管理。
- 本集團對所有員工一視同仁,保證於招 聘、薪資、晉升、培訓和職業發展等方 面為所有員工提供平等機會;同時我們 持續構建性別多元的工作環境,保證於 假期福利、工作環境、學習成長和集體 活動等方面給予女性員工和少數族裔員 工群體重點關懷。

員工共融及平等機會



員工共融及平等機會作為可持續發展的重 要範疇之一,已越來越受到公眾的關注。 不同性別、國籍、文化背景、學歷背景及 殘障人士等將會為企業提供不同角度的思 維和見解,以開發新的策略用於應對各種 營運過程中可能出現的風險和機遇。





Corporate Governance Report 企業管治報告

COMPLIANCE WITH THE CORPORATE GOVERNANCE CODE

The Group believes that maintaining sound and high standards of corporate governance is not only a key element in safeguarding the interest of the Shareholders but also creating long term value for all relevant stakeholders by enhancing the corporate value, accountability and transparency of the Group.

The Group has constantly reinforced its internal control, risk prevention and management, corporate governance through a set of rules and regulations. The Group strives to inculcate the corporate governance, risk management and sustainable development concept into the Company's operation and business for cultivating the strong backup to the breakthrough development of the Company's business.

The Corporate Governance Code (the "CG Code") set out in Appendix 14 to the Rules Governing the Listing of Securities on The Stock Exchange of Hong Kong Limited (the "Stock Exchange") ("Listing Rules") has been adopted by the Board as the guidelines of corporate governance practices of the Company. During the year of 2021, the Company has fully complied with the code provisions set out in the CG Code.

遵守企業管治守則

本集團相信維持穩健及高水平企業管治,不單是 保障股東權益的要素,更能提升企業價值及加強 本集團的問責性及透明度,為所有相關持份者創 造長期價值。

本集團通過一系列規章制度,不斷加強內部監控、風險防控與企業管治。本集團致力將企業管治、風險管理和可持續發展的理念,融入本公司營運與業務,為本公司業務的突破性發展,打造強大後盾。

董事會已採納《香港聯合交易所有限公司(「聯交所」)證券上市規則》(「《上市規則》」)附錄十四所載的《企業管治守則》(「《企業管治守則》」),作為本公司的企業管治常規指引。於二零二一年度,本公司一直全面遵守《企業管治守則》所載守則條文。



Road map to an effective Board 實現高效董事會的路線圖

1. RESPONSIBILITIES

The Board is responsible for formulating business policies and strategies, directing and supervising management of the Group, adopting and monitoring internal business and management control, approving and monitoring annual budgets and business plans, reviewing operational and financial performance, reviewing and monitoring the Company's systems of corporate governance, ESG, internal control, and risk management. It oversees the task of making decisions in the best interest of the Company and maximizing the financial performance of the Company. The Board has delegated the daily operations and the execution of Board policies and strategies by formulating and implementing of annual work plans and medium-term development plans for the Group to the management committee of the Company ("Management Committee"). The Company formalized the functions reserved to the Board and those delegated to Management Committee.

Management Committee holds meeting every month for discussing and reviewing the investment proposals, key personnel matters and appraisals, project schedules, budget executions, etc.

The Board has established 3 Board committees, namely Audit and Risk Management Committee, Remuneration Committee and Nomination Committee, to oversee the particular aspect of the Company's affairs. The Board committees are provided with sufficient resources to discharge their duties.

The Board acknowledges that it should take leadership for and accountability in promoting a top-down culture to ensure ESG considerations are part of the business decision-making process. Our comprehensive sustainability governance structure ensures the smooth implementation of sustainable development. A general description of the structure is set out in the section headed "Summary of the Sustainability Report" on pages 56 to 57 of this annual report. Details of the same will be stated in the 2021 sustainability report of the Company.

1. 責任

管理委員會每月舉行會議,以討論及審閱 投資方案、主要人事事宜及評核、項目進 度、預算執行情況等。

董事會已建立三個董事委員會,即審核及 風險管理委員會、薪酬委員會及提名委員 會,以監督本公司事務之特定範圍。董事委 員會配備充足資源以履行其職務。

董事會認同,其應在由上至下的文化推廣中發揮領導作用及承擔責任,以確保環境、社會及管治考量因素成為商業決策過程的一部分。我們的全面可持續發展管治架構確保可持續發展的順暢落實。架構概述載於本年報第56至57頁的「可持續發展報告摘要」一節。有關詳情將於本公司二零二一年可持續發展報告中提述。

The Company has subscribed appropriate and sufficient insurance coverage on Directors' liabilities in respect of legal actions taken against the Directors arising out of corporate activities. The Directors may seek independent professional advice at the Company's expenses in carrying out their duties and responsibilities.

All Directors have full and timely access to all relevant information in relation to the Group's businesses and affairs as well as unrestricted access to the advice and services of the Company Secretary, who is responsible for providing Directors with board papers and related materials. The Company provides monthly updates to the Board members on the Company's performance and position to enable them to make a balanced and understandable assessments on the Company's performance, position, and prospect.

Board Evaluation

The Board recognizes that a formal, objective, and open assessment on a continuous basis can enhance the effectiveness of governance structure of the Company. Through the annual board evaluation exercise, each Director can share his/her opinions and concerns to the Company, which enhances Directors' accountability. The evaluation also enhances the continuing improvement and development of the Board and the Board committees by reflecting on their respective performance during the year, in turns improving board effectiveness and maximising its strengths. The Company Secretary acts as a bridge between the Board and the management of the Company, delivers the Board's opinions and concerns to the management, which in turn can take appropriate actions and report to the Board.

During the year under review, the Company conducted a board evaluation in the form of a questionnaire with a peer comparison, which took into account 5 key board performance and corporate governance areas, including Board structure, performance of the Board and Board committees, independent views, communication with stakeholders and professional development, allowing each Board member to rate relevant items in different areas. The Company Secretary conducted statistics on the evaluation results which concluded that the self-evaluation of the Board was at a mid-to-high satisfying level, and had reported the evaluation results to the Nomination Committee and the Board.

本公司已投購合適並充足的保險,保障董事因企業活動而遭提出法律行動的責任。 董事可就執行職務與職責尋求獨立專業建議,費用由本公司承擔。

全體董事可全面並適時查閱有關本集團業務及事務之全部相關資料,並可不受限制地獲得公司秘書(負責向董事提供董事會文件及相關材料)尋求意見與服務。本公司每月向董事會成員提供本公司表現與業務狀況之更新,使彼等能對本公司的表現、狀況與前景,作出持平知情的評估。

董事會評估

董事會認同,持續正式、客觀及公開評估可提升本公司的管治架構的效率。透過每年董事會評估活動,各董事可分享其對對語。可的意見及關切,提升董事的問責。評估亦透過反映董事會及董事委員會各自於年內的表現提供其持續改善及發展,提升其優勢。公司秘書作為事會效能,充分發揮其優勢。公司秘書作為事會與管理層的橋樑,向管理層因此能採取適當行動並將向董事會彙報。

於回顧年度內,本公司以問卷調查附以同 儕比較形式進行董事會評估,當中考慮了5 個關鍵董事會績效及企業治理領域,包括 董事會架構、董事會及董事委員會的績 獨立意見、與持份者溝通及專業發展, 董事會成員為不同領域的相關項目進結 分。公司秘書就評核結果作出統計,總結 事會自我評核屬於中高階的滿意水平, 已把評核結果向提名委員會及董事會作出 彙報。

2. LEADERSHIP AND INDEPENDENCE

Mr. WANG Tianyi is the Chairman of the Board and Mr. QIAN Xiaodong is the Chief Executive Officer of the Company. The division of responsibilities between the Chairman of the Board and the Chief Executive Officer are clearly divided to ensure a balance of power and authority and to reinforce their independence and accountability.

Mr. WANG Tianyi, being the Chairman, is responsible for providing leadership to the Board and ensuring that the Board functions effectively; that Directors receive in a timely manner adequate information which is complete and reliable and that all Directors are properly briefed on issues arising at Board meetings. The Chairman also encourages Directors to participate actively in and to make a full contribution to the Board so that the Board acts in the best interest of the Company.

Mr. QIAN Xiaodong, being the Chief Executive Officer, is responsible for the daily operations of the Company, execution of business policies, strategies, objectives and plans as formulated and adopted by the Board and leading the management of the Company.

In compliance with rule 3.10 of the Listing Rules, the Company has appointed 3 Independent Non-executive Directors, one of whom has appropriate professional qualifications in accounting and financial management. The Company has received from each of the Independent Non-executive Directors an annual confirmation of his independence and considers them to be independent in accordance with the guidelines for assessing independence set out in rule 3.13 of the Listing Rules. The Nomination Committee has reviewed and concluded that there is no business or other relationships with the Group or management that are likely to affect, or could affect their independence.

Directors have disclosed to the Company the number and nature of office held in Hong Kong and overseas listed companies and organizations, and their other significant commitments. Biographical details of the Directors are set out on pages 109 to 114 of this annual report.

2. 領導能力及獨立性

王天義先生為董事會主席,而錢曉東先生 為本公司行政總裁。董事會主席與行政總 裁之職責分工清晰,以確保權力及授權平 衡有致,同時加強彼等的獨立性及問責性。

主席王天義先生負責領導董事會,確保董事會有效運作;董事得以及時獲得完整可靠且充分的資料,且所有董事能概括了解將在董事會會議上提出的問題。主席亦鼓勵董事積極參與董事會,為其鞠躬盡瘁,務求令董事會為本公司的最佳利益行事。

行政總裁錢曉東先生負責本公司的日常營 運、執行由董事會制定及採納的業務政策、 策略、目標及計劃以及領導本公司的管理 層。

遵照《上市規則》第3.10條,本公司已委任三名獨立非執行董事,其中一名具備會計及財務管理方面之合適專業資格。根據《上市規則》第3.13條所載有關獨立性評估之指引,本公司已收悉每名獨立非執行董事有關其獨立性之年度確認書並認為彼等均獨立人士。提名委員會已檢閱並認為,彼等工無業務或與本集團或管理層的其他關係可能會影響或似乎會影響其獨立性。

董事已向本公司披露,彼等在香港及海外上市公司與機構所擔任的職位數目與性質,以及所承擔的其他重大職務。董事詳細履歷載於本年報第109至114頁。

74

The Company has maintained an updated list of its Directors identifying their roles and functions on websites of the Company and HKEx. Independent Non-executive Directors are identified as such in all corporate communications that disclose the names of Directors of the Company.

本公司於本公司及港交所網站上登載一份 最新董事名單,當中註明彼等之角色及職 能。本公司在所有會披露董事姓名的公司 通訊中,已明確説明獨立非執行董事的身 份。

3. COMPOSITION AND NOMINATION

As at 31 December 2021, the Board consists of 9 members, including:

Mr. WANG Tianyi (Non-executive Director and Chairman)

Mr. QIAN Xiaodong (Executive Director and Chief Executive Officer)

Mr. YANG Zhiqiang (Executive Director and Vice President)

Mr. LO Kam Fan (Executive Director and Chief Financial Officer)

Ms. GUO Ying (Non-executive Director)

Mr. SONG Jian (Non-executive Director)

Mr. CHOW Siu Lui (Independent Non-executive Director)

Mr. Philip TSAO (Independent Non-executive Director)

Prof. YAN Houmin (Independent Non-executive Director)

All Non-executive Directors and Independent Non-executive Directors have entered into letters of appointment with the Company for a specific term. Under the Memorandum and Articles of Association of the Company (the "Articles of Association"), the term of service as a Director is subject to retirement by rotation and re-election. The Board is empowered to appoint any person as a director to fill the casual vacancy on or as an additional director of the Board. According to the "Board Diversity Policy" and "Nomination Policy", the Board considers a candidate's gender, experience, skill and knowledge and competency and ability to fulfill duty of care and diligence and fiduciary duties and recommendation by the Nomination Committee (if any).

Mr. QIAN Xiaodong, Mr. LO Kam Fan and Mr. SONG Jian, are subject to re-election at the next annual general meeting of the Company ("AGM") and retirement by rotation in accordance with Articles 108(a) and 108(b) of the Articles of Association.

3. 組成及提名

於二零二一年十二月三十一日,董事會由 九名成員組成,包括:

王天義先生(非執行董事兼主席) 錢曉東先生(執行董事兼行政總裁)

楊志強先生(執行董事兼副總裁) 盧錦勳先生(執行董事兼財務總監)

郭穎女士(非執行董事) 宋儉先生(非執行董事) 鄒小磊先生(獨立非執行董事) 曹為實先生(獨立非執行董事) 嚴厚民教授(獨立非執行董事)

全體非執行董事及獨立非執行董事已與本 公司簽訂指定任期之委任函。根據事已與公 之組織章程大綱及章程細則(「章程細則」),董事之服務任期須按輪值退任及 選。董事會有權委任任何人士為董事,以 補臨時空缺或作為董事會的增補董事。 據《董事會成員多元化政策》及《提 據》,董事會根據候選人之性別、經驗 能及知識、履行謹慎及盡職責任及受信 行的能力、以及提名委員會之建議(如 有),作出考慮。

錢曉東先生、盧錦勳先生及宋儉先生,須按照章程細則第108(a)及108(b)條之規定輪席退任,並於下一屆本公司股東周年大會(「股東周年大會」)上重選連任。

Board Diversity

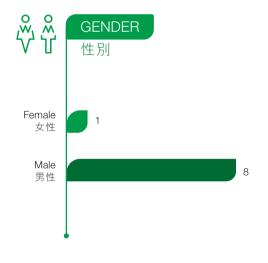
The Board believes that the ratio between Executive Directors, Non-executive Directors and Independent Non-executive Directors is reasonable and adequate to provide sufficient checks and balances that safeguard the interests of Shareholders and the Group and recognized the effectiveness of the "Board Diversity Policy". Conforming to the international trend on board diversity, a female Director was appointed. The Board also believes that the views and participations of the Independent Non-executive Directors in the Board and committee meetings provides independent judgment on the issues relating to strategy, performance, conflict of interest and management process to ensure that the interests of all Shareholders are considered and safeguarded.

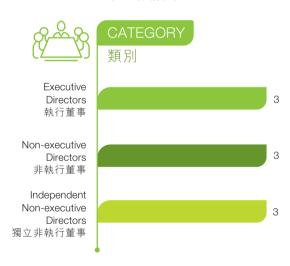
As at 31 December 2021, the diversity of the Board is as below:

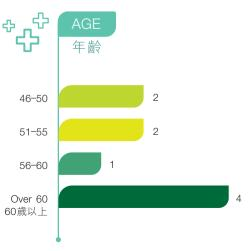
董事會成員的多元化

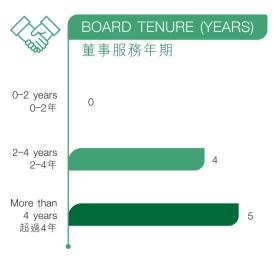
董事會相信,執行董事、非執行董事與獨立非執行董事的比例合理,足以提供充分制衡,保障股東和本集團利益且認可《董事會成員多元化政策》的高效性。遵從董事會成員多元化的國際化趨勢,我們委任了一名女董事。董事會亦相信,獨立非執行董事參與董事會和委員會會議,提出各種意見,能夠為策略、績效、利益衝突和管理流程等方面的課題,提供獨立研判,確保全體股東利益得到考慮和保障。

於二零二一年十二月三十一日,董事會多 元化分佈情況如下:









The Directors come from diverse background with varied expertise in finance, legal and business fields. All Directors, including Independent Non-executive Directors, have given sufficient time and effort to the affairs of the Group. Independent Non-executive Directors have provided professional advices to the Board with their diversified expertise and experience. In close adherence to national strategies and seize opportunities for development presented by Dual Carbon, the Nomination Committee identified professional knowledge and experience in sustainable development responsibility as being a new and crucial selection criterion when selecting a director. Nomination Committee has identified skills and experiences being the measurable objectives that should be contained in the Board and the relevant assessment was conducted:

董事來自不同背景,各具所長,深諳金融、法律及商業各領域之專業知識。包括獨連非執行董事在內之全體董事,已為本集事務付出充分時間與努力。獨立非執行事已依據彼等不同之專業知識與經驗、華事會提供專業建議。憑藉緊扣國家戰略可,續發展責任方面的專業知識及經驗確立之,與發展責任方面的專業知識及經驗確立,與發展責任方面的專業知識及經驗確可,持為實別。提名委員的可計量指標,並進行相關評估:

Measurable objectives to the Board 董事會可計量指標	Qualities required 所具備的特質內容	WANG Tianyi 王天義	QIAN Xiaodong 錢曉東	YANG Zhiqiang 楊志強	LO	Directors 董事 GUO Ying 郭穎	SONG Jian 宋儉	CHOW Siu Lui 鄒小磊	Philip TSAO 曹為實	YAN Houmin 嚴厚民
Leadership skill and experience 領導才能與經驗	Outstanding leadership qualities and the ability to identify and develop the talents of other employees. Hands-on understanding of the Company, projects, strategies and risk management, as well as knowhow in driving reform and growth. 具有非凡的領導素質,以及能識別和發展其他員工的才能。對本公司、項目、戰略和風險管理有實際理解,並知道如何推動改革和增長。	•	V							
Financial skill and experience 財務技能與經驗	As the Company measures its operational and strategic performance by reference to financial goals, understanding finance and the financial reporting process, and accurate financial reporting is of paramount importance to the Company's success. It is also essential to understand that the climate change risk will directly result in financial risk. 鑑於本公司會參考財務目標來衡量其 連營和戰略績效,理解財務和財務彙 報流程及準確的財務報告對於本公司的成功至關重要。了解氣候變化風險會直接引致財務風險亦非常重要。				V			V	V	

Measurable objectives to the Board 董事會可計量指標	Qualities required 所具備的特質內容 Leadership in the environmental	WANG Tianyi 王天義	QIAN Xiaodong 銭晩東	YANG Zhiqiang 楊志強	LO Kam Fan 盧錦勳	Ying	SONG Jian 宋儉	CHOW Siu Lui 鄉小磊	Philip TSAO 曹為實	YAN Houmin 嚴厚民
行業經驗 Marketing experience 營銷經驗	industry. 在環保行業擁有領導地位。 Understanding the sustainable development trends and seize opportunities presented by national environmental policies on reduction of carbon emission to explore new business. Achieving the Company's business growth through product optimisation and development of new businesses. Paying special attention to the development of overseas markets in order to diversify future development. 了解可持續發展趨勢,把握國家環保減排減碳政策開拓新業務。通過優化產品和開發新業務來實現本公司業務的增長。為實現未來多樣化發展,特別關注海外市場的發展。		V	•			V			
Government experience 政府經驗	Experience in liaison with the government. The environmental business is subject to stringent regulation and under the direct impact of governmental behaviour and socio-economic trends. 具有與政府聯繫經驗。環保業務受到嚴格監管,並直接受到政府行為和社會經濟趨勢的影響。	~	V				V			
Corporate governance experience 企業管治經驗	Supporting and providing recommendations on the system of Board and management accountability to enhance transparency, with the ultimate aim of safeguarding Shareholders' interests, and creating long-term value for all relevant stakeholders. 支持及對董事會和管理層間責制提供建議,增加透明度,保護股東利益為最終目標,並為所有相關持份者創造長期價值。							V	•	

Measurable objectives to the Board 董事會可計量指標	Qualities required 所具備的特質內容	WANG Tianyi 王天義	QIAN Xiaodong 錢曉東	YANG Zhiqiang 楊志強	LO Kam Fan 盧錦勳	Ying	SONG Jian 宋儉	CHOW Siu Lui 鄒小磊	Philip TSAO 曹為實	YAN Houmin 嚴厚民
Knowledge on sustainability and corporate responsibility 對可持續發展與企業責任的認識	Possessing expertise and know-how for issues relating to climate related topics, enhancing Board supervision over sustainable development and ensuring the achievement of strategies and delivery of long-term shareholders and stakeholders' value under a responsible sustainable business model. 對氣候相關議題具備專門知識及技能,加強董事會對可持續發展的監督,並確保在負責任的可持續業務模式中實現戰略和為股東及持份者創造長期價值。			V				V	~	V
Risk management experience 風險管理經驗	Supervising risk exposures and opportunities of the Company from the perspective of the Board (including ESG risks and opportunities). 在董事會的角度出發,監督本公司面臨的風險和機遇(包括環境、社會及管治風險和機遇)。			V		V		V	V	V
Talent management 人才管理	Conducive to the Company's effort to attract, motivate and retain valuable and talented staff to ensure the continuous supply of talents during the implementation of the Company's strategies. Having a good understanding of the implications of "diversity and inclusivity" and dedicated to the promotion of employee diversity, especially gender diversity. 有助於本公司吸引、激勵和留住有價值及有才能的員工,以確保於實施本公司策略的過程中持續提供人才。對「多元共融」的意義有一定的認知,致力推動僱員多元化,特別是性別多元化。	~	V							

Nomination Committee

The Nomination Committee currently comprises Mr. WANG Tianyi (chairman), the Chairman of the Board, and all 3 Independent Non-executive Directors, namely Mr. CHOW Siu Lui, Mr. Philip TSAO and Prof. YAN Houmin. Details of the committee's membership and members' attendance records during 2021 are set out on page 87 of this report.

提名委員會

提名委員會現時由董事會主席王天義先生 (主席),連同全體三名獨立非執行董事鄒 小磊先生、曹為實先生及嚴厚民教授組成。 於二零二一年內委員會成員及成員出席記 錄詳情,列載於本報告第87頁。 The primary responsibilities of the Nomination Committee include reviewing the structure, size and composition (including the skills, knowledge and experience) of the Board, making recommendations on any proposed changes to the Board to complement the Company's corporate strategies, reviewing and reporting the board diversity to the Board and considering the need for identifying suitable persons to become directors and made recommendations to the Board on the selection of individuals nominated for directorships. The terms of reference of the Nomination Committee are published on the websites of both the Company and HKEx.

For the year ended 31 December 2021, 1 Nomination Committee meeting was held. The Nomination Committee has reviewed the "Nomination Policy" and the structure, size, composition (including skills, knowledge and experience) and performance of the Board and the qualification and experience of each of the Director according to the "Board Diversity Policy" and the "Nomination Policy". It has also reviewed the appointment letters of 2 Non-executive Directors and 3 Independent Non-executive Directors, considered the independence of each of the Independent Non-executive Director and assessed the qualification and experience of the Directors to be retired and entitled to be re-elected at the AGM. The aforesaid reviews were recommended to the Board.

提名委員會的主要職責包括檢討董事會架構、人數及組成(包括技能、知識及經驗),就任何為配合本公司策略而擬對董會作出的變動提出建議、檢討董事會成員的多元化並向董事會報告及考慮物色適當人選擔任董事的需要,並就甄選獲提高。提任董事職位的人選向董事會提出建議。提名委員會的職權範圍已登載於本公司及港交所的網站內。

截至二零二一年十二月三十一日止年度, 提名委員會曾舉行1次會議。提名委員會曾舉行1次會議。提名委員會曾舉行1次會議。提名委構、 數、組成(包括技能、知識及經驗)及《動,並按照《董事會成員多元化政策》及《會 名政策》審視每名董事的資歷及經驗。 名政策》審視每名董事的資歷及經驗。 亦審閱兩名非執行董事及三名獨立非執行董事的委任函,審議每名獨立非執行董事 首獨立性,並評核將退任及有權於股東 年大會上獲重選的董事之資歷及經驗。上述審議結果已提呈董事會考慮。

The "Board Diversity Policy" was adopted during the year. Selection of candidates will be based on a range of diversity perspectives, including but not limited to, gender, age, cultural and educational background, length of service, skills and/or professional experience. Other than the above factors, the Company will also consider factors based on its own business model and specific needs from time to time. The ultimate decision will be based on merit and contribution that the selected candidate(s) will bring to the Board.

In consideration with the strategies and objectives of the Company, the Nomination Committee takes a prime role on board recruitment, including the appointment, re-appointment or/and redesignation of the director(s), to ensure the Board possesses a balance of skills, experience and diversity of perspectives appropriate to the requirement of the business of the Company. When considering a candidate nominated for directorship or a director's proposed re-appointment, the Nomination Committee will make reference to certain selection criteria, such as potential time commitment for the Board/committees responsibilities, reputation for integrity, accomplishment and experience in environmental industry, independence of the candidate and governmental or geopolitical expertise. Nomination committee will review annually the structure, size and diversity of the Board, external agencies for collecting impartial opinion in the nomination procedure may be engaged if necessary. The Board, having the ultimate responsibility for selection and appointment of Director(s), will contemplate the recommendations from the Nomination Committee when considering candidate(s) to be appointed or re-appointed as Director(s).

《董事會成員多元化政策》已於本年度被採納。候選人的遴選,將以一系列多元化角度為基準,包括但不限於性別、年齡、文化及教育背景、服務年期、技能及/或專業資格。除以上因素外,本公司亦不時根據本身的業務模式及特定需要,考慮各項因素。最終將依據所選定候選人的優點及為董事會帶來的貢獻作出決定。

遵照本公司的策略與宗旨,提名委員會於 董事會招聘方面,包括董事委任、續任或/ 及重新指派等,擔當主導角色,確保董事會 擁有切合本公司業務需求的均衡技能與經 驗,以及多元化的角度。提名委員會對獲提 名擔任董事的候選人或獲建議續任的董事 作出考慮時,將參考若干遴選準則,譬如能 為履行董事會/委員會職責投入的時間、 誠信名譽、在環保產業的成就與經驗、候選 人的獨立性、政府或地緣政治專業知識等。 提名委員會將每年審議董事會架構、人數 與多元性,如有需要,可委託外部機構,就 提名程序提出持平意見。遴選委任董事的 最終責任屬董事會所有,董事會對將獲委 任或續任董事的候選人作出考慮時,將審 慎研究提名委員會建議。

As at the date of this report, the Nomination Committee had reviewed the gender diversity of the workforce (including senior management) for the year ended 31 December 2021. The gender diversity of the workforce is as below:

於本報告日期,提名委員會已審議截至二 零二一年十二月三十一日止年度之勞工(包 括高級管理層)的性別多元化。勞工的性別 多元化如下:



The Group recognizes great importance to nurturing local talents and supporting the development of female employees, and has implemented a number of measures to promote the gender diversity of employees to ensure that female staff are sufficiently cared for in terms of holidays and leaves, workplace, learning and group activities, so that they could develop their talents to the fullest through work and lead a fulfilling life. The Group shall continue to make ways in achieving gender diversity in the workplace.

本集團深知培養本地人才及支持女性僱員 發展的重要性,並實施多項措施促進僱員 的性別多元化,確保女性員工在節假日、 工作場所、學習及團體活動方面得到充分 照顧,令其能夠透過在工作中充分發揮自 身的才能,過充實的生活。本集團將繼續努 力實現工作場所的性別多元化。

The Company recognizes the importance of Board succession planning to ensure optimal continuity and that the Board is composed of members with proper and relevant expertise and skills to govern and strengthen the Company effectively. To empower the basis of talent pool of potential candidates, the Company continues to develop a broader and more diverse pool of skilled and experienced employees and that, in time, their skills will prepare them for the positions of senior management and directorship, by a series of training courses.

Company Secretary

The Company Secretary assists the Chairman of the Board in preparation of the agenda for the Board meetings and Board committee meetings and ensures that all applicable rules and regulations regarding the meetings are followed. She also acts as the secretary to the 3 Board committees and Sustainability Committee. She prepares and keeps detailed minutes of each Board meeting, Board committee meeting and Sustainability Committee meeting. Within a reasonable time after each meeting, the draft minutes are circulated to all Directors or committee members for comments and the final and approved version of minutes are sent to all Directors or committee members for their records. Board committees, including the Audit and Risk Management Committee, Nomination Committee and Remuneration Committee, all follow the applicable principles, practices and procedures used in Board meetings. The Company Secretary is also responsible for organizing Board trainings for all Directors and circulating to all directors materials relating to the Directors' jobs and duties for their review.

Ms. CHOW Wing Man possesses professional qualification and extensive experience in discharging her duties as the Company Secretary of the Company and she is an employee of the Company and directly reports to the Chief Executive Officer.

本公司深知董事會繼任計劃的重要性,以確保董事會具有理想的延續性,成員皆具備適當的相關專業知識與技能,能夠有效管治及鞏固本公司。本公司不斷擴大資深熟練員工儲備,鞏固準候選人儲備的基礎,相信假以時日,經過一系列培訓,彼等將會具備必要技能,勝任高級管理人員及董事職務。

公司秘書

公司秘書協助董事會主席籌備董事會會議 及董事委員會會議議程,並確保遵守所有 有關會議的適用規則及法規。她亦擔任三 個董事委員會及可持續發展委員會的秘書, 就其各個董事會會議、董事委員會會議及 可持續發展委員會會議編製及保存詳細記 錄。會議記錄草擬稿將於每次會議結束後 的合理時間內,讓全體董事或委員會成員 傳閱,以便彼等提供意見,而會議記錄的最 終核定版本,將寄發予所有董事或委員會 成員作記錄。董事委員會,包括審核及風險 管理委員會、提名委員會及薪酬委員會, 均遵守董事會會議採用的適用原則、常規 及程序。公司秘書亦負責為全體董事組織 董事會培訓,並讓所有董事傳閱有關董事 工作及職務的材料,以供審閱。

周詠雯小姐具備履行本公司公司秘書職務 所需的專業資格及豐富經驗,並為本公司 僱員,直接向行政總裁彙報。

As at 31 December 2021, the Company Secretary of the Company has undertaken 15 hours of relevant professional training in compliance with rule 3.29 of the Listing Rules. As a key adviser on corporate governance and other regulatory compliance matters, Ms. CHOW Wing Man keeps up-to-date with the regulatory, legal and ESG developments relevant to the Company that she serves.

4. CORPORATE CULTURE

The Board emphasizes in creating long-term sustainable growth for Shareholders and delivering long-term value to all stakeholders. Communication is critical to good governance. The valuable recommendations contributed by each committee are highly valued by the Board and the Board takes proactive actions to put the recommendations in place. Facing the major international trends of climate change and circular economy, Everbright Greentech, as an environmental enterprise, endeavors to implement the development of ESG, it also strives to seize the business opportunities derived from them. The Board often discuss and give supportive suggestions on these international trends in the meetings. Staff is the valuable asset of the Company. Specific sessions were conducted for collecting opinions from the staff of project companies and headquarters. The topics of those sessions relate to technical management, construction work management, talent grooming, remuneration and incentive, team integration, etc. Senior management would listen to their views and suggestions to reconsider or adjust its operational and management thinking to formulate management regimes and systems which are compatible with its corporate development.

於二零二一年十二月三十一日,本公司公司秘書已遵照《上市規則》第3.29條,接受15小時的相關專業培訓。作為企業管治及其他監管合規事務的主要顧問,周詠雯小姐掌握與本公司相關的監管、法律及環境、社會及管治事宜的最新發展。

4. 公司文化

董事會著重為股東創造長期的可持續增長, 並為所有持份者提供長期價值。溝通乃良 好管治的關鍵。各委員會提出的寶貴建議 均受到董事會的高度重視,及董事會亦採 取積極的行動落實有關建議。面對氣候變 化及循環經濟的國際大趨勢,光大綠色環 保作為一家環保企業,在致力落實環境、 社會及管治發展的同時,亦努力把握其中 帶來的商機。董事會常常於會議上就該等 國際趨勢進行討論並提出支持性建議。員 工乃本公司的寶貴資產。為收集項目公司 及總部員工的意見,我們舉行了特別研討 會。該等會議的主題涉及技術管理、工程管 理、人才培養、薪酬與激勵、團隊整合等方 面。高級管理人員聆聽彼等的意見及建議, 重新考慮或調整運營及管理思路,制定符 合公司發展的管理制度及體系。

Other than providing the ESG related trainings to the Board and senior management as stated in the section of "Attendance of Meetings and Trainings of Directors of the Company in 2021" subsequent below, the Company appreciates staffs' personal development are closely associated with the Company's development. To strive for better performance, in 2021, sustainability working group members strengthen their work capacity by gaining the qualifications relating to the Company's ESG performance and reporting, such as Certified Environmental, Social and Governance Analyst (CESGA®) awarded by The European Federation of Financial Analysts Societies (EFFAS), Chartered Governance Professional awarded by The Hong Kong Chartered Governance Institute (formerly known as The Hong Kong Institute of Chartered Secretaries, "HKCGI") and GRI Certification Training Program. The sustainability working group members also actively joined the ESG related forums and seminars arranged by HKEx and professional bodies.

The Company adopted and implemented a series of policies and procedures to ensure the good corporate governance is maintained, including but not limited to "Risk Management Policy", "Policy and Procedures on Disclosure of Inside Information", "Whistleblowing Policy" and "Shareholders Communication Policy". Those policies and procedures are reviewed and monitored periodically.

Board Meetings

During the year of 2021, the Board held 5 meetings. In addition to Board meetings, the Chairman held 1 meeting with Independent Non-executive Directors annually without the presence of Executive Directors and Non-executive Directors. The Board has considered, approved, reviewed and/or formulated the matters summarized below, including but not limited to:

- Financial results of the Company;
- Reports and recommendations from the Board committees;

除下文「二零二一年本公司董事出席會議及培訓記錄」一節所述為董事會及高級管理人員提供與環境、社會及管治相關的培訓外本公司認為員工的個人發展與本公司認為員工的個人發展與本公司認為員工的個人發展與本公司零得大會及會議,於過費人會及管治表現及報告的資格,如歐洲金融分析師會及管治時級數學會對為對於不可持續發出。可持續發展不可持續發出。可持續發展不可持續發出。可持續發展不可持續發出。可持續發展不可持續發出。可持續發展不可持續發展不可持續發展不可持續發展不可持續發展不可持續發展,「香港公司治理公會(前則)則對於實際,「香港公司治理公會(前別)則對於實際,

本公司採納並實施一系列政策及程序,以確保維持良好的企業管治,包括但不限於《風險管理制度》、《內幕消息披露政策及程序》、《舉報管理制度》及《股東通訊政策》。 本公司均定期審查及監督該等政策及程序。

董事會會議

於二零二一年度內,董事會舉行了5次會議。除董事會會議外,主席與獨立非執行董事每年舉行1次執行董事及非執行董事避席的會議。董事會已省覽、批准、審議及/或制定的事項,概述如下(包括但不限於):

- 本公司財務業績;
- 董事委員會報告與建議;

- Announcements/reports for publication, including release of interim and annual report and sustainability report;
- Declaration of interim dividend and recommendation of final dividend;
- The effectiveness of the Group's internal control and risk management systems for the year of 2021;
- "Waste Management Policy", "Energy Management Policy" and "Water Resource Management Policy";
- Entering into a bidding agency agreement with a wholly-owned subsidiary of CEEGL;
- Further disposal of underlying assets under ABN Series I 2021;
- Continuing connected transactions;
- Revision of terms of reference of Management Committee and division of responsibilities of Management Committee members;
- Revision of "Code of Corporate Conduct (Trial)" and "Policy and Procedures on Disclosure of Inside Information";
- Investment transactions;
- The adequacy of resources, staff qualifications and experience, training programmes and budget of the Company's accounting and financial reporting function;
- Any possible improprieties raised out through the "Whistleblowing Policy"; and
- Training and continuous professional development of Directors and senior management.

- 發佈公告/報告,包括發表中期報告、年報及可持續發展報告;
- 宣派中期股息及建議末期股息;
- 二零二一年度本集團內部監控與風險 管理系統的成效;
- 《廢棄物管理政策》、《能源管理政策》 及《水資源管理政策》;
- 與光大環境之全資附屬公司訂立招標 代理協議;
- 根據二零二一年度第一期資產支持票據進一步出售基礎資產;
- 持續關連交易;
- 修訂管理委員會之職權範圍及管理委員會成員之職責分工;
- 修訂《企業行為守則(試行)》及《內幕 消息披露政策及程序》;
- 投資交易;
- 資源、員工質素及經驗、培訓項目及本公司會計及財務報告職能之預算是否充足;
- 通過《舉報管理制度》提出的任何潛在 不當事項;及
- 董事和高級管理人員的培訓與持續專業發展。

At least 14 days' notice prior to the date of regular Board meetings is given to all Directors and an agenda together with Board papers are sent to all Directors no less than 3 days before the date of meeting. All Directors are given opportunity to include in the agenda any other matter that they would like to discuss in the meeting. With respect to the Board committee meetings, reasonable prior notice is given to all committee members. All Directors and Board committee members are urged to attend the Board meetings and Board committee meetings in person. For the Directors and committee members who are unable to attend the meeting in person, participation through electronic means will be arranged and available.

Should a Director have a potential conflict of interest in a matter being considered in the Board meeting, he/she will be abstained from voting. Independent Non-executive Directors with no conflict of interest will be present at meetings dealing with such conflict of interest issues.

When approving a connected transaction, apart from the fairness of the agreement terms, the Independent Non-executive Directors also consider the commercial rationale and the benefits brought by the proposed transaction to the business of the Group.

於董事會常規會議日期前最少十四天向全體董事寄發通知,並於會議日期前不少事。 三天發送議程連同董事會文件予全體董事均有機會將擬於會上討論之員會 其他事宜列入議程中。關於董事委員會成 其他事宜列入議程中。關於董事委員會 議,須向全體委員會成員發出合理事先 告。全體董事及董事委員會成員均應。無 親身出席會議之董事及委員會成員,將獲 安排透過電子方式參與會議。

倘董事於將在董事會會議上考慮之事宜涉 及潛在利益衝突,須放棄投票。概無利益衝 突之獨立非執行董事將出席會議以處理該 等利益衝突問題。

獨立非執行董事於審議關連交易時,除協 議條款之公平性外,亦考慮建議交易的商 業合理性及可為本集團業務帶來之裨益。

Attendance of Meetings and Trainings of Directors of the Company in 2021

The attendance records of each Director at the meetings of the Board, Audit and Risk Management Committee, Remuneration Committee, Nomination Committee and AGM during the year ended 31 December 2021 are set out below:

二零二一年本公司董事出席會議及培訓 記錄

下文載列各董事截至二零二一年十二月 三十一日止年度於董事會、審核及風險管 理委員會、薪酬委員會、提名委員會會議及 股東周年大會的出席記錄:

Board Committees Meetings Attendance 出席董事委員會會議					
Name of Directors 董事姓名	Board Meeting* 董事會會議*	Audit and Risk Management Committee Meeting* 審核及風險管理 委員會會議*	Remuneration Committee Meeting* 薪酬委員會 會議*	Nomination Committee Meeting* 提名委員會 會議*	AGM* 股東周年 大會*
WANG Tianyi 王天義	4/5 C			1/1 C	1/1
QIAN Xiaodong 錢曉東	5/5 M		1/1 M		1/1
YANG Zhiqiang 楊志強	5/5 M				1/1
LO Kam Fan 盧錦勳	5/5 M				1/1
GUO Ying 郭穎	5/5 M				0/1
SONG Jian 宋儉	5/5 M				1/1
CHOW Siu Lui 鄒小磊	5/5 M	3/3 C	1/1 M	1/1 M	1/1
Philip TSAO 曹為實	5/5 M	3/3 M	1/1 C	1/1 M	0/1
YAN Houmin 嚴厚民	5/5 M	3/3 M	1/1 M	1/1 M	1/1

Remarks:

Board and Board Committees Membership:

C — Chairman M — Member

Note:

* Number of meetings attended/held.

備註:

董事會及董事委員會成員:

C-主席 M-成員

附註:

* 出席/舉行會議次數。

During the meetings, Independent Non-executive Directors, based on their respective expertise and experience as well as the perspectives of minority Shareholders, actively brought out valuable opinions and queries in order to allow the Board to have comprehensive analysis and decisions on each issue. According to the Board evaluation result in 2021, it was recognized that the Directors had been able to seek external independent professional advice in appropriate circumstances to assist them in the performance of their duties as reasonably required, had made significant contribution to the Board by actively participating in the Board and committees meetings and had provided independent, constructive and well-founded opinions.

According to the Board evaluation result in 2020, the Company Secretary arranged two Board trainings with the title of "Forward looking challenges: setting ESG goals and themes (前瞻性挑戰:設定ESG 目標和方向)" organized by external sustainability consultant and "Exploring ESG of the Board and climate governance (探討董事會ESG和氣候治 理)" organized by The Hong Kong Institute of Directors. Other than the above, the Directors participated in the seminars relating to anti-corruption and/or the seminars in ESG Academy. They have read regulatory/legal updates and other materials pertinent to directors' duties and responsibilities. To meet the expectations and practical needs of the Directors, the Company Secretary has obtained the views of the Directors through a questionnaire and has consolidated their views, which will be progressively advanced as appropriate.

在會議上,獨立非執行董事根據各自的專業知識與經驗以及少數股東的觀點,積極 提出寶貴意見和質詢,務求令董事會能對 各個事項作出周全分析及決定。根據事的 二一年董事會評估結果,其認可董事於 當情況下能夠尋求外部獨立專業意見協 助其於合理需要時履行職務、透過積出的 動其於合理需要時履行職務 動其於會理需要時履行職務 動其於會理需要時履行職務 動其於會理需要時履行職務 動其於會理需要時履行職務 動其於合理需要時履行職務 動其於合理需要時履行職務 動其於合理。 動其於合理。 動其於合理。 動其於合理。 動其於自己。

根據二零二零年董事會評估結果,公司秘書已安排由外部可持續發展顧問舉辦的「前瞻性挑戰:設定ESG目標和方向」及由香港董事學會舉辦的「探討董事會ESG和氣候治理」兩次董事會培訓。除上述者外,董事曾參與有關反貪腐的研討會及/或ESGAcademy研討會。他們閱讀有關董事職務及職責的監管/法律最新資料及其他材料。為滿足董事的期望及實際需要,公司秘整已通過問卷調查取得董事之意見及加以整合,並將逐漸推進(如適用)。

Record of training received by each existing Board member in 2021 is summarized below:

現有董事會各成員於二零二一年接受的培訓記錄概述如下:

		Types of Training
Name of Directors	董事姓名	培訓類型
WANG Tianyi	王天義	A, B
QIAN Xiaodong	錢曉東	A, B
YANG Zhiqiang	楊志強	A, B
LO Kam Fan	盧錦勳	A, B
GUO Ying	郭穎	A, B
SONG Jian	宋儉	А, В
CHOW Siu Lui	鄒小磊	A, B, C
Philip TSAO	曹為實	A, B
YAN Houmin	嚴厚民	A, B

Remarks:

A - Attending seminar(s)/forum(s) and/or giving talk(s).

B - Reading materials.

C - Attending corporate event(s)/visit(s).

Taking an Active Interest in the Company's Affair

Other than attending regular meetings, the Directors take an active interest in the Company's affairs and obtain a general understanding of its business. Since the outbreak of the pandemic, traffic has been blocked, therefore the Executive Directors visited the project companies when the pandemic was under control, or monitored project operation and employee health and safety through electronic communications from time to time.

Mr. CHOW Siu Lui, the Independent Non-Executive Director, is also one of the persons in charge of whistleblowing case handling, and had joined the online open-to-the-public activity held by Fengyang Integrated Biomass and Waste-to-Energy project on 3 November 2021. To enhance online interaction, the live cast Q&A session was brought. Questions raised by Mr. CHOW relating to the emergency response and preparedness training were answered by staff of the Fengyang Project.

備註

A-出席研討會/論壇及/或發表演講。

B-閱讀材料。

C-出席企業活動/視察。

積極關注本公司事務

除出席常規會議外,董事亦積極關注本公司事務,通盤掌握其業務狀況。自疫情爆發以來,交通往來受阻,因此,執行董事在疫情穩定期間曾到項目公司考察,或不時透過電子通訊,對項目營運與員工健康及安全進行仔細監察。

獨立非執行董事鄒小磊先生亦為處理舉報個案的負責人之一,曾於二零二一年十一月三日參加鳳陽生物質及垃圾發電一體化項目舉辦的線上公開活動。為加強線上互動,活動引入現場直播問答環節。鳳陽項目的員工回答了鄒先生所提出有關緊急應變及準備演練的問題。

To complement with the development of the laws and regulations and investors' expectations, the Company established a sustainability governance structure. Sustainability Committee, setting up with terms of reference, comprises the Chief Executive Officer as the chairman and 3 Independent Non-executive Directors as the members of the committee. The committee members can directly learn about the latest development of the Company's operations and talent development in the meeting. From the perspective of sustainable development, the Independent Non-executive Directors, leveraging their knowledge and experience, could provide the management of the Company more pertinent and directional opinions, assisting the Company to control risks and capture opportunities. During 2021, Sustainability Committee has reviewed the 2020 sustainability report, discussed the new updates on ESG disclosure requirements, discussed the plan of targets setting on waste emission, exhaust emission, energy use, water resource use and carbon reduction, and reviewed "Waste Management Policy", "Energy Management Policy" and "Water Resource Management Policy".

According to the assessment of the Nomination Committee, our Directors are able to devote sufficient time and effort to perform their duties, despite some of them are holding multiple directorship positions or important tasks in universities.

Compliance with Model Code

The Company has adopted the Model Code for Securities Transactions by Directors of the Listed Issuers (the "Model Code") as set out in Appendix 10 to the Listing Rules as its code of conduct regarding directors' securities transactions. Specific enquiries have been made with all Directors regarding any noncompliance with the Model Code and all Directors confirmed that they have complied with the provisions of the Model Code for the year ended 31 December 2021.

配合法律及法規的發展及投資者的期望, 本公司建立了可持續發展監管架構。設有 職權範圍的可持續發展委員會由行政總裁 出任主席,三位獨立非執行董事為委員會 成員。委員會成員可直接於會上了解本公 司運營及人才培育等最新發展。從可持續 發展的角度而言,各獨立非執行董事憑藉 其知識及經驗,可給予本公司管理層更多 中肯及有方向性的意見,協助本公司把控 風險,捕捉機遇。於二零二一年,可持續發 展委員會已審閱二零二零年可持續發展報 告、討論環境、社會及管治披露規定的最新 資料、討論廢物排放、廢氣排放、能源使 用、水資源使用及碳減排的目標設定計劃, 並審閱《廢棄物管理政策》、《能源管理政 策》及《水資源管理政策》。

根據提名委員會評核,儘管部分董事身兼 多個董事職位,或在大學承擔要務,彼等仍 能投入充分的時間與精力,以履行其職務。

遵守標準守則

本公司已採納《上市規則》附錄十所載上市 發行人董事進行證券交易的標準守則(「標 準守則」),作為董事進行證券交易的操守 守則。經向全體董事就任何不遵守標準守 則之情況作出特定查詢後,全體董事確認, 彼等於截至二零二一年十二月三十一日止 年度一直遵守標準守則之條文。

Written guidelines were established for the relevant employees, including certain employees of the Company, certain directors or employees of its subsidiaries (the "Relevant Employees"), in respect of their dealing in the Company's securities.

本公司已就相關員工(包括本公司若干僱員、其附屬公司之若干董事或僱員(「相關僱員」))買賣本公司證券,制定書面指引。

Policy and Procedures on Disclosure of Inside Information

The Board has formally adopted the "Policy and Procedures on Disclosure of Inside Information" which contains the guidelines to the Directors and the Relevant Employees to ensure that the inside information of the Company is to be disseminated to the public in an equal and timely manner in accordance with the applicable laws and regulations. The monitoring system is established to set up formal escalation path of material information in relation to the business, finance and operations of the Group and such information is escalated to headquarters in a timely manner. Chief Executive Officer, in the assistance of the finance department and company secretarial department, determines whether such information constitutes inside information within the meaning of Part XIVA of the Securities and Futures Ordinance, Chapter 571 of the laws of Hong Kong ("SFO") and whether disclosure requirements are needed to be fulfilled. External advisers may be engaged if needed throughout the process.

During 2021, to enhance the awareness of the specified procedures of handling inside information and the importance of compliance with the regulations of insider dealing, the inside information policy and monitoring system were updated. Such policy, together with the enforcement actions taken by the Securities and Futures Commission relating to insider dealing, were circulated to the Relevant Employees from time to time.

內幕消息披露政策及程序

於二零二一年內,為提高對於處理內幕消息具體流程的意識以及必須遵行內幕交易 法規的重要性,內幕消息政策及監督制度 已予更新。本公司不時向相關僱員傳閱有 關政策連同證券及期貨事務監察委員會就 內幕交易採取的執法行動。

Whistleblowing Policy

In order to maintain business integrity and promote a healthy working culture, a fair and effective "Whistleblowing Policy", complementing with a confidential handling mechanism, is adopted. The scope and purpose of "Whistleblowing Policy" is stated in the Company's website at https://www.ebgreentech.com/en/about/ewp.php.

As stated in the "Whistleblowing Policy", the Company prohibits the disclosure of identity of the whistleblower without consent, unless otherwise specified by law. Case(s) can be submitted by post, addressed to the Company's principal place of business in Hong Kong or office in Shenzhen, which are currently located respectively at Room 3602, 36/F., Far East Finance Centre, 16 Harcourt Road, Hong Kong or 27/F., Building A, Oriental Xintiandi Plaza, No.1003 Shennan Avenue, Futian District, Shenzhen 518000, China, or by email (email address: report@ebgreentech.com).

A well-defined whistleblowing and reporting mechanism can increase the trustfulness of the whistleblower and the whistleblower protection is being enhanced through effective awareness-rising, communication, and training. The whistleblowing reporting channel can be accessed on the Company's website, staff handbook, intranet and annual report. An induction briefing to new joiners be conducted for providing clear explanation on their right and obligations when disclosing wrongdoing.

All whistleblowing cases and the investigation results will be discussed in the Audit and Risk Management Committee meetings and report the same to the Board on semi-annual basis. During 2021, there were 5 cases reported through the whistleblowing channels. No cases were refused to be reported and all cases were reviewed by the external auditor of the Company. After the investigation, these cases were not involved misconduct, fraudulent activities, or malpractices in any matter related to the Group. These cases had exposed the internal management and miscommunication issues, the necessary measures and actions were immediately undertaken by the management.

舉報管理制度

為保持業務誠信並提倡健康的工作文化,本公司採納公平有效的《舉報管理制度》,並輔以保密的處理機制。本公司網站https://www.ebgreentech.com/tc/about/ewp.php列明《舉報管理制度》的範圍及目的。

誠如《舉報管理制度》所述,除非法律另有規定,否則本公司禁止於未獲得同意的情况下披露舉報人的身份。個案可郵寄至本公司於香港主要營業地點或深圳辦事處,現時分別位於香港夏慤道16號遠東金融中心36樓3602室或中國深圳市福田區深南大道1003號東方新天地廣場A座27樓(郵編:518000)或電郵(電郵地址:report@ebgreentech.com)。

明確的舉報及報告機制可提高舉報人的信任度,並通過有效的意識提升、溝通及培訓提高舉報人的保護水平。舉報渠道可於本公司網站、員工手冊、企業內聯網及年報上獲取。本公司向新入職者進行簡介,於披露不當行為時,對彼等的權利及義務提供清晰的解釋。

所有舉報個案及調查結果將於審核及風險管理委員會會議進行討論,並每半年向董事會報告一次。於二零二一年,5宗個案透過舉報渠道舉報。概無拒絕任何個案舉報,所有個案亦已經本公司外聘核數師審閱。經調查,該等個案並不涉及與本集團有關的任何不當行為、欺詐活動或瀆職行為。該等個案暴露內部管理及溝通不暢問題,管理層已立即採取必要措施及行動。

Anti-bribery and Corruption Policy

Our "Staff Handbook" and "Code of Corporate Conduct (Trial)" provide that all employees are strictly prohibited to accept or offer bribes from anyone in the conduct of company affairs, should stay vigilant against corruption and report any cases in accordance with the "Whistleblowing Policy" in a timely manner if they become aware of or reasonably suspect that individuals or enterprises engaged in business transactions with the Group which might involved in corruption. Moreover, staff should surrender gifts or souvenirs provided by individuals or enterprises engaged in business transactions with the Group, and should refuse any unreasonable hospitality to avoid compromising their business judgement.

During the year, the Executive Directors and the employees had attended a seminar with the theme of integrity management organized by the Independent Commission Against Corruption. The Chairman of the Board, the Executive Directors and senior management had also attended another integrity education seminar hosted by CEEGL.

5. AUDIT AND RISK OVERSIGHT

Audit and Risk Management Committee and Accountability

The Audit and Risk Management Committee, currently comprises all 3 Independent Non-executive Directors, namely Mr. CHOW Siu Lui (chairman), Mr. Philip TSAO and Prof. YAN Houmin. Details of the committee's membership and members' attendance records during 2021 are set out on page 87 of this report.

反賄賂及反貪污政策

我們的《員工手冊》及《企業行為守則(試行)》規定,所有僱員於處理公司事務時嚴禁收受任何人士的賄賂或向其行賄、對貪污腐敗保持警惕及根據《舉報管理制度》及時舉報任何個案(倘其知悉或合理懷疑與本集團進行業務交易的個人或企業可能涉及腐敗貪污)。此外,員工應上交與本集團進行業務交易的個人或企業提供的禮品或紀念品,並應拒絕任何不合理的招待,以免影響其業務判斷。

於年內,執行董事及僱員已參加廉政公署 舉辦的以誠信管理為主題的研討會。董事 會主席、執行董事及高級管理人員亦已參 加由光大環境舉辦的另一場誠信教育研討 會。

5. 審核及風險監督

審核及風險管理委員會以及問責性

審核及風險管理委員會現時由全體三名獨立非執行董事鄒小磊先生(主席)、曹為實先生及嚴厚民教授組成。於二零二一年內委員會成員及成員出席記錄詳情,列載於本報告第87頁。

The Audit and Risk Management Committee is primarily responsible for, including but not limited to, providing an independent review of the effectiveness of the financial reporting process, risk management and internal control systems of the Group, overseeing the audit process, reviewing the completeness, accuracy, clarity and fairness of the Company's financial statements, considering the scope, approach and nature of both internal and external audits, reviewing and monitoring connected transactions and performing other duties and responsibilities as may be assigned by the Board from time to time, etc. The terms of reference of the Audit and Risk Management Committee are published on the websites of both the Company and HKEx.

The Audit and Risk Management Committee held 3 meetings in 2021 and all minutes were kept by the Company Secretary. The Audit and Risk Management Committee has reviewed with the management and the external auditor of the Company, including but not limited to, the accounting principles and practices adopted by the Group, significant audit matters such as significant accounting estimates and judgmental areas and external auditor's audit plan; and has reviewed and discussed the Group's financial reporting matters, including review of the audited financial results for the year ended 31 December 2020 and the unaudited interim financial results for the six months ended 30 June 2021. The Audit and Risk Management Committee also approved the remuneration and the terms of employment of the external auditors, and recommended the respective re-election to the Board. In order to ensure the effectiveness of the risk management and internal control functions of the Company, the committee reviewed, discussed and monitored the works of risk management and internal audit in 2021 and their plans for 2022. Further, it has reviewed the compliance of continuing connected transactions; the adequacy of resources, staff qualifications and experience, training programmes and budget of the Company's accounting and financial reporting function; and the investigation results of the whistleblowing cases reported through the whistleblowing channels. The Audit and Risk Management Committee reported that there was no material uncertainty that cast doubt on the Company's going concern ability. The aforesaid reviews were recommended to the Board.

審核及風險管理委員會之主要職責包括但不限於提供本集團財務申報流程、風險管理及內部監控系統有效性的獨立審核、監督審核流程、審核本公司財務報表之完整性、準確性、清晰度及公平性、審覽內監控外部審核的範圍、方法及性質、審閱及監控關連交易,以及履行董事會可能不與監控關連交易,以及履行董事會可能不與監控的其他職務及職責等。有關審核及風險管理委員會的職權範圍登載於本公司及港交所的網站內。

審核及風險管理委員會於二零二一年曾舉 行3次會議,全部會議記錄由公司秘書存 置。審核及風險管理委員會已與管理層及 本公司外聘核數師審閱,包括但不限於本 集團採納之會計原則及慣例、重要會計估 計與判斷範圍等重要審計事項,以及外聘 核數師審核計劃,並已審閱及討論本集團 之財務報告事宜,包括審閱截至二零二零 年十二月三十一日止年度之經審核財務業 績及截至二零二一年六月三十日止六個月 之未經審核中期財務業績。審核及風險管 理委員會亦已批准外聘核數師的薪酬及聘 用條款,並向董事會建議相應的重選。為確 保本公司風險管理及內部監控職能行之有 效,委員會已審視、討論並監察二零二一年 之風險管理及內部審核工作以及其二零二二 年之計劃。此外,審核及風險管理委員會亦 已審議持續關連交易的合規情況;資源、 員工質素及經驗、培訓課程及本公司會計 及財務報告職能之預算是否足夠; 及透過 舉報渠道之舉報個案之調查結果。審核及 風險管理委員會報告,概無使到本公司持 續經營能力成疑的重大不確定因素。上述 審議結果已提呈董事會考慮。

For the year ended 31 December 2021, Ernst & Young, the external auditor, received the following remuneration from the Group in connection with the provision of audit and non-audit services to the Group:

截至二零二一年十二月三十一日止年度, 外聘核數師安永會計師事務所就向本集團 提供審計及非審計服務,向本集團收取下 列薪酬:

		2021 二零二一年 HK\$'000 港幣千元	2020 二零二零年 HK\$'000 港幣千元
Annual audit services Interim review services Other services, includes tax service, etc.	年度審計服務 中期審閲服務 其他服務, 包括税務服務等	2,600 300 1,000	2,350 300 729
		3,900	3,379

Directors' Responsibility for the Financial Statements

The Directors acknowledge their responsibility for preparation of the financial statements for the financial year ended 31 December 2021 which give a true and fair view of the state of affairs of the Company and of the Group at that date and of the Group's results and cash flows for the year then ended and are properly prepared on the going concern basis in accordance with the applicable statutory requirements and accounting standards.

The statement of the external auditor of the Company about their reporting responsibilities on the financial statements is set out in the "Independent Auditor's Report" contained in this annual report.

董事就財務報表須承擔之責任

董事了解,彼等須就編製截至二零二一年十二月三十一日止財政年度的財務報表承 擔責任,該等財務報表須真實公平地反映 本公司及本集團於該日期的事務狀況,以 及本集團截至該日止年度的業績及現金流 量,並根據適用法定規定及會計準則,按持 續經營基準妥為編製。

本公司外聘核數師的財務報表申報責任聲明刊載於本年報「獨立核數師報告」。

Dividend Policy

Adhered to the principle of sharing the fruit of our success with our Shareholders, the Board has adopted "Dividend Policy". Subject to certain factors, including but not limited to, general business conditions and strategies of the Company and the Company's financial results and capital requirements, the dividend payout ratio is approximately 20%.

Risk Management and Internal Control

The Group always places emphasis on risk management and internal control. The main features of the risk management system of the Group are summarised as follows:

I. Risk Management Objective, Mission and Risk Preferences

The risk management objective of the Group is to ensure the realisation of the Company's strategic and operational goals through carrying out risk management works in terms of participating in the development and diversification of the Company's strategic goals and ensuring the achievement of financial and non-financial operational goals.

The mission of risk management of the Group is to ensure "Overall Compliance, Minimise Weaknesses, Manage Uncertainties and Optimise Performance-based Management".

The risk management is guided by the medium-to-long term strategic goals of the Group. We formulate our own risk appetites reasonably by focusing on 6 dimensions including "Investment, Finance, Engineering Construction, Operation, Reputation and Human Resources" through stable market expansion and prudent operation management. Moreover, we set up our quantitative early warning values and limit values in line with our financial and non-financial indicators and constantly optimise the effectiveness of internal control to enhance our risk resistance and management control capabilities.

股息政策

秉持與股東分享成果的原則,董事會已採納《股息政策》。受限於若干因素,包括但不限於本公司整體業務狀況及策略以及本公司財務業績和資本要求,派息率約為20%。

風險管理及內部監控

本集團一貫重視風險管理與內部監控,下 文概述本集團風險管理系統的主要特徵:

一、 風險管理目標、使命及風險偏好

本集團以保障本公司戰略和經營目標 的實現作為風險管理目標,從參與本 公司戰略目標的發展與多元化、保障 財務類經營目標與非財務類經營目標 實現等方面開展風險管理工作。

本集團以確保「全面合規、弱勢最小 化、不確定性管理、績效最優化管 理」作為風險管理的使命。

風險管理以本集團中長期戰略目標為 導向,通過穩妥的市場拓展和審慎的 運營管理,圍繞「投資、財務、工程 建設、運營、聲譽及人才」6個維度合 理制定自身風險偏好。此外,通過財 務類指標與非財務類指標量化設置預 警值與限額值,不斷優化內部監控的 有效性,提升風險抵禦與管控能力。

II. Risk Management Structure

The risk management structure of the Group is based on the following "Three Lines of Defense" model:

Board

The Board shall be responsible for the evaluation and determination of the nature and level of risk it is willing to undertake in order to achieve the strategic targets of the Group. It shall also ensure the establishment and maintenance of proper and effective risk management and internal control systems by the Group.

Audit and Risk Management Committee

The Audit and Risk Management Committee shall assume the role of supervising the overall risk management structure of the Group and provide advice to the Board on any risk-related matter of the Group.

First Line of Defense

In respect of the first line of defense, each of the business centre, the project companies, command authority and project departments of the Group, being the officers for risk management, shall ensure effective implementation of risk control measures based on the risk management system and requirements of the Company, supervise any risk which involve in every business operations and collect details of, and report any risk-related incident in a timely manner.

二、風險管理架構

本集團的風險管理架構由下文所示 「三道防線」模式所指引:

董事會

董事會有責任評估及釐定其為達致本 集團的策略目標而願意承擔風險的性 質及程度,並確保本集團建立及維持 適當及有效的風險管理及內部監控系 統。

審核及風險管理委員會

審核及風險管理委員會負責監督本集團之整體風險管理架構,並就本集團之任何風險相關事宜向董事會提供意見。

第一道防線

於第一道防線,本集團的各業務中心、項目公司、指揮部及項目部,作為風險管理責任人負責按照本公司風險管理系統及要求保證風險管控措施有效執行、監察每項業務營運的任何風險並就任何與風險相關的事件收集細節並及時上報。

Second Line of Defense

The risk management department, being the second line of defense, shall, based on the Board's appetite, identify and assess relevant risks and conduct necessary monitoring in this regard, execute appropriate supervision to ensure effective and efficient control of all activities of all departments internally or between different departments, as well as evaluate and provide regular report to the Audit and Risk Management Committee. Each functional department at headquarters jointly deals with the risk-related incidents reported from the first line of defense and the comments from the Audit and Risk Management Committee with the risk management department.

Third Line of Defense

For the third line of defense, the department of internal audit shall carry out internal audit on a yearly basis and ensure the effectiveness of the first and the second lines of defense. The department of internal audit shall provide to the Audit and Risk Management Committee and the Board an independent assurance as to the sufficiency and effectiveness of the internal control of the Group.

III. Risk management process

The Board has formulated with due care a "Risk Management Policy" and risk tolerance levels through the Audit and Risk Management Committee, while the management identifies and ranks major risks according to sources of risks, scope of influence, incidents and their potential impact. Risks identified have been categorised into policy changes, trade receivables, environmental compliance and safety management, investment and business development, construction work budget and cost management, recruitment and staff allocation. Discussion in relation to the description of principal risks exposed to the Group, the material impact that may have occurred or may occur in future, and the corresponding mitigation measures is set out in the section headed "PRINCIPAL RISKS AND UNCERTAINTIES" in the "Management Discussion and Analysis" on pages 45 to 52 of this annual report. The Group's risks are classified according to their

第二道防線

風險管理部(作為第二道防線)根據董事會偏好負責識別、評估相關風險並就此進行必要的監控活動、執行適當監督以確保有效及高效監控各部門內部及不同部門之間的所有活動,以及評估並向審核及風險管理委員會慢大報告。總部各職能部門與風風險管理部共同處理第一道防線上報的風險相關事件及審核及風險管理委員會的意見。

第三道防線

在第三道防線,內部審計部每年進行 內部審核工作,並確保第一及第二道 防線均有效。內部審計部就本集團內 部監控的充足性及有效性向審核及風 險管理委員會及董事會提供獨立保 證。

三、 風險管理流程

impact and probability of occurrence. The ranking shall be based on the level of remaining risk. The level of remaining risk refers to the score value of the existing risk after taking into account all monitoring measures currently in force. The assessment of risk analysis results aims at determining whether the risks identified are within our default risk appetite and risk tolerance level. Based on such risk assessment, the risks could be transferred, eliminated or effectively controlled through risk mitigation measures formulated. During the year under review, the changes in the severity of the Company's principal risks are as follows:

剩餘風險水平為基準。剩餘風險水平 指計及所有現有監控措施後所存在風 險的分值。風險分析結果的評估旨在 釐定所識別的風險是否處於預定的風 險偏好及風險承受水平之內。基於有 關風險評估,風險得以透過擬定的風 險緩解措施轉移、消除或有效控制。 於回顧年度內,本公司的主要風險嚴 重程度的變化如下:

Principal risks	主要風險	Change in principal risks (Higher/unchanged/ lower)	主要風險變化 (上升/持平/下降)
Policy changes	政策變動	Unchanged	持平
Trade receivables	應收賬款	Unchanged	持平
Environmental compliance	環境合規	Lower	下降
Safety management	安全管理	Lower	下降
Investment and business			
development	投資與業務開發	Higher	上升
Construction work budget	工程預算與造價管		
and cost management	理	Lower	下降
Recruitment and staff			
allocation	招聘與人員配置	Unchanged	持平

100

IV. Risk Control and Report

A report, which contains the implementation of risk control measures and the results of risk management, as well as details of the risk-related incidents, shall be submitted to the risk management department by each risk bearing unit on a quarterly basis. Based on the contents reported by various project companies and functional departments, the risk management department will prepare "Risk and Internal Control Report" and submit the same to the management of the Company. The management of the Company will understand the status of risk management and optimise the relevant measures. The Audit and Risk Management Committee provides assistance to the Board for maintaining and monitoring the effectiveness of the risk management and internal control systems of Everbright Greentech. The risk management department and internal audit department will semiannually provide conclusive report to the Audit and Risk Management Committee in respect of the risk management and internal control aspects of the Company, and adopt the risk management and internal control plan for the next year. In addition, the Board reviews principal risks taken by Everbright Greentech annually. The risk management department submits the "Risk and Internal Control Report" to the Audit and Risk Management Committee on a quarterly basis.

The Board and the Audit and Risk Management Committee have conducted reviews on the adequacy of resources, staff qualifications and experience, training programmes and budget of the accounting, internal audit and financial reporting functions, and they considered all of the above were adequate.

四、 風險監控及報告

各風險責任單位每季度向風險管理部 提交報告,其中包含風險管控措施實 施情况及風險管控效果情況,以及風 險相關的事件的細節。風險管理部根 據各項目公司及職能部門彙報內容, 編製《風險及內控管理報告》並呈報本 公司管理層,本公司管理層將瞭解風 險管控情況並完善相關措施。審核及 風險管理委員會協助董事會維持及監 察光大綠色環保的風險管理及內部監 控系統的成效, 風險管理部與內部審 計部每半年就本公司風險管理與內部 監控情況向審核及風險管理委員會進 行總結彙報,並接納下一年度的風險 管理及內部監控計劃。董事會亦每年 檢討光大綠色環保主要風險。風險管 理部每季度向審核及風險管理委員會 呈報《風險及內控管理報告》。

董事會及審核及風險管理委員會均對 在會計、內部審計及財務彙報職能方 面的資源、員工資歷及經驗,以及員 工所接受的培訓課程及有關預算進行 檢討,認為足夠。

V. Internal Audit

Everbright Greentech has established the internal audit department which shall directly report to the Audit and Risk Management Committee. Undertaking a key role to provide assurance to the Board of proper maintenance and operation of the internal control system by the management, the internal audit department prepares internal audit report to the Audit and Risk Management Committee and the Board for the review of the sufficiency and effectiveness of the internal audit functionalities. Any matter proposed in the internal audit report shall be dealt with by the management in a timely manner. The Audit and Risk Management Committee and the Board are satisfied with the sufficiency of the risk management and internal control systems of the Group.

VI. Risks Management Culture

Sound communication and ongoing education are among some of the effective means adopted by the Group to cope with existing material risk and internal control issues. Members of the Audit and Risk Management Committee actively furnish specific opinions to the management in relation to the development, operations and culture building of the Company's risk management system, while the management carried out the tasks of implementing the operation of the risk management system and promoting the risk management culture with pragmatic efforts to strengthen the risk management awareness of frontline staff.

五、 內部審計

六、 風險管理文化

良好的溝通及持續的教育是本集團處理當前的重大風險及內部監控問題的有力手段。審核及風險管理委員各成員積極地對本公司的風險管理系統建設、運作及文化建立向管理層提供了不少具體意見,管理層務實執行推動風險管理系統運作及宣揚風險管理系統運作及宣揚風險管理文化的工作,鞏固前線工作人員的風險管理意識。

A safe working environment is particularly important in the environmental industry. During the year, the Group carried out safety management works in an orderly manner in accordance with its internal safety management system. It conducted comprehensive safety risk inspections on a quarterly basis, with irregular inspections on the implementation of various safety management systems of project companies to identify issues and make rectifications in a timely manner, so as to eliminate potential safety hazards. The Company has set up an ESHS management system to exercise systematic control over risks relating to its operations. For details, please refer to the section headed "ENVIRONMENTAL AND SOCIAL MANAGEMENT" in the "Management Discussion and Analysis" on pages 52 to 53 of this annual report.

The environmental industry itself is already an industry with many SOP. When experienced employees face difficulties and risks in their daily works, they do not want to be restricted by more policies and codes, but a set of feasible and effective work methods.

VII. External Audit

External auditor carries out an assessment of the financial reporting, relevant risk management procedures and the control of the Company, and reports the issues of risks and control identified in the process of the audit to the Audit and Risk Management Committee.

安全的工作環境在環保行業尤其重要。於年內,本集團根據內部安全管理工作,中體系,有序開展安全管理工作,李度開展安全風險大檢查,亦不定實明。 對項目公司各項安全管理制度落實,行檢查,及時發現問題並進行整改實, 社絕安全隱患。本公司設有ESHS管理體系,有系統地管控運營上的相關 風險。詳情列載於本年報第52至53頁的「管理層討論及分析」內「環境和社會管理」一節。

環保行業本身已是一個有很多SOP的 行業,有經驗的員工在日常工作中面 對困難及風險時,不希望受到更多的 政策及守則的限制,而是一套可行及 有效的工作方法。

七、外部審計

外聘審計師對本公司的財務報告、相關風險管理程序及其監控情況進行評估,並就審核過程中識別的風險及監控事宜與審核及風險管理委員會彙報。

VIII. Annual Confirmation

The risk management and internal control systems of the Group are designed to provide reasonable but not absolute assurance against material misstatement or loss, as well as to manage rather than eliminate the risk of failure to achieve business objectives. The systems take up an important role in risk management, which is critical to achieving business objectives. Through the Audit and Risk Management Committee, the Board has reviewed the risk management and internal control systems of the Group for the year ended 31 December 2021, and considered that the systems were effective and sufficient during the year. The management has provided confirmation as to the effectiveness of the systems for the year ended 31 December 2021 to the Audit and Risk Management Committee and the Board.

6. REMUNERATION

Remuneration Committee

The Remuneration Committee currently comprises Mr. Philip TSAO (chairman), an Independent Non-executive Director, Mr. QIAN Xiaodong, the Executive Director and Chief Executive Officer, and 2 other Independent Non-executive Directors, namely Mr. CHOW Siu Lui and Prof. YAN Houmin. Details of the committee's membership and members' attendance records during 2021 are set out on page 87 of this report.

八、年度確認

6. 薪酬

薪酬委員會

薪酬委員會現時由獨立非執行董事曹為實先生(主席)、執行董事兼行政總裁錢曉東先生、以及另外兩名獨立非執行董事鄒小磊先生及嚴厚民教授組成。於二零二一年內委員會成員及成員出席記錄詳情,列載於本報告第87頁。

The terms of reference of the Remuneration Committee, which are published on the websites of both the Company and HKEx, setting out the duties of the Remuneration Committee, including determining, with delegated responsibilities, the remuneration packages of the individual Executive Directors and senior management, etc. A reasonable and comprehensive remuneration package is one of the measures in attracting, retaining and motivating experienced people of high calibre. The Company takes into consideration a number of factors in determining remuneration package of all level of staffs of the Company, including but not limited to their job duties and responsibilities, performances, updated salary index launched by independent human resource agency and the financial and operational performances of the Company.

薪酬委員會的職權範圍已登載於本公司及 港交所網站內,當中列載薪酬委員會的職 務,包括根據獲委職責,釐定個別執行董 及高級管理人員的薪酬待遇等。合理及 面的薪酬待遇為吸引、挽留及激勵可 富的高素質人才的措施之一。本公司各 是工的薪酬待遇時計 是本公司各級員工的薪酬待遇時計 及 大包括但不限於其工作職務及 大數以及本公司的財務及營運表現。

For the year ended 31 December 2021, 1 Remuneration Committee meeting was held. It has reviewed and approved the remuneration packages of Executive Directors and members of senior management with reference to the goals and objectives of the Company. The aforesaid approved matters and reviews were reported and recommended to the Board.

截至二零二一年十二月三十一日止年度, 薪酬委員會曾舉行1次會議,參照本公司的 宗旨及目標,審議並批准執行董事及高級 管理人員成員之薪酬待遇。上述獲批事項 及審議結果已呈報董事會考慮。

Remuneration of Directors and Senior Management

The remuneration of the members of the senior management by band for the year ended 31 December 2021 is set out below:

董事及高級管理人員的薪酬

截至二零二一年十二月三十一日止年度, 高級管理人員成員的薪酬範圍列載如下:

Remuneration bands (HK\$)	薪酬範圍(港幣元)	Number of persons 人數
\$1,500,001 to \$2,000,000	1,500,001元至2,000,000元	1
\$2,000,001 to \$2,500,000	2,000,001元至2,500,000元	2
\$2,500,001 to \$3,000,000	2,500,001元至3,000,000元	2

Further particulars regarding Directors' remuneration and the 5 highest paid employees as required to be disclosed pursuant to Appendix 16 to the Listing Rules are set out in notes 9 and 10 to the financial statements, respectively.

根據《上市規則》附錄十六須予披露的董事薪酬及5名最高薪僱員薪酬的更多詳情,分別載於財務報表附註9及10。

7. SHAREHOLDERS RIGHTS AND AGM

Shareholder Relations

The Company understands the importance of maintaining effective mutual communication with its Shareholders and values every opportunity to communicate with them. The Company has adopted a policy of disclosing clear and relevant information to Shareholders through various channels in a timely manner. Annual and interim reports are printed and sent to all Shareholders. The Company has also complied with the Listing Rules by posting announcements, notices, annual reports, interim reports, sustainability reports and shareholders' circulars on the websites of both the Company and HKEx for the designated period. Apart from these documents, press releases are posted on the Company's website to enhance its transparency. Being constantly updated in a timely manner, the website also contains a wide range of additional information on the Company's business activities. The corporate communications can be accessed by clicking "Investor Relations" section on the home page of the Company's website.

In addition to publication of information, the AGM provides a forum for communication between investors, Shareholders and Directors. The AGM and site visit proceedings have been well prepared to ensure that the Company will follow corporate governance practices and Shareholders' rights are preserved.

The AGM was held on 17 May 2021, the Chairman of the Board chaired the AGM and the chairman (or their delegates) of each Board committee attended the meeting to ensure Shareholders' views are communicated to the Board. Auditor of the Company was available to answer any queries that Shareholders may raise.

7. 股東權利及股東周年大會

股東關係

除公佈資料外,股東周年大會亦為投資者、股東及董事提供交流的平台。本公司已妥善籌備股東周年大會及實地考察過程,以確保本公司遵守企業管治常規及保障股東權利。

股東周年大會於二零二一年五月十七日舉行,董事會主席主持股東周年大會,各董事委員會的主席(或其代表)出席會議,確保股東意見傳達至董事會。本公司核數師在場回應股東可能提出的任何查詢。

Procedures for Shareholders to Convene an Extraordinary General Meeting ("EGM")

Pursuant to Article 64 of the Articles of Association, any one or more members holding at the date of deposit of the requisition not less than one-tenth of the paid up capital of the Company carrying the right of voting at general meetings of the Company ("EGM Requisitionists") shall at all times have the right, by written requisition sent to the Board or the Secretary of the Company, to require an EGM to be called by the Board for the transaction of any business specified in such requisition; and such meeting shall be held within 2 months after the deposit of such requisition.

The EGM Requisitionists can deposit the written request at the Company's principal place of business in Hong Kong, which is currently located at Room 3602, 36/F., Far East Finance Centre, 16 Harcourt Road, Hong Kong. The EGM Requisitionists must state in their request(s) the objects of the EGM, and such request must be signed by all the EGM Requisitionists, any may consist of several documents in like form, each signed by one or more of the EGM Requisitionists.

The share registrar will verify the EGM Requisitionists' particulars in the EGM Requisitionists' request. Promptly after confirmation from the share registrar that the EGM Requisitionists' request is in order, the Company Secretary will arrange the Board to convene an EGM by serving sufficient notice to all the registered Shareholders in accordance with all the relevant statutory and regulatory requirements. On the contrary, if the EGM Requisitionists' request is verified not in order, the EGM Requisitionists will be advised of this outcome and accordingly, an EGM will not be convened as requested.

If within 21 days of such deposit the Board fails to proceed to convene such meeting the EGM Requisitionists' himself (themselves) may do so in the same manner, and all reasonable expenses incurred by the EGM Requisitionists by reason of the Board's failure to duly convene an EGM shall be reimbursed to the EGM Requisitionists by the Company.

股東召開股東特別大會(「股東特別大會」) 之程序

根據章程細則第64條,於提交呈請當日持有不少於本公司已繳足股本十分之一(附有於本公司股東大會投票之權利)的任何一名或以上股東(「股東特別大會呈請人」),應有權隨時以書面方式向董事會或本公司秘書提交呈請,要求董事會召開股東特別大會,以處理該呈請指明的任何事項;而該大會須於該呈請提交後兩個月內舉行。

股東特別大會呈請人可向本公司的香港主要營業地點(現時位於香港夏慤道16號遠東金融中心36樓3602室)遞交書面請求。股東特別大會呈請人須於請求中列明舉行股東特別大會的目的,而有關請求須由所有股東特別大會呈請人簽署,並包含若干相同格式之文件,各自須經一名或以上股東特別大會呈請人簽署。

股份過戶登記處將核實股東特別大會呈請 人提交之請求所列之股東特別大會呈請人 資料。經股份過戶登記處確認股東特別大 會呈請人之請求符合程序後,公司秘據 安排董事會召開股東特別大會,並根據所 有相關法定及監管要求,向所有已登記股 東發出足夠時間之通知。反之,倘股東特別 大會呈請人的請求經核實不符合程序,則 股東特別大會呈請人將獲告知此結果,股 東特別大會亦不會應要求召開。

倘若於提交呈請二十一日內董事會未能籌備召開該大會,(該等)股東特別大會呈請人可自行以相同方式召開股東特別大會,而股東特別大會呈請人因董事會未能正式召開股東特別大會而產生之所有合理開支,均由本公司向股東特別大會呈請人償付。

Corporate Governance Report 企業管治報告

Procedures for Putting Forward Proposals at General Meeting

There are no provisions allowing Shareholders to purpose new resolutions at the general meetings under the Cayman Islands Companies Law. However, Shareholders are requested to follow Article 64 of the Articles of Association for including a resolution at an EGM. The requirements and procedures are set out above. Pursuant to Article 113 of the Articles of Association, no person other than a Director retiring at a meeting, shall, unless recommended by the Directors for election, be eligible for election as a director at any general meeting unless a notice signed by a member (other than the person to be proposed) duly qualified to attend and vote at the meeting for which such notice is given of his intention to propose such person for election and also a notice signed by the person to be proposed of his willingness to be elected shall have been lodged at the head office or at the registration office provided that the minimum length of the period, during which such notices(s) are given, shall be at least 7 days and that (if the notices are submitted after the dispatch of the notice of the general meeting appointed for such election) the period for lodgment of such notice(s) shall commence on the day after the dispatch of the notice of the general meeting appointed for such election and end no later than 7 days prior to the date of such general meeting. The written notice must state that person's biographical details as required by rule 13.51(2) of the Listing Rules. The procedures for Shareholders to propose a person for election as Director is posted on the Company's website.

於股東大會上提呈建議之程序

根據《開曼群島公司法》,並無條文准許股 東於股東大會上提呈新決議案。然而,倘股 東擬於股東特別大會上提呈決議案,則須 遵守章程細則第64條。有關要求及程序已 載於上文。根據章程細則第113條,除非獲 董事推薦參選,或由正式合資格出席大會 並可於會上投票之股東(並非擬參選者)簽 署通知,表明建議提名該人士參選之意向, 且獲提名人士簽署該通知表明願意參選, 否則,除會上退任董事外,概無任何人士合 資格於任何股東大會上參選董事。上述通 知須呈交總辦事處或過戶登記處,通知期 至少為七日,倘該等通知於寄發有關推選 董事之股東大會通告後呈交,則呈交該等 通知之期限為寄發有關推選董事之股東大 會通告翌日起計,至不遲於該股東大會舉 行日期前七日。根據《上市規則》第13.51(2) 條,上述書面通知必須列明該人士之履歷 詳情。有關股東提名人選參選董事之程序 已於本公司網站刊載。

Corporate Governance Report 企業管治報告

Procedures for Directing Shareholders' Enquiries to the Board

Shareholders may at any time send their enquiries and concerns to the Board in writing through the investor relations which contact details are as follows:

Investor Relations
China Everbright Greentech Limited
Room 3602, 36/F., Far East Finance Centre
16 Harcourt Road, Hong Kong

Fax: (852) 2433 6546 Email: ir@ebgreentech.com

Significant Changes in the Company's Constitutional Documents

During the year under review, there is no change in the constitutional documents of the Company.

股東向董事會查詢之程序

股東可隨時向董事會以書面形式經由投資 者關係提出查詢及表達意見,聯絡詳情如 下:

投資者關係 中國光大綠色環保有限公司 香港夏慤道16號 遠東金融中心36樓3602室 傳真:(852)24336546

電郵:ir@ebgreentech.com

本公司章程文件之重大變動

於回顧年度內,本公司章程文件並無變動。

Directors and Senior Management 董事及高級管理人員

Mr. WANG Tianyi

aged 59, is a Non-executive Director and the Chairman of the Board and the Nomination Committee. He is currently a part-time professor of Tsinghua University and a Co-Director of the Center for PPP of Tsinghua University, a member of the China Council for International Cooperation on Environment and Development, a member of International Coalition for Green Development on the Belt and Road Advisory Board, a vice chairman of China Ecological Civilization Research and Promotion Association, a vice chairman of Industrial and Academic Union of Ecological Environment of the China Association for Science and Technology, and a member of the UNECE PPP Business Advisory Board. He holds a Doctorate degree in Economics, a Master's degree in Management and a Bachelor's degree in Electronics from Tsinghua University. He had pursued advanced studies at Harvard University and University of California in the United States. Mr. WANG is the executive director and the chairman of the board and also the chairman of the nomination committee and the member of the remuneration committee of CEEGL (stock code: 0257.HK, a listed intermediate holding company of the Company). He was the chief executive officer of CEEGL. He was also a non-executive director and the chairman of the board of China Everbright Water Limited ("CEWL", CEEGL's subsidiary listed in Singapore and Hong Kong, stock codes: U9E.SG and 1857.HK). Prior to joining the Company, he was the Dean of Shandong Academy of Sciences. He was formerly the Deputy Mayor of Jinan City of Shandong Province. He had been the Vice President, the Dean and Professor of the School of Economics and Management of Yantai University of Shandong Province. Mr. WANG joined the Board in January 2018.

王天義先生

現年59歲,非執行董事兼董事會及提名委員會主 席。彼現擔任清華大學兼職教授和清華大學PPP 研究中心的共同主任,中國環境與發展國際合作 委員會委員,「一帶一路」綠色發展國際聯盟諮詢 委員會委員,中國生態文明研究與促進會副會 長,中國科協生態環境產學聯合體副主席,以及 聯合國歐洲經濟委員會PPP專家委員會委員。彼 持有清華大學經濟學博士、管理學碩士及電子學 學士銜。彼亦曾在美國哈佛大學和加州大學 學習深造。王先生現為光大環境(股票代號: 0257.HK,本公司之上市中介控股公司)之執行董 事兼董事會主席,亦為其提名委員會主席及薪酬 委員會成員。彼曾任光大環境之總裁。彼亦曾任 中國光大水務有限公司(「光大水務」,光大環境 於新加坡及香港上市的附屬公司,股票代號: U9E.SG及1857.HK)的非執行董事兼董事長。在 加入本公司前,彼為山東省科學院院長。彼亦曾 任山東省濟南市副市長,並曾任山東省煙台大學 副校長、經管學院院長及教授。王先生於二零 一八年一月加入董事會。

Directors and Senior Management 董事及高級管理人員

Mr. QIAN Xiaodong

110 🖤

aged 48, is an Executive Director, the Chief Executive Officer, the chairman of Sustainability Committee and a member of Remuneration Committee. Mr. QIAN currently serves as a director of numerous subsidiaries and certain joint venture companies of the Group. Prior to his position in the Company, Mr. QIAN served as the general manager of the investment development department of CEEGL and the general manager of Everbright Environmental Protection Venture Capital (Shenzhen) Ltd., a wholly-owned subsidiary of CEEGL. He is also the executive director and the vice president and the member of the disclosure committee of CEEGL. Mr. QIAN obtained a Bachelor's degree in Thermal Engineering from Dalian University of Technology in the PRC and a Master's degree in Environment Engineering from the Southeast University in the PRC. He has comprehensive experience in market development of environmental protection industry, national environmental policies and industrial trend in the PRC. As at the date of this report, he beneficially owns 242,000 shares of the Company within the meaning of the Part XV of the SFO. Mr. QIAN joined the Board in October 2015.

Mr. YANG Zhiqiang

aged 61, is an Executive Director and the Vice President. Mr. YANG currently serves as a director of numerous subsidiaries, an associated company and certain joint venture companies of the Group. He was appointed as a non-executive director of Weigang Environmental Technology Holding Group Limited (a company listed on the Stock Exchange, stock code: 1845.HK) from 3 January 2019 to 11 March 2021. He was also appointed as a non-executive director of CEWL from 12 December 2014 to 23 February 2017. He served as the chief legal officer in CEEGL. Mr. YANG obtained a Bachelor's degree from the Medical Science Department of Beijing Medical University in the PRC and a Postgraduate Diploma in Law from The College of Law of England and Wales. He has the qualification of an attending doctor and is a qualified lawyer in the PRC. Mr. YANG joined the Board in October 2015.

錢曉東先生

現年48歲,執行董事兼行政總裁,並為可持續發展委員會主席及薪酬委員會之成員。錢先生目前擔任本集團多家附屬公司及若干合營企業之境的變大大環境的全資企業境的投資發展部總經理及光大環境的全資附屬理。於大環境執行董事兼副總裁,以及披露理。於生持有中國大連理工程碩士學位及中國東南大學環境工程碩士學位於中國環保市場、國家環境政策及行業趨勢之經濟,於本報告日期,彼實益擁有本公司242,000股股份。錢先生於二零一五年十月加入董事會。

楊志強先生

現年61歲,執行董事兼副總裁。楊先生現為本集團多家附屬公司、一家聯營公司及若干合營企業之董事。由二零一九年一月三日至二零二一年三月十一日,彼為維港環保科技控股集團有限公司、股票代號:1845.HK)之非執行董事。彼亦由二零一四年十二月十二日至二零一七年二月二十三日期間擔任光大水務之非執行董事。彼曾擔任光大環境的法務總監。楊先生持有中國北京醫科大學醫學學士學位和簽劃及威爾士法學院的法律文憑,並具有主治醫師及中國律師資格。楊先生於二零一五年十月加入董事會。

Mr. LO Kam Fan

aged 47, is an Executive Director and Chief Financial Officer. Mr. LO also serves as a director of numerous subsidiaries and certain joint venture companies of the Group. Prior to joining the Company, Mr. LO held senior positions at a number of listed companies on the Stock Exchange, including financial controller of Shenzhen International Holdings Limited (stock code: 0152.HK), financial controller and company secretary of Eco-Tek Holdings Limited (stock code: 8169.HK), chief financial officer and company secretary, respectively, of Wai Chun Bio-Technology Limited (stock code: 0660.HK), Wai Chun Group Holdings Limited (stock code: 1013.HK) and Sinopharm Tech Holdings Limited (stock code: 8156.HK). Mr. LO obtained an honour diploma in Accounting from Hong Kong Shue Yan University and a Master's degree in Finance from Curtin University of Technology Australia. He is a fellow member of the HKICPA. As at the date of this report, he beneficially owns 150,000 shares of the Company together with his spouse and he is deemed to be interested in 50,000 shares of the Company through his spouse; and also beneficially owns 281 shares of CEEGL together with his spouse and he is deemed to be interested in 5,760 shares of CEEGL through his spouse within the meaning of the Part XV of the SFO. Mr. LO joined the Company in November 2015 and joined the Board in June 2019.

Ms. GUO Ying

aged 53, is a Non-Executive Director. Ms. GUO holds a Bachelor's degree in Accounting from Beijing Technology and Business University. She holds titles of senior accountant and senior auditor in the PRC. She is the general manager of internal audit department and risk management department of CEEGL. Ms. GUO joined the Board in January 2018.

盧錦勳先生

現年47歲,執行董事兼財務總監。盧先生亦擔任 本集團多家附屬公司及若干合營企業之董事。在 加入本公司前,盧先生曾於多家於聯交所上市公 司擔任要職,包括深圳國際控股有限公司(股票 代號:0152.HK)的財務總監、環康集團有限公司* (股票代號:8169.HK)的財務總監及公司秘書、 瑋俊生物科技有限公司(股票代號:0660.HK)、 偉俊集團控股有限公司*(股票代號:1013.HK)以 及國藥科技股份有限公司(股票代號:8156.HK) 的首席財務官及公司秘書。盧先生持有香港樹仁 大學會計學榮譽文憑及澳洲 Curtin University of Technology Australia財務碩士學位。彼為香港會 計師公會資深會員。就《證券及期貨條例》第XV部 涵義而言,於本報告日期,彼與其配偶共同實益 擁有本公司150,000股股份之權益及彼透過其配 偶被視作擁有本公司50,000股股份之權益;及彼 與其配偶共同實益擁有光大環境281股股份之權 益及彼透過其配偶被視作擁有光大環境5.760股 股份之權益。盧先生於二零一五年十一月加入本 公司,並於二零一九年六月加入董事會。

郭穎女士

現年53歲,非執行董事。郭女士持有北京工商大學會計學專業,本科學歷。彼持有國內高級會計師及高級審計師職銜。彼現職光大環境內部審計部及風險管理部總經理。郭女士於二零一八年一月加入董事會。

Directors and Senior Management 董事及高級管理人員

Mr. SONG Jian

112

aged 52, is a Non-executive Director. Mr. SONG holds a Bachelor's degree in Economics from Renmin University of China. He joined CEEGL in 2007 and currently takes a position of the chief executive officer of Everbright Ecological Resources (Shenzhen) Limited. He is also a director of Everbright Brilliant Greenergy and Lighting (Shenzhen) Limited (formerly known as Everbright Jinglang Greenergy and Lighting (Shenzhen) Limited, a non-wholly owned subsidiary of CEEGL). Prior to joining CEEGL, Mr. SONG had worked in China Light Industry International Engineering Co., Ltd. As at the date of this report, Mr. SONG is deemed to be interested in 3,000 shares of the Company through his spouse, and he is also deemed to be interested in 7,851 shares of CEEGL through his spouse within the meaning of the Part XV of the SFO. Mr. SONG joined the Board in June 2019.

Mr. CHOW Siu Lui

aged 61, is an Independent Non-executive Director, the chairman of Audit and Risk Management Committee and a member of each of Nomination Committee, Remuneration Committee and Sustainability Committee. Mr. CHOW is currently a partner of VMS Investment Group (HK) Limited, an independent non-executive director of each of Genertec Universal Medical Group Company Limited (stock code: 2666.HK), Shanghai Dazhong Public Utilities (Group) Co., Ltd.* (stock code: 1635.HK), Futong Technology Development Holdings Limited (stock code: 0465.HK) and China Tobacco International (HK) Company Limited (stock code: 6055. HK), and a non-executive director of Renrui Human Resources Technology Holdings Limited (stock code: 6919.HK), the shares of all of the above companies are listed on the Stock Exchange. He is also an independent non-executive director of Global Cord Blood Corporation (listed on the New York Stock Exchange, Symbol: CO). He was an independent non-executive director of each of Fullshare Holdings Limited (stock code: 0607.HK), NWS Holdings Limited (stock code: 0659.HK), Shi Shi Services Limited (stock code: 8181.HK) and Sinco Pharmaceuticals Holdings Limited (stock code: 6833.HK), the shares of all of the above companies are listed on the Stock Exchange. He was a partner in KPMG and chairman of the Mainland Development Strategies Advisory Panel of the HKICPA and a member of its Registration and Practice Committee of the HKICPA. Mr. CHOW was also the chairman of the audit committee and a council member of HKCGI. Mr. CHOW obtained the Professional Diploma in Accountancy from the Hong Kong Polytechnic University. He is qualified as a fellow member of the HKICPA and the Association of Chartered Certified Accountants. Mr. CHOW joined the Board in May 2017.

宋儉先生

現年52歲,非執行董事。宋先生持有中國人民大學經濟學學士學位。彼於二零零七年加入光大環境,現職光大生態資源(深圳)有限公司總裁。彼亦為光大節能照明(深圳)有限公司,光大環境的非全資附屬公司)的董事。加入光大環境前,宋先生資於中國中輕國際工程有限公司工作。就《證券,宋生透過其配偶被視作擁有本公司3,000股股份之權益;及彼透過其配偶被視作擁有光大環境7,851股股份之權益。宋先生於二零一九年六月加入董事會。

鄒小磊先生

現年61歲,獨立非執行董事、審核及風險管理委 員會主席及提名委員會、薪酬委員會及可持續發 展委員會之成員。鄒先生現時為鼎珮投資集團(香 港)有限公司的合夥人。彼同時為通用環球醫療 集團有限公司(股票代號:2666.HK)、上海大眾 公用事業(集團)股份有限公司(股票代號: 1635.HK)、富通科技發展控股有限公司(股票代 號:0465.HK)及中煙國際(香港)有限公司(股票 代號:6055.HK)的獨立非執行董事,以及人瑞人 才科技控股有限公司(股票代號:6919.HK)的非 執行董事,上述公司之股份均於聯交所上市。彼 亦為國際臍帶血庫企業集團(於紐約聯交所上市 的公司,代號:CO)的獨立非執行董事。彼曾為 豐盛控股有限公司(股票代號:0607.HK)、新創 建集團有限公司*(股票代號:0659.HK)、時時服 務有限公司(股票代號:8181.HK)及興科蓉醫藥 控股有限公司(股票代號:6833.HK)的獨立非執 行董事,上述公司之股份均於聯交所上市。彼亦 曾為畢馬威會計師事務所合夥人,以及香港會計 師公會內地發展策略諮詢委員會主席及香港會計 師公會註冊及執業委員會會員。鄒先生亦曾為香 港公司治理公會審核委員會主席及理事會成員。 鄒先生獲得香港理工大學會計學專業文憑。彼為 香港會計師公會和英國特許公認會計師公會的資 深會員。鄒先生於二零一七年五月加入董事會。

Mr. Philip TSAO

aged 61, is an Independent Non-executive Director, the chairman of the Remuneration Committee and a member of each of Nomination Committee, Audit and Risk Management Committee and Sustainability Committee. Mr. TSAO is currently the founder and chief executive officer of CHANCES Advisory Group and a director of SinoPac Financial Holdings Company Limited ("SinoPac", a company listed on the Taiwan Stock Exchange, stock code: 2890.TT), and a non-executive director of Bank SinoPac (a subsidiary of SinoPac) with effect from 13 May 2020 and 1 May 2018, respectively. He served as a consultant at Barclays Capital Asia Limited. Prior to his current role, Mr. TSAO was a managing director of Barclays Capital Asia Limited, an executive director of Goldman Sachs (Asia) L.L.C., a managing director of UBS, the president of China Development Industrial Bank ("CDIB"), an executive vice president of China Development Financial Holding Corporation ("CDFHC", a company listed on the Taiwan Stock Exchange, stock code: 2883.TT), a director of CDFHC and CDIB (a subsidiary of CDFHC), a non-executive director of SinoPac Securities (Asia) Limited (a subsidiary of SinoPac) and a managing director of Morgan Stanley Asia Limited. Mr. TSAO received a Bachelor's degree in Power Mechanical Engineering from National Tsing Hua University in Taiwan, and a Master of Business Administration degree from National Taiwan University in Taiwan. Mr. TSAO is qualified as a Chartered Financial Analyst. Mr. TSAO joined the Board in May 2017.

曹為實先生

現年61歲,獨立非執行董事、薪酬委員會主席、 提名委員會、審核及風險管理委員會及可持續發 展委員會之成員。曹先生現時為CHANCES Advisory Group之創辦人兼行政總裁及分別自二 零二零年五月十三日及二零一八年五月一日起為 永豐金融控股股份有限公司(「永豐金控」,為一 家於台灣證券交易所上市之公司,股票代號: 2890.TT)之董事及永豐銀行(永豐金控之附屬公 司)之非執行董事,彼曾為巴克萊亞洲有限公司 的顧問。此前,曹先生曾為巴克萊亞洲有限公司 董事總經理、高盛(亞洲)有限公司執行董事、瑞 士銀行董事總經理、中華開發工業銀行(「中華開 發工銀1)行長、中華開發金融控股股份有限公司 (「中華開發金控」,一家於台灣證券交易所上市 的公司,股份代號:2883.TT)之執行副總裁、中 華開發金控及中華開發工銀(中華開發金控之附 屬公司)之董事、永豐金證券(亞洲)有限公司(永 豐金控之附屬公司)之非執行董事,以及摩根士 丹利亞洲有限公司的董事總經理。曹先生持有台 灣國立清華大學動力機械工程學系學士學位及台 灣國立台灣大學工商管理學系碩士學位。曹先生 具有特許金融分析師資格。曹先生於二零一七年 五月加入董事會。

Directors and Senior Management 董事及高級管理人員

Prof. YAN Houmin

aged 67, is an Independent Non-executive Director, a member of each of Nomination Committee, Remuneration Committee, Audit and Risk Management Committee and Sustainability Committee. Prof. YAN is Chair Professor of Management Sciences at City University of Hong Kong ("CityU") where he directs International PPP China Center of Excellence of the Unite Nations Economic Commission for Europe (UNECE). Prof. YAN is also a director of Laboratory for Al-Powered Financial Technologies Limited. He was the Dean of the College of Business from January 2013 to June 2020. Prior to joining CityU, Prof. YAN was a Professor at the Chinese University of Hong Kong. He was the program director for the Executive Master for Logistics and Supply Chain Management, and he was the executive director of Center for Supply Chain and Logistics Optimization, Li & Fung Logistics and Supply Chain Institute, the Chinese University of Hong Kong. He was the associate director and science advisor for the Hong Kong Government R&D Center for Logistics and Supply Chain Management Enabling Technologies. He was also a tenured Associate Professor at the School of Management, University of Texas at Dallas. Prof. YAN's main research areas are stochastic models, simulations, and supply chain management. He has published extensively in top-tier international journals and has been awarded the Best Paper Prizes by professional societies such as the Production and Operations Management Society (POMs) in 2004 and Institute of Industrial Engineers (IIE) in 2005 and 2012. He consults a number of international and local enterprises. Prof. YAN received his Bachelor's degree and Master's degree in Electrical Engineering from the Department of Automation in Tsinghua University in the PRC and his Doctor of Philosophy degree from the University of Toronto in Canada. Prof. YAN joined the Board in May 2017.

嚴厚民教授

現年67歲,獨立非執行董事、提名委員會、薪酬 委員會、審核及風險管理委員會及可持續發展委 員會之成員。嚴教授現為香港城市大學(「香港城 市大學」)管理科學講座教授,亦兼任香港城市大 學聯合國歐洲經濟委員會中國專家中心主任。嚴 教授現亦為人工智能金融科技實驗室有限公司董 事。彼曾於二零一三年一月至二零二零年六月擔 任商學院院長。在加入香港城市大學前,嚴教授 曾就任香港中文大學教授多年,在香港中文大學 工作期間,彼曾擔任高級管理人員 - 物流與供 應鏈管理理學碩士課程主任,利豐供應鏈及物流 研究所物流技術和供應鏈優化中心的總監。同 時,彼曾長期擔任香港政府物流與供應鏈技術研 發中心副總監和科學技術顧問。彼曾任教於美國 德州大學達拉斯分校管理學院並具有終身教席。 嚴教授的主要研究方向是供應鏈管理、風險理 論、合同理論及行為模型。彼在國際頂級學術雜 誌上發表了多篇論文,彼的論文曾於二零零四 年、二零零五年及二零一二年先後獲得生產與運 營管理協會及工業工程師協會頒發最佳論文獎。 同時,彼曾為多家國際及本地大型企業的顧問。 嚴教授持有中國清華大學自動化系電子學學士學 位,電子學碩士學位及加拿大多倫多大學哲學博 士學位。嚴教授於二零一七年五月加入董事會。

Mr. ZHU Fugang

Mr. ZHU is the Vice President of the Company. Mr. ZHU currently serves as general manager of Everbright Greentech Environmental Protection Clean Energy Administrative Centre, general manager of a subsidiary, namely EB Greentech Technology Services (Jiangsu) Limited, and a director of numerous subsidiaries and an associated company of the Group. Prior to joining the Group, he served as president of eco-recycling sector in CEEGL, vice president of Everbright Environmental Protection (China) Company Limited and Everbright Environmental Protection (China) Limited, general manager of each of Everbright Environmental Energy (Changzhou) Co., Ltd, Everbright Environmental Energy (Nanjing) Limited and Everbright Environmental Testing (Nanjing) Company Limited. Mr. ZHU holds a Master's degree in Business Administration from Southeast University and is also a senior engineer. Mr. ZHU joined the Group in September 2019.

Mr. WANG Dianer

Mr. WANG is the Vice President of the Company. Mr. WANG joined China Everbright Group since November 2006. At present, he serves as a director of Everbright Environmental Remediation (Jiangsu) Limited and Suntime Environmental Remediation CO., Ltd. Mr. WANG has previously served as the deputy general manager of Everbright Environmental Energy (Yixing) Limited, the deputy supervisor of Jinan WTE Project, the project leader of the construction of Dangshan project, the general manager of each of Everbright Alternative Energy (Dangshan) Company Limited, Everbright Environmental Energy (Zhenjiang) Limited, Everbright Photovoltaic Energy (Zhenjiang) Limited and Everbright Photovoltaic Energy (Huaining) Limited. Mr. WANG completed the legal studies program at Anhui University in the PRC and the Power Plant and Electricity System program at Shanghai University of Electric Power in the PRC. Mr. WANG joined the Group in January 2016.

朱福剛先生

朱先生為本公司副總裁。朱先生目前為光大綠色環保清潔能源管理中心總經理、本集團一家附屬公司光大綠色環保技術服務(江蘇)有限公司之越事。於加入本集團前,彼曾先後擔任光大環境生態環境根據裁、光大環保(中國)有限公司及光大環境科技(中國)有限公司副總裁,以及光大環保能源(常州)有限公司、光大環保能源(南京)有限公司總經理。朱先生持有東南大學工商管理碩士學位,同時持高級工程師資格。朱先生於二零一九年九月加入本集團。

王殿二先生

王先生為本公司副總裁。王先生自二零零六年十一月起加入中國光大集團。現時,彼為光大環境修復(江蘇)有限公司及上田環境修復有限公司的董事。王先生曾擔任光大環保能源(宜興)有限公司副總經理、濟南垃圾發電項目的副主管、碭山項目的施工負責人及光大新能源(碭山)有限公司、光大環保能源(鎮江)有限公司、光大光伏能源(鎮江)有限公司以及光大光伏能源(懷寧)有限公司的總經理等職務。王先生畢業於中國安徽大學法律研究課程及中國上海電力學院發電廠及電力系統課程。王先生於二零一六年一月加入本集團。

Directors and Senior Management 董事及高級管理人員

Mr. ZHANG Jianping

Mr. ZHANG is the Chief Investment Officer and the general manager of its solid waste management centre of the Company. Mr. ZHANG currently serves as a director of various subsidiaries, a joint venture and an associated company of the Group. Before joining the Group, he was the deputy director of Suzhou Environmental Sanitation Administration Agency. Mr. ZHANG has served sequentially as the vice chairman of Everbright Environmental Energy (Suzhou) Limited, the standing representative of the Nanjing Representative Office of CEEGL, the general manager of each of Everbright Environmental Energy (Nanjing) Limited, Everbright Environmental Energy (Suzhou) Limited and Everbright Environmental (Suzhou) Solid Waste Treatment Limited. Mr. ZHANG graduated from Nanjing Engineering Institute (currently known as Southeast University), majoring in professor level senior engineer of Environmental Engineering, Mr. ZHANG joined the Group in April 2016.

張建平先生

張先生為本公司投資總監兼固廢管理中心總經理。張先生目前為本集團多家附屬公司、一家合資企業及一家聯營公司之董事。於加入本集團前,彼曾擔任蘇州市環境衛生管理處副處長。張先生先後擔任光大環保能源(蘇州)有限公司副董事長、光大環境南京代表處常駐代表及光大環保能源(南京)有限公司、光大環保能源(蘇州)有限公司以及光大環保(蘇州)固廢處置有限公司總經理。張先生畢業於南京工學院(現稱東南大學),主修環境工程專業教授級高級工程師。張先生於二零一六年四月加入本集團。

Mr. SUN Xiandong

Mr. SUN is the Chief Operating Officer of the Company. He graduated from China University of Mining and Technology, majoring in Thermal Energy and Power Engineering, and completed a CEO management training programme from Tsinghua University. Mr. SUN has been engaged in power-related construction and power plant operation and administration for over 35 years. Since joining China Everbright Group in November 2006, he has been repeatedly named as the "Outstanding Manager in CEEGL". He has served as deputy general manager of Everbright Environmental Energy (Suzhou) Limited, general director at the project command centre of Everbright Alternative Energy (Dangshan) Company Limited, deputy general manager of Everbright Environmental Energy (Pizhou) Limited, general manager of each of Everbright Greentech Environmental Protection (Northern Anhui) Administrative Center and Everbright Greentech Environmental Protection (Anhui) Administrative Center. Meanwhile, he concurrently served as general manager of various subsidiaries of the Group, namely Everbright Biomass Energy (Lingbi) Limited, Everbright Environmental Energy (Lingbi) Limited, EB Urban and Rural Renewable Energy (Xiao County) Limited, EB Urban and Rural Renewable Energy (Fengyang) Company Limited, Everbright Alternative Energy (Dangshan) Company Limited and Everbright Environmental Energy (Dangshan) Limited. He currently serves as a director of a number of subsidiaries and a joint venture company of the Group. Mr. SUN joined the Group in January 2016.

Ms. CHOW Wing Man

Ms. CHOW is the Company Secretary of the Company. She is a fellow member of both HKCGI and The Chartered Governance Institute. She has over 15 years of experience in the fields of company secretarial and compliance. Ms. CHOW holds a Bachelor's degree in Laws from the University of London and a Master's degree in Finance (Corporate Finance) from the Hong Kong Polytechnic University. She is also a Certified Environmental, Social and Governance Analyst (CESGA®) awarded by The European Federation of Financial Analysts Societies (EFFAS). Ms. CHOW joined the Group in July 2017.

孫先棟先生

孫先生為本公司運營總監。彼於中國礦業大學熱 能動力專業畢業,清華大學CEO管理培訓班結 業。孫先生從事電力相關建設、電廠運營管理超 過35年。自二零零六年十一月入職中國光大集團 起,彼多次獲評為「光大環境優秀管理者」。彼歷 任光大環保能源(蘇州)有限公司副總經理、光大 新能源(碭山)工程指揮部總指揮、光大環保能源 (邳州)有限公司副總經理及光大綠色環保皖北管 理中心以及光大綠色環保安徽管理中心總經理等 職務。期間,彼曾兼任本集團多家附屬公司總經 理,包括光大生物能源(靈璧)有限公司、光大環 保能源(靈璧)有限公司、光大城鄉再生能源(蕭 縣)有限公司、光大城鄉再生能源(鳳陽)有限公 司、光大新能源(碭山)有限公司及光大環保能源 (碭山)有限公司。彼目前為本集團多家附屬公司 及一家合營企業之董事。孫先生於二零一六年一 月加入本集團。

周詠雯小姐

周小姐為本公司之公司秘書。彼為香港公司治理公會及英國特許公司治理公會之資深會員。彼於公司秘書及合規行業擁有超過15年經驗。周小姐獲得倫敦大學法學學士學位及香港理工大學金融學碩士學位(企業金融)。彼亦是歐洲金融分析師聯合會(EFFAS)認證之環境、社會及管治分析師(CESGA®)。周小姐於二零一七年七月加入本集團。

The Directors are pleased to present their report and the audited financial statements for the year ended 31 December 2021 which are to be presented at the AGM to be held at Salon III & IV, Mezzanine Floor, Grand Hyatt Hong Kong, 1 Harbour Road, Wan Chai, Hong Kong on Tuesday, 17 May 2022.

Subject to the development of the COVID-19 pandemic, the Company may be required to change the meeting arrangements for the AGM at short notice. Shareholders are advised to check the websites of the Company (http://www.ebgreentech.com/en/ir/announcements.php) and HKEx (www.hkexnews.hk) for further announcement(s) and update(s) on such arrangements and/or further special measures to be taken.

PRINCIPAL ACTIVITIES AND BUSINESS REVIEW

The principal activity of the Company is investment holding. Details of the principal activities of the principal subsidiaries are set out in note 40 to the financial statements. There were no significant changes in the nature of the Group's principal activities during the year.

Business review of the Group during the year, particulars of important events affecting the Group that have occurred since the end of the year ended 31 December 2021 (if any), an analysis of the Group's performance using financial key performance indicators and a discussion on the Group's future business development are provided from pages 16 to 44 of this annual report. Description of the principal risks and uncertainties that the Group may be facing are set out on pages 45 to 52 of this annual report. Also, the financial risk management of the Group can be found in note 38 to the financial statements.

Relationship with key stakeholders

The Group is committed to sustainable operations taking into account the interests of employees, customers, suppliers, business partners, industry associations, government authorities and other community stakeholders, and has built different channels to strive for better quality in communication.

董事欣然提呈彼等之報告連同截至二零二一年十二月三十一日止年度之經審核財務報表。該報告及財務報表將於二零二二年五月十七日(星期二)假座香港灣仔港灣道一號香港君悦酒店閣樓君悦廳Ⅲ及Ⅳ舉行的股東周年大會上呈報。

視乎新冠病毒疫情的發展情況,本公司可能須於短時間內通知更改股東周年大會的會議安排。股東應透過本公司(http://www.ebgreentech.com/tc/ir/announcements.php)及港交所(www.hkexnews.hk)網站,查閱本公司就上述會議採取的安排及/或更多特別措施的進一步公告及更新。

主要業務及業務回顧

本公司之主要業務為投資控股,主要附屬公司之主要業務詳情列載於財務報表附註40。本集團主要業務之性質於年內並無重大變動。

本集團年內之業務回顧、有關截至二零二一年十二月三十一日止年末以來發生並對本集團構成影響之重要事件(如有)詳情、利用財務關鍵表現指標對本集團表現作出之分析以及關於本集團未來業務發展之討論,列載於本年報第16頁至44頁。本集團可能面對之主要風險及不明朗因素之描述列載於本年報第45頁至52頁。另外,關於本集團之財務風險管理,詳見財務報表附註38。

與關鍵持份者的關係

本集團致力以可持續方式運營,同時兼顧僱員、 客戶、供應商、業務夥伴、行業協會、政府部門 及社區各持份者的利益,並已建立不同渠道力求 獲得更好溝通質量。

PRINCIPAL ACTIVITIES AND BUSINESS REVIEW (Continued)

主要業務及業務回顧(續)

Relationship with key stakeholders (Continued)

與關鍵持份者的關係(續)

Employees 僱員



As at 31 December 2021, the Group hired over 3,800 employees in Hong Kong and Mainland China and is committed to building a workplace characterised by inclusivity, unity and equality, regardless of age, gender, family status, disability, race ethnicity and nationality. We believe that all employees should be respected and given the same opportunities to showcase their skills and talents. With the establishment of the Sustainability Committee and the sustainability working groups, we will formulate indicators and goals for a diverse and inclusive workplace to become a preferred employer, so that we could recruit and retain talents.

於二零二一年十二月三十一日,本集團在香港及中國內地聘用逾3,800名員工,並致力為全體員工建立共融、團結互助、平等的工作環境,不論年齡、性別、家庭狀況、殘障、種族、族裔背景和國籍。我們深信所有僱員應受到尊重,並享用同等機會發揮所長。隨著可持續發展委員會及工作小組的成立,我們將會制定多元共融工作環境的指標和目標,成為首選僱主以招聘和留任人才。

Customers 客戶



The Group regards customers as one of its most important stakeholder groups and is actively engaged in the development of close and long-term relationships with its customers. Over the years, the Group has assisted the local governments of various regions to improve local living environments and create job opportunities, winning the approval of governments at various levels. In the meantime, we seek customers' feedback through different channels in an effort to consistently improve our service quality. During the year, the largest customer and 5 largest customers in aggregate of the Group accounted for 25% and 49%, respectively, of the Group's total turnover.

本集團視客戶為最重要的持份者之一,積極與客戶建立長遠、密切的關係。多年來,本集團協助多個地方政府改善當地生活環境、創造就業機會,贏得了各級政府的肯定。同時,我們透過不同渠道獲取客戶意見,以不斷提高服務質素。本年度,本集團之最大客戶和五大客戶合計分別佔本集團營業總額25%和49%。

PRINCIPAL ACTIVITIES AND BUSINESS REVIEW (Continued)

主要業務及業務回顧(續)

Relationship with key stakeholders (Continued)

與關鍵持份者的關係(續)

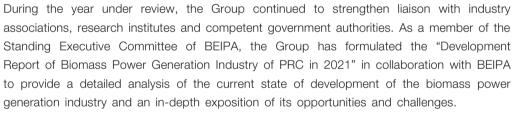
partners 供應商及業務夥伴



Suppliers and business The Group has always conducted itself in a fair and equitable manner in its transactions with suppliers and business partners in compliance with the most exacting ethical and professional codes. Currently, the Group is engaged in cooperation with suppliers in cities where its projects are located. Despite the disruption of the global supply chain for some time owing to the COVID-19 pandemic, relying on our effective supply-chain management, our day-to-day business operation has not been materially affected. Meanwhile, we have also extended the scope of our suppliers and enhanced communication with them to further lower our operating costs and manage supply-chain risks. During the year, the largest supplier and 5 largest suppliers in aggregate of the Group accounted for 2% and 5%, respectively, of the Group's total purchase amount.

本集團一貫秉承公平、公正原則與供應商及業務夥伴進行交易,恪守最嚴謹的道德及專業操 守。目前,本集團與供應商保持合作關係,遍佈各項目城市。儘管新冠病毒疫情持續,全球 供應鏈一度中斷,但因著我們有效的供應鏈管理,日常業務營運並無受到重大影響。同時, 我們拓展供應商範圍,加強與供應商的溝通,以進一步降低運營成本和管理供應鏈風險。本 年度,本集團之最大供應商和五大供應商合計分別佔本集團採購總額2%和5%。

Industry associations and government authorities 行業協會和政府部門





於回顧年度內,本集團繼續加强與行業協會、研究機構和政府主管部門之間的聯繫。作為生 物質能產業促進會的常務理事單位,本集團配合生物質能產業促進會,編製《2021中國生物 質發電產業發展報告》,詳細分析當前生物質發電產業發展狀況,對生物質發電行業面臨的 機遇和挑戰進行了深入解析。

PRINCIPAL ACTIVITIES AND BUSINESS REVIEW (Continued)

主要業務及業務回顧(續)

Relationship with key stakeholders (Continued)

與關鍵持份者的關係(續)

Community 社區



The Group has been maintaining harmonious relationships with local communities with sincerity and openness. Residents of the community are invited to take part in project investigation and hearing sessions prior to project construction so that we could sufficiently solicit their opinions on project construction. Moreover, the Group has continued to enhance the fulfilment of its responsibility to open its environmental facilities to the public by exploring online open-house activities conducted mainly by way of Internet livecast, in order to broaden the scope of the opening of environmental facilities to the public and enhance its influence. As at the end of 2021, 44 projects had been opened to the public and 248 offline public open day activities with a total of 4,500 participants, as well as 1 online open day activity attracting more than 9,785 views, had been organised.

本集團一直以誠懇、開放態度與當地社區保持和諧關係。在工程施工前,我們邀請社區居民參與項目調查和聽證會,以充分收集他們對項目建設的意見。此外,本集團繼續深化落實環保設施向公眾開放責任,探索以網絡直播為主要媒介的線上開放活動,擴大環保設施向公眾開放的影響力和影響範圍。截至二零二一年底,開放項目共44個,累計開展線下公眾開放活動248次,共接待4,500人次,開展線上開放活動1次,吸引超過9,785次瀏覽。

Case sharing (1): 個案分享(1): In November 2021, EB Urban and Rural Renewable Energy (Fengyang) Company Limited* organised an online public open-house activity for environmental facilities which allowed online interactive public participation via livecast. The audience were able to view key zones of the Fengyang Integrated Project, such as the exhibition hall, control room and water processing centre, via the lens. Led by Mr. WANG Qingqiang, deputy general manager of the Fengyang Project, the officers in-charge of various departments explained the processes for handling household waste and the operating model, processing techniques and environmental emissions of biomass projects, and answered questions raised out by the audience.

二零二一年十一月,光大城鄉再生能源(鳳陽)有限公司舉行環保設施線上公眾開放活動,以直播形式讓公眾於線上互動參與。觀眾可以通過鏡頭參觀鳳陽一體化項目的展廳、控制室及水處理中心等關鍵區域,並由鳳陽項目副總經理王慶强先生帶領各部門負責人講解生活垃圾處理流程、生物質項目運行模式、工藝流程及環保排放等情況,以及回應觀眾問題。

122

PRINCIPAL ACTIVITIES AND BUSINESS REVIEW (Continued)

主要業務及業務回顧(續)

Relationship with key stakeholders (Continued)

與關鍵持份者的關係(續)

Case sharing (2): 個案分享(2): The Group has been vigorously implementing the rural vitalisation strategy in an ongoing effort to solidify the achievements of poverty alleviation efforts and make due contributions to the fulfilment of the goal of co-prosperity. The Huangshi Hazardous Waste and Solid Waste Treatment Project launched two poverty alleviation initiatives during the year and actively participated in the Third Poverty Alleviation Trade Fair organised by China Everbright Group, while hosting a charitable spending campaign for the aid of farming workers to support industrial development in impoverished regions in the form of "purchases in lieu of donations".

本集團積極貫徹鄉村振興戰略,持續鞏固脱貧攻堅成果,為實現共同富裕目標貢獻本集團應有之力。黃石危廢及固廢處置項目於年內開展了兩次扶貧活動,積極參加中國光大集團組織的第三屆幫扶產品展銷會,並開展愛心消費助農興農活動,通過「以購代捐」的形式支持貧困地區產業發展。

PRINCIPAL ACTIVITIES AND BUSINESS REVIEW (Continued)

Environmental policy and performance

As a professional environmental protection service provider in China, the Group is committed to delivering greater investment value to various stakeholders and undertaking greater social responsibility in fulfilment of its corporate mission of being "Devoted to Ecology and Environment for a Beautiful China". Against this backdrop, the Group is profoundly aware of the importance of low-carbon green development, and has established an Environmental Management Department for the supervision of relevant matters to ensure that the entire life cycle of operation has been taken into full consideration in our internal policies and relevant management plans. At present, management systems such as the "Compilation of Environmental Management Systems", "Waste Management Policy", "Water Resource Management Policy", "Energy Management Policy" and "ESG Policy" have been formulated by the Group to lay down detailed management rules for different environmental aspects, such as discharge and emission, energy consumption and climate change. Meanwhile, the Group has developed a number of environmental standards, including the "Environmental Protection and Social Responsibility Management Standards", "Environmental Monitoring and Testing Management Standards", "Atmospheric Pollutant Emission Management Standards", "Water Pollutant Emission Management Standards" and "Solid Waste Management Standards" to provide standardised criteria for environmental management. To ensure effective implementation of our policies, environmental task force groups headed by general managers have been established at all project companies to oversee environmental management. Dedicated personnel have been instituted to conduct regular tests on the environmental indicators of exhaust gas, wastewater, solid waste and noise. The brief discussion on the Group's environmental performance are set out on pages 52 to 67 of this annual report and the details of our environmental performance will be presented in the annual sustainability report to be published later this year. During the year under review, the Group consistently applied standardised operational models, formulated contingency plans and conducted inspection over actual implementation in persistent adherence to its ESHS management regime, making effective rectifications in respect of issues identified.

主要業務及業務回顧(續)

環境政策及表現

作為中國專業環保服務提供者,本集團以「情繫 生態環境,築夢美麗中國」為企業使命,願為不 同持份者創造更好的投資價值,承擔更多的社會 責任。在此背景下,本集團深諳綠色低碳發展之 重要性,並設有環境管理部門負責監督相關事 宜,確保內部政策及相關的管理方案均充分考慮 運營的整個生命週期。目前,本集團已制定《環 境管理制度匯編》、《廢棄物管理政策》、《水資源 管理政策》、《能源管理政策》及《環境、社會及管 治政策》等管理制度,明確有關排放物、能源使 用以及氣候變化等不同環境範疇的管理細則。同 時,本集團已建立《環境保護和社會責任管理標 準》、《環境監測管理標準》、《大氣污染物排放管 理標準》、《水污染物排放管理標準》及《固體廢棄 物管理標準》等多項環境標準,以規範環境管理 準則。為確保政策有效實行,各項目公司已成立 以總經理為首的環境工作小組,全面負責環境管 理工作,並設專責人員定期測量廢氣、廢水、固 廢以及噪聲等環境指標。有關本集團環境表現的 簡要討論列載於本年報第52頁至67頁及有關的環 境表現詳情將會在本年度稍後時間發表的年度可 持續發展報告中彙報。於回顧年度內,本集團繼 續深化ESHS管理體系,貫徹執行標準作業模式、 制定事故應急預案並對具體執行情況進行檢查, 針對發現的問題實現了有效的整改。

PRINCIPAL ACTIVITIES AND BUSINESS REVIEW (Continued)

Compliance with laws and regulations having a material impact on the Group

The Group acts in strict accordance with laws and regulations of the operating locations which may have a material impact on its operations, conducts its business with integrity and subject itself to the supervision of government, social groups and the public. To this end, the Group has formulated the "Regulations for the Administration of Legal Affairs" and developed a regime for the administration of legal affairs which is centrally administered by the Risk Management Department and consistently implemented by the subsidiaries.

With reference to laws and regulations relating to the environment and operations, the "Environmental Protection Law of the People's Republic of China" might have a material impact on the Group's business. Such law is aimed at protecting and improving the environmental, preventing pollution and other public hazards, safeguarding public health, advancing the building of ecological civilisation, and facilitating sustainable economic and social development. Competent environmental authorities could order enterprises which have committed violations of environmental regulations, such as exceeding benchmarks and total volumes for emission, to curb production, suspend production for rectification or close down the operation. The Group has instituted a number of internal policies and procedures and ensures prudent management through regular reviews, training and examination. In 2021, there were no cases of violation of such law.

On the corporate level, the Group complies with the requirements under the companies ordinances in the Cayman Islands, Hong Kong and the PRC, the Listing Rules and the SFO for, among other things, the disclosure of information and corporate governance, and the Group has adopted the Model Code as set out in Appendix 10 to the Listing Rules.

主要業務及業務回顧(續)

對本集團有重大影響的法律及法規的合規情 況

本集團嚴格遵守營運所在地區對營運可能造成重 大影響的法律法規,誠信經營,接受政府、社會 組織和公眾的監督。為此,本集團已制定《法律 事務管理規定》,建立由風險管理部統一管理, 各附屬公司統一執行的法律事務管理體系。

針對與環境及運營相關的法例和法規,《中華人 民共和國環境保護法》對本集團業務有可能造成 重大影響。該法律旨在保護和改善環境,防治污 染和其他公害,保障公眾健康,推進生態文明建 設,促進經濟社會可持續發展。環保主管部門可 以對超標超總量的環境違法行為採取限制生產、 停產整治和停業關閉措施。本集團備有多項內部 政策及程序,並藉定期檢討、培訓及審核,確保 謹慎管理。二零二一年內並無發生有關該法律的 違規個案。

於企業層面方面,本集團遵守開曼群島、香港及中國公司條例、《上市規則》及《證券及期貨條例》項下之規定,當中牽涉資料披露及企業管治,本集團亦已採納《上市規則》附錄十所載之標準守則。

PRINCIPAL ACTIVITIES AND BUSINESS REVIEW (Continued)

Compliance with laws and regulations having a material impact on the Group (Continued)

For the discussion on the Company's commitment to high standards of corporate governance and the Board's responsibility for compliance with statutory obligations, please refer to the Corporate Governance Report set out on pages 70 to 108 of this annual report.

RESULTS AND DIVIDENDS

The results of the Group for the year ended 31 December 2021 are set out in the consolidated statement of profit or loss and the consolidated statement of comprehensive income on pages 153 and 154 of this annual report respectively.

The Board has proposed the payment of a final dividend of HK4.0 cents (2020: HK7.0 cents) per ordinary share for the year ended 31 December 2021 payable on or around Friday, 10 June 2022 to the Shareholders whose names appear on the register of members of the Company on Wednesday, 25 May 2022. Together with the interim dividend of HK7.0 cents (2020: HK8.0 cents) per ordinary share paid in October 2021, the total distribution of dividend by the Company for the year of 2021 will be HK11.0 cents (2020: HK15.0 cents) per ordinary share. The dividend payout ratio in 2021 is 20.5%.

SUMMARY OF FINANCIAL INFORMATION

A financial summary of the Group for the last 5 financial years is set out on pages 287 and 288. This summary does not form part of the audited financial statements.

RESERVES

Details of movements in the reserves of the Company and the Group during the year are set out in note 39 to the financial statements and in the consolidated statement of changes in equity respectively.

主要業務及業務回顧(續)

對本集團有重大影響的法律及法規的合規情 況*(續)*

有關本公司堅持實行高水平企業管治及董事會遵守法定責任的職責之討論,請參閱載於本年報第70至108頁的企業管治報告。

業績及股息

本集團截至二零二一年十二月三十一日止年度之 業績分別列載於本年報第153頁及154頁之綜合損 益表及綜合全面收益表內。

董事會建議就截至二零二一年十二月三十一日止年度派發末期股息每股普通股4.0港仙(二零二零年:7.0港仙),股息將於二零二二年六月十日(星期五)或前後向於二零二二年五月二十五日(星期三)名列在本公司股東名冊之股東派付。連同於二零二一年十月已派付的中期股息每股普通股7.0港仙(二零二零年:8.0港仙),本公司二零二一年派付的每股普通股股息總額將為11.0港仙(二零二零年:15.0港仙)。二零二一年度股息支付比率為20.5%。

財務資料概要

本集團過去五個財政年度的財務概要列載於第287 及288頁。該概要並不構成經審核財務報表一部 分。

儲備

有關本公司及本集團年內儲備變動詳情分別列載 於財務報表附註39以及綜合權益變動表。

DISTRIBUTABLE RESERVES

As at 31 December 2021, the Company's reserves available for distribution amounted to approximately HK\$3,253,108,000. Details of distributable reserve of the Company are set out in note 39 to the financial statements.

CHARITABLE DONATIONS

The charitable donations made by the Group during the year amounted to approximately HK\$30,000.

BANK LOANS AND OTHER BORROWINGS

Particulars of bank loans and other borrowings of the Group as at 31 December 2021 are set out in note 25 to the financial statements.

MAJOR CUSTOMERS AND SUPPLIERS

The information in respect of the major customers and suppliers of the Group respectively during this financial year is as follows:

可供分派儲備

於二零二一年十二月三十一日,本公司可供分派 儲備為數約港幣3,253,108,000元。本公司之可供 分派儲備之詳情載於財務報表附許39。

慈善捐款

本集團年內作出為數約港幣30.000元之慈善捐款。

銀行貸款及其他借貸

於二零二一年十二月三十一日,本集團之銀行貸 款及其他借款詳情刊載於財務報表附註25。

主要客戶及供應商

本集團於本財政年度之主要客戶及供應商之資料 分別如下:

	Percentage of the Group's total 佔本集團總額之百分比	
	Turnover 營業額	Purchases 採購額
最大客戶	25%	
最大供應商	49%	2% 5%
	五大客戶合計	

None of the Directors or any of their close associates or any shareholders (which, to the best knowledge of the Directors, own more than 5% of the Company's share capital) had any beneficial interest in the Group's five largest customers and suppliers.

各董事或彼等之任何緊密聯繫人或任何股東(據 董事所盡悉持有本公司股本超過5%)並無於本集

SHARE CAPITAL

Details of movements in the Company's share capital during the year are set out in note 28 to the financial statements.

DEBENTURES

Except as detailed in note 26 to the financial statements, the Group has not issued any other debenture during the year.

團五大客戶及供應商中擁有任何實益權益。

股本

有關本公司年內股本變動的詳情列載於財務報表 附註28。

債券

除財務報表附註26所詳述外,本集團年內並無發 行任何其他債券。

EQUITY-LINKED AGREEMENTS

No equity-linked agreements were entered into during the year and subsisted at the end of the year.

PRE-EMPTIVE RIGHTS

There are no provisions for pre-emptive rights under the Articles of Association or the laws of the Cayman Islands which would oblige the Company to offer new shares on a pro rata basis to existing shareholders.

PURCHASE, REDEMPTION OR SALE OF LISTED SECURITIES OF THE COMPANY

During the year, neither the Company nor any of its subsidiaries has purchased, redeemed or sold any of the Company's listed securities.

DIRECTORS

The Directors during the year and up to the date of this report were:

WANG Tianyi** (Chairman)

QIAN Xiaodong* (Chief Executive Officer)

YANG Zhiqiang* (Vice President)

LO Kam Fan* (Chief Financial Officer)

GUO Ying**

SONG Jian**

CHOW Siu Lui***

Philip TSAO***

YAN Houmin***

- * Executive Director
- ** Non-executive Director
- *** Independent Non-executive Director

In accordance with Articles 108(a) and 108(b) of the Articles of Association, Mr. QIAN Xiaodong, Mr. LO Kam Fan and Mr. SONG Jian will retire from office as Directors by rotation and being eligible, offer themselves for re-election at the forthcoming AGM.

The Company has received annual confirmations of independence from Mr. CHOW Siu Lui, Mr. Philip TSAO and Prof. YAN Houmin, and as at the date of this report still considers them to be independent.

股票掛鈎協議

於年內並無訂立於年末仍然有效之股票掛鈎協議。

優先購買權

章程細則或開曼群島法例並無載列優先購買權條 文,規定本公司須按比例向現有股東提呈發售新 股份。

購買、贖回或出售本公司上市證券

年內,本公司或其任何附屬公司概無購買、贖回 或出售本公司之任何上市證券。

董事

年內及截至本報告日期之董事為:

王天義**(主席) 錢曉東*(行政總裁) 楊志強*(副總裁) 盧錦勳*(財務總監) 郭穎** 宋儉** 鄒小磊*** 曹為實*** 嚴厚民***

- * 執行董事
- ** 非執行董事
- *** 獨立非執行董事

根據章程細則第108(a)及108(b)條之規定,錢曉東 先生、盧錦勳先生及宋儉先生將於應屆股東周年 大會上輪席退任董事,且符合資格並願意膺選連 任。

本公司已獲得鄒小磊先生、曹為實先生及嚴厚民 教授之年度獨立身份確認書,於本報告日期仍視 彼等為獨立人士。

DIRECTORS' AND SENIOR MANAGEMENT'S BIOGRAPHICAL DETAILS

Biographical details of the Directors and the senior management of the Group are set out on pages 109 to 117 of this annual report.

CHANGES IN DIRECTORS' INFORMATION UNDER RULE 13.51B OF THE LISTING RULES

Pursuant to rule 13.51B of the Listing Rules, changes in information of Directors during the year are set out below:

- Mr. YANG Zhiqiang, the Executive Director, resigned as a non-executive director of Weigang Environmental Technology Holding Group Limited (a company listed on the Stock Exchange; stock code: 1845.HK) with effect from 11 March 2021.
- Mr. WANG Tianyi, the Chairman of the Board, resigned as the chief executive officer and the chairman of the disclosure committee of CEEGL with effect from 1 June 2021 and remained as the executive director and the chairman, the chairman of the nomination committee and a member of the remuneration committee of CEEGL.
- The title of Mr. QIAN Xiaodong, the chief executive officer of the Company, in CEEGL changed from the executive director and deputy general manager to the executive director and vice president.
- Mr. WANG Tianyi, the Chairman of the Board, resigned as a non-executive Director and the chairman of CEWL with effect from 5 October 2021.

董事及高級管理人員之履歷詳情

董事及本集團高級管理人員之履歷詳情列載於本 年報第109頁至第117頁。

根據《上市規則》第13.51B條之董事資料變更

根據《上市規則》第13.51B條,董事資料於年內之變動載列如下:

- 於二零二一年三月十一日,執行董事楊志 強先生辭任維港環保科技控股集團有限公 司(一間於聯交所上市的公司;股票代號: 1845.HK)之非執行董事。
- 一 於二零二一年六月一日,董事會主席王天 義先生辭任光大環境之總裁及披露委員會 主席但繼續擔任光大環境之執行董事兼主 席、提名委員會主席及薪酬委員會成員。
- 本公司行政總裁錢曉東先生於光大環境之 職稱由執行董事兼副總經理變更為執行董 事兼副總裁。
- 一 於二零二一年十月五日,董事會主席王天 義先生辭任光大水務之非執行董事兼董事 長。

CHANGES IN DIRECTORS' INFORMATION UNDER RULE 13.51B OF THE LISTING RULES (Continued)

 Mr. CHOW Siu Lui, the Independent Non-executive Director, resigned as an independent non-executive director of Fullshare Holdings Limited (a company listed on the Stock Exchange; stock code: 0607.HK) with effect from 30 December 2021.

Save as disclosed above, there is no other information required to be disclosed pursuant to rule 13.51B(1) of the Listing Rules.

DIRECTORS' SERVICE CONTRACTS

The term of service as a Director is subject to retirement by rotation and re-election in accordance with the provisions of the Articles of Association.

Each of the Non-executive Director and Independent Non-executive Director has entered into a letter of appointment with the Company for a term of 2 years and/or around 2 years.

Apart from the foregoing, no director proposed for re-election at the forthcoming AGM has a service contract with the Company which is not determinable by the Company within one year without payment of compensation, other than statutory compensation.

DIRECTORS' INTERESTS IN TRANSACTIONS, ARRANGEMENTS OR CONTRACTS

Save as disclosed under the sections "Connected Transactions", "Continuing Connected Transactions" below and Related Party Transactions as set out in note 34 to the financial statements, no transactions, arrangements or contracts of significance to which the Company or any of its subsidiaries was a party and in which a Director or any entities connected with the Director had a material interest, whether directly or indirectly, subsisted at the end of the year or at any time during the year.

根據《上市規則》第13.51B條之董事資料變更(續)

一 於二零二一年十二月三十日,獨立非執行董事鄒小磊先生辭任豐盛控股有限公司(一間於聯交所上市的公司;股票代號:0607.HK)之獨立非執行董事。

除上文所披露者外,概無其他資料須根據《上市規則》第13.51B(1)條予以披露。

董事之服務合約

董事之服務任期須按照章程細則條文規定輪席告 退及重選連任。

非執行董事及獨立非執行董事各自已與本公司訂立委任函,為期兩年及/或大約兩年。

除上文所述者,擬於應屆股東周年大會上建議重 選之董事並無與本公司訂有本公司不可於一年內 免付賠償(法定賠償除外)而終止的服務合約。

董事於交易、安排或合約之權益

除下文「關連交易」、「持續關連交易」部分及財務 報表附註34列載的與關聯人士之交易所披露者 外,於年末或本年度任何時間內,本公司或其任 何附屬公司概無訂立任何董事或與董事有關連之 實體於當中擁有直接或間接重大權益之重大交 易、安排或合約。 130

Report of the Directors 董事會報告

NO COMPETITION BETWEEN CEEGL AND THE COMPANY

In connection with the spin-off of the Group from CEEGL, the Company implements some corporate governance measures to confirm that the directors of both of CEEGL and the Company will be able to function and operate independently and effectively in the best interest of the respective companies. Details of the no competition between CEEGL and the Company are set out in the section headed "Relationship with our Controlling Shareholders" of the listing document issued by the Company dated 21 April 2017 ("Listing Document").

DIRECTORS' INTERESTS IN A COMPETING BUSINESS

During the year and up to the date of this report, Mr. WANG Tianyi and Mr. QIAN Xiaodong are also the executive directors of CEEGL. CEEGL is a listed intermediate holding company of the Company and is engaged in renewable energy business. CEEGL may be in competition with the Group. However, as stated in the section "No competition between CEEGL and the Company" above, the Board is independent of the board of CEEGL and none of the above Directors can control the Board, the Group is therefore capable of carrying on its businesses independently of, and at arm's length from the businesses of these entities. Furthermore, the Company implements various corporate governance measures to ensure the independence between CEEGL and the Company. Up to the date of this annual report, there is no change in the details previously disclosed in the Listing Document.

Save as disclosed above, none of the Directors are considered to have interests in a business which competes or is likely to compete, either directly or indirectly, with the businesses of the Group, as defined in the Listing Rules.

DIRECTORS' REMUNERATION

The Directors' emoluments are subject to the recommendations of the Remuneration Committee. The emoluments are determined with reference to directors' duties, responsibilities and performances and the results of the Group. No Director is involved in deciding his own remuneration.

光大環境與本公司不存在競爭

關於自光大環境分拆出本集團,本公司實施多項企業管治措施,確保光大環境及本公司之董事均能獨立有效地以符合各自公司之最佳利益之方式履行職能及運作。有關光大環境與本公司不存在競爭之詳情已列載於本公司所刊發日期為二零一七年四月二十一日之上市文件(「上市文件」)內「與控股股東的關係」一節。

董事於競爭業務之權益

於年內及直至本報告日期,王天義先生及錢曉東 先生兼任光大環境之執行董事。光大環境為本公司上市中介控股公司,其主要從事再生能源 務。光大環境或與本集團存有競爭,然而,如上 文「光大環境與本公司不存在競爭」一節所述,董 事會獨立於光大環境董事會,而上述董事會所述。 制董事會,因此本集團有能力獨立於該等實體之 業務,並按公平基準經營其業務。此外,本公司 實施多項企業管治措施,確保光大環境與本公司 間之獨立性。直至本年報日期,早前於上市文件 披露的內容並無變動。

除上文披露者外,概無董事被視為在與本集團業 務直接或間接構成或可能構成競爭的業務中擁有 權益(定義見《上市規則》)。

幡篠串董

董事酬金視乎薪酬委員會之推薦建議而定。薪酬 委員會參考董事之職務、職責及表現以及本集團 之業績釐定酬金。概無董事參與釐定彼之薪酬。

INTERESTS AND SHORT POSITIONS OF THE DIRECTORS AND CHIEF EXECUTIVE IN SHARES, UNDERLYING SHARES AND DEBENTURES

The Directors and the chief executive of the Company who held office as at 31 December 2021 and their respective close associates had the following interests and short positions in the shares, underlying shares and debentures of the Company, its holding company, subsidiaries or other associated corporations (within the meaning of Part XV of the SFO) at that date as recorded in the register of directors' and chief executive's interests and short positions required to be kept under Section 352 of the SFO or as otherwise notified to the Company and Stock Exchange pursuant to the Model Code were as follows:

董事及主要行政人員持有之股份、相 關股份及債券權益及淡倉

根據《證券及期貨條例》第352條規定須予置存之董事及本公司主要行政人員權益及淡倉登記冊所載記錄顯示,於二零二一年十二月三十一日在任之董事及本公司之主要行政人員及彼等各自之緊密聯繫人於該日在本公司、其控股公司、附屬公司或其他相聯法團(定義見《證券及期貨條例》第XV部)之股份、相關股份及債券中所擁有之權益及淡倉或根據標準守則須知會本公司及聯交所之權益及淡倉載列如下:

Long position in shares of the Company

於本公司股份之好倉

Name of Director	董事姓名	Capacity 身份	Nature of interest 權益性質	Number of shares held (shares) 所持股份數目 (股)	Approximate percentage of total issued shares (note (iii)) 佔已發行股份總數之概約百分比 (附註(iii))
QIAN Xiaodong	錢曉東	Beneficial owner 實益擁有人	Personal 個人	242,000	0.0117%
LO Kam Fan	盧錦勳	Interests held jointly with another person/Interest of spouse 與另一人共同持有之權益/配偶之權益	Family interest (note (i)) 家族權益(附註(i))	200,000	0.0096%
SONG Jian	宋儉	Interest of spouse 配偶之權益	Family interest (note (ii)) 家族權益(附註(ii))	3,000	0.0001%

Notes:

- (i) Mr. LO Kam Fan beneficially owns 150,000 shares of the Company together with his spouse and is deemed to be interested in 50,000 shares of the Company through his spouse.
- (ii) All those shares are beneficially owned by Mr. SONG Jian's spouse.
- (iii) As at 31 December 2021, the number of shares of the Company in issue was 2,066,078,000 shares.

附註:

- (ii) 所有該等股份由宋儉先生之配偶實益擁有。
- (iii) 於二零二一年十二月三十一日,本公司已發行股份數目為2,066,078,000股。

INTERESTS AND SHORT POSITIONS OF THE DIRECTORS AND CHIEF EXECUTIVE IN SHARES, UNDERLYING SHARES AND DEBENTURES (Continued)

董事及主要行政人員持有之股份、相關股份及債券權益及淡倉*(續)*

Long position in shares of CEEGL, a listed intermediate holding company of the Company

於本公司上市中介控股公司光大環境股份之 好倉

Name of Director	董事姓名	Capacity 身份	Nature of interest 權益性質	Number of shares held (shares) 所持股份數目 (股)	Approximate percentage of total issued shares (note(vi)) 佔已發行股份總數之概約百分比 (附註(vi))
LO Kam Fan	盧錦勳	Interests held jointly with another person/Interest of spouse 與另一人共同持有之權益/配偶之權益		6,041	0.0001%
SONG Jian	宋儉	Interest of spouse 配偶之權益	Family interest (note (v)) 家族權益(附註(v))	7,851	0.0001%

Notes:

- iv) Mr. LO Kam Fan beneficially owns 281 shares of CEEGL together with his spouse and is deemed to be interested in 5,760 shares of CEEGL through his spouse.
- (v) All those shares are beneficially owned by Mr. SONG Jian's spouse.
- (vi) As at 31 December 2021, the number of shares of CEEGL in issue was 6,142,975,292 shares.

附註:

- (iv) 盧錦勳先生與其配偶共同實益擁有光大環境281 股股份及透過其配偶被視作擁有光大環境5,760 股股份之權益。
- (v) 所有該等股份由宋儉先生之配偶實益擁有。
- (vi) 於二零二一年十二月三十一日,光大環境已發行 股份數目為6,142,975,292股。

INTERESTS AND SHORT POSITIONS OF THE DIRECTORS AND CHIEF EXECUTIVE IN SHARES, UNDERLYING SHARES AND DEBENTURES (Continued)

Save as disclosed above, as at 31 December 2021, none of the Directors or chief executive of the Company had any interests or short positions in the shares, underlying shares or debentures of the Company or any of its associated corporation (within the meaning of Part XV of the SFO) as recorded in the register required to be kept under Section 352 of the SFO or which are required to be notified to the Company and the Stock Exchange pursuant to the Model Code.

DIRECTORS' RIGHTS TO ACQUIRE SHARES OR DEBENTURES

At no time during the year was the Company or any of its subsidiaries, holding companies or fellow subsidiaries, a party to any arrangements to enable the Directors to acquire benefits by means of the acquisition of shares in, or debentures of, the Company or any other body corporate.

INTERESTS OF SHAREHOLDERS DISCLOSEABLE UNDER THE SFO

As at 31 December 2021, the following persons (other than a Director or the chief executive of the Company) had an interest or short position in the shares and underlying shares of the Company as recorded in the register required to be kept under Section 336 of the SFO or as otherwise notified to the Company and the Stock Exchange:

董事及主要行政人員持有之股份、相關股份及債券權益及淡倉(續)

除上文所披露者外,於二零二一年十二月三十一日,概無董事或本公司主要行政人員擁有記錄於根據《證券及期貨條例》第352條規定須置存之登記冊內或根據標準守則須知會本公司及聯交所之本公司或其任何相聯法團(按《證券及期貨條例》第XV部所界定者)之任何股份、相關股份或債券的權益或淡倉。

董事購買股份或債券之權利

於年內任何時間,本公司或其任何附屬公司、控 股公司或同系附屬公司概無參與任何安排,致使 董事可藉購買本公司或任何其他法人團體之股份 或債券而獲利。

根據《證券及期貨條例》須予披露之股東權益

於二零二一年十二月三十一日,下列人士(除董事或本公司主要行政人員外)於本公司之股份及相關股份中擁有記錄於根據《證券及期貨條例》第336條規定須置存之登記冊內或另行知會本公司及聯交所之權益及淡倉:

INTERESTS OF SHAREHOLDERS DISCLOSEABLE UNDER THE SFO (Continued)

Long position in shares of the Company

根據《證券及期貨條例》須予披露之股 東權益(續)

本公司股份之好倉

Name of substantial shareholder	主要股東名稱	Capacity 身份	Nature of interest 權益性質	Long position in ordinary shares held and approximate percentage of total issued shares (note (5)) 所持普通股之好倉及 佔已發行股份總數之 概約百分比 (附註(5))
China Everbright Green Holdings Limited ("CE Green Holdings") (note (1))	中國光大綠色控股有限公司 (「光大綠色控股」)(附註(1))	Beneficial owner 實益擁有人	_	1,440,000,000 69.70%
CEEGL (note (1))	光大環境(附註(1))	Interest of controlled corporation 受控制公司的權益	Corporate interest 公司權益	1,440,000,000 69.70%
China Everbright Holdings Company Limited ("CE Hong Kong") (note (2))	中國光大集團有限公司 (「光大香港」)(附註(2))	Interest of controlled corporation 受控制公司的權益	Corporate interest 公司權益	1,462,912,986 70.81%
Datten Investments Limited ("Datten") (note (2))	Datten Investments Limited (「Datten」)(附註(2))	Interest of controlled corporation 受控制公司的權益	Corporate interest 公司權益	1,461,706,369 70.75%
Guildford Limited ("Guildford") (note (2))	Guildford Limited (「Guildford」) (附註(2))	Interest of controlled corporation 受控制公司的權益	Corporate interest 公司權益	1,461,706,369 70.75%
China Everbright Group (note (2))	中國光大集團(附註(2))	Interest of controlled corporation 受控制公司的權益	Corporate interest 公司權益	1,462,912,986 70.81%
Central Huijin Investment Ltd. ("Huijin")	中央匯金投資有限責任公司 (「匯金」)	Interest of controlled corporation 受控制公司的權益	Corporate interest 公司權益	1,462,912,986 (note (3)) (附註(3)) 70.81%
				100,550,000 (note (4))(附註(4)) 4.87%

INTERESTS OF SHAREHOLDERS DISCLOSEABLE UNDER THE SFO (Continued)

Long position in shares of the Company (Continued)

Notes:

- (1) CE Green Holdings is a wholly-owned subsidiary of CEEGL, which is in turn controlled 43.01% by CE Hong Kong, through its direct and indirect wholly-owned subsidiaries. Accordingly, CEEGL and CE Hong Kong are deemed to be interested in the 1,440,000,000 shares held by CE Green Holdings.
- (2) China Everbright Group holds 100% of the issued shares of CE Hong Kong. CE Hong Kong holds (1) 100% of the issued shares of Datten which in turn holds 55% of the issued shares of Guildford; (2) 100% of the issued shares of Everbright Investment & Management Limited ("EIM"); and (3) 45% of the issued shares of Guildford, respectively. Out of the 1,462,912,986 shares, 1,440,000,000 shares are held by CE Green Holdings and 21,706,369 shares are held by Guildford. The remaining 1,206,617 shares are held by EIM. Accordingly, China Everbright Group and CE Hong Kong are deemed to be interested in those shares held by CE Green Holdings, Guildford and EIM respectively.
- (3) Huijin is indirectly wholly-owned by the State Council of the PRC and holds 63.16% equity interests of China Everbright Group. It is deemed to be interested in the 1,462,912,986 shares indirectly held by China Everbright Group.
- (4) Huijin is also deemed to be interested in 100,550,000 shares held by its associated companies and a non-wholly owned subsidiary.
- (5) As at 31 December 2021, the number of shares of the Company in issue was 2,066,078,000 shares.

Apart from the foregoing, as at 31 December 2021, the Company had not been notified of any other interests by prescribed notices which were required to be recorded in the register kept under section 336 of the SFO.

MANAGEMENT CONTRACTS

No contracts concerning the management and administration of the whole or any substantial part of the business of the Company were entered into or existed during the year.

根據《證券及期貨條例》須予披露之股東權益(續)

本公司股份之好倉(續)

附註:

- (1) 光大綠色控股為光大環境的全資附屬公司,而光 大環境由光大香港透過其直接及間接全資附屬公司控制43.01%。因此,光大環境及光大香港被 視為於光大綠色控股持有的1,440,000,000股股份中擁有權益。
- (2) 中國光大集團持有光大香港100%已發行股份。 光大香港分別持有(1) Datten 100%已發行股份, 而Datten則持有Guildford 55%已發行股份;(2)光 大投資管理有限公司(「光大投資管理」)100%已 發行股份;及(3) Guildford 45%已發行股份。在 1,462,912,986股股份中,有1,440,000,000股股份由光大綠色控股持有及21,706,369股股份由 Guildford持有。其餘1,206,617股股份則由光大 投資管理持有。故此,中國光大集團及光大香港 均被視為分別在光大綠色控股、Guildford及光大 投資管理所持有之股份中擁有權益。
- (3) 匯金由中國國務院間接全資擁有,並持有中國光大集團63.16%股權。其被視為於中國光大集團 所間接持有之1,462,912,986股股份中擁有權益。
- (4) 匯金亦被視為透過其聯繫公司及非全資附屬公司於100,550,000股股份中擁有權益。
- (5) 於二零二一年十二月三十一日,本公司已發行股份數目為2,066,078,000股。

除上述者外,於二零二一年十二月三十一日,本公司並無接獲訂明的通知,表示有任何其他權益已記錄於依照《證券及期貨條例》第336條須存置之登記冊內。

管理合約

於年內,概無訂立或於年內仍存在有關本公司全部或任何重大部分業務之管理及行政的合約。

PFRMITTED INDEMNITY PROVISIONS

Pursuant to the Articles of Association, every Director shall be entitled to be indemnified out of the assets of the Company against all losses or liabilities which he/she may sustain or incur in or about the execution of the duties of his/her office or otherwise in relation thereto. There is appropriate directors' and officers' liability insurance coverage for the Directors and officers of the Group.

MATERIAL RELATED PARTY TRANSACTIONS

Material related party transactions entered into by the Group during the year are set out in note 34 to the financial statements include transactions that constituted continuing connected transactions of the Group as defined in the Listing Rules, the Company has complied with the disclosure requirements under Chapter 14A of the Listing Rules during the year.

CONNECTED TRANSACTIONS

Underwriting service

On 28 January 2021, Everbright Greentech Management (Shenzhen) Company Limited* ("Everbright Greentech Management Shenzhen"), an indirect wholly-owned subsidiary of the Company, entered into an underwriting agreement ("Underwriting Agreement") with Everbright Securities Company Limited ("Everbright Securities"), an associate of China Everbright Group, pursuant to which Everbright Greentech Management Shenzhen engaged Everbright Securities as the lead underwriter and bookrunner in respect of the ABN issue.

During the year ended 31 December 2021, the amount payable to Everbright Securities under the Underwriting Agreement amounted to approximately HK\$2,406,000. The amount did not exceed HK\$8,640,000 which is the maximum aggregate amount of underwriting fee payable to Everbright Securities for the ABN issue.

As one or more of the applicable percentage ratios calculated in accordance with the Listing Rules in respect of other underwriting agreement entered with Everbright Securities and the Underwriting Agreement (on an aggregated basis) is more than 0.1% but all of them are less than 5%, the entering into of the Underwriting Agreement is subject to the reporting and announcement requirements, but exempted from the circular and independent shareholders' approval requirement under Chapter 14A of the Listing Rules.

獲准許彌償條款

根據章程細則規定,每名董事均有權以本公司資 產彌償因彼執行職務或進行與此有關之其他事宜 所蒙受或產生之所有虧損或負債。本公司已就本 集團之董事及高級職員投購合適之董事及高級職 員責任保險。

重大關聯人士交易

本集團於年內進行的重大關聯人士交易載於財務報表附註34,當中包括構成本集團持續關連交易(定義見《上市規則》)的交易,本公司於年內已遵守《上市規則》第14A章項下的披露規定。

關連交易

承銷服務

於二零二一年一月二十八日,本公司的間接全資附屬公司光大綠色環保管理(深圳)有限公司(「光大綠色環保管理深圳」)與中國光大集團之聯繫人光大證券股份有限公司(「光大證券」)訂立承銷協議(「承銷協議」),據此,光大綠色環保管理深圳委聘光大證券為資產支持票據發行的主承銷商及賬簿管理人。

於截至二零二一年十二月三十一日止年度,根據 承銷協議應付光大證券之金額約為港幣2,406,000 元。有關金額並無超出就資產支持票據發行應向 光大證券支付的最高承銷費總額港幣8,640,000 元。

由於與光大證券訂立其他承銷協議及承銷協議(按合併基準)根據《上市規則》計算的一項或多項適用的百分比率高於0.1%但均低於5%,訂立承銷協議須遵守《上市規則》第14A章項下申報及公告的規定,惟獲豁免遵守通函及獨立股東批准規定。

CONNECTED TRANSACTIONS (Continued)

Underwriting Service (Continued)

China Everbright Group is a controlling shareholder of CEEGL, the controlling shareholder of the Company. Therefore, each of China Everbright Group and its associates, including Everbright Securities, is a connected person of the Company under Chapter 14A of the Listing Rules.

Accordingly, the transaction contemplated under the Underwriting Agreement constitute connected transaction of the Company under Chapter 14A of the Listing Rules.

Details of the Underwriting Agreement were set out in the Company's announcement dated 28 January 2021.

CONTINUING CONNECTED TRANSACTIONS

Deposit and loan services

On 6 December 2019, the Company entered into a new deposit services master agreement and a new loan services master agreement (collectively, the "New Services Master Agreements") with China Everbright Group. Pursuant to the New Services Master Agreements, China Everbright Group will, through its associate, China Everbright Bank Company Limited ("CE Bank"), provide deposit and loan services to the Group for a term of 3 years from 1 January 2020 to 31 December 2022.

(a) Pursuant to the new deposit services master agreement, China Everbright Group shall procure CE Bank to provide deposit services to the Group (including current and fixed term deposit) in accordance with rules and regulations prescribed by the People's Bank of China ("PBOC") and/or other relevant rules and regulations within or outside the PRC. The deposit services to be provided by CE Bank shall be on normal commercial terms and no less favourable than the terms available to the Group from independent third parties.

During the year ended 31 December 2021, the maximum daily closing balance of the Group's deposits (including interests accrued thereon) placed in CE Bank amounted to approximately HK\$366,866,000. This amount did not exceed the annual cap of HK\$400,000,000 for the year ended 31 December 2021.

關連交易(續)

承銷服務(續)

中國光大集團為本公司控股股東光大環境之控股股東。因此,根據《上市規則》第14A章,中國光大集團及其聯繫人(包括光大證券),各自為本公司之關連人士。

故此,根據《上市規則》第14A章,承銷協議擬進行之交易構成本公司之關連交易。

承銷協議的詳情載於本公司日期為二零二一年一 月二十八日之公告內。

持續關連交易

存款及貸款服務

於二零一九年十二月六日,本公司與中國光大集團訂立新存款服務總協議及新貸款服務總協議(統稱「新服務總協議」)。根據新服務總協議,中國光大集團將透過其聯繫人中國光大銀行股份有限公司(「光大銀行」)向本集團提供存款及貸款服務,自二零二零年一月一日起至二零二二年十二月三十一日止,為期三年。

(a) 根據新存款服務總協議,中國光大集團將促使光大銀行根據中國人民銀行(「中國人民銀行」)訂定之規則及規例及/或中國境內或境外其他相關規則及規例,向本集團提供存款服務(包括活期及定期存款)。光大銀行將提供之存款服務乃按一般商業條款提供,有關條款不遜於本集團自獨立第三方獲得之條款。

於截至二零二一年十二月三十一日止年度,本集團存放於光大銀行之最高每日存款結餘(包括其應計利息)為約港幣366,866,000元。此金額並無超出截至二零二一年十二月三十一日止年度之年度限額港幣400,000,000元。

CONTINUING CONNECTED TRANSACTIONS (Continued)

Deposit and Ioan services (Continued)

The new loan services master agreement shall be on a non-exclusive basis and the Company is at liberty to obtain loan services from other third parties. Pursuant to the new loan services master agreement, China Everbright Group shall procure CE Bank to provide loans to the Group (including revolving credit facility and fixed term loan) in accordance with rules and regulations prescribed by the PBOC and/or other relevant rules and regulations within or outside the PRC. The loans services to be provided by CE Bank shall be on normal commercial terms and no less favourable than the terms available to the Group from independent third parties.

Since CE Bank and the Group have a long-term relationship of cooperation, CE Bank has a better understanding of the operations and development of the Group and is in a better position to serve the financial arrangements of the Group. It is also expected that it will be cost-efficient, expedient and beneficial for the Group to receive deposit and loan services from CE Bank. In addition, CE Bank is regulated by China Banking and Insurance Regulatory Commission and is subject to the rules and requirements of such regulatory authority, thus reducing risks to the Group in receiving financial services from CE Bank.

During the year ended 31 December 2021, the maximum daily closing balance of the Group's loans (excluding loans which do not require security over the assets of the Group) provided by CE Bank amounted to approximately HK\$245,567,000. This amount did not exceed the annual cap of HK\$400,000,000 for the year ended 31 December 2021.

持續關連交易(續)

存款及貸款服務(續)

(b) 新貸款服務總協議乃按非獨家基準訂立, 本公司可自由從其他第三方獲得貸款服務。 根據新貸款服務總協議,中國光大集團將 促使光大銀行根據中國人民銀行訂定之規 則及規例及/或中國境內或境外其他相關 規則及規例,向本集團提供貸款(包括循環 信貸融資及定期貸款)。光大銀行將提供之 貸款服務乃按一般商業條款提供,有關條 款不遜於本集團自獨立第三方獲得之條款。

> 由於光大銀行及本集團已建立長期合作關係,光大銀行對本集團的運營及發展有更透徹的瞭解,更能配合本集團的財務安排, 且預期本集團自光大銀行取得存款及貸款 服務,乃具成本效益、方便且有利。此外, 光大銀行受中國銀行保險監督管理委員會 規管,須遵守此監管機構的規則及規定, 因而減低本集團自光大銀行取得金融服務 的風險。

> 於截至二零二一年十二月三十一日止年度, 光大銀行提供予本集團之貸款(不包括毋須 本集團資產作抵押之貸款)之最高每日結餘 為約港幣245,567,000元。此金額並無超出 截至二零二一年十二月三十一日止年度之 年度限額港幣400,000,000元。

CONTINUING CONNECTED TRANSACTIONS (Continued)

Purchases of equipment

On 6 December 2019, Everbright Greentech Management Shenzhen entered into a new equipment purchase master agreement with Everbright Environmental Technology Equipment (Changzhou) Company Limited* ("EB Environmental Changzhou"), an indirect wholly-owned subsidiary of CEEGL, in respect of the purchase of the equipment and related services from EB Environmental Changzhou for a term of 3 years from 1 January 2020 to 31 December 2022.

The new equipment purchase master agreement enables the Group to procure the equipment and related services from EB Environmental Changzhou which has been a technologically competent and reliable supplier of the Company.

During the year ended 31 December 2021, the amounts payable to EB Environmental Changzhou under the new equipment purchase master agreement amounted to approximately RMB21,645,000. The amount did not exceed the annual cap of RMB124,000,000 for the year ended 31 December 2021.

Purchases of steam

On 6 December 2019, Everbright Biomass Energy (Suqian) Limited ("Everbright Biomass Energy Suqian"), an indirect wholly-owned subsidiary of the Company, entered into a steam purchase master agreement with EB Environmental Energy (Suqian) Company Limited* ("EB Environmental Energy Suqian"), an indirect wholly-owned subsidiary of CEEGL, in respect of the purchase of steam from EB Environmental Energy Suqian for a term of 3 years from 1 January 2020 to 31 December 2022.

Everbright Biomass Energy Suqian is a supplier of steam in Suqian, Jiangsu, the PRC. Everbright Biomass Energy Suqian entered into the steam purchase master agreement with EB Environmental Energy Suqian in order to ensure that in the event of excess demand, Everbright Biomass Energy Suqian can operate without interruption and maintain supply of steam to its customers.

持續關連交易(續)

購買設備

於二零一九年十二月六日,光大綠色環保管理深 圳與光大環境間接全資附屬公司光大環保技術裝 備(常州)有限公司(「光大環保常州」)就向光大環 保常州購買裝備及相關服務訂立新設備採購總協 議,自二零二零年一月一日起至二零二二年十二 月三十一日止,為期三年。

新設備採購總協議使本集團能夠向光大環保常州 (其一直為本公司技術先進及可靠的供應商)取得 裝備及相關服務。

於截至二零二一年十二月三十一日止年度,根據新設備採購總協議應付光大環保常州之金額約為人民幣21,645,000元。有關金額並無超出截至二零二一年十二月三十一日止年度之年度限額人民幣124,000,000元。

購買蒸汽

於二零一九年十二月六日,本公司間接全資附屬公司光大生物能源(宿遷)有限公司(「光大生物能源宿遷」)與光大環境的間接全資附屬公司光大環保能源(宿遷)有限公司(「光大環保能源宿遷」)就向光大環保能源宿遷購買蒸汽訂立蒸汽採購總協議,自二零二零年一月一日起至二零二二年十二月三十一日止,為期三年。

光大生物能源宿遷為中國江蘇省宿遷市的蒸汽供 應商。光大生物能源宿遷與光大環保能源宿遷訂 立蒸汽採購總協議,以確保光大生物能源宿遷的 運營在出現額外需求時不會中斷,並能維持向客 戶供應蒸汽。

CONTINUING CONNECTED TRANSACTIONS (Continued)

Purchases of steam (Continued)

During the year ended 31 December 2021, the amounts payable to EB Environmental Energy Suqian under the steam purchase master agreement amounted to approximately RMB49,778,000. The amount did not exceed the annual cap of RMB60,000,000 for the year ended 31 December 2021.

Employee healthcare protection services

On 22 December 2021, Everbright Greentech Management Shenzhen entered into an employee healthcare protection services agreement with Sun Life Everbright Life Insurance Co., Ltd. ("Sun Life Everbright"), an associate of China Everbright Group. Pursuant to the employee healthcare protection services agreement, Sun Life Everbright will provide employee healthcare protection services for the years 2021 and 2022 to Everbright Greentech Management Shenzhen.

The Company values the health and safety of employees. Apart from participating in social insurance programs as required, the Company also takes part in the medical insurance and healthcare protection scheme, to further improve the sense of belonging of the employees and to refine the medical and healthcare protection system.

During the year ended 31 December 2021, the amounts payable to Sun Life Everbright under the employee healthcare protection services agreement amounted to approximately RMB14,863,000. The amount did not exceed the annual cap of RMB15,660,000 for the year ended 31 December 2021.

持續關連交易(續)

購買蒸汽(續)

於截至二零二一年十二月三十一日止年度,根據蒸汽採購總協議應付光大環保能源宿遷之金額約為人民幣49,778,000元。有關金額並無超出截至二零二一年十二月三十一日止年度之年度限額人民幣60,000,000元。

僱員健康保障服務

於二零二一年十二月二十二日,光大綠色環保管理深圳與中國光大集團之聯繫人光大永明人壽保險有限公司(「光大永明」)訂立僱員健康保障服務協議。根據僱員健康保障服務協議,光大永明將向光大綠色環保管理深圳提供二零二一年度及二零二二年度僱員健康保障服務。

本公司一向重視員工的健康安全。除了按規定參 與社會保險計劃外,本公司亦參與醫療保險和健 康保障計劃,以進一步提高員工的歸屬感,完善 醫療健康保障體系。

於截至二零二一年十二月三十一日止年度,根據僱員健康保障服務協議應付光大永明之金額約為人民幣14,863,000元。有關金額並無超出截至二零二一年十二月三十一日止年度之年度限額人民幣15,660,000元。

CONTINUING CONNECTED TRANSACTIONS (Continued)

China Everbright Group is a controlling shareholder of CEEGL, the controlling shareholder of the Company. Therefore, each of China Everbright Group and its associates, including CE Bank and Sun Life Everbright, and CEEGL and its associates is a connected person of the Company under Chapter 14A of the Listing Rules. In particular, EB Environmental Changzhou and EB Environmental Energy Sugian are indirect wholly-owned subsidiaries of CEEGL. Therefore, each of EB Environmental Changzhou and EB Environmental Energy Sugian is also a connected person of the Company under Chapter 14A of the Listing Rules. Accordingly, the transactions contemplated under each of the New Services Master Agreements, the new equipment purchase master agreement, the steam purchase master agreement and the employee healthcare protection services agreement constitute continuing connected transactions of the Company under Chapter 14A of the Listing Rules.

Details of the New Services Master Agreements, the new equipment purchase master agreement and the steam purchase master agreement were set out in the Company's announcement dated 6 December 2019. The details of the employee healthcare protection services agreement were set out in the Company's announcement dated 22 December 2021.

持續關連交易(續)

中國光大集團為本公司控股股東光大環境之控股股東。因此,根據《上市規則》第14A章,中國光大集團及其聯繫人(包括光大銀行及光大永明),以及光大環境及其聯繫人各自為本公司之關連人士。具體而言,光大環保常州及光大環保能源宿遷為光大環境之間接全資附屬公司。因此,根據《上市規則》第14A章,光大環保常州及光大環保能源宿遷亦各自為本公司之關連人士。故此,根據《上市規則》第14A章,新服務總協議、新設備採購總協議、蒸汽採購總協議及僱員健康保障服務協議各自項下擬進行之交易構成本公司之持續關連交易。

新服務總協議、新設備採購總協議及蒸汽採購總協議的詳情載於本公司日期為二零一九年十二月 六日之公告內。僱員健康保障服務協議的詳情載 於本公司日期為二零二一年十二月二十二日之公 告內。

CONTINUING CONNECTED TRANSACTIONS (Continued)

The Independent Non-executive Directors have reviewed these continuing connected transactions in respect of deposit and loan services, purchase of equipment, purchase of steam and employee healthcare protection services (collectively, the "2021 Continuing Connected Transactions") and confirmed that 2021 Continuing Connected Transactions were:

- entered into in the ordinary and usual course of business of the Group;
- conducted either on normal commercial terms or, if there are not sufficient comparable transactions to judge whether they are on normal commercial terms, on terms no less favourable to the Group than terms available to or from independent third parties; and
- in accordance with the relevant agreements governing them on terms that are fair and reasonable and in the interests of the Shareholders as a whole.

Ernst & Young, the Company's auditor, was engaged to report on the Group's 2021 Continuing Connected Transactions in accordance with Hong Kong Standard on Assurance Engagements 3000 "Assurance Engagements Other than Audits or Reviews of Historical Financial Information" and with reference to Practice Note 740 (Revised) "Auditor's Letter on Continuing Connected Transactions under the Hong Kong Listing Rules" issued by the Hong Kong Institute of Certified Public Accountants. Ernst & Young has issued an unmodified letter containing the findings and conclusions in respect of the 2021 Continuing Connected Transactions disclosed above by the Group in accordance with rule 14A.56 of the Listing Rules. A copy of the auditor's letter has been provided by the Company to the Stock Exchange.

The Directors confirm that the Company has complied with the requirements of Chapter 14A of the Listing Rules in respect of the 2021 Continuing Connected Transactions.

Save as disclosed above, the Group did not have any connected transactions which were subject to the reporting requirements under Chapter 14A of the Listing Rules during the year.

持續關連交易(續)

獨立非執行董事已審閱有關存款及貸款服務、購買設備、購買蒸汽及僱員健康保障服務之持續關連交易(統稱「二零二一年持續關連交易」),並確認二零二一年持續關連交易乃:

- 於本集團一般及日常業務過程中訂立;
- 按一般商業條款進行或倘無足夠可資比較 交易判斷其是否按一般商業條款進行,則 按就本集團而言不遜於向或獲獨立第三方 提供之條款;及
- 根據規管該等交易之相關協議訂立,其條 款屬公平合理且符合股東之整體利益。

本公司核數師安永會計師事務所已獲委聘根據香港會計師公會頒佈之香港核證委聘準則第3000號「審核或審閱過往財務資料以外之核證委聘」,並經參考實務説明第740號(經修訂)「香港上市規則規定關於持續關連交易之核數師函件」,就本集團之二零二一年持續關連交易作出彙報。安永會計師事務所已根據《上市規則》第14A.56條,就本集團於上文所披露之二零二一年持續關連交易發出無保留意見函件,當中載列其發現及結論。本公司已向聯交所提供核數師函件文本。

董事確認本公司已就其二零二一年持續關連交易 遵守《上市規則》第14A章之規定。

除上文披露者外,於本年度內,本集團並無任何關連交易須根據《上市規則》第14A章之規定作出申報。

Report of the Directors 董事會報告

RETIREMENT SCHEME

The Company operates a Mandatory Provident Fund Scheme (the "MPF Scheme") under the Hong Kong Mandatory Provident Fund Schemes Ordinance for employees employed under the jurisdiction of the Hong Kong Employment Ordinance and not previously covered by the ORSO Scheme. The MPF Scheme is a defined contribution retirement scheme administered by independent trustees. Under the Group's MPF Scheme, the employer and its employees are each required to make contributions to the scheme at 10% and 5% of the employees' relevant income, respectively.

The employees of the subsidiaries in the PRC are members of the retirement schemes operated by the local authorities. The subsidiaries are required to contribute a certain percentage of their payroll to these schemes to fund the benefits. The only obligation of the Group with respect to these schemes is the required contributions under the schemes. The Group's total contributions to these schemes charged to the consolidated statement of profit or loss during the year ended 31 December 2021 amounted to HK\$66,514,000.

CORPORATE GOVERNANCE

Principal corporate governance practices adopted by the Company are set out in the "Corporate Governance Report" contained in this annual report.

SUFFICIENCY OF PUBLIC FLOAT

Based on information that is publicly available to the Company and within the knowledge of the directors, the Board confirms that the Company has maintained a sufficient public float as required by the Listing Rules during the year under review.

退休計劃

本公司根據香港強制性公積金計劃條例為受香港 僱傭條例管轄且原先未包括在職業退休計劃條例 計劃內之僱員提供強制性公積金計劃(「強積金計 劃」)。強積金計劃為由獨立信託人管理之定額供 款退休計劃。根據本集團的強積金計劃,僱主及 其僱員各自須向計劃供款,供款額分別為僱員有 關收入之10%及5%。

中國附屬公司之僱員均為當地政府運作之退休計劃成員。該等附屬公司須按員工薪金之若干百分比向此等計劃作出供款,為有關福利提供資金。就此等計劃而言,本集團之唯一責任為根據此等計劃作出所需供款。本集團於截至二零二一年十二月三十一日止年度向此等計劃所作之總供款額為港幣66,514,000元,並已計入綜合損益表內。

企業管治

本公司採納的主要企業管治常規刊載於本年報「企業管治報告」。

足夠的公眾持股量

基於本公司取得之公開資料,以及就董事所知, 董事會確認,於回顧年度內,本公司一直維持《上 市規則》所規定之足夠公眾持股量。 Report of the Directors 董事會報告

AUDITOR

KPMG retired as the auditor of the Company upon the expiration of its term of office with effect from the conclusion of the annual general meeting of the Company held on 19 May 2020.

Ernst & Young was appointed as auditor of the Company following the retirement of KPMG. The consolidated financial statements of the Group have been audited by Ernst & Young, who will retire and, being eligible, will offer themselves for re-appointment at the forthcoming AGM of the Company.

畢馬威會計師事務所於其任期屆滿後退任本公司 核數師,自本公司於二零二零年五月十九日舉行 之股東周年大會結束起生效。

於畢馬威會計師事務所退任後,安永會計師事務 所已獲委任為本公司核數師。本集團的綜合財務 報表已獲安永會計師事務所審核,安永會計師事 務所將於本公司應屆股東周年大會上退任,並符 合資格且願意續聘。

By order of the Board

China Everbright Greentech Limited WANG Tianyi

Chairman Hong Kong, 8 March 2022 承董事會命

核數師

中國光大綠色環保有限公司 王天義

主席

香港,二零二二年三月八日



Ernst & Young 27/F, One Taikoo Place 979 King's Road, Quarry Bay, Hong Kong 安永會計師事務所 香港鰂魚涌 英皇道979號 太古坊一座27樓

Tel 電話: +852 2846 9888 Fax 傳真: +852 2868 4432

ey.com

TO THE SHAREHOLDERS OF CHINA EVERBRIGHT GREENTECH LIMITED

(Incorporated in the Cayman Islands with limited liability)

OPINION

We have audited the consolidated financial statements of China Everbright Greentech Limited (the "Company") and its subsidiaries ("the Group") set out on pages 153 to 286, which comprise the consolidated statement of financial position as at 31 December 2021, the consolidated statement of profit or loss, the consolidated statement of comprehensive income, the consolidated statement of changes in equity and the consolidated statement of cash flows for the year then ended, and notes to the consolidated financial statements, including a summary of significant accounting policies.

In our opinion, the consolidated financial statements give a true and fair view of the consolidated financial position of the Group as at 31 December 2021, and of its consolidated financial performance and its consolidated cash flows for the year then ended in accordance with Hong Kong Financial Reporting Standards ("HKFRSs") issued by the Hong Kong Institute of Certified Public Accountants (the "HKICPA") and have been properly prepared in compliance with the disclosure requirements of the Hong Kong Companies Ordinance.

致中國光大綠色環保有限公司各股東

(於開曼群島註冊成立的有限公司)

意見

我們已審核中國光大綠色環保有限公司(「貴公司」)及其附屬公司(「貴集團」)載於第153至286 頁之綜合財務報表,此綜合財務報表包括於二零二一年十二月三十一日之綜合財務狀況表、截至該日止年度之綜合損益表、綜合全面收益表、綜合權益變動表及綜合現金流量表,以及綜合財務報表附註(包括主要會計政策概要)。

我們認為,該等綜合財務報表已根據香港會計師公會(「香港會計師公會」)頒佈的香港財務報告準則(「香港財務報告準則」)真實及公平地反映 貴集團於二零二一年十二月三十一日的綜合財務狀況和 貴集團截至該日止年度的綜合財務表現及綜合現金流量,並已遵照香港公司條例的披露規定妥為編製。

BASIS FOR OPINION

We conducted our audit in accordance with Hong Kong Standards on Auditing ("HKSAs") issued by the HKICPA. Our responsibilities under those standards are further described in the Auditor's responsibilities for the audit of the consolidated financial statements section of our report. We are independent of the Group in accordance with the HKICPA's Code of Ethics for Professional Accountants (the "Code"), and we have fulfilled our other ethical responsibilities in accordance with the Code. We believe that the audit evidence we have obtained is sufficient and appropriate to provide a basis for our opinion.

KEY AUDIT MATTERS

Key audit matters are those matters that, in our professional judgement, were of most significance in our audit of the consolidated financial statements of the current period. These matters were addressed in the context of our audit of the consolidated financial statements as a whole, and in forming our opinion thereon, and we do not provide a separate opinion on these matters. For each matter below, our description of how our audit addressed the matter is provided in that context.

We have fulfilled the responsibilities described in the *Auditor's responsibilities for the audit of the consolidated financial statements* section of our report, including in relation to these matters. Accordingly, our audit included the performance of procedures designed to respond to our assessment of the risks of material misstatement of the consolidated financial statements. The results of our audit procedures, including the procedures performed to address the matters below, provide the basis for our audit opinion on the accompanying consolidated financial statements.

意見的基礎

我們按照香港會計師公會頒佈之「香港審計準則」 (「香港審計準則」)執行了審核工作。我們於該等 準則項下之責任於本報告「核數師就審核綜合財 務報表須承擔之責任」一節中詳述。根據香港會 計師公會頒佈之「專業會計師道德守則」(「守 則」),我們獨立於 貴集團,並已根據守則履行 其他專業道德責任。我們相信,我們所獲得之審 核憑證能充足及適當地為我們之意見提供基礎。

關鍵審核事項

關鍵審核事項乃根據我們的專業判斷認為於本期 綜合財務報表之審核中最為重要之事項。這些事 項乃於我們對綜合財務報表整體進行審核並形成 意見的背景下進行處理的,我們不對這些事項提 供單獨的意見。下文載有我們的審核如何處理以 下各項事項的資料。

我們已履行本報告「核數師就審核綜合財務報表 須承擔之責任」一節中所闡述的責任,包括有關 該等事項的責任。因此,我們的審核包括執行為 應對綜合財務報表重大錯報風險的評估而設的程 序。審核程序(包括處理以下事項的程序)的結 果,為我們就隨附的綜合財務報表的審核意見提 供基礎。

KEY AUDIT MATTERS (Continued)

關鍵審核事項(續)

Key audit matter 關鍵審核事項

How our audit addressed the key audit matter 我們於審核中如何處理有關關鍵審核事項

Recognition of construction revenue from service concession arrangements 來自服務特許經營權安排之建造收益確認

recognised revenue arising from construction services under the 我們的審核程序包括(其中包括), terms of service concession agreements of approximately HK\$1,737 million, which is measured based on the Group's (i) estimation of the fair value of construction services and the progress of construction work completed during the year for each project.

截至二零二一年十二月三十一日止年度, 貴集團已根據服務特 許經營權協議的條款確認建造服務產生收益約港幣17.37億元, 此乃根據 貴集團對各項目年內的建造服務公允值及已完成建 (ii) involving our internal valuation specialists to 築工程進度的估計而計量。

Significant judgement and estimation are required to determine (i) the fair value of construction services which involves estimation of the total construction costs and the gross profit margin of each project and (ii) the completion status of construction work for the year.

釐定(i)涉及估計各項目總建造成本及毛利率的建造服務公允值及 (ii)年內建造工程完成狀況均需作出重大判斷及估計。

The Group engaged an independent valuer and independent surveyors to assess the fair value of construction services and the progress of construction work up to the year-end date, respectively.

貴集團委聘一名獨立估值師及獨立測量師分別評估截至年結日 (iv) understanding management's process in 止的建造服務的公允值及建造工程的進度。

Relevant disclosures are included in notes 3 and 5 to the financial statements.

相關披露載於財務報表附註3及5。

During the year ended 31 December 2021, the Group has Our audit procedures, included, amongst others,

- evaluating the objectivity, competence and independence of the independent valuer and surveyors;
 - 評估獨立估值師及測量師的客觀性、勝任能力 及獨立性;
- assess the bases and key assumptions used in the valuation of construction services with reference to observable market data and comparable companies:
 - 涉及我們的內部估值專家參考可觀察的市場數 據及可資比較公司評估建築服務估值中使用的 基準及關鍵假設;
- (iii) checking the underlying data used in the construction progress reports to construction agreements and invoices; and
 - 檢查建造進度報告中所用相關數據與建造協議 及發票;及
- estimating budgeted costs and cost to completion for incomplete projects.
 - 了解估計預算成本及未完工項目的完工成本的 管理流程。

KEY AUDIT MATTERS (Continued)

關鍵審核事項(續)

Key audit matter 關鍵審核事項

How our audit addressed the key audit matter 我們於審核中如何處理有關關鍵審核事項

Provision for expected credit losses on contract assets and debtors 合約資產及應收賬款的預期信貸虧損的撥備

As at 31 December 2021, the carrying amounts of contract Our audit procedures included, amongst others, assets and debtors amounted to approximately HK\$9,511 million and HK\$5,524 million, respectively, net of provision for expected credit losses ("ECLs") of approximately HK\$14 million. 於二零二一年十二月三十一日,合約資產及應收賬款的賬面值 分別約為港幣95.11億元及港幣55.24億元,扣除預期信貸虧損 (「預期信貸虧損」) 撥備約港幣1,400萬元。

Management performed impairment assessment of debtors and contract assets without significant financing component under the simplified approach whereas contract assets with significant financing component under the general approach.

管理層根據簡化處理方法對無重大融資成分的應收賬款及合約 資產進行耗損評估,而根據一般處理方法對具有重大融資成分 的合約資產進行耗損評估。

Significant management judgements and estimations are involved in the assessment of ECLs after considering historical settlement pattern, ageing profiles, credit rating of debtors, and forecast economic conditions. Management has engaged an independent valuer to assist in the calculation of ECLs.

於考慮過往結算模式、賬齡情況、債務人的信用評級及預測經濟 狀況後,預期信貸虧損評估需重大管理層判斷及估計。管理層已 委聘一名獨立估值師協助計算預期信貸虧損。

Relevant disclosures are included in notes 3, 21 and 22 to the financial statements.

相關披露載於財務報表附註3、21及22。

我們的審核程序包括(其中包括),

- (i) obtaining an understanding of management's basis in determining ECLs; 了解管理層釐定預期信貸虧損的基準;
- (ii) evaluating management's basis of estimation of loss rates by checking ageing profiles and historical settlement patterns on sample basis; 透過抽樣檢查賬齡情況及過往結算模式,評估 管理層的虧損率估計的基準;
- (iii) assessing the competence, objectivity and independence of the external valuer; and 評估外部估值師的勝任能力、客觀性及獨立 性;及
- (iv) involving our internal valuation specialists to assist us to evaluate the methodology of ECLs calculation and the key parameters used with reference to external available data sources. 涉及我們的內部估值專家協助我們評估預期信 貸虧損計算的方法以及參考外部可用數據來源 使用的關鍵參數。

OTHER INFORMATION INCLUDED IN THE ANNUAL 年報所載的其他資料 **REPORT**

The directors of the Company are responsible for the other information. The other information comprises the information included in the Annual Report, other than the consolidated financial statements and our auditor's report thereon.

Our opinion on the consolidated financial statements does not cover the other information and we do not express any form of assurance conclusion thereon.

In connection with our audit of the consolidated financial statements, our responsibility is to read the other information and, in doing so, consider whether the other information is materially inconsistent with the consolidated financial statements or our knowledge obtained in the audit or otherwise appears to be materially misstated. If, based on the work we have performed, we conclude that there is a material misstatement of this other information, we are required to report that fact. We have nothing to report in this regard.

RESPONSIBILITIES OF THE DIRECTORS FOR THE CONSOLIDATED FINANCIAL STATEMENTS

The directors of the Company are responsible for the preparation of the consolidated financial statements that give a true and fair view in accordance with HKFRSs issued by the HKICPA and the disclosure requirements of the Hong Kong Companies Ordinance, and for such internal control as the directors determine is necessary to enable the preparation of consolidated financial statements that are free from material misstatement, whether due to fraud or error.

In preparing the consolidated financial statements, the directors of the Company are responsible for assessing the Group's ability to continue as a going concern, disclosing, as applicable, matters related to going concern and using the going concern basis of accounting unless the directors of the Company either intend to liquidate the Group or to cease operations or have no realistic alternative but to do so.

The directors of the Company are assisted by the Audit and Risk Management Committee in discharging their responsibilities for overseeing the Group's financial reporting process.

貴公司董事須對其他資料負責。其他資料包括刊 載於年報內的資料,但不包括綜合財務報表及我 們之核數師報告。

我們對綜合財務報表之意見並不涵蓋其他資料, 我們亦不對該等其他資料發表任何形式之保證結 論。

關於我們對綜合財務報表的審核,我們的責任是 閱讀其他資料,在此過程中,考慮其他資料是否 與綜合財務報表或我們在審核過程中所知悉的情 况存在重大抵觸或者似乎存在重大錯誤陳述。基 於我們已執行之工作,倘我們認為其他資料存在 重大錯誤陳述,我們需要報告該事實。在這方 面,我們沒有任何報告。

董事就綜合財務報表須承擔之責任

貴公司董事須負責根據香港會計師公會頒佈的「香 港財務報告準則」及香港公司條例的披露規定編 製真實而公平之綜合財務報表,並負責其認為為 使綜合財務報表之編製不存在由於欺詐或錯誤而 導致的重大錯誤陳述所必需的內部控制。

在編製綜合財務報表時, 貴公司董事負責評 估 貴集團持續經營的能力,並在適用情況下披 露與持續經營有關之事項,以及使用持續經營為 會計基礎,除非 貴公司董事有意將 貴集團清 盤或停止經營,或別無其他實際之替代方案。

審核及風險管理委員會協助 貴公司董事履行職 責,監督 貴集團之財務申報流程。

AUDITOR'S RESPONSIBILITIES FOR THE AUDIT OF THE CONSOLIDATED FINANCIAL STATEMENTS

Our objectives are to obtain reasonable assurance about whether the consolidated financial statements as a whole are free from material misstatement, whether due to fraud or error, and to issue an auditor's report that includes our opinion. Our report is made solely to you, as a body, and for no other purpose. We do not assume responsibility towards or accept liability to any other person for the contents of this report.

Reasonable assurance is a high level of assurance, but is not a guarantee that an audit conducted in accordance with HKSAs will always detect a material misstatement when it exists. Misstatements can arise from fraud or error and are considered material if, individually or in the aggregate, they could reasonably be expected to influence the economic decisions of users taken on the basis of these consolidated financial statements.

As part of an audit in accordance with HKSAs, we exercise professional judgement and maintain professional scepticism throughout the audit. We also:

- Identify and assess the risks of material misstatement of the consolidated financial statements, whether due to fraud or error, design and perform audit procedures responsive to those risks, and obtain audit evidence that is sufficient and appropriate to provide a basis for our opinion. The risk of not detecting a material misstatement resulting from fraud is higher than for one resulting from error, as fraud may involve collusion, forgery, intentional omissions, misrepresentations, or the override of internal control.
- Obtain an understanding of internal control relevant to the audit in order to design audit procedures that are appropriate in the circumstances, but not for the purpose of expressing an opinion on the effectiveness of the Group's internal control.
- Evaluate the appropriateness of accounting policies used and the reasonableness of accounting estimates and related disclosures made by the directors.

核數師就審核綜合財務報表須承擔之 責任

我們的目標為對綜合財務報表整體是否不存在由 於欺詐或錯誤而導致的重大錯誤陳述取得合理保 證,並發出包括我們意見在內的核數師報告。我 們的報告僅向 閣下(作為整體)作出,除此之外 別無其他用途。我們不會就本報告的內容向任何 其他人士負上或承擔任何責任。

合理保證是高水平的保證,但不能保證按照「香港審計準則」進行之審核總能發現存在某一重大錯誤陳述。錯誤陳述可以由欺詐或錯誤引起,倘合理預期該等陳述單獨或匯總起來可能影響綜合財務報表使用者依賴綜合財務報表所作出之經濟決定,則有關的錯誤陳述可被視作重大。

在根據「香港審計準則」進行審核的過程中,我們 運用了專業判斷,保持了專業懷疑態度。我們亦:

- 識別和評估由於欺詐或錯誤而導致綜合財務報表存在重大錯誤陳述之風險,設計及執行審核程序以處理這些風險,以及獲取充足和適當的審核憑證,作為我們意見之基礎。由於欺詐可能涉及串謀、偽造、蓄意遺漏、虚假陳述,或凌駕於內部控制之上,因此未能發現因欺詐而導致的重大錯誤陳述之風險高於未能發現因錯誤而導致的重大錯誤陳述之風險。
- 了解與審核相關之內部控制,以設計適當 之審核程序,但目的並非對 貴集團內部控 制的有效性發表意見。
- 評價董事所採用會計政策的合適性及所作 出會計估計及相關披露的合理性。

AUDITOR'S RESPONSIBILITIES FOR THE AUDIT OF THE CONSOLIDATED FINANCIAL STATEMENTS (Continued)

- Conclude on the appropriateness of the directors' use of the going concern basis of accounting and, based on the audit evidence obtained, whether a material uncertainty exists related to events or conditions that may cast significant doubt on the Group's ability to continue as a going concern. If we conclude that a material uncertainty exists, we are required to draw attention in our auditor's report to the related disclosures in the consolidated financial statements or, if such disclosures are inadequate, to modify our opinion. Our conclusions are based on the audit evidence obtained up to the date of our auditor's report. However, future events or conditions may cause the Group to cease to continue as a going concern.
- Evaluate the overall presentation, structure and content of the consolidated financial statements, including the disclosures, and whether the consolidated financial statements represent the underlying transactions and events in a manner that achieves fair presentation.
- Obtain sufficient appropriate audit evidence regarding the financial information of the entities or business activities within the Group to express an opinion on the consolidated financial statements. We are responsible for the direction, supervision and performance of the group audit. We remain solely responsible for our audit opinion.

We communicate with the Audit and Risk Management Committee regarding, among other matters, the planned scope and timing of the audit and significant audit findings, including any significant deficiencies in internal control that we identify during our audit.

We also provide the Audit and Risk Management Committee with a statement that we have complied with relevant ethical requirements regarding independence and to communicate with them all relationships and other matters that may reasonably be thought to bear on our independence, and where applicable, actions taken to eliminate threats or safeguards applied.

核數師就審核綜合財務報表須承擔之責任(續)

- 對董事採用持續經營會計基礎之恰當性作出結論。根據所獲取之審核憑證,確定是否存在與事項或情況有關的重大不確定性,從而可能導致對 貴集團的持續經營能不可能導致對 貴集團的持續經營能不確定性,則有必要在核數師報告中提請不確定性,則有必要在核數師報告中提請。假若有關的披露不足,則我們應當修改我們的意見。我們的結論乃基於核數師報告日期止所取得之審核憑證。然而,未來事項或情況可能導致 貴集團不能持續經營。
- 評價綜合財務報表之整體列報方式、結構 及內容,包括披露,以及綜合財務報表是否 公平地反映相關交易及事項。
- 就 貴集團內實體或業務活動的財務資料 獲取充足、適當之審核憑證,以便對綜合財 務報表發表意見。我們負責 貴集團審核的 方向、監督和執行。我們為審核意見承擔全 部責任。

我們與審核及風險管理委員會就(其中包括)審核的計劃範圍、時間安排及重大審核發現(包括我們於審核中識別出內部監控的任何重大缺陷)進行溝通。

我們亦向審核及風險管理委員會提交聲明,表明 我們已符合有關獨立性之相關道德要求,並與彼 等溝通有可能合理地被認為影響我們獨立性的所 有關係及其他事項,以及為消除威脅而採取的行 動或所採用的防範措施(如適用)。

AUDITOR'S RESPONSIBILITIES FOR THE AUDIT OF THE CONSOLIDATED FINANCIAL STATEMENTS (Continued)

From the matters communicated with the Audit and Risk Management Committee, we determine those matters that were of most significance in the audit of the consolidated financial statements of the current period and are therefore the key audit matters. We describe these matters in our auditor's report unless law or regulation precludes public disclosure about the matter or when, in extremely rare circumstances, we determine that a matter should not be communicated in our report because the adverse consequences of doing so would reasonably be expected to outweigh the public interest benefits of such communication.

The engagement partner on the audit resulting in this independent auditor's report is Fok Lai Ching.

核數師就審核綜合財務報表須承擔之責任(續)

從與審核及風險管理委員會溝通的事項中,我們確定哪些事項對本期綜合財務報表之審核最為重要,從而構成關鍵審核事項。我們在核數師報告中描述這些事項,除非法律法規不允許公開披露這些事項,或在極端罕見的情況下,如果合理預期在我們報告中通報某事項造成的負面後果超過產生的公眾利益,我們決定不應在報告中通報該事項。

出具本獨立核數師報告的審核項目合夥人為霍麗貞。

Ernst & Young

Certified Public Accountants
Hong Kong
8 March 2022

安永會計師事務所

執業會計師 香港 二零二二年三月八日

Consolidated Statement of Profit or Loss 綜合損益表

			2021	2020
			二零二一年	二零二零年
		Notes	HK\$'000	HK\$'000
		附註	港幣千元	港幣千元
REVENUE	收益	5	8,446,999	9,835,376
Direct costs and operating expenses	直接成本及經營費用		(6,101,028)	(6,823,836)
Gross profit	毛利		2,345,971	3,011,540
Other revenue	其他收益	6	313,890	252,390
Other gains/(losses), net	其他收益/(虧損)淨額	6	1,082	(7,155)
Impairment losses of intangible assets	無形資產耗損虧損	17	-	(216,723)
Administrative expenses	行政費用		(628,561)	(550,837)
Finance costs	財務費用	7	(741,858)	(543,564)
Share of profits of associates	所佔聯營公司盈利		82,390	_
Share of profits and losses of joint ventures	所佔合營企業盈利及			
	虧損		(24,312)	(19,464)
PROFIT BEFORE TAX	除税前盈利	8	1,348,602	1,926,187
Income tax	所得税	11	(228,571)	(412,879)
PROFIT FOR THE YEAR	本年度盈利		1,120,031	1,513,308
ATTRIBUTABLE TO:	應佔部分:			
Equity shareholders of the Company	本公司權益股東		1,110,385	1,502,532
Non-controlling interests	非控股權益		9,646	10,776
			1,120,031	1,513,308
EARNINGS PER SHARE ATTRIBUTABLE	本公司權益股東應佔			
TO EQUITY SHAREHOLDERS OF THE	每股盈利			
COMPANY		13		
Basic and diluted (HK cents)	基本及攤薄(港仙)		53.74	72.72

Consolidated Statement of Comprehensive Income 綜合全面收益表

		2021 二零二一年 HK\$'000 港幣千元	2020 二零二零年 HK\$'000 港幣千元
PROFIT FOR THE YEAR	本年度盈利	1,120,031	1,513,308
OTHER COMPREHENSIVE INCOME Other comprehensive income/(loss) that may be reclassified to profit or loss in subsequent periods: Changes in fair value of debt instrument at fair value through other comprehensive income, net of nil tax	其他全面收入 於其後期間可能重新分類至 損益之其他全面收入/ (虧損): 按公允值計入其他全面 收入的債務工具的 公允值變動,無税項之		
Exchange differences on translation of financial statements of entities outside Hong Kong, net of nil tax — Subsidiaries — Associates — Joint ventures	淨值 換算香港境外實體財務報表 產生之匯兑差額,扣除 零税項 一 附屬公司 一 聯營公司 一 6營企業	(131,727) 549,700 6,608 1,492	1,018,210 5,216 3,636
OTHER COMPREHENSIVE INCOME FOR THE YEAR, NET OF TAX TOTAL COMPREHENSIVE INCOME FOR THE	本年度其他全面收入, 扣除税項 本年度全面收入總額	426,073	1,027,062
YEAR ATTRIBUTABLE TO: Equity shareholders of the Company Non-controlling interests	應 佔部分: 本公司權益股東 非控股權益	1,546,104 1,526,163 19,941	2,540,370 2,508,635 31,735
		1,546,104	2,540,370

Consolidated Statement of Financial Position 綜合財務狀況表

At 31 December 2021 於二零二一年十二月三十一日

			2021	2020
			二零二一年	二零二零年
		Notes	HK\$'000	HK\$'000
		附註	港幣千元	港幣千元
NON-CURRENT ASSETS	非流動資產			
Property, plant and equipment	物業、廠房及設備	14	5,367,020	3,848,120
Right-of-use assets	使用權資產	15(a)	700,217	648,609
Goodwill	商譽	16	162,638	157,609
Intangible assets	無形資產	17	14,365,263	13,311,103
Interests in joint ventures	合營企業權益	18	24,761	44,632
Interests in associates	聯營公司權益	19	254,413	165,415
Other receivables, deposits and	其他應收款項、按金及			
prepayments	預付款項	22	781,099	816,945
Contract assets	合約資產	21	6,900,257	6,310,283
Deferred tax assets	遞延税項資產	27	82,450	64,467
Total non-current assets	非流動資產總額		28,638,118	25,367,183
CURRENT ASSETS	流動資產			
Inventories	存貨	20	327,694	218,493
Debtors, other receivables, deposits and	應收賬款、其他應收款			
prepayments	項、按金及預付款項	22	6,311,107	3,001,399
Contract assets	合約資產	21	2,610,620	3,945,493
Tax recoverable	可收回税項		7,932	5,047
Pledged bank deposits	已抵押銀行存款	23	160,542	219,415
Deposits with banks	銀行存款	23	_	1,663
Cash and cash equivalents	現金及現金等價物	23	2,483,568	2,505,975
Total current assets	流動資產總額		11,901,463	9,897,485
	,,,,,,,,,,,,,,,,,,,,,,,,,,,,,,,,,,,,,,		,,,,,,,,,,,,,,,,,,,,,,,,,,,,,,,,,,,,,,,	.,,
CURRENT LIABILITIES	流動負債			
Creditors, other payables and accrued	應付賬款、其他應付款			
expenses	項及應計費用	24	4,114,988	3,970,968
Interest-bearing bank and other borrowings	計息銀行及其他借貸	25	4,493,433	2,314,706
Lease liabilities	租賃負債	15(b)	4,495,455 854	2,314,700
Tax payables	應付税項	10(0)	45,684	47,530
ταν ραγασίου	ルム T 1 7/0 C只		+5,004	47,000
Takal ayuunna Balailikka	次科名		0.054.050	0.005.507
Total current liabilities	流動負債總額		8,654,959	6,335,537

Consolidated Statement of Financial Position 綜合財務狀況表

At 31 December 2021 於二零二一年十二月三十一日

			2021	2020
		Nister	二零二一年	二零二零年
		Notes 附註	HK\$'000 港幣千元	HK\$'000 港幣千元
) II	他市门儿	他由一儿
NET CURRENT ASSETS	流動資產淨額		3,246,504	3,561,948
			-, -,	-,,-
TOTAL ASSETS LESS CURRENT	總資產減流動負債			
LIABILITIES			31,884,622	28,929,131
NON-CURRENT LIABILITIES	非流動負債			
Other payables	其他應付款項	24	222,062	150,568
Interest-bearing bank and other borrowings	計息銀行及其他借貸	25	16,057,663	14,618,667
Lease liabilities	租賃負債	15(b)	14,782	6,503
Deferred tax liabilities	遞延税項負債	27	1,444,748	1,286,552
Total non-current liabilities	非流動負債總額		17,739,255	16,062,290
NET ASSETS	資產淨額		14,145,367	12,866,841
EQUITY	權益			
Equity attributable to equity shareholders	本公司權益股東			
of the Company	應佔權益			
Share capital	股本	28	1,608,029	1,608,029
Reserves	儲備	29	12,153,166	10,916,253
			13,761,195	12,524,282
Non-controlling interests	非控股權益		384,172	342,559
TOTAL EQUITY	權益總額		14,145,367	12,866,841

QIAN Xiaodong 錢曉東

Director 董事 LO Kam Fan

盧錦勳

Director 董事

Consolidated Statement of Changes in Equity 綜合權益變動表

						本公司權益	reholders of 益股東應佔					
		Note 附註	Share capital 股本 HK\$'000 港幣千元	Share premium 股份溢價 HK\$'000 港幣千元	Exchange reserve 匯兑儲備 HK\$'000 港幣千元	Fair value reserve 公允值儲備 HK\$'000 港幣千元	Other reserve 其他儲備 HK\$'000 港幣千元	Reserve fund 儲備金 HK\$'000 港幣千元	Retained profits 保留盈利 HK\$'000 港幣千元	Total 總額 HK\$'000 港幣千元	Non- controlling interests 非控股權益 HK\$'000 港幣千元	Tota equity 權益總額 HK\$'000 港幣千元
At 1 January 2021 Profit for the year Other comprehensive income/(loss) for the year: Changes in fair value of debt instrument at fair value	於二零二一年一月一日 本年度盈利 本年度其他全面收入/ (虧損): 按公允值計入其他 全面收入的債務		1,608,029	3,983,381* _	261,249* -	-	(8,615)* —	355,601* -	6,324,637* 1,110,385	12,524,282 1,110,385	342,559 9,646	12,866,841 1,120,031
through other comprehensive income, net of nil tax Exchange differences on translation of financial statements of entities outside Hong Kong, net of nil tax	工具的公允值變 動,扣除零稅項 換算香港境外實體財 務報表產生之匯兑 差額,扣除零稅項		-	-	-	(131,727)	-	-	-	(131,727)	-	(131,727
- Subsidiaries	- 附屬公司		_	_	539,405	_	_	_	_	539,405	10,295	549,700
- Associates	- 聯營公司		_	_	6,608	_	_	_	_	6,608	_	6,608
- Joint ventures	- 合營企業			_	1,492	_		_	_	1,492	_	1,492
Total comprehensive income for the year Capital contributions received by non-wholly owned subsidiaries	本年度全面收入總額 非全資附屬公司從非控股 權益收取所得之出資		-	-	547,505	(131,727)	-	-	1,110,385	1,526,163	19,941	1,546,104
from non-controlling interests	額		_	_	_	_	_	_	_	_	24,020	24,020
Acquisition of a subsidiary	(現 ・ 収購一間附屬公司	30		_	_	_	_	_	_	_	24,020	24,020
2020 final dividend	収牌 - 同州屬公司 二零二零年度末期股息	12		(144,625)	_	_	_	_	_	(144,625)		(144,625
2020 linal dividend 2021 interim dividend	二零二一年度中期股息 二零二一年度中期股息	12			_	_	_	_	_			
Dividend paid to non-controlling interests of non-wholly owned subsidiaries	一令——千辰中期权息 已向非全資附屬公司非控 股權益派付之股息	12		(144,625)	_	_	_	_	_	(144,625)	(2,358)	(144,625
	轉撥至儲備金							87,997	(87,997)		()	1 /

^{*} These reserve accounts comprise the consolidated reserves of HK\$12,153,166,000 as at 31 December 2021 (2020: HK\$10,916,253,000) in the consolidated statement of financial position.

該等儲備賬包括於二零二一年十二月三十一日之 綜合財務狀況表之綜合儲備港幣12,153,166,000 元(二零二零年:港幣10,916,253,000元)。

Consolidated Statement of Changes in Equity 綜合權益變動表

			Attributable to equity shareholders of the Company 本公司權益股東應佔								
		Note 附註	Share capital 股本 HK\$'000 港幣千元	Share premium 股份溢價 HK\$'000 港幣千元	Exchange reserve 匯兑儲備 HK\$'000 港幣千元	Other reserve 其他儲備 HK\$'000 港幣千元	Reserve fund 儲備金 HK\$'000 港幣千元	Retained profits 保留盈利 HK\$'000 港幣千元	Total 總額 HK\$'000 港幣千元	Non- controlling interests 非控股權益 HK\$'000 港幣千元	Total equity 權益總額 HK\$'000 港幣千元
At 1 January 2020 Profit for the year Other comprehensive income for the year: Exchange differences on translation of financial statements of entities outside	於二零二零年一月一日 本年度盈利 本年度其他全面收入: 換算香港境外實體財務 報表產生之匯兑差 額,扣除零税項		1,608,029 —	4,313,953 —	(744,854) —	(8,615)	265,882 —	4,911,824 1,502,532	10,346,219 1,502,532	241,133 10,776	10,587,352 1,513,308
Hong Kong, net of nil tax — Subsidiaries	- 附屬公司		_	-	997,251	-	_	-	997,251	20,959	1,018,210
- Associates	- 聯營公司		-	-	5,216	-	-	-	5,216	-	5,216
- Joint ventures	一 合營企業		_	_	3,636	_	_	_	3,636	_	3,636
Total comprehensive income for the year Capital contributions received by	本年度全面收入總額 非全資附屬公司從非控股 權益收取所得之出資額		-	-	1,006,103	-	-	1,502,532	2,508,635	31,735	2,540,370
non-wholly owned subsidiaries from non-controlling interests	権盆収収別何と五貫祖		_	_	_	_	_	_	_	78,366	78,366
2019 final dividend	二零一九年度末期股息		_	(165,286)	_	_	_	_	(165,286)		(165,286)
2020 interim dividend	二零二零年度中期股息	12	_	(165,286)	_	_	_	_	(165,286)	_	(165,286)
Dividend paid to non-controlling interests of non-wholly owned subsidiaries	已向非全資附屬公司 非控股權益派付之股息			, ,, .,,					, , , , ,	(0.675)	,
subsidiaries Transfer to reserve fund	轉撥至儲備金		_	_	_	_	89,719	(89,719)	_	(8,675)	(8,675)
At 31 December 2020	於二零二零年 十二月三十一日		1,608,029	3,983,381*	261,249*	(8,615)*	355,601*		12.524.282	342.559	12.866.841

Consolidated Statement of Cash Flows 綜合現金流量表

			2021 二零二一年	2020
		Notes	-夸- ⁻ 年 HK\$'000	二零二零年 HK\$'000
		附註	港幣千元	港幣千元
CASH FLOWS FROM OPERATING ACTIVITIES	經營活動所得現金流量			
Profit before tax	除税前盈利		1,348,602	1,926,187
Adjustments for:	經調整:		1,010,002	1,020,101
Depreciation of property, plant and	物業、廠房及設備			
equipment	折舊	8	198,997	172,296
Depreciation of right-of-use assets	使用權資產折舊	8	18,093	16,625
Amortisation of intangible assets	無形資產攤銷	8	530,392	405,923
Impairment losses of intangible assets	無形資產耗損虧損	8	_	216,723
(Write-back of impairment)/impairment	合約資產(耗損			,
losses of contract assets	撥回)/耗損虧損	8	(1,094)	7,524
Impairment losses of debtors	應收賬款耗損虧損	8	2,134	15
Finance costs	財務費用	7	741,858	543,564
Interest income	利息收入	6	(23,103)	(17,451)
Gain on disposal of property, plant	出售物業、廠房及			
and equipment	設備之收益	6	(1,468)	(384)
Share of losses of joint ventures	所佔合營企業虧損		24,312	19,464
Share of profit of associates	所佔聯營公司盈利		(82,390)	_
Effect of foreign exchange rates	外匯匯率變動之影響			
changes, net	淨額		(59,060)	(15,257)
			2,697,273	3,275,229
(Increase)/decrease in inventories	存貨(增加)/減少		(100,606)	24,153
Increase in debtors, other receivables,	應收賬款、其他應收款			
deposits and prepayments	項、按金及預付款項			
	增加		(3,255,403)	(1,838,073)
Decrease/(increase) in contract assets	合約資產減少/(增加)		907,782	(2,327,664)
Increase in creditors, other payables and	應付賬款、其他應付款			
accrued expenses	項及應計費用增加		289,527	154,866
Cash generated from/(used in)	經營所產生/			
operations	(所用)之現金		538,573	(711,489)
Interest received	已收利息		23,103	17,451
People's Republic of China ("PRC") income	已付中華人民共和國			
tax paid	(「中國」)所得税		(134,983)	(193,810)
Net cash flows from/(used in) operating	經營活動所得/(所用)			
activities	之現金流量淨額		426,693	(887,848)

Consolidated Statement of Cash Flows 綜合現金流量表

		Notes 附註	2021 二零二一年 HK\$'000 港幣千元	2020 二零二零年 HK\$'000 港幣千元
CASH FLOWS FROM INVESTING ACTIVITIES	投資活動所得現金流量			
Purchase of property, plant and equipment Acquisition of a subsidiary Principal portion of lease payments Proceeds from disposal of items of	購買物業、廠房及設備 收購一間附屬公司 租賃付款之本金部分 出售物業、廠房及設備	30	(1,270,346) 261 (62,210)	(760,468) — (210,007)
property, plant and equipment Additions to intangible assets Capital contribution to an associate Capital contribution to joint ventures	項目所得款項 增置無形資產 注資一家聯營公司 注資合營企業		2,386 (1,484,939) — (3,694)	1,128 (2,188,170) (83,578) (5)
Payment for acquisition of subsidiaries acquired in prior years Proceeds from disposal of right-of-use	過往年度已收購附屬 公司之付款 出售使用權資產之		_	(43,053)
assets Decrease in deposits with banks	所得款項 銀行存款減少	15(a)	15,474 1,689	20,908
Net cash flows used in investing activities	投資活動所用之 現金流量淨額		(2,801,379)	(3,263,245)
CASH FLOWS FROM FINANCING	融資活動所得現金流量			
ACTIVITIES New bank loans Proceeds from issue of medium-term notes, net of related expenses paid	新增銀行貸款 發行中期票據所得款項 (已扣除已付相關		6,714,770	6,669,951
Repayment of bank loans Decrease/(increase) in pledged bank	開支) 償還銀行貸款 已抵押銀行存款		1,201,501 (4,737,843)	1,091,047 (3,930,248)
deposits Decrease in amounts due from fellow subsidiaries	減少/(増加) 應收同系附屬公司 款項減少		64,829 7,453	(15,797) 39,855
Capital contributions received by non-wholly owned subsidiaries from non-controlling interests	非全資附屬公司從 非控股權益收取 所得之出資額		24,020	78,366
Decrease in amounts due to non-controlling interests	應付非控股權益 款項減少		_	(16,865)
Increase in an amount due to an intermediate holding company	應付一間中間控股公司 款項增加		_	787,010

Consolidated Statement of Cash Flows 綜合現金流量表

			2021	2020
			二零二一年	二零二零年
		Notes	HK\$'000	HK\$'000
		附註	港幣千元	港幣千元
lacross in amounts due from joint	應收合營企業款項增加			
Increase in amounts due from joint ventures	應收口宮止未承換相加		(14,475)	(15,298)
Dividends paid to equity shareholders of	已向本公司權益股東		(14,473)	(10,290)
the Company	派付之股息		(289,250)	(330,572)
Dividends paid to non-controlling interests	已付非全資附屬公司		, , ,	, ,
of non-wholly owned subsidiaries	非控股權益股息		(2,358)	(8,675)
Principal portion of lease payments	租賃付款之本金部分		(2,324)	(4,642)
Interest portion of lease payments	租賃付款之利息部分		(610)	(466)
Interest paid	已付利息		(691,780)	(536,468)
Net cash flows from financing	融資活動所得			
activities	現金流量淨額		2,273,933	3,807,198
NET DECREASE IN CASH AND	現金及現金等價物			
CASH EQUIVALENTS	減少淨額		(100,753)	(343,895)
Cash and cash equivalents at beginning	年初之現金及現金等			
of year	價物		2,505,975	2,685,459
Effect of foreign exchange rates	外匯匯率變動之影響		70.040	104 411
changes, net	 		78,346	164,411
CACH AND CACH FOUND ENTO AT	在主之明泰亚明泰宏			
CASH AND CASH EQUIVALENTS AT	年末之現金及現金等 價物	00	0 402 560	0 505 075
END OF YEAR	1貝 初	23	2,483,568	2,505,975
ANALYOIG OF DALANCES OF CACH	TI 人工TI 人 炊 唐 塢 什 ᄿ			
AND CASH FOLLIVALENTS	現金及現金等價物結餘			
AND CASH EQUIVALENTS Cash and bank balances	分析 現金及銀行結餘	23	2,304,603	2,207,060
Non-pledged bank deposits with original	於取得時原到期日	20	2,004,003	2,207,000
maturity of less than three months when	少於三個月之無抵押			
acquired	銀行存款		178,965	298,915
·			-,	
Cash and cash equivalents as stated in	現金流量表所示之			
the statement of cash flows	現金及現金等價物		2,483,568	2,505,975
	77 - 77 - 77 77 77		_,,	_,=,=,=,=,=

1. CORPORATE AND GROUP INFORMATION

China Everbright Greentech Limited (the "Company") is a limited liability company incorporated in the Cayman Islands. The registered office address of the Company is Cricket Square, Hutchins Drive, PO Box 2681, Grand Cayman, KY1-1111, Cayman Islands.

During the year, the principal activities of the Company and its subsidiaries (collectively referred to as the "Group") are construction, integrated biomass utilisation project operation (biomass direct combustion power generation projects, biomass heat supply project, biomass electricity and heat cogeneration projects, waste-to-energy projects and integrated biomass and waste-to-energy projects), hazardous and solid waste treatment project operation (hazardous waste landfill projects, hazardous waste incineration projects, general industrial solid waste electricity and heat cogeneration projects and physicochemical and resources recycling projects), environmental remediation project operation and solar energy and wind power project operation (solar energy projects and wind power projects).

The immediate holding company of the Company is China Everbright Green Holdings Limited, a limited liability company incorporated in the British Virgin Islands. In the opinion of the directors, the ultimate holding entity of the Company is China Investment Corporation, an entity established in the PRC.

2.1 BASIS OF PREPARATION

These financial statements have been prepared in accordance with Hong Kong Financial Reporting Standards ("HKFRSs") (which include all HKFRSs, Hong Kong Accounting Standards ("HKASs") and Interpretations) issued by the Hong Kong Institute of Certified Public Accountants (the "HKICPA"), accounting principles generally accepted in Hong Kong and the disclosure requirements of the Hong Kong Companies Ordinance. They have been prepared under the historical cost convention, except for certain debtors which have been measured at fair value. These financial statements are presented in Hong Kong dollars and all values are rounded to the nearest thousand except when otherwise indicated.

1. 公司及集團資料

中國光大綠色環保有限公司(「本公司」)為一家於開曼群島註冊成立之有限公司。本公司之註冊辦事處位於Cricket Square, Hutchins Drive, PO Box 2681, Grand Cayman, KY1-1111, Cayman Islands。

年內,本公司及其附屬公司(統稱「本集團」)之主要業務為建造、生物質綜合利用項目運營(生物質直燃發電項目、生物質供熱項目、生物質效量等。 也以及生物質及垃圾發電一體化項目)、危廢及固廢處置項目運營(危廢填埋項目、危廢焚燒項目、一般工業固廢熱電聯供項目和物化及資源化利用項目)、環境修復項目運營及光伏發電及風電項目運營(光伏發電項目及風電項目)。

本公司之直接控股公司為中國光大綠色控股有限公司,其為於英屬維爾京群島註冊成立之有限責任公司。董事認為,本公司之最終控股實體為中國投資有限責任公司,其為於中國成立之實體。

2.1 編製基準

此等財務報表乃按照香港會計師公會(「香港會計師公會」)頒佈之香港財務報告準則(「香港財務報告準則」)(包括所有香港財務報告準則、香港會計準則(「香港會計準則」)及詮釋)、香港公認會計原則及香港公司條例的披露規定而編製。此等財務報表已根據歷史成本慣例編製,除若干已按公允值計量的應收賬款外。此等財務報表乃以港幣呈列,除另有指明外,所有數值均調整至最接近的千位數。

2.1 BASIS OF PREPARATION (Continued)

Basis of consolidation

The consolidated financial statements include the financial statements of the Group for the year ended 31 December 2021. A subsidiary is an entity (including a structured entity), directly or indirectly, controlled by the Company. Control is achieved when the Group is exposed, or has rights, to variable returns from its involvement with the investee and has the ability to affect those returns through its power over the investee (i.e., existing rights that give the Group the current ability to direct the relevant activities of the investee).

When the Company has, directly or indirectly, less than a majority of the voting or similar rights of an investee, the Group considers all relevant facts and circumstances in assessing whether it has power over an investee, including:

- (a) the contractual arrangement with the other vote holders of the investee;
- (b) rights arising from other contractual arrangements; and
- (c) the Group's voting rights and potential voting rights.

The financial statements of the subsidiaries are prepared for the same reporting period as the Company, using consistent accounting policies. The results of subsidiaries are consolidated from the date on which the Group obtains control and continue to be consolidated until the date that such control ceases.

Profit or loss and each component of other comprehensive income are attributed to the owners of the parent of the Group and to the non-controlling interests, even if this results in the non-controlling interests having a deficit balance. All intra-group assets and liabilities, equity, income, expenses and cash flows relating to transactions between members of the Group are eliminated in full on consolidation.

2.1 編製基準(續)

綜合基準

綜合財務報表包括本集團截至二零二一年十二月三十一日止年度之財務報表。附屬公司為本公司直接或間接控制之實體(包括結構性實體)。當本集團對被投資公司之業務之浮動回報承擔風險或享有權利以及能透過運用其對被投資公司的控制權(即本集團當時獲賦予可主導被投資公司相關活動之現有權利)影響該等回報時,即屬取得控制權。

倘本公司於被投資公司直接或間接擁有之 投票權或類似權利未能佔大多數,則本集 團於評估其是否擁有支配被投資公司之權 力時,會考慮一切相關事實及情況,包括:

- (a) 與被投資公司其他投票權持有人訂立 之合約安排;
- (b) 其他合約安排所產生之權利;及
- (c) 本集團之投票權及潛在投票權。

附屬公司之財務報表按本公司相同之報告 期間使用一致之會計政策編製。附屬公司 之業績自本集團取得控制權當日起綜合入 賬,並一直綜合入賬,直至有關控制權終止 之日為止。

損益及其他全面收入之各組成部分歸屬於 本集團母公司擁有人及非控股權益,即使 此舉會導致非控股權益出現虧絀結餘亦然。 所有集團內公司間之資產與負債、權益、 收入、支出以及與本集團成員公司之間的 交易有關的現金流量均於綜合賬目時悉數 抵銷。

2.1 BASIS OF PREPARATION (Continued)

Basis of consolidation (Continued)

The Group reassesses whether or not it controls an investee if facts and circumstances indicate that there are changes to one or more of the three elements of control described above. A change in the ownership interest of a subsidiary, without a loss of control, is accounted for as an equity transaction.

If the Group loses control over a subsidiary, it derecognises (i) the assets (including goodwill) and liabilities of the subsidiary, (ii) the carrying amount of any non-controlling interest and (iii) the cumulative translation differences recorded in equity; and recognises (i) the fair value of the consideration received, (ii) the fair value of any investment retained and (iii) any resulting surplus or deficit in profit or loss. The Group's share of components previously recognised in other comprehensive income is reclassified to profit or loss or retained profits, as appropriate, on the same basis as would be required if the Group had directly disposed of the related assets or liabilities.

2.2 CHANGES IN ACCOUNTING POLICIES AND 2.2 會計政策及披露事項變動 **DISCLOSURES**

The Group has adopted the following revised HKFRSs for the first time for the current year's financial statements.

Amendments to HKFRS 9.

- Phase 2

HKAS 39. HKFRS 7.

HKFRS 4 and HKFRS 16

Amendment to HKFRS 16

COVID-19-Related Rent Concessions beyond 30 June 2021 (early adopted)

Interest Rate Benchmark Reform

The Group has assessed that the adoption of the above revised standards has had no significant financial effect on these financial statements.

2.1 編製基準(續)

綜合基準(續)

倘事實及情況顯示上述三項控制權因素其 中一項或多項有變,屆時本集團便會重新 評估其是否仍然控制被投資公司。附屬公 司擁有權權益之變動(並無失去控制權)於 入賬時列作權益交易。

倘本集團失去一家附屬公司之控制權,便 會終止確認(i)該附屬公司之資產(包括商譽) 及負債,(ii)任何非控股權益之賬面值及(iii) 於權益內記錄之累計匯兑差額;及確認(i)已 收代價之公允值,(ii)任何仍然保留之投資之 公允值及(iii)損益表所列任何因此產生之盈 餘或虧絀。本集團所佔原先於其他全面收 入確認之部分會按假若本集團直接出售相 關資產或負債而須依據之同一基準重新分 類至損益表或保留盈利(視何者適用)。

本集團已於本年度之財務報表首次採納下 列經修訂香港財務報告準則。

香港財務報告準則

利率基準改革一第二期

第9號、香港會計準 則第39號、香港財務 報告準則第7號、 香港財務報告準則 第4號及香港財務 報告準則第16號

之修訂

香港財務報告準則第16號 之修訂

於二零二一年六月三十 日後與新冠病毒疫情 有關之租金優惠(提 早採納)

本集團已評估採納上述經修訂準則對此等 財務報表並無任何重大財務影響。

則第16號隨 附之示例及香 港會計準則第 41號之修訂1

Notes to the Financial Statements 財務報表附註

2.3 已頒佈但尚未生效之香港財務報

本集團並未於此等財務報表應用下列已頒 佈但尚未生效之新訂及經修訂香港財務報

告準則

告準則。

2.3 ISSUED BUT NOT YET EFFECTIVE HONG KONG FINANCIAL REPORTING STANDARDS

The Group has not applied the following new and revised HKFRSs, that have been issued but are not yet effective, in these financial statements.

Amendments to HKFRS 3	Reference to the Conceptual Framework ¹	香港財務報告準則第3 號之修訂	概念框架之提述1
Amendments to HKFRS 10 and HKAS 28 (2011)	Sale or Contribution of Assets between an Investor and its Associate or Joint Venture ³	香港財務報告準則 第10號及香港會計 準則第28號(二零 一一年)之修訂	投資者與其聯營 公司或合營企 業之間的資產 出售或注資 ³
HKFRS 17	Insurance Contracts ²	香港財務報告準則 第17號	保險合約2
Amendments to HKFRS 17	Insurance Contracts ^{2, 5}	香港財務報告準則 第17號之修訂	保險合約2、5
Amendments to HKAS 1	Classification of Liabilities as Current or Non-current ^{2, 4}	香港會計準則第1號之 修訂	負債分類為流動 或非流動 ^{2 ` 4}
Amendments to HKAS 1 and HKFRS Practice Statement 2	Disclosure of Accounting Policies ²	香港會計準則第1號及 香港財務報告準則 實物報告第2號之 修訂	會計政策披露2
Amendments to HKAS 8	Definition of Accounting Estimates ²	香港會計準則第8號之 修訂	會計估計的定義2
Amendments to HKFRS 17	Initial Application of HKFRS 17 and HKFRS 9 — Comparative Information ²	香港財務報告準則 第17號之修訂	首次應用香港財務報告準則第 17號及香港財務報告準則第 9號 - 比較 資料 ²
Amendments to HKAS 12	Deferred Tax related to Assets and Liabilities arising from a Single Transaction ²	香港會計準則第12號 之修訂	於單一交易中產 生的資產及負 債相關的遞延 税項 ²
Amendments to HKAS 16	Property, Plant and Equipment: Proceeds before Intended Use ¹	香港會計準則第16號 之修訂	物業、廠房及設 備:作擬定用 途前之所得款 項1
Amendments to HKAS 37	Onerous Contracts — Cost of Fulfilling a Contract ¹	香港會計準則第37號 之修訂	有償合約 — 履行 合約之成本 ¹
Annual Improvements to HKFRSs 2018–2020	Amendments to HKFRS 1, HKFRS 9, Illustrative Examples accompanying HKFRS 16, and HKAS 41 ¹	二零一八年至二零二零 年香港財務報告準 則之年度改進	香港財務報告準 則第1號、香 港財務報告準 則第9號、香 港財務報告準

166

2.3 ISSUED BUT NOT YET EFFECTIVE HONG KONG FINANCIAL REPORTING STANDARDS (Continued)

- ¹ Effective for annual periods beginning on or after 1 January 2022
- Effective for annual periods beginning on or after 1 January 2023
- No mandatory effective date yet determined but available for adoption
- As a consequence of the amendments to HKAS 1, Hong Kong Interpretation 5 Presentation of Financial Statements Classification by the Borrower of a Term Loan that Contains a Repayment on Demand Clause was revised in October 2020 to align the corresponding wording with no change in conclusion
- As a consequence of the amendments to HKFRS 17 issued in October 2020, HKFRS 4 was amended to extend the temporary exemption that permits insurers to apply HKAS 39 rather than HKFRS 9 for annual periods beginning before 1 January 2023

The Group is in the process of making an assessment of the impact of these new and revised HKFRSs upon initial application, but is not yet in a position to state whether these new and revised HKFRSs would have any significant impact on its financial performance and financial position.

2.4 SUMMARY OF SIGNIFICANT ACCOUNTING POLICIES

Investments in associates and joint ventures

An associate is an entity in which the Group has a long term interest of generally not less than 20% of the equity voting rights and over which it is in a position to exercise significant influence. Significant influence is the power to participate in the financial and operating policy decisions of the investee, but is not control or joint control over those policies.

A joint venture is a type of joint arrangement whereby the parties that have joint control of the arrangement have rights to the net assets of the joint venture. Joint control is the contractually agreed sharing of control of an arrangement, which exists only when decisions about the relevant activities require the unanimous consent of the parties sharing control.

2.3 已頒佈但尚未生效之香港財務報 告準則(續)

- 1 於二零二二年一月一日或之後開始之年度 期間生效
- ² 於二零二三年一月一日或之後開始之年度 期間生效
- 3 尚未確定強制生效日期,惟已可供採納
- 4 由於香港會計準則第1號之修訂,香港詮 釋第5號*呈列財務報表 - 借款人對包含 按要求償還條款之有期貸款之分類*於二零 二零年十月修訂,以使相應的措詞保持一 致,但結論不變
- b 由於二零二零年十月頒佈之香港財務報告 準則第17號之修訂,香港財務報告準則第 4號作出修訂,以擴大臨時豁免範圍,允 許保險公司於二零二三年一月一日之前開 始之年度期間採用香港會計準則第39號而 非香港財務報告準則第9號

本集團正在評估首次應用該等新訂及經修 訂香港財務報告準則之影響,但尚未可聲 明該等新訂及經修訂香港財務報告準則是 否會對其財務表現及財務狀況造成任何重 大影響。

2.4 重大會計政策概要

於聯營公司及合營企業之投資

聯營公司為本集團於其中擁有長期權益(一般不少於20%股本投票權),並可藉此對其行使重大影響力之實體。重大影響力為參與被投資公司財務及經營政策決定之權力,惟並非控制或共同控制該等政策。

合營企業為一項合營安排,對安排擁有共同控制權之訂約方據此對合營企業之淨資產擁有權利。共同控制指按照合約協定對一項安排所共有之控制權,共同控制僅在有關活動要求享有控制權之訂約方作出一致同意之決定時存在。

2.4 SUMMARY OF SIGNIFICANT ACCOUNTING POLICIES (Continued)

Investments in associates and joint ventures (Continued)

The Group's investments in associates and joint ventures are stated in the consolidated statement of financial position at the Group's share of net assets under the equity method of accounting, less any impairment losses.

The Group's share of the post-acquisition results and other comprehensive income of associates and joint ventures is included in the consolidated statement of profit or loss and the consolidated statement of comprehensive income, respectively. In addition, when there has been a change recognised directly in the equity of the associate or joint venture, the Group recognises its share of any changes, when applicable, in the consolidated statement of changes in equity. Unrealised gains and losses resulting from transactions between the Group and its associates or joint ventures are eliminated to the extent of the Group's investments in the associates or joint ventures, except where unrealised losses provide evidence of an impairment of the assets transferred. Goodwill arising from the acquisition of associates or joint ventures is included as part of the Group's investments in associates or joint ventures.

If an investment in an associate becomes an investment in a joint venture or vice versa, the retained interest is not remeasured. Instead, the investment continues to be accounted for under the equity method. In all other cases, upon loss of significant influence over the associate or joint control over the joint venture, the Group measures and recognises any retained investment at its fair value. Any difference between the carrying amount of the associate or joint venture upon loss of significant influence or joint control and the fair value of the retained investment and proceeds from disposal is recognised in profit or loss.

2.4 重大會計政策概要(續)

於聯營公司及合營企業之投資(續)

本集團於聯營公司及合營企業之投資乃按 權益會計法,以本集團應佔淨資產減任何 耗損虧損於綜合財務狀況表內列賬。

本集團應佔聯營公司及合營企業收購後業 績及其他全面收入分別計入綜合損益表聯 綜合全面收益表。此外,倘直接確認於聯 公司或合營企業的權益發生變化, 經營企業的權益變動表(如適用)確認於集化 相應份額。本集團與其聯營公司或合營企業的 大變現損益對銷, 大變現虧損可證明之 於聯營公司或合營企業的 大變現虧損可證明之之 於聯營公司或合營企業所產生 於聯營公司或合營企業所 於聯營公司或合營企業 於聯營公司或合營企業 於聯營公司或合營企業 於聯營公司或合營企業 於聯營公司或合營企業 於聯營公司或合營企業 於學計入本集團於聯營公司或合營企業 投資的一部分。

倘於聯營公司之投資成為於合營企業之投資(反之亦然),保留權益不獲重新計量。 取而代之,投資繼續以權益法入賬。於所有 其他情況下,於失去對聯營公司之重大影響力或對合營企業之共同控制權時,本集 團會按公允值計量並確認任何保留投資 於失去重大影響力或共同控制權時,聯營 公司或合營企業之賬面值與保留投資公允 值及出售所得款項之任何差額於損益中確 認。

2.4 SUMMARY OF SIGNIFICANT ACCOUNTING POLICIES (Continued)

Business combinations and goodwill

Business combinations are accounted for using the acquisition method. The consideration transferred is measured at the acquisition date fair value which is the sum of the acquisition date fair values of assets transferred by the Group, liabilities assumed by the Group to the former owners of the acquiree and the equity interests issued by the Group in exchange for control of the acquiree. For each business combination, the Group elects whether to measure the non-controlling interests in the acquiree that are present ownership interests and entitle their holders to a proportionate share of net assets in the event of liquidation at fair value or at the proportionate share of the acquiree's identifiable net assets. All other components of non-controlling interests are measured at fair value. Acquisition-related costs are expensed as incurred.

The Group determines that it has acquired a business when the acquired set of activities and assets includes an input and a substantive process that together significantly contribute to the ability to create outputs.

When the Group acquires a business, it assesses the financial assets and liabilities assumed for appropriate classification and designation in accordance with the contractual terms, economic circumstances and pertinent conditions as at the acquisition date. This includes the separation of embedded derivatives in host contracts of the acquiree.

If the business combination is achieved in stages, the previously held equity interest is remeasured at its acquisition date fair value and any resulting gain or loss is recognised in profit or loss.

Any contingent consideration to be transferred by the acquirer is recognised at fair value at the acquisition date. Contingent consideration classified as an asset or liability is measured at fair value with changes in fair value recognised in profit or loss. Contingent consideration that is classified as equity is not remeasured and subsequent settlement is accounted for within equity.

2.4 重大會計政策概要(續)

業務合併及商譽

倘活動及資產收購集合包括合共對創造產 出的能力作出重大貢獻的投入及實質性過程,本集團釐定其已收購一項業務。

當本集團收購一項業務時,會根據合約條 款、收購日期的經濟環境及相關條件,評估 將承擔的金融資產及負債,以作出適合的 分類及標示,其中包括將被收購方訂立的 主合約的嵌入式衍生工具進行分離。

倘若業務合併分階段完成,則本集團以往 持有之股權按收購日期之公允值重新計算, 並將因此而產生之收益或虧損計入損益。

任何將由收購方轉讓之或然代價按公允值 於收購日期確認。或然代價(分類為資產或 負債)按公允值計量,而公允值變動於損益 確認。分類作權益之或然代價不會重新計 量,其後結算乃於權益入賬。

2.4 SUMMARY OF SIGNIFICANT ACCOUNTING POLICIES (Continued)

Business combinations and goodwill (Continued)

Goodwill is initially measured at cost, being the excess of the aggregate of the consideration transferred, the amount recognised for non-controlling interests and any fair value of the Group's previously held equity interests in the acquiree over the identifiable assets acquired and liabilities assumed. If the sum of this consideration and other items is lower than the fair value of the net assets acquired, the difference is, after reassessment, recognised in profit or loss as a gain on bargain purchase.

After initial recognition, goodwill is measured at cost less any accumulated impairment losses. Goodwill is tested for impairment annually or more frequently if events or changes in circumstances indicate that the carrying value may be impaired. The Group performs its annual impairment test of goodwill as at 31 December. For the purpose of impairment testing, goodwill acquired in a business combination is, from the acquisition date, allocated to each of the Group's cash-generating units, or groups of cash-generating units, that are expected to benefit from the synergies of the combination, irrespective of whether other assets or liabilities of the Group are assigned to those units or groups of units.

Impairment is determined by assessing the recoverable amount of the cash-generating unit (group of cash-generating units) to which the goodwill relates. Where the recoverable amount of the cash-generating unit (group of cash-generating units) is less than the carrying amount, an impairment loss is recognised. An impairment loss recognised for goodwill is not reversed in a subsequent period.

Where goodwill has been allocated to a cash-generating unit (or group of cash-generating units) and part of the operation within that unit is disposed of, the goodwill associated with the operation disposed of is included in the carrying amount of the operation when determining the gain or loss on the disposal. Goodwill disposed of in these circumstances is measured based on the relative value of the operation disposed of and the portion of the cash-generating unit retained.

2.4 重大會計政策概要(續)

業務合併及商譽(續)

商譽初步按成本計量,即所轉讓總代價、 非控股權益確認的金額及本集團過往持有 被收購方股權之公允值的總額,超出所收 購可辨別資產及所承擔負債之差額。如總 代價與其他項目的總和低於所收購資產淨 值之公允值,於重新評估後的差額將於損 益中確認為議價購買之收益。

於初始確認後,商譽按成本減任何累計耗損虧損列賬。商譽會每年進行耗損測試或於發生事件或情況變動顯示賬面值可能耗損時會更頻密地進行耗損測試。本集損制試時,業務合併中收購已期起分配至預期可透過合的協同效益獲利的各現金產生單位或一組資產或負債已分配至該等單位或單位組別。

耗損乃透過評估商譽有關之現金產生單位 (一組現金產生單位)之可收回金額釐定。 倘現金產生單位(一組現金產生單位)之可 收回金額低於賬面值,則確認耗損虧損。 就商譽確認之耗損虧損不會於其後期間撥 回。

倘商譽被分配至現金產生單位(或一組現金產生單位),而該單位部分業務被出售,則於釐定出售損益時,所出售業務之相關商譽將計入業務之賬面值。在此情況下,出售之商譽根據所出售業務之相關價值及所保留現金產生單位部分計量。

170

2.4 SUMMARY OF SIGNIFICANT ACCOUNTING 2.4 重大會計政策概要(續) POLICIES (Continued)

Fair value measurement

Fair value is the price that would be received to sell an asset or paid to transfer a liability in an orderly transaction between market participants at the measurement date. The fair value measurement is based on the presumption that the transaction to sell the asset or transfer the liability takes place either in the principal market for the asset or liability, or in the absence of a principal market, in the most advantageous market for the asset or liability. The principal or the most advantageous market must be accessible by the Group. The fair value of an asset or a liability is measured using the assumptions that market participants would use when pricing the asset or liability, assuming that market participants act in their economic best interest.

A fair value measurement of a non-financial asset takes into account a market participant's ability to generate economic benefits by using the asset in its highest and best use or by selling it to another market participant that would use the asset in its highest and best use.

The Group uses valuation techniques that are appropriate in the circumstances and for which sufficient data are available to measure fair value, maximising the use of relevant observable inputs and minimising the use of unobservable inputs.

公允值計量

公允值為市場參與者間於計量日期進行的 有序交易中,出售資產所收取或轉讓負債 所支付之價格。公允值根據出售資產或轉 讓負債的交易於該資產或負債的主要市場, 或在無主要市場的情況下,則於對該資產 或負債最有利的市場進行之假設計量。本 集團必須可於該主要市場或最有利市場進 行交易。資產或負債的公允值乃採用市場 參與者為資產或負債定價時所用的假設計 量,即假設市場參與者按其最佳經濟利益 行事。

非金融資產的公允值計量會計及市場參與 者透過使用其資產的最高及最佳用途或透 過將資產出售予將使用其最高及最佳用途 的另一名市場參與者而能夠產生經濟利益 的能力。

本集團採用在各情況下適當的估值技術, 而其有足夠數據以計量公允值,以盡量使 用相關可觀察輸入數據及盡量避免使用不 可觀察輸入數據。

2.4 SUMMARY OF SIGNIFICANT ACCOUNTING POLICIES (Continued)

Fair value measurement (Continued)

All assets and liabilities for which fair value is measured or disclosed in the financial statements are categorised within the fair value hierarchy, described as follows, based on the lowest level input that is significant to the fair value measurement as a whole:

- Level 1 based on quoted prices (unadjusted) in active markets for identical assets or liabilities
- Level 2 based on valuation techniques for which the lowest level input that is significant to the fair value measurement is observable, either directly or indirectly
- Level 3 based on valuation techniques for which the lowest level input that is significant to the fair value measurement is unobservable

For assets and liabilities that are recognised in the financial statements on a recurring basis, the Group determines whether transfers have occurred between levels in the hierarchy by reassessing categorisation (based on the lowest level input that is significant to the fair value measurement as a whole) at the end of each reporting period.

Impairment of non-financial assets

Where an indication of impairment exists, or when annual impairment testing for an asset is required (other than inventories, contract assets, deferred tax assets and financial assets), the asset's recoverable amount is estimated. An asset's recoverable amount is the higher of the asset's or cash-generating unit's value in use and its fair value less costs of disposal, and is determined for an individual asset, unless the asset does not generate cash inflows that are largely independent of those from other assets or groups of assets, in which case the recoverable amount is determined for the cash-generating unit to which the asset belongs. In testing a cash-generating unit for impairment, a portion of the carrying amount of a corporate asset (e.g., a headquarters building) is allocated to an individual cash-generating unit if it can be allocated on a reasonable and consistent basis or, otherwise, to the smallest group of cash-generating units.

2.4 重大會計政策概要(續)

公允值計量(續)

所有於財務報表中計量或披露公允值的資 產及負債,乃按對整體公允值計量而言屬 重大的最低層級輸入數據根據下述的公允 值層級分類:

- 第一級 基於相同資產或負債於活躍 市場之報價(未經調整)
- 第二級 基於估值技術,其所使用之 對公允值計量而言屬重大之 最低層級輸入數據乃為直接 或間接觀察所得
- 第三級 基於估值技術,其所使用之 對公允值計量而言屬重大之 最低層級輸入數據乃不可觀 察

就於財務報表內按經常性基準確認的資產 及負債而言,本集團於各報告期末按對整 體公允值計量而言屬重大的最低級別輸入 值重新評估分類,以釐定各公允值等級之 間是否出現轉撥。

非金融資產耗損

除存貨、合約資產、遞延稅項資產及金融資產外,倘資產出現任何耗損跡象或須建。 每年測試耗損,將估計資產之可收回金額乃按資產或現金產生 位之使用價值或公允值減出售成本開門 位之較高者計算,而個別資產須大人 性倘資產並不產生明顯獨立於其他人屬 產生單位的耗損時,倘公司資產所 建單位的耗損時,倘公司資產(如基準付 樓)的一部分賬面值可按合理及一致基準付 以分配,則其可分配予個別現金產生單位。 不則將分配至最小組別的現金產生單位。

2.4 SUMMARY OF SIGNIFICANT ACCOUNTING 2.4 重大會計政策概要(續) POLICIES (Continued)

Impairment of non-financial assets (Continued)

An impairment loss is recognised only if the carrying amount of an asset exceeds its recoverable amount. In assessing value in use, the estimated future cash flows are discounted to their present value using a pre-tax discount rate that reflects current market assessments of the time value of money and the risks specific to the asset. An impairment loss is charged to the statement of profit or loss in the period in which it arises in those expense categories consistent with the function of the impaired asset.

An assessment is made at the end of each reporting period as to whether there is an indication that previously recognised impairment losses may no longer exist or may have decreased. If such an indication exists, the recoverable amount is estimated. A previously recognised impairment loss of an asset other than goodwill is reversed only if there has been a change in the estimates used to determine the recoverable amount of that asset, but not to an amount higher than the carrying amount that would have been determined (net of any depreciation/amortisation) had no impairment loss been recognised for the asset in prior years. A reversal of such an impairment loss is credited to the statement of profit or loss in the period in which it arises.

Related parties

or

A party is considered to be related to the Group if:

- (a) the party is a person or a close member of that person's family and that person:
 - has control or joint control over the Group; (i)
 - (ii) has significant influence over the Group; or
 - is a member of the key management personnel (iii) of the Group or of a parent of the Group;

非金融資產耗損(續)

僅在資產賬面值超出其可收回金額之情況 下,方會確認耗損虧損。在評估使用價值 時,估計日後現金流量乃根據除稅前貼現 率貼現至現值,而該貼現率須能反映市場 現行對款項的時間價值及資產獨有風險之 評估。耗損虧損於其產生期間自損益表中 扣除,並計入與耗損資產之功能一致之有 關費用類別內。

於各報告期末,將評估有否跡象顯示早前 確認之耗損虧損可能不再存在或已減少。 倘出現有關跡象,則估計可收回金額。早前 就商譽以外資產確認之耗損虧損,僅在用 以釐定該資產可收回金額之估計金額出現 變動時方會撥回,然而,有關金額不得高於 倘於過往年度並無就資產確認耗損虧損而 應釐定之賬面值(扣除任何折舊/攤銷)。 撥回有關耗損虧損於產生期間計入損益表。

關聯人士

下列人士被視為與本集團有關聯:

- 倘屬以下人士,則該人士或其近親家 (a) 庭成員與本集團有關連:
 - 擁有本集團之控制權或共同控 (i) 制權;
 - 對本集團有重大影響力;或 (ii)
 - 為本集團或本集團母公司之主 (iii) 要管理人員成員;

或

2.4 SUMMARY OF SIGNIFICANT ACCOUNTING 2.4 重大會計政策概要(續) POLICIES (Continued)

Related parties (Continued)

- the party is an entity where any of the following conditions applies:
 - (i) the entity and the Group are members of the same group;
 - (ii) one entity is an associate or joint venture of the other entity (or of a parent, subsidiary or fellow subsidiary of the other entity);
 - the entity and the Group are joint ventures of the (iii) same third party;
 - one entity is a joint venture of a third entity and (iv)the other entity is an associate of the third entity;
 - the entity is a post-employment benefit plan for the benefit of employees of either the Group or an entity related to the Group;
 - the entity is controlled or jointly controlled by a (∨i) person identified in (a);
 - (vii) a person identified in (a)(i) has significant influence over the entity or is a member of the key management personnel of the entity (or of a parent of the entity); and
 - (viii) the entity, or any member of a group of which it is a part, provides key management personnel services to the Group or to the parent of the Group.

關聯人士(續)

- (b) 倘符合下列任何條件,則某實體為與 本集團有關聯:
 - 該實體及本集團為同一集團之 成員公司;
 - 其中一個實體為另一實體(或其 (ii) 他實體的母公司、附屬公司或 同系附屬公司)之聯營公司或合 營企業;
 - 該實體及本集團均為相同第三 (iii) 方之合營企業;
 - 其中一個實體為第三方實體之 (iv)合營企業,而另一實體為該第 三方實體之聯營公司;
 - 該實體為提供福利予本集團僱 員或本集團關聯實體僱員之僱 員離職後福利計劃;
 - 該實體受(a)所識別之人士控制 (∨i) 或共同控制;
 - (vii) 於(a)(i)所識別並對實體有重大影 響力之人士,或是該實體(或該 實體之母公司)之主要管理人 員;及
 - (viii) 實體、或一家集團之任何成員 公司(為集團之一部分)向本集 團或本集團之母公司提供主要 管理人員服務。

2.4 SUMMARY OF SIGNIFICANT ACCOUNTING 2.4 重大會計政策概要(續) POLICIES (Continued)

Property, plant and equipment and depreciation

Property, plant and equipment, other than construction in progress, are stated at cost less accumulated depreciation and any impairment losses. The cost of an item of property, plant and equipment comprises its purchase price and any directly attributable costs of bringing the asset to its working condition and location for its intended use.

Expenditure incurred after items of property, plant and equipment have been put into operation, such as repairs and maintenance, is normally charged to the statement of profit or loss in the period in which it is incurred. In situations where the recognition criteria are satisfied, the expenditure for a major inspection is capitalised in the carrying amount of the asset as a replacement. Where significant parts of property, plant and equipment are required to be replaced at intervals, the Group recognises such parts as individual assets with specific useful lives and depreciates them accordingly.

Depreciation is calculated to write off the cost of items of property, plant and equipment, less their estimated residual value, if any, using the straight-line method over their estimated useful lives as follows:

- Buildings situated on leasehold land are depreciated over the shorter of the unexpired term of lease and their estimated useful lives, from 20 to 50 years after the date of completion.

 Plant and machinery 5 to 25 years

 Leasehold improvements 10 years or over the remaining term of the

lease, if shorter

- Other properties leased for 3 to 22 years own use carried at cost

 Furniture and fixtures 5 to 10 years

- Motor vehicles, electronic 3 to 12 years equipment and others

物業、廠房及設備以及折舊

除在建工程外,物業、廠房及設備乃按成本 減累計折舊及任何耗損虧損入賬。物業、 廠房及設備項目之成本包括其購買價及任 何使其達至營運狀況及地點作擬定用途之 直接應佔成本。

物業、廠房及設備項目投入運作後所產生 之支出(例如:維修保養),一般於其產生 期間在損益表中扣除。倘符合確認條件, 則重大檢查支出會於資產賬面值中資本化 作為置換。倘須定期置換物業、廠房及設備 之重大部分,則本集團會將該等部分確認 為有特定可使用年期之個別資產,並相應 作出折舊。

物業、廠房及設備項目乃使用直線法按其 估計可使用年期減去其估計剩餘價值(如 有)以撇銷其成本值計算折舊,詳情如下:

一 位於租賃土地之上的樓宇乃按未屆滿租 賃年期或估計可使用年期(即完工日期 起計20至50年)(以較短者為準)計算折 舊。

- 廠房及機器 5至25年

- 租賃物業裝修 10年或剩餘租賃年

期(以較短者為準)

- 其他按成本計量 3至22年 之自用租賃物業

- 傢俬及裝置 5至10年

一 汽車、電子設備 3至12年 及其他

2.4 SUMMARY OF SIGNIFICANT ACCOUNTING POLICIES (Continued)

Property, plant and equipment and depreciation (Continued)

Where parts of an item of property, plant and equipment have different useful lives, the cost of that item is allocated on a reasonable basis among the parts and each part is depreciated separately. Residual values, useful lives and the depreciation method are reviewed, and adjusted if appropriate, at least at each financial year end.

An item of property, plant and equipment including any significant part initially recognised is derecognised upon disposal or when no future economic benefits are expected from its use or disposal. Any gain or loss on disposal or retirement recognised in the statement of profit or loss in the year the asset is derecognised is the difference between the net sales proceeds and the carrying amount of the relevant asset.

Construction in progress is stated at cost less any impairment losses, and is not depreciated. Cost comprises the direct costs of construction and capitalised borrowing costs on related borrowed funds during the period of construction. Construction in progress is reclassified to the appropriate category of property, plant and equipment when completed and ready for use.

Intangible assets (other than goodwill)

Intangible assets acquired separately are measured on initial recognition at cost. The cost of intangible assets acquired in a business combination is the fair value at the date of acquisition. The useful lives of intangible assets are assessed to be either finite or indefinite. Intangible assets with finite lives are subsequently amortised over the useful economic life and assessed for impairment whenever there is an indication that the intangible asset may be impaired. The amortisation period and the amortisation method for an intangible asset with a finite useful life are reviewed at least at each financial year end.

2.4 重大會計政策概要(續)

物業、廠房及設備以及折舊(續)

倘物業、廠房及設備項目各部分具有不同 之可使用年期,則該項目之成本將合理分 配至各部分,而各部分將個別折舊。剩餘價 值、可使用年期及折舊方法至少於各財政 年度年結日審閱,並作出調整(倘適用)。

物業、廠房及設備項目(包括初始確認之任何重大部分)於出售時或預期日後使用或出售該項目不會產生經濟利益時終止確認。 於資產終止確認之年度在損益表就出售或廢棄資產而確認之任何收益或虧損為有關資產出售所得款項淨額與賬面值間之差額。

在建工程按成本值減去任何耗損虧損列賬, 且不予折舊。成本包括直接建造成本及於 施工期間內相關借入資金之資本化借貸成 本。在建工程在竣工及可投入使用時重新 分類至物業、廠房及設備之合適類別。

無形資產(商譽除外)

個別收購所得之無形資產於初始確認時按 成本值計量。於業務合併收購所得之無形 資產之成本指收購當日之公允值。無形資 產之可使用年期可評定為有限期或無限期。 具有有限可使用年期之無形資產其後於可 使用經濟年期攤銷,並於無形資產可能出 現耗損跡象時評估耗損。具有有限可使用 年期之無形資產之攤銷期及攤銷方法至少 須於各個財政年度年結日進行審閱。

2.4 SUMMARY OF SIGNIFICANT ACCOUNTING 2.4 重大會計政策概要(續) POLICIES (Continued)

Intangible assets (other than goodwill) (Continued)

The following intangible assets are amortised from the date they are available for use and their estimated useful lives are as follows:

Integrated biomass utilisation project 30 to 50 years

operating rights

Hazardous and solid waste treatment 20 to 30 years

project operating rights

Licences 6 to 10 years

Technologies 8 years Backlog contracts 2 years

An intangible asset is derecognised on disposal or when no future economic benefits are expected from its use or disposal. Any gain or loss on disposal or retirement recognised in the statement of profit or loss in the year the intangible asset is derecognised is the difference between the net sale proceeds and the carrying amount of the relevant intangible asset.

Leases

The Group assesses at contract inception whether a contract is, or contains, a lease. A contract is, or contains, a lease if the contract conveys the right to control the use of an identified asset for a period of time in exchange for consideration.

物業、廠房及設備以及折舊(續)

下列無形資產自其可供使用日期起攤銷, 而其估計可使用年期如下:

生物質綜合利用項目經營權 30至50年

危廢及固廢處置項目經營權 20至30年

牌照 6至10年 技術 8年 未完成合約 2年

無形資產於出售時或當預期日後使用或出 售不會產生經濟利益時終止確認。於無形 資產終止確認年度在損益表就出售或報廢 無形資產而確認之任何收益或虧損為有關 無形資產之出售所得款項淨額與賬面值之 差額。

租賃

本集團會於合約開始時評估該合約是否屬 租賃或包含租賃。倘合約透過轉易已識別 資產在一段時間內的用途控制權來換取代 價,該合約即屬租賃或包含租賃。

2.4 SUMMARY OF SIGNIFICANT ACCOUNTING POLICIES (Continued)

Leases (Continued)

Group as a lessee

The Group applies a single recognition and measurement approach for all leases, except for short-term leases and leases of low-value assets. The Group recognises lease liabilities to make lease payments and right-of-use assets representing the right to use the underlying assets.

At inception or on reassessment of a contract that contains a lease component and non-lease component(s), the Group adopts the practical expedient not to separate non-lease component(s) and to account for the lease component and the associated non-lease component(s) (e.g., property management services for leases of properties) as a single lease component.

(a) Right-of-use assets

Right-of-use assets are recognised at the commencement date of the lease (that is the date the underlying asset is available for use). Right-of-use assets are measured at cost, less any accumulated depreciation and any impairment losses, and adjusted for any remeasurement of lease liabilities. The cost of right-of-use assets includes the amount of lease liabilities recognised, initial direct costs incurred, and lease payments made at or before the commencement date less any lease incentives received. Where applicable, the cost of a right-of-use asset also includes an estimate of costs to dismantle and remove the underlying asset or to restore the underlying asset or the site on which it is located. Right-of-use assets are depreciated on a straight-line basis over the shorter of the lease terms and the estimated useful lives of the assets as follows:

Leasehold land 10 to 50 years Buildings 20 to 30 years

If ownership of the leased asset transfers to the Group by the end of the lease term or the cost reflects the exercise of a purchase option, depreciation is calculated using the estimated useful life of the asset.

2.4 重大會計政策概要(續)

租賃(續)

本集團作為承租人

本集團對所有租賃採用單一確認及計量法, 惟短期租賃及低價值資產租賃除外。本集 團會確認作出租賃付款之租賃負債及使用 權資產(即使用相關資產之權利)。

在包含租賃部分及非租賃部分之合約開始 時或重新評估時,本集團應用可行權宜處 理方法,不予分開非租賃部分,並把租賃部 分及相關非租賃部分(例如:物業租賃之物 業管理服務)作為一個單一租賃部分入賬處 理。

(a) 使用權資產

租賃土地 10至50年 樓宇 20至30年

如租賃資產擁有權會於租期結束時轉 歸本集團,又或成本反映行使購買選 擇權,便會使用有關資產之估計可使 用年期計算折舊。

2.4 SUMMARY OF SIGNIFICANT ACCOUNTING 2.4 重大會計政策概要(續) POLICIES (Continued)

Leases (Continued)

Group as a lessee (Continued)

(b) Lease liabilities

Lease liabilities are recognised at the commencement date of the lease at the present value of lease payments to be made over the lease term. The lease payments include fixed payments (including in-substance fixed payments) less any lease incentives receivable, variable lease payments that depend on an index or a rate, and amounts expected to be paid under residual value guarantees. The lease payments also include the exercise price of a purchase option reasonably certain to be exercised by the Group and payments of penalties for termination of a lease, if the lease term reflects the Group exercising the option to terminate the lease. The variable lease payments that do not depend on an index or a rate are recognised as an expense in the period in which the event or condition that triggers the payment occurs.

In calculating the present value of lease payments, the Group uses its incremental borrowing rate at the lease commencement date because the interest rate implicit in the lease is not readily determinable. After the commencement date, the amount of lease liabilities is increased to reflect the accretion of interest and reduced for the lease payments made. In addition, the carrying amount of lease liabilities is remeasured if there is a modification, a change in the lease term, a change in lease payments (e.g., a change to future lease payments resulting from a change in an index or rate) or a change in assessment of an option to purchase the underlying asset.

租賃(續)

本集團作為承租人(續)

(b) 租賃負債

本集團於租賃開始日期按租期內須作 出之租賃付款現值確認租賃負債。租 賃付款包括定額付款(包括實質定額 款項)減去任何應收租賃獎勵、取決 於指數或利率之可變租賃付款以及預 期根據剩餘價值擔保須予支付之金 額。租賃付款亦包括合理確定本集團 將予行使之購買選擇權之行使價及有 關終止租賃之罰款(如租期反映本集 團行使終止租賃選擇權)。並不取決 於指數或利率之可變租賃付款在觸發 付款之事件或情況發生之期間確認為 開支。

在計算租賃款項之現值時,由於租賃 內含利率不易釐定,故此本集團使用 租賃開始日期之遞增借貸利率計算。 於租賃開始日期後,租賃負債金額之 增加反映利息之增長,其減少則關乎 已作出之租賃付款。此外,倘出現修 改、租期變動、租賃款項變動(指數 或利率變動導致未來租賃款項變 動)、或購買相關資產之選擇權之評 估有變,便會重新計量租賃負債之賬 面值。

2.4 SUMMARY OF SIGNIFICANT ACCOUNTING POLICIES (Continued)

Leases (Continued)

Group as a lessee (Continued)

(c) Short-term leases and leases of low-value assets

The Group applies the short-term lease recognition exemption to its short-term leases of machinery and equipment (that is those leases that have a lease term of 12 months or less from the commencement date and do not contain a purchase option). It also applies the recognition exemption for leases of low-value assets to leases of office equipment and laptop computers that are considered to be of low value.

Lease payments on short-term leases and leases of low-value assets are recognised as an expense on a straight-line basis over the lease term.

Investments and other financial assets

Initial recognition and measurement

Financial assets are classified, at initial recognition, as subsequently measured at amortised cost and fair value through other comprehensive income.

The classification of financial assets at initial recognition depends on the financial asset's contractual cash flow characteristics and the Group's business model for managing them. With the exception of debtors that do not contain a significant financing component or for which the Group has applied the practical expedient of not adjusting the effect of a significant financing component, the Group initially measures a financial asset at its fair value plus in the case of a financial asset not at fair value through profit or loss, transaction costs. Debtors that do not contain a significant financing component or for which the Group has applied the practical expedient are measured at the transaction price determined under HKFRS 15 in accordance with the policies set out for "Revenue recognition" below.

2.4 重大會計政策概要(續)

租賃(續)

本集團作為承租人(續)

(c) 短期租賃及低價值資產租賃

本集團對機器及設備短期租賃(即自租賃開始日期起計租期為十二個月或以下,並且不包含購買選擇權的租賃)應用短期租賃確認豁免。其亦將低價值資產租賃確認豁免應用於被視為低價值的辦公設備及便攜式電腦租賃。

短期租賃及低價值資產租賃之租賃款 項按直線法於租期內確認為開支。

投資及其他金融資產

初始確認及計量

金融資產於初始確認時分類,其後按攤銷 成本及按公允值計入其他全面收入計量。

金融資產於初始確認時之分類取決於有關 金融資產之合約現金流量特徵及本集團管 理有關金融資產之業務模式。除了並無無 大融資成份之應收賬款或本集團已對其成份 之態響作出調整之應收賬款外,本值 之影響作出調整之應收賬款外,本值 損益之金融資產)交易成本計量金融資產的 並無重大融資成份之應收賬款或本集計 資惠 對其應用可行權宜處理方法之應收賬款財 按照下文「收益確認」所載政策根據香港 務報告準則第15號釐定之交易價格計量。

2.4 SUMMARY OF SIGNIFICANT ACCOUNTING POLICIES (Continued)

Investments and other financial assets (Continued)

Initial recognition and measurement (Continued)

In order for a financial asset to be classified and measured at amortised cost or fair value through other comprehensive income, it needs to give rise to cash flows that are solely payments of principal and interest ("SPPI") on the principal amount outstanding. Financial assets with cash flows that are not SPPI are classified and measured at fair value through profit or loss, irrespective of the business model.

The Group's business model for managing financial assets refers to how it manages its financial assets in order to generate cash flows. The business model determines whether cash flows will result from collecting contractual cash flows, selling the financial assets, or both. Financial assets classified and measured at amortised cost are held within a business model with the objective to hold financial assets in order to collect contractual cash flows, while financial assets classified and measured at fair value through other comprehensive income are held within a business model with the objective of both holding to collect contractual cash flows and selling. Financial assets which are not held within the aforementioned business models are classified and measured at fair value through profit or loss.

All regular way purchases and sales of financial assets are recognised on the trade date, that is, the date that the Group commits to purchase or sell the asset. Regular way purchases or sales are purchases or sales of financial assets that require delivery of assets within the period generally established by regulation or convention in the marketplace.

2.4 重大會計政策概要(續)

投資及其他金融資產(續)

初始確認及計量(續)

就按攤銷成本或按公允值計入其他全面收入分類及計量之金融資產而言,其產生之現金流量必需為純粹就未償還本金而支付之本金及利息(「SPPI」)。如金融資產所產生之現金流量並非純粹就未償還本金而支付之本金及利息,則按公允值計入損益分類及計量,而不論其業務模式。

所有一般買賣之金融資產於交易日確認, 即本集團承諾購買或出售該資產之日。一 般買賣指須按照市場一般設立之規定或慣 例在一定期間內交付資產之金融資產買賣。

2.4 SUMMARY OF SIGNIFICANT ACCOUNTING POLICIES (Continued)

Investments and other financial assets (Continued)

Subsequent measurement

The subsequent measurement of financial assets depends on their classification as follows:

Financial assets at amortised cost (debt instruments)

Financial assets at amortised cost are subsequently measured using the effective interest method and are subject to impairment. Gains and losses are recognised in the statement of profit or loss when the asset is derecognised, modified or impaired.

Financial assets at fair value through other comprehensive income (debt instruments)

For debt investments at fair value through other comprehensive income, interest income, foreign exchange revaluation and impairment losses or reversals are recognised in the statement of profit or loss and computed in the same manner as for financial assets measured at amortised cost. The remaining fair value changes are recognised in other comprehensive income. Upon derecognition, the cumulative fair value change recognised in other comprehensive income is recycled to the statement of profit or loss.

Derecognition of financial assets

A financial asset (or, where applicable, a part of a financial asset or part of a group of similar financial assets) is primarily derecognised (i.e., removed from the Group's consolidated statement of financial position) when:

- the rights to receive cash flows from the asset have expired; or
- the Group has transferred its rights to receive cash flows from the asset or has assumed an obligation to pay the received cash flows in full without material delay to a third party under a "pass-through" arrangement; and either (a) the Group has transferred substantially all the risks and rewards of the asset, or (b) the Group has neither transferred nor retained substantially all the risks and rewards of the asset, but has transferred control of the asset.

2.4 重大會計政策概要(續)

投資及其他金融資產(續)

其後計量

金融資產之其後計量取決於其分類,現載 列如下:

按攤銷成本計算之金融資產(債務工具)

按攤銷成本計算之金融資產其後按實際利息法計量,並須計提耗損。當終止確認或修訂有關資產或有關資產出現耗損時,便會在損益表確認盈虧。

按公允值計入其他全面收入之金融資產(債務工具)

對於按公允值計入其他全面收入之債務投資而言,利息收入、外匯重估及耗損虧損或轉撥於損益表確認,其計算方式與按攤銷成本計算之金融資產相同。餘下公允值變動於其他全面收入確認。於終止確認時,於其他全面收入確認之累計公允值變動轉撥至損益表。

終止確認金融資產

金融資產(或(倘適用)一項金融資產之一部 分或一組類似金融資產之一部分)主要在下 列情況下終止確認(即從本集團之綜合財務 狀況表剔除):

- 自資產收取現金流量之權利已屆滿;或
- 本集團已轉讓自資產收取現金流量之權利,或承擔根據「轉手」安排在無重大延誤之情況下向第三方全數支付所收取現金流量之責任;且(a)本集團已轉讓資產之絕大部分風險及回報,或(b)本集團既無轉讓亦無保留資產之絕大部分風險及回報,惟已轉讓資產之控制權。

2.4 SUMMARY OF SIGNIFICANT ACCOUNTING 2.4 重大會計政策概要(續) POLICIES (Continued)

Derecognition of financial assets (Continued)

When the Group has transferred its rights to receive cash flows from an asset or has entered into a pass-through arrangement, it evaluates if, and to what extent, it has retained the risk and rewards of ownership of the asset. When it has neither transferred nor retained substantially all the risks and rewards of the asset nor transferred control of the asset, the Group continues to recognise the transferred asset to the extent of the Group's continuing involvement. In that case, the Group also recognises an associated liability. The transferred asset and the associated liability are measured on a basis that reflects the rights and obligations that the Group has retained.

Continuing involvement that takes the form of a guarantee over the transferred asset is measured at the lower of the original carrying amount of the asset and the maximum amount of consideration that the Group could be required to repay.

Impairment of financial assets

The Group recognises an allowance for expected credit losses ("ECLs") for all debt instruments not held at fair value through profit or loss. ECLs are based on the difference between the contractual cash flows due in accordance with the contract and all the cash flows that the Group expects to receive, discounted at an approximation of the original effective interest rate. The expected cash flows will include cash flows from the sale of collateral held or other credit enhancements that are integral to the contractual terms.

General approach

ECLs are recognised in two stages. For credit exposures for which there has not been a significant increase in credit risk since initial recognition, ECLs are provided for credit losses that result from default events that are possible within the next 12 months (a 12-month ECL). For those credit exposures for which there has been a significant increase in credit risk since initial recognition, a loss allowance is required for credit losses expected over the remaining life of the exposure, irrespective of the timing of the default (a lifetime ECL).

終止確認金融資產(續)

倘本集團已轉讓其可自資產收取現金流量 之權利或已訂立轉手安排,便會評估是否 保留資產擁有權之風險及回報及其程度。 倘既無轉讓亦無保留資產之絕大部分風險 及回報,亦無轉讓資產之控制權,則本集團 按其持續參與之程度繼續確認已轉讓資產。 於該情況下,本集團亦確認相關負債。已轉 讓資產及相關負債乃按能反映本集團所保 留權利及責任之基準計量。

以擔保方式繼續參與已轉讓資產之參與程 度,按該資產之原賬面值或本集團可能被 要求償還之代價之最高金額(以較低者為 準)計量。

金融資產之耗損

本集團就所有並非按公允值計入損益持有 之債務工具確認預期信貸虧損(「預期信貸 虧損」) 撥備。預期信貸虧損乃基於根據合 約應付之合約現金流量與本集團預期可收 取之所有現金流量之間的差額,按原實際 利率近似值貼現計算。預期現金流量將包 括來自銷售所持有抵押品或其他信用增級 之現金流量,此乃合約條款不可或缺之部 分。

一般處理方法

預期信貸虧損於兩個階段進行確認。對於 自初始確認後並無大幅上升之信貸風險, 將會就可能於未來十二個月內(十二個月預 期信貸虧損)出現之違約事件所帶來之信貸 虧損計提預期信貸虧損撥備。對於自初始 確認後出現大幅上升之信貸風險,須就有 關風險剩餘年期之預期信貸虧損計提虧損 撥備,而不論違約事件於何時發生(全期預 期信貸虧損)。

2.4 SUMMARY OF SIGNIFICANT ACCOUNTING POLICIES (Continued)

Impairment of financial assets (Continued)

General approach (Continued)

At each reporting date, the Group assesses whether the credit risk on a financial instrument has increased significantly since initial recognition. When making the assessment, the Group compares the risk of a default occurring on the financial instrument as at the reporting date with the risk of a default occurring on the financial instrument as at the date of initial recognition and considers reasonable and supportable information that is available without undue cost or effort, including historical and forward-looking information.

In certain cases, the Group may consider a financial asset to be in default when internal or external information indicates that the Group is unlikely to receive the outstanding contractual amounts in full before taking into account any credit enhancements held by the Group. A financial asset is written off when there is no reasonable expectation of recovering the contractual cash flows.

The Group considers a financial asset in default when contractual payments are 90 days past due from the end of the credit term. However, in certain cases, the Group may also consider a financial asset to be in default when internal or external information indicates that the Group is unlikely to receive the outstanding contractual amounts in full before taking into account any credit enhancements held by the Group. A financial asset is written off when there is no reasonable expectation of recovering the contractual cash flows.

2.4 重大會計政策概要(續)

金融資產之耗損(續)

一般處理方法(續)

於各個報告日期,本集團會評估自首次確認以來金融工具之信貸風險有否大幅上升。 在作出有關評估時,本集團會將有關金融工具於報告日期發生違約事件之風險,與 有關金融工具於初始確認日期發生違約事件之風險作比較,並會考慮毋須付出不必 要的成本或努力即可獲得之合理且有依據 之資料(包括過往資料及具有前瞻性的資料)。

在若干情況下,如內部或外部資料顯示,本集團不可能悉數收取尚欠合約金額(在不計及其所持有之任何信用增級前),屆時本集團可能認為發生金融資產違約事件。在並無合理期望能收回合約現金流量時,便會撤銷金融資產。

倘合約付款自信貸期結束起已逾期超過九十天,則本集團認為金融資產屬違約。然而,在若干情況下,倘內部或外部資料顯示在計及本集團持有的任何信貸強化措施前,本集團不大可能悉數收到未償還合約金額,則本集團亦可認為金融資產屬違約。金融資產在沒有合理預期收回合約現金流量時予以撇銷。

184

2.4 SUMMARY OF SIGNIFICANT ACCOUNTING 2.4 重大會計政策概要(續) POLICIES (Continued)

Impairment of financial assets (Continued)

General approach (Continued)

Contract assets that contain a significant financing component and financial assets other than debtors are subject to impairment under the general approach and they are classified within the following stages for measurement of ECLs except for contract assets that do not contain a significant financing component and debtors which apply the simplified approach as detailed below.

- Stage 1 - Financial instruments for which credit risk has not increased significantly since initial recognition and for which the loss allowance is measured at an amount equal to 12-month ECLs
- Financial instruments for which credit risk has Stage 2 increased significantly since initial recognition but that are not credit-impaired financial assets and for which the loss allowance is measured at an amount equal to lifetime **ECLs**
- Stage 3 - Financial assets that are credit-impaired at the reporting date (but that are not purchased or originated credit-impaired) and for which the loss allowance is measured at an amount equal to lifetime ECLs

Simplified approach

For debtors and contract assets that do not contain a significant financing component when the Group applies the practical expedient of not adjusting the effect of a significant financing component, the Group applies the simplified approach in calculating ECLs. Under the simplified approach, the Group does not track changes in credit risk, but instead recognises a loss allowance based on lifetime ECLs at each reporting date. The Group has established a provision matrix that is based on its historical credit loss experience, adjusted for forward-looking factors specific to the debtors and the economic environment.

金融資產之耗捐(續)

一般處理方法(續)

包含重大融資組成部分及應收賬款以外金 融資產的合約資產於一般方法下產生耗損, 且在以下預期信貸虧損計量階段進行分類, 惟不包含重大融資組成部分的合約資產及 採用下文所述簡化法的應收賬款除外。

- 第一階段 自初始確認後信貸風險並無 大幅上升及虧損撥備按相當 於十二個月預期信貸虧損金 額計量之金融工具
- 第二階段 自初始確認後信貸風險出現 大幅上升惟不屬出現信貸耗 損之金融資產及虧損撥備按 相當於整個存續期預期信貸 虧損金額計量之金融工具
- 第三階段 一 於報告日期已出現信貸耗損 (並非購入或源生的信貸耗 損)及虧損撥備按相當於整 個存續期預期信貸虧損金額 計量之金融資產

簡化處理方法

就並無重大融資成份之應收賬款及合約資 產就本集團已對其應用可行權宜處理方法 不會就重大融資成份之影響作出調整之應 收賬款及合約資產而言,本集團會應用簡 化處理方法來計算預期信貸虧損。根據簡 化處理方法,本集團不會追蹤信貸風險變 動,惟會於各個報告日期根據全期預期信 貸虧損確認虧損撥備。本集團已基於其過 往信貸虧損經驗制定撥備矩陣,並因應與 債務人及經濟環境相關並具有前瞻性之特 定因素作出調整。

2.4 SUMMARY OF SIGNIFICANT ACCOUNTING POLICIES (Continued)

Financial liabilities

Initial recognition and measurement

Financial liabilities are classified, at initial recognition, as financial liabilities at fair value through profit or loss, loans and borrowings, payables, or as derivatives designated as hedging instruments in an effective hedge, as appropriate.

All financial liabilities are recognised initially at fair value and, in the case of loans and borrowings and payables, net of directly attributable transaction costs.

The Group's financial liabilities include creditors, other payables and accrued expenses, lease liabilities, amounts due to fellow subsidiaries and a non-controlling interest, and interest-bearing bank and other borrowings.

Subsequent measurement

The subsequent measurement of financial liabilities depends on their classification as follows:

Financial liabilities at amortised cost (loans and borrowings)

After initial recognition, interest-bearing loans and borrowings are subsequently measured at amortised cost, using the effective interest rate method unless the effect of discounting would be immaterial, in which case they are stated at cost. Gains and losses are recognised in the statement of profit or loss when the liabilities are derecognised as well as through the effective interest rate amortisation process.

Amortised cost is calculated by taking into account any discount or premium on acquisition and fees or costs that are an integral part of the effective interest rate. The effective interest rate amortisation is included in finance costs in the statement of profit or loss.

2.4 重大會計政策概要(續)

金融負債

初始確認及計量

金融負債於初始確認時分類為按公允值計 入損益之金融負債、貸款及借貸、應付款項 或於一項實際對沖被指定為對沖工具的衍 生工具(如適用)。

所有金融負債均於初始確認時按公允值確認,並(就貸款及借貸以及應付款項而言) 經扣除直接應佔交易成本。

本集團的金融負債包括應收賬款、其他應 付款項及應計費用、租賃負債、應付同系附 屬公司款項及非控股權益款項以及計息銀 行及其他借貸。

其後計量

金融負債其後之計量取決於其分類,現載 列如下:

按攤銷成本計量之金融負債(貸款及借貸)

於初始確認後,計息貸款及借貸其後以實際利率法按攤銷成本計量,但如貼現之影響並不重大則除外,在此情況下,則按成本值列賬。盈虧於負債終止確認時及於按實際利率法攤銷之過程中在損益表確認。

計算攤銷成本時會計及收購所產生之任何 折讓或溢價,亦計及作為實際利率一部分 之費用或成本。實際利率攤銷計入損益表 之財務費用中。

186

2.4 SUMMARY OF SIGNIFICANT ACCOUNTING 2.4 重大會計政策概要(續) POLICIES (Continued)

Derecognition of financial liabilities

A financial liability is derecognised when the obligation under the liability is discharged or cancelled or expires.

When an existing financial liability is replaced by another from the same lender on substantially different terms, or the terms of an existing liability are substantially modified, such an exchange or modification is treated as a derecognition of the original liability and a recognition of a new liability, and the difference between the respective carrying amounts is recognised in the statement of profit or loss.

Offsetting of financial instruments

Financial assets and financial liabilities are offset and the net amount is reported in the statement of financial position if there is a currently enforceable legal right to offset the recognised amounts and there is an intention to settle on a net basis, or to realise the assets and settle the liabilities simultaneously.

Inventories

Inventories, mainly comprise biomass fuel, spare parts and consumables used in the repairs and maintenance and are stated at cost less provision for obsolete. Cost is determined on the weighted average basis. When inventories are consumed, the carrying amount of these inventories is recognised as an expense in the statement of profit or loss.

Cash and cash equivalents

Cash and cash equivalents comprise cash on hand and demand deposits, and short term highly liquid investments that are readily convertible into known amounts of cash, are subject to an insignificant risk of changes in value, and have a short maturity of generally within three months when acquired, less bank overdrafts which are repayable on demand and form an integral part of the Group's cash management.

終止確認金融負債

金融負債於負債項下之責任獲解除或取消 或屆滿時終止確認。

如一項現有金融負債以來自同一貸款人而 條款絕大部分不同之另一項金融負債取代, 或現有負債之條款獲大幅修改,則有關轉 換或修改事宜會被當作終止確認原有負債 及確認新負債處理,而兩者賬面值間之差 額在損益表確認。

抵銷金融工具

倘現時可強制執行法定權利抵銷已確認金 額及有意向以淨額結算,或同時變現資產 及清償負債,金融資產與金融負債便可互 相抵鎖, 並在財務狀況表呈報淨額。

存貨

存貨主要包括生物燃料、用於維修及保養 之零件及消耗品及按成本減去滯銷存貨撥 備列賬。成本值按加權平均基準計算。當存 貨耗用時,該等存貨的賬面值於損益表內 確認為開支。

現金及現金等價物

現金及現金等價物包括手頭現金及活期存 款,以及可在無重大價值轉變風險之前提 下換算為已知現金數額並於短期(一般在購 入後三個月)內到期之短期高流動性投資, 當中減去須按要求償還並構成本集團現金 管理重要部分之銀行透支。

2.4 SUMMARY OF SIGNIFICANT ACCOUNTING POLICIES (Continued)

Provisions

A provision is recognised when a present obligation (legal or constructive) has arisen as a result of a past event and it is probable that a future outflow of resources will be required to settle the obligation, provided that a reliable estimate can be made of the amount of the obligation.

When the effect of discounting is material, the amount recognised for a provision is the present value at the end of the reporting period of the future expenditures expected to be required to settle the obligation. The increase in the discounted present value amount arising from the passage of time is included in finance costs in the statement of profit or loss.

Income tax

Income tax comprises current and deferred tax. Income tax relating to items recognised outside profit or loss is recognised outside profit or loss, either in other comprehensive income or directly in equity.

Current tax assets and liabilities are measured at the amount expected to be recovered from or paid to the taxation authorities, based on tax rates (and tax laws) that have been enacted or substantively enacted by the end of the reporting period, taking into consideration interpretations and practices prevailing in the countries in which the Group operates.

Deferred tax is provided, using the liability method, on all temporary differences at the end of the reporting period between the tax bases of assets and liabilities and their carrying amounts for financial reporting purposes.

2.4 重大會計政策概要(續)

撥備

倘因過去事件導致目前存在(法律或推斷) 責任,且日後很可能須流出資源以償付責 任,便會確認撥備,惟必須可對責任涉及之 金額作出可靠估計。

倘貼現影響重大,確認為撥備之金額為預期日後償付責任所須開支於報告期末之現值。隨著時間流逝產生之經貼現現值增加數額於損益表計入財務費用。

所得税

所得税包括即期及遞延税項。於損益表以 外部分確認之項目之相關所得税,會於損 益表以外部分確認,即於其他全面收入確 認或直接於權益確認。

即期税項資產及負債乃根據於報告期末已頒佈或實際頒佈之税率(及税法),考慮到本集團業務所在國家當前之詮釋及慣例,以預期可自稅務機關收回或向稅務機關支付之金額計量。

遞延税項乃使用負債法,就於報告期末資 產及負債之税基與其作財務申報用途之賬 面值間所有暫時差額作出撥備。 188

Notes to the Financial Statements 財務報表附許

2.4 SUMMARY OF SIGNIFICANT ACCOUNTING 2.4 重大會計政策概要(續) POLICIES (Continued)

Income tax (Continued)

Deferred tax liabilities are recognised for all taxable temporary differences, except:

- when the deferred tax liability arises from the initial recognition of goodwill or an asset or liability in a transaction that is not a business combination and, at the time of the transaction, affects neither the accounting profit nor taxable profit or loss; and
- in respect of taxable temporary differences associated with investments in subsidiaries, associates and joint ventures, when the timing of the reversal of the temporary differences can be controlled and it is probable that the temporary differences will not reverse in the foreseeable future.

Deferred tax assets are recognised for all deductible temporary differences, and the carryforward of unused tax credits and any unused tax losses. Deferred tax assets are recognised to the extent that it is probable that taxable profit will be available against which the deductible temporary differences, and the carryforward of unused tax credits and unused tax losses can be utilised, except:

- when the deferred tax asset relating to the deductible temporary differences arises from the initial recognition of an asset or liability in a transaction that is not a business combination and, at the time of the transaction, affects neither the accounting profit nor taxable profit or loss; and
- in respect of deductible temporary differences associated with investments in subsidiaries, associates and joint ventures, deferred tax assets are only recognised to the extent that it is probable that the temporary differences will reverse in the foreseeable future and taxable profit will be available against which the temporary differences can be utilised.

所得税(續)

所有應課税暫時差異均會確認遞延税項負 債,惟以下情況除外:

- 當遞延稅項負債因初始確認商譽或非 業務合併交易之資產或負債而產生, 且在進行交易時對會計盈利或應課稅 損益均無影響;及
- 就與於附屬公司、聯營公司及合營企 業之投資有關之應課税暫時差異而 言,當暫時差異之撥回時間可予控 制,且暫時差異於可見將來不可能撥 0

所有可扣減暫時差異以及結轉未動用税項 抵免及任何未動用税項虧損,均會確認遞 延税項資產。倘將來很可能取得應課稅盈 利而令可扣減暫時差異、結轉未動用稅項 抵免及未動用税項虧損得以運用,便會確 認遞延税項資產,惟於以下情況除外:

- 倘遞延税項資產與因初始確認一項並 非業務合併之交易資產或負債而產生 之可扣減暫時差異有關,而在進行交 易時遞延税項資產對會計盈利或應課 税損益均無影響;及
- 就與於附屬公司、聯營公司及合營企 業之投資有關之可扣減暫時差額而 言,遞延税項資產僅會於暫時差異可 能於可見將來撥回及很可能取得應課 税盈利而令暫時差額得以運用時確 認。

2.4 SUMMARY OF SIGNIFICANT ACCOUNTING POLICIES (Continued)

Income tax (Continued)

The carrying amount of deferred tax assets is reviewed at the end of each reporting period and reduced to the extent that it is no longer probable that sufficient taxable profit will be available to allow all or part of the deferred tax asset to be utilised. Unrecognised deferred tax assets are reassessed at the end of each reporting period and are recognised to the extent that it has become probable that sufficient taxable profit will be available to allow all or part of the deferred tax asset to be recovered.

Deferred tax assets and liabilities are measured at the tax rates that are expected to apply to the period when the asset is realised or the liability is settled, based on tax rates (and tax laws) that have been enacted or substantively enacted by the end of the reporting period.

Deferred tax assets and deferred tax liabilities are offset if and only if the Group has a legally enforceable right to set off current tax assets and current tax liabilities and the deferred tax assets and deferred tax liabilities relate to income taxes levied by the same taxation authority on either the same taxable entity or different taxable entities which intend either to settle current tax liabilities and assets on a net basis, or to realise the assets and settle the liabilities simultaneously, in each future period in which significant amounts of deferred tax liabilities or assets are expected to be settled or recovered.

Government grants

Government grants are recognised at their fair value where there is reasonable assurance that the grant will be received and all attaching conditions will be complied with. When the grant relates to an expense item, it is recognised as income on a systematic basis over the periods that the costs, for which it is intended to compensate, are expensed.

Where the grant relates to an asset, the fair value is credited to deferred income account and is released to the statement of profit or loss over the expected useful life of the relevant asset by equal annual instalments or deducted from the carrying amount of the asset and released to the statement of profit or loss by way of a reduced depreciation charge.

2.4 重大會計政策概要(續)

所得税(續)

遞延稅項資產之賬面值會於各報告期末覆核,並將予扣減,直至不再可能有足夠應課稅盈利可供抵銷全部或部分遞延稅項資產為止。未確認遞延稅項資產會於各報告期末重新評估,並於可能有足夠應課稅盈利可供抵銷全部或部分遞延稅項資產時予以確認。

遞延税項資產及負債根據於報告期末前已 頒佈或實際頒佈之税率(及税法),按預期 於變現資產或清償負債期間應用之税率計 量。

遞延稅項資產及遞延稅項負債可予抵銷,如果(並僅如果)本集團在法律上擁有抵銷本期稅項資產及本期稅項負債之行使權利,且遞延稅項資產及遞延稅項負債與同一稅務當局向同一應課稅單位或不同之應課稅單位(預期在未來每一個週期將清償或追償顯著數目之遞延稅項負債或資產,及計劃以淨額基準清償本期稅項負債及資產,或同時變現資產及清償負債)徵收之所得稅有關。

政府補助金

如能合理保證將可收取政府補助金,且所有附帶條件將得以遵行,便會按公允值確認政府補助金。如補助金與開支項目有關,便會有系統地在擬補償之成本之支銷期間確認為收入。

倘補助金涉及一項資產,其公允值將計入 遞延收益賬目,並於相關資產的預計可使 用年期內每年等額轉撥至損益表或自資產 賬面值扣除,並按削減折舊開支方式轉撥 至損益表。

2.4 SUMMARY OF SIGNIFICANT ACCOUNTING 2.4 重大會計政策概要(續) POLICIES (Continued)

Revenue recognition

Revenue from contracts with customers

Revenue from contracts with customers is recognised when control of goods or services is transferred to the customers at an amount that reflects the consideration to which the Group expects to be entitled in exchange for those goods or services.

When the consideration in a contract includes a variable amount, the amount of consideration is estimated to which the Group will be entitled in exchange for transferring the goods or services to the customer. The variable consideration is estimated at contract inception and constrained until it is highly probable that a significant revenue reversal in the amount of cumulative revenue recognised will not occur when the associated uncertainty with the variable consideration is subsequently resolved.

When the contract contains a financing component which provides the customer with a significant benefit of financing the transfer of goods or services to the customer for more than one year, revenue is measured at the present value of the amount receivable, discounted using the discount rate that would be reflected in a separate financing transaction between the Group and the customer at contract inception. When the contract contains a financing component which provides the Group with a significant financial benefit for more than one year, revenue recognised under the contract includes the interest expense accreted on the contract liability under the effective interest method. For a contract where the period between the payment by the customer and the transfer of the promised goods or services is one year or less, the transaction price is not adjusted for the effects of a significant financing component, using the practical expedient in HKFRS 15.

收益確認

客戶合約收益

客戶合約收益於貨物或服務之控制權轉移 予客戶時,按能反映本集團就有關貨物或 服務而預期有權換取所得之代價金額予以 確認。

當合約代價包含可變金額時,便會估計本 集團轉讓貨物或服務予客戶而預期有權換 取所得之代價金額。可變代價於合約開始 時予以估計,並會受到限制,直至可變代價 之相關不確定性其後得以解決,已確認累 計收益金額不大可能出現大幅收益撥回情 况為止。

倘合約具有融資成份,其為客戶提供超過 一年有關轉讓貨物或服務予客戶之重大融 資利益,則收益於合約開始時按應收金額 之現值計量,並使用本集團與客戶間之獨 立融資交易中反映之貼現率貼現。倘合約 具有為本集團提供超過一年之重大融資利 益之融資成份,則在合約下確認之收益包 括根據實際利率法合約負債附有之利息開 支。就客戶付款至轉讓所承諾貨物或服務 之期間為一年或以下之合約而言,由於使 用香港財務報告準則第15號之可行權宜處 理方法,交易價格不會就重大融資成份之 影響作出調整。

2.4 SUMMARY OF SIGNIFICANT ACCOUNTING POLICIES (Continued)

Revenue recognition (Continued)

Revenue from contracts with customers (Continued)

The Group satisfied a performance obligation and recognises revenue over time, if one of the following criteria is met:

- the customer simultaneously receives and consumes the benefits provided by the Group's performance as the Group performs.
- the Group's performance creates or enhances an asset that the customer controls as the asset is created or enhanced.
- the Group's performance does not create an asset with an alternate use to the Group and the Group has an enforceable right to payment for performance completed to date.

If none of the above conditions are met, the Group recognises revenue at the point in time when the performance obligation is satisfied.

If control of the asset transfers over time, revenue is recognised over the period of the contract by reference to the progress towards complete satisfaction of that performance obligation. Otherwise, revenue is recognised at the point in time when the customer obtains control of the asset.

The progress towards complete satisfaction of the performance obligation is measured based on the Group's efforts or inputs to the satisfaction of the performance obligation, by reference to the surveyors' assessment of work performed and the costs incurred up to the end of the reporting period as a percentage of total estimated costs for each contract.

2.4 重大會計政策概要(續)

收益確認(續)

客戶合約收益(續)

倘符合以下其中一項條件,本集團會於履 行履約責任後隨時間轉移確認收益:

- 客戶同時取得及消耗本集團履行履約 責任時所提供之利益。
- 本集團之履約行為創造或改良了客戶 在資產被創造或改良時已控制的資 產。
- 本集團之履約行為並未創造一項可被本集團用於替代用途之資產,且本集團具有就迄今為止已完成之履約部分獲得客戶付款之可執行權利。

倘不符合所有上述條件,本集團將於履約 責任獲履行之時點確認收益。

如資產控制權在一段時間內轉移,本集團 會於整個合約期間內經參考圓滿完成履約 責任之進度確認收益。否則,收益於客戶獲 得資產控制權之時點確認。

圓滿完成履約責任之進度乃根據本集團為 完成履約責任而產生的支出或投入而計量, 並經參考測量師就已進行之工程所作之評 估以及截至報告期末已產生之成本佔各合 約之估計總成本之百分比。

2.4 SUMMARY OF SIGNIFICANT ACCOUNTING 2.4 重大會計政策概要(續) POLICIES (Continued)

Revenue recognition (Continued)

Revenue from contracts with customers (Continued)

When the Group provides more than one service in a service concession arrangement, the transaction price will be allocated to each performance obligation by reference to their relative stand-alone selling prices. If the stand-alone selling prices are not directly observable, they are estimated based on expected cost plus a margin or adjusted market assessment approach, depending on the availability of observable information.

In determining the transaction price, the Group adjusts the promised amount of consideration for the effect of a financing component if it is significant.

(a) Construction service revenue

The Group's performance in respect of construction services creates or enhances an asset or work in progress that the customer controls as the asset is created or enhanced, thus the Group satisfies a performance obligation and recognises revenue over time, by reference to completion of the specific transaction assessed on the basis of the surveyors' assessment of work performed and the costs incurred up to the end of the reporting period as a percentage of total estimated costs for each contract.

Revenue from construction services under a service concession agreement is estimated on a cost-plus basis with reference to a prevailing market rate of gross margin at the date of the agreement applicable to similar construction services rendered.

(b) Operation revenue

The Group recognised revenue from integrated biomass utilisation project operation services, hazardous and solid waste treatment operation services, environmental remediation project operation services and solar energy and wind power project operation services when the related services are rendered.

收益確認(續)

客戶合約收益(續)

倘本集團在服務特許經營權安排下提供超 過一項服務,則交易價格將會參考彼等各 自的獨立銷售價後分配至各項履約責任。 倘獨立銷售價不能直接觀察所得,便會根 據預期成本加利潤率或經調整市場評估法 (取決於是否可得到可觀察資料) 進行估計。

在誊定交易價格時,如融資成份重大,本集 團將會根據融資成份來調整承諾代價。

(a) 建造服務收益

就建造服務而言,本集團之履約行為 創造或改良了客戶在資產被創造或改 良時已控制的資產或在建工程,因此 本集團履行履約責任後隨時間轉移確 認收益,有關收益確認乃經參考特定 交易之完成階段(根據測量師就已進 行之工程評估而評定),以及截至報 告期末已產生之成本佔各合約之估計 總成本之百分比作出。

根據服務特許經營權協議提供建造服 務所得收益經參考於協議日期提供類 似建造服務適用之現行市場毛利率, 按成本加成法估計。

(b) 運營收益

就生物質綜合利用項目運營服務、危 廢及固廢處置運營服務、環境修復項 目運營服務及光伏發電及風電項目運 營服務而言,本集團於提供相關服務 時確認有關收益。

2.4 SUMMARY OF SIGNIFICANT ACCOUNTING POLICIES (Continued)

Revenue recognition (Continued)

Revenue from other sources and other income

Finance and interest income is recognised on an accrual basis using the effective interest method by applying the rate that exactly discounts the estimated future cash receipts over the expected life of the financial instrument or a shorter period, when appropriate, to the net carrying amount of the financial asset

Contract assets

A contract asset is the right to consideration in exchange for goods or services transferred to the customer. If the Group performs by transferring goods or services to a customer before the customer pays consideration or before payment is due, a contract asset is recognised for the earned consideration that is conditional. Contract assets are subject to impairment assessment, details of which are included in the accounting policies for "impairment of financial assets".

Contract liabilities

A contract liability is recognised when a payment is received or a payment is due (whichever is earlier) from a customer before the Group transfers the related goods or services. Contract liabilities are recognised as revenue when the Group performs under the contract (i.e., transfers control of the related goods or services to the customer).

2.4 重大會計政策概要(續)

收益確認(續)

來自其他來源之收益及其他收入

財務及利息收入乃按應計基準採用實際利率法透過應用有關利率(即於金融工具預計年期或(倘適用)較短期間內將估計未來現金收入準確貼現至金融資產賬面淨值之利率)計算確認。

合約資產

合約資產為就轉移貨物及服務予客戶而換取所得之收取代價權利。倘本集團在客戶支付代價前或在款項到期前透過轉移貨物或服務予客戶履行合約,則就附帶條件之已賺取代價確認合約資產。合約資產須進行耗損評估,有關詳情載於「金融資產之耗損」會計政策中。

合約負債

合約負債於客戶於本集團將相關貨物或服 務轉讓前收取付款或付款到期時(以較早者 為準)確認。合約負債於本集團履行合約 (即將相關貨物或服務的控制權轉讓至客戶) 時確認為收益。

2.4 SUMMARY OF SIGNIFICANT ACCOUNTING 2.4 重大會計政策概要(續) POLICIES (Continued)

Employee benefits

194

Retirement schemes

The Group operates a defined contribution Mandatory Provident Fund retirement benefit scheme (the "MPF Scheme") under the Mandatory Provident Fund Schemes Ordinance for all of its employees. Contributions are made based on a percentage of the employees' basic salaries and are charged to the statement of profit or loss as they become payable in accordance with the rules of the MPF Scheme. The assets of the MPF Scheme are held separately from those of the Group in an independently administered fund. The Group's employer contributions vest fully with the employees when contributed into the MPF Scheme, except for the Group's employer voluntary contributions, which are refunded to the Group when the employee leaves employment prior to the contributions vesting fully, in accordance with the rules of the MPF Scheme.

The employees of the Group's subsidiaries which operate in Mainland China are required to participate in a central pension scheme operated by the local municipal government. These subsidiaries are required to contribute a certain percentage of their payroll costs to the central pension scheme. The contributions are charged to the statement of profit or loss as they become payable in accordance with the rules of the central pension scheme.

Termination benefits

Termination benefits are recognised at the earlier of when the Group can no longer withdraw the offer of those benefits and when the Group recognises restructuring costs involving the payment of termination benefits.

僱員福利

退休計劃

本集團根據強制性公積金計劃條例為其所 有僱員提供定額供款強制性公積金退休福 利計劃(「強積金計劃」)。按照強積金計劃 之 規則,供款按僱員基本薪金某一百分比 計算作出,並於有關供款須予支付時在損 益表支銷。強積金計劃之資產獨立於本集 團之資產,在獨立管理之基金持有。本集團 向強積金計劃所作之僱主供款,一經支付 即全數歸屬於僱員,惟本集團之僱主自願 性供款除外,按照強積金計劃之規則,倘僱 員在有關供款全數歸屬於僱員前離職,有 關供款將退還予本集團。

本集團於中國大陸經營之附屬公司之僱員 須參加由當地市政府運作的中央退休金計 劃。該等附屬公司須按其薪金成本之若干 百分比向中央退休金計劃供款。有關供款 於根據中央退休金計劃之規則須予支付時 在損益表支銷。

離職福利

離職福利於本集團不能再取消提供該等福 利時及本集團確認涉及支付離職福利的重 組成本時(以較早者為準)確認。

2.4 SUMMARY OF SIGNIFICANT ACCOUNTING POLICIES (Continued)

Borrowing costs

Borrowing costs directly attributable to the acquisition, construction or production of qualifying assets, i.e., assets that necessarily take a substantial period of time to get ready for their intended use or sale, are capitalised as part of the cost of those assets. The capitalisation of such borrowing costs ceases when the assets are substantially ready for their intended use or sale. Investment income earned on the temporary investment of specific borrowings pending their expenditure on qualifying assets is deducted from the borrowing costs capitalised. All other borrowing costs are expensed in the period in which they are incurred. Borrowing costs consist of interest and other costs that an entity incurs in connection with the borrowing of funds.

Dividends

Final dividends are recognised as a liability when they are approved by the shareholders in a general meeting. Proposed final dividends are disclosed in the notes to the financial statements.

Interim dividends are simultaneously proposed and declared, because the Company's memorandum and articles of association grant the directors the authority to declare interim dividends. Consequently, interim dividends are recognised immediately as a liability when they are proposed and declared.

2.4 重大會計政策概要(續)

借貸成本

收購、建造或生產合資格資產(即必需花上一段長時間方能作其擬定用途或出售之資產)之直接應佔借貸成本均撥充資本,作為此等資產成本之一部分。於此等資產成本之一部分。於此等資產人類定用途或出售時,即停止將該等借貸成本撥充資本。指定用途借資內下,與資收入,從已撥充資本之借貸成本的產生期間入資。借貸成本包括利息及實體於借入資金時產生之其他成本。

股息

末期股息於股東在股東大會上作出批准後 確認為負債。擬派末期股息於財務報表附 註中披露。

由於本公司組織章程大綱及公司細則授予 董事宣派中期股息之權利,故中期股息可 同步建議派發及宣派。因此,中期股息將於 建議派發及宣派時即時確認為負債。

2.4 SUMMARY OF SIGNIFICANT ACCOUNTING 2.4 重大會計政策概要(續) POLICIES (Continued)

Foreign currencies

These financial statements are presented in Hong Kong dollars, which is the Company's functional currency. Each entity in the Group determines its own functional currency and items included in the financial statements of each entity are measured using that functional currency. Foreign currency transactions recorded by the entities in the Group are initially recorded using their respective functional currency rates prevailing at the dates of the transactions. Monetary assets and liabilities denominated in foreign currencies are translated at the functional currency rates of exchange ruling at the end of the reporting period. Differences arising on settlement or translation of monetary items are recognised in the statement of profit or loss.

Differences arising on settlement or translation of monetary items are recognised in the statement of profit or loss with the exception of monetary items that are designated as part of the hedge of the Group's net investment of a foreign operation. These are recognised in other comprehensive income until the net investment is disposed of, at which time the cumulative amount is reclassified to the statement of profit or loss. Tax charges and credits attributable to exchange differences on those monetary items are also recorded in other comprehensive income.

Non-monetary items that are measured in terms of historical cost in a foreign currency are translated using the exchange rates at the dates of the initial transactions. Non-monetary items measured at fair value in a foreign currency are translated using the exchange rates at the date when the fair value was measured. The gain or loss arising on translation of a non-monetary item measured at fair value is treated in line with the recognition of the gain or loss on change in fair value of the item (i.e., translation difference on the item whose fair value gain or loss is recognised in other comprehensive income or profit or loss is also recognised in other comprehensive income or profit or loss, respectively).

外幣

此等財務報表以港幣呈列,港幣為本公司 之功能貨幣。本集團各實體自行決定其功 能貨幣,而載入各實體財務報表內之項目 則以該功能貨幣計量。本集團實體已入賬 之外幣交易初步按交易日期之適用匯率入 賬。以外幣計值之貨幣資產及負債按報告 期末適用之功能貨幣匯率換算。因結算或 換算貨幣項目而產生之差額均於損益表確 認。

因結算或換算貨幣項目而產生的差額於損 益表確認,惟指定作為對沖本集團的海外 業務投資淨額一部分的貨幣項目除外。有 關項目於其他全面收入確認,直至投資淨 額已出售為止, 屆時累計金額會重新分類 至損益表。該等貨幣項目之匯兑差額應佔 的税項支出及抵免亦計入其他全面收入。

按歷史成本計量之外幣非貨幣項目採用首 次交易日期之處理方式匯率換算。按公允 值計量之外幣非貨幣項目則採用計量公允 值日期之匯率換算。因換算按公允值計量 之非貨幣項目而產生的收益及虧損之處理 方式與該項目公允值變動所產生之收益或 虧損之處理方式一致(即公允值收益或虧損 於其他全面收入或損益表確認的項目的匯 兑差額亦分別於其他全面收入或損益表確 認)。

2.4 SUMMARY OF SIGNIFICANT ACCOUNTING POLICIES (Continued)

Foreign currencies (Continued)

In determining the exchange rate on initial recognition of the related asset, expense or income on the derecognition of a non-monetary asset or non-monetary liability relating to an advance consideration, the date of initial transaction is the date on which the Group initially recognises the non-monetary asset or non-monetary liability arising from the advance consideration. If there are multiple payments or receipts in advance, the Group determines the transaction date for each payment or receipt of the advance consideration.

The functional currencies of certain overseas subsidiaries, joint ventures and associates are currencies other than the Hong Kong dollar. As at the end of the reporting period, the assets and liabilities of these entities are translated into Hong Kong dollars at the exchange rates prevailing at the end of the reporting period and their statements of profit or loss are translated into Hong Kong dollars at the exchange rates that approximate to those prevailing at the dates of the transactions.

The resulting exchange differences are recognised in other comprehensive income and accumulated in the exchange fluctuation reserve. On disposal of a foreign operation, the component of other comprehensive income relating to that particular foreign operation is recognised in the statement of profit or loss.

Any goodwill arising on the acquisition of a foreign operation and any fair value adjustments to the carrying amounts of assets and liabilities arising on acquisition are treated as assets and liabilities of the foreign operation and translated at the closing rate.

For the purpose of the consolidated statement of cash flows, the cash flows of overseas subsidiaries are translated into Hong Kong dollars at the exchange rates ruling at the dates of the cash flows. Frequently recurring cash flows of overseas subsidiaries which arise throughout the year are translated into Hong Kong dollars at the weighted average exchange rates for the year.

2.4 重大會計政策概要(續)

外幣(續)

就終止確認預收代價之相關非貨幣資產或 非貨幣負債而言,在釐定初始確認相關資 產、開支或收入所使用之匯率時,初始交易 日期指本集團初始確認預收代價所產生之 非貨幣資產或非貨幣負債之日期。倘存在 多筆預付款或預收款,本集團將釐定每筆 預付代價付款或收款的交易日期。

若干海外附屬公司、合營企業及聯營公司 之功能貨幣為港幣以外之貨幣。於報告期 末,該等實體之資產及負債按報告期末之 適用匯率換算為港幣,而其損益表則按相 若於交易日的該等現行匯率換算為港幣。

就此產生之匯兑差額於其他全面收入確認, 並於匯兑波動儲備累計。在出售海外業務 時,與該特定海外業務有關之其他全面收 入部分於損益表確認。

因收購海外業務而產生之任何商譽及收購 所得資產與負債之賬面值之公允值調整會 被當作海外業務的資產及負債處理,並根 據期末匯率換算。

就綜合現金流量表而言,海外附屬公司之 現金流量按現金流量日期適用之匯率換算 為港幣。海外附屬公司於整個年度內不斷 出現之現金流量按年內加權平均匯率換算 為港幣。

3. SIGNIFICANT ACCOUNTING JUDGEMENTS AND ESTIMATES

The preparation of the Group's financial statements requires management to make judgements, estimates and assumptions that affect the reported amounts of revenues, expenses, assets and liabilities, and their accompanying disclosures, and the disclosure of contingent liabilities. Uncertainty about these assumptions and estimates could result in outcomes that could require a material adjustment to the carrying amounts of the assets or liabilities affected in the future.

Judgements

In the process of applying the Group's accounting policies, management has made the following judgements, apart from those involving estimations, which have the most significant effect on the amounts recognised in the financial statements:

Service concession arrangements

The Group entered into BOT and BOO arrangements in respect of its projects.

The Group concluded that all the BOT arrangements and certain BOO arrangements are service concession arrangements under HK(IFRIC) Interpretation 12, because the local government controls and regulates the services that the Group must provide with the infrastructure at a pre-determined service charge. In respect of BOT arrangements, upon expiry of concession right agreements, the infrastructure has to be transferred to the local government at nil consideration. Infrastructure for BOO arrangements is used in the service concession arrangements for its entire or substantial useful life.

Estimation uncertainty

The key assumptions concerning the future and other key sources of estimation uncertainty at the end of the reporting period, that have a significant risk of causing a material adjustment to the carrying amounts of assets and liabilities within the next financial year, are described below.

3. 重大會計判斷及估計

在編製本集團財務報表時,管理層須作出 判斷、估計及假設,而有關判斷、估計及假 設會影響所呈報收益、開支、資產與負債金 額以及其隨附披露及或然負債披露。此等 假設及估計之不明朗因素可能會導致在未 來需要對受影響資產或負債之賬面值作出 重大調整。

判斷

管理層在應用本集團會計政策時,除了作 出涉及估計之判斷外,亦曾作出下列對財 務報表已確認金額構成最重大影響之判斷:

服務特許經營權安排

本集團就其項目訂立BOT及BOO安排。

本集團確定所有BOT安排及若干BOO安排均屬《香港(國際財務報告詮釋委員會)詮釋》第12號項下之服務特許經營權安排,因為當地政府控制並監管本集團利用基礎設施按預定服務費所須提供之服務。就BOT安排而言,在特許經營權協議到期後,有關基礎設施須無償轉歸當地政府所有。就BOO安排而言,有關服務特許經營權安排所涉及之基礎設施於其整個或大致可使用年期使用。

估計之不確定性

下文闡述有關未來之主要假設,以及於報告期末導致估計出現不確定性之其他主要緣由,其具有可能導致須對下一個財政年度之資產及負債賬面值作出重大調整之重大風險。

3. SIGNIFICANT ACCOUNTING JUDGEMENTS AND ESTIMATES (Continued)

Estimation uncertainty (Continued)

Construction contracts

As explained in the accounting policies set out in note 2.4 to the financial statements for "Revenue recognition" and "Contract assets", revenue and profit recognition on an incomplete project is dependent on estimating the final outcome of the construction contract, as well as the work done to date. Based on the Group's recent experience and the nature of the construction activity undertaken by the Group, the Group makes estimates of the point at which it considers the work is sufficiently advanced such that the costs to complete and revenue can be reliably estimated. As a result, until this point is reached, the "Service concession assets" as disclosed in note 21 will not include profit which the Group may eventually realise from the work done to date. In addition, actual outcomes in terms of revenue or costs may be higher or lower than estimated at the end of the reporting period, which would affect the revenue and profit recognised in future years as an adjustment to the amounts recorded to date.

Construction revenue arising from construction services is recognised based on the estimation of the fair value of construction services and the proportion of construction work completed to date for each project. The fair value of construction services is determined on a cost plus mark up basis with reference to a prevailing market rate of gross margin applicable to similar construction services rendered.

Provision for ECLs for debtors and contract assets

The Group uses a provision matrix to calculate ECLs for debtors and contract assets. The provision matrix is initially based on the Group's historical observed default rates. The Group will calibrate the matrix to adjust the historical settlement pattern, ageing profiles, credit loss experience, published credit ratings with forward-looking information. At each reporting date, the historical observed default rates are updated and changes in the forward-looking estimates are analysed.

3. 重大會計判斷及估計(續)

估計之不確定性(續)

建造合約

建造服務產生之建造收入乃根據建造服務 之公允值及各項目迄今完成之建造工程比 例估計確認。建造服務之公允值根據成本 加成基準,參考適用所提供類似建造服務 的現行市場毛利率釐定。

應收賬款及合約資產的預期信貸虧損撥備

本集團使用撥備矩陣計算應收賬款及合約 資產的預期信貸虧損。撥備矩陣最初基於 本集團的歷史觀察違約率。本集團將通過 調整矩陣以調整歷史結算模式、賬齡概況、 信貸損失經驗、已發佈信貸評級與前瞻性 資料。於各報告日,歷史觀察到的違約率都 會被更新,並分析未來其可能發生的變化。

200

3. SIGNIFICANT ACCOUNTING JUDGEMENTS AND ESTIMATES (Continued)

Estimation uncertainty (Continued)

Provision for ECLs for debtors and contract assets (Continued)

The assessment of the correlation among historical observed default rates, forecast economic conditions and ECLs is a significant estimate. The amount of ECLs is sensitive to changes in circumstances and forecast economic conditions. The Group's historical credit loss experience, published credit ratings and forecast of economic conditions may also not be representative of a customer's actual default in the future.

The carrying amounts of debtors and contract assets at 31 December 2021 were HK\$5,524,382,000 (2020: HK\$2,290,652,000) and HK\$9,510,877,000 (2020: HK\$10,255,776,000), respectively. The information about the ECLs on the Group's debtors and contract assets is disclosed in notes 21, 22 and 38 to the financial statements.

Impairment losses of goodwill

As explained in the accounting policy set out in note 2.4 to the financial statements for "Business combinations and goodwill", goodwill is allocated to a cash-generating unit or to a group of cash-generating units that are expected to benefit from the synergies of the combination for the purpose of impairment assessment, which requires significant judgement. The Group determined that the group of cash-generating units to which goodwill was allocated reflected the lowest level at which goodwill was monitored for internal reporting and was not larger than an operating segment in accordance with HKAS 36 *Impairment of Assets*.

3. 重大會計判斷及估計(續)

估計之不確定性(續)

應收賬款及合約資產的預期信貸虧損撥備(續)

對歷史觀察到的違約率、預測經濟狀況及 預期信貸虧損之間的相關性的評估乃重大 估計。預期信貸虧損風險的金額對環境變 化及預測的經濟狀況較敏感。本集團的歷 史信貸損失經驗、已發佈信貸評級及對經 濟狀況的預測也可能無法代表未來客戶的 實際違約。

應收賬款及合約資產於二零二一年十二月 三十一日的賬面值分別為港幣 5,524,382,000元(二零二零年:港幣 2,290,652,000元)及港幣9,510,877,000元 (二零二零年:港幣10,255,776,000元)。有 關本集團應收賬款及合約資產的預期信貸 虧損資料披露於財務報表附註21、22及38。

商譽之耗損虧損

誠如財務報表附註2.4下有關「業務合併及商譽」之會計政策所闡釋,商譽會被分配至預期可受惠於合併協同效益之一個現金產生單位或一個現金產生單位組別,以便進行耗損評估,而此需要作出重大判斷。根據香港會計準則第36號「資產耗損」,本集團確定獲分配商譽之現金產生單位組別為本集團就內部申報目的而監察商譽之最低層次,且監察層面不會大於一個經營分部。

3. SIGNIFICANT ACCOUNTING JUDGEMENTS AND ESTIMATES (Continued)

Estimation uncertainty (Continued)

Impairment losses of goodwill (Continued)

The Group determines whether goodwill is impaired at least on an annual basis. This involves an estimation of the value in use of the cash-generating units to which the goodwill is allocated. Estimating the value in use requires the Group to make an estimate of the expected future cash flows from the cash-generating units and also to choose a suitable discount rate in order to calculate the present value of those cash flows. The carrying amount of goodwill at 31 December 2021 was HK\$162,638,000 (2020: HK\$157,609,000). Further details are given in note 16 to the financial statements.

Impairment of non-financial assets (other than goodwill)

The Group assesses whether there are any indicators of impairment for all non-financial assets (including the right-of-use assets) at the end of each reporting period. Indefinite life intangible assets and intangible assets have not yet available for use are tested for impairment annually and at other times when such an indicator exists. Other non-financial assets are tested for impairment whenever events or changes in circumstances indicate that their recorded carrying amounts may not be recoverable. Determining whether such assets are impaired requires an estimation of the recoverable amount of each CGU to which the assets have been allocated, which is the higher of its fair value less costs of disposal and its value in use.

The calculations of the fair value less costs of disposal or value in use involves significant estimations about future business performance with key assumptions including forecasted revenue growth rate and discount rates used. The Group uses all readily available information in determining an amount that is a reasonable approximation of the recoverable amount, including estimates based on reasonable and supportable assumptions and projections of revenue growth rates, operating costs and discount rates. Further details are set out in note 17 to the financial statements.

3. 重大會計判斷及估計(續)

估計之不確定性(續)

商譽之耗損虧損(續)

本集團最少每年一次釐定商譽有否出現耗損,而此涉及估計獲分配商譽之現金產生單位之使用價值。在估計使用價值時,本集團須估計來自現金產生單位之預期未來現金流量,並須選擇合適的貼現率,以便計算有關現金流量之現值。於二零二一年十二月三十一日,商譽之賬面值為港幣162,638,000元(二零二零年:港幣157,609,000元)。進一步詳情載於財務報表附註16。

非金融資產耗損(除商譽外)

公允值減出售成本或使用價值的計算乃涉及有關未來業務表現,包括所用預測收益增長率及貼現率等主要假設在內的重大估計。本集團以所有現有資料釐定可收回金額之合理概約金額,包括根據收益增長率、營運成本及貼現率金額之合理及支持性假設及預測作出的估計。進一步詳情載於財務報表附註17。

3. SIGNIFICANT ACCOUNTING JUDGEMENTS AND ESTIMATES (Continued)

Estimation uncertainty (Continued)

Income taxes

Determining income tax provisions involves judgement on the future tax treatment of certain transactions. The Group carefully evaluates the tax implications of transactions and tax provisions are set up accordingly. The tax treatment of such transactions is reconsidered periodically to take into account all changes in tax laws, regulations, relevant interpretation and practices, and other related policies. Deferred tax assets are recognised for temporary deductible differences. As those deferred tax assets can only be recognised to the extent that it is probable that future taxable profits will be available against which the unused tax credits can be utilised, management's judgement is required to assess the probability of future taxable profits. Management reassesses these estimates at the end of each reporting period. Additional deferred tax assets are recognised if it becomes probable that future taxable profits will allow the deferred tax assets to be recovered. The carrying value of deferred tax assets at 31 December 2021 was HK\$82,450,000 (2020: HK\$64,467,000). Further details are included in note 27 to the financial statements.

4. OPERATING SEGMENT INFORMATION

The Group manages its business by segments, which are organised by business lines. In a manner consistent with the way in which information is reported internally to the Group's most senior executive management for the purposes of resource allocation and performance assessment, the Group has presented the following four reportable segments.

(i) Integrated biomass utilisation project construction and operation: this segment engages in the construction and operation of biomass direct combustion power generation projects, biomass heat supply project, biomass electricity and heat cogeneration projects, waste-to-energy projects and integrated biomass and waste-to-energy projects to generate revenue from construction services, revenue from operation services as well as finance income.

3. 重大會計判斷及估計(續)

估計之不確定性(續)

所得税

釐定所得税撥備涉及對若干交易之日後税 項處理方法作出判斷。本集團會審慎評估 交易之相關稅務規定,從而計提稅項撥備。 本集團會定期重新考慮有關交易之稅項處 理方法,並會將稅務法律、規例、相關詮釋 及慣例,以及其他相關政策之所有變動列 為考慮因素。遞延税項資產乃就暫時可扣 減差額予以確認。由於可予確認之遞延税 項資產僅限於將來很可能取得應課稅盈利 而令未使用税項抵免得以運用之部分,故 管理層須作出判斷,以評估產生未來應課 税盈利之可能性。管理層會於各報告期末 重新評估上述估計,而倘未來應課税盈利 將有可能讓遞延税項資產得以收回,則會 確認額外的遞延税項資產。於二零二一年 十二月三十一日遞延税項資產的賬面值為 港幣82,450,000元(二零二零年:港幣 64,467,000元)。更多詳情載於財務報表附 **註27。**

4. 運營分部資料

本集團按分部(按業務範圍劃分)管理業務。按照內部就資源分配及表現評估向本集團最高管理層呈報資料之一貫方式,本集團呈報了下列四個須予報告之分部。

(i) 生物質綜合利用項目建造及運營:該 分部從事建造及運營生物質直燃發電 項目、生物質供熱項目、生物質熱電 聯供項目、垃圾發電項目及生物質及 垃圾發電一體化項目,以產生建造服 務收益、運營服務收益及財務收入。

4. OPERATING SEGMENT INFORMATION (Continued)

- (ii) Hazardous and solid waste treatment project construction and operation: this segment engages in the construction and operation of hazardous waste landfill projects, hazardous waste incineration projects, general industrial solid waste electricity and heat cogeneration projects and physicochemical and resources recycling projects to generate revenue from construction services, revenue from operation services as well as finance income.
- (iii) Environmental remediation project operation: this segment engages in the operation of environmental remediation projects covering restoration of industrial contaminated sites, contaminated farmland, mines and landfills, treatment of industrial gas emission, integrated treatment of oil sludge, treatment of river/ lake sediments and industrial sludge, construction and operation of wetland parks, environmental stewardship services and anti-seepage at landfill sites to generate revenue from operation services.
- (iv) Solar energy and wind power project operation: this segment engages in the operation of solar energy projects and wind power projects to generate revenue from operation services.

For the purposes of assessing segment performance and allocating resources between segments, the Group's most senior executive management monitors the results, assets and liabilities attributable to each reportable segment on the following bases:

Segment assets include all tangible assets, intangible assets, goodwill, interests in associates and joint ventures, deferred tax assets and current assets with the exception of intercompany receivables and other corporate assets which are managed on a group basis. Segment liabilities include tax payables, deferred tax liabilities, creditors, other payables and accrued expenses attributable to the activities of the individual segments and interest-bearing bank and other borrowings managed directly by the segments, with the exception of intercompany payables and other corporate liabilities which are managed on a group basis.

4. 運營分部資料(續)

- (ii) 危廢及固廢處置項目建造及運營:該 分部從事建造及運營危廢填埋項目、 危廢焚燒項目、一般工業固廢熱電聯 供項目及物化及資源化利用項目,以 產生建造服務收益、運營服務收益及 財務收入。
- (iii) 環境修復項目運營:該分部從事環境 修復項目運營,包括工業污染場地修 復、污染農田修復、礦山及填埋場生 態修復、工業廢氣治理、油泥綜合治 理、河湖底泥及工業污泥治理、濕地 公園建設和運營、環保管家服務及填 埋場防滲工程,以產生運營服務收 益。
- (iv) 光伏發電及風電項目運營:該分部從 事運營光伏發電項目及風電項目,以 產生運營服務收益。

就分部表現評估及分部間之資源分配而言, 本集團之最高級管理層按下列基準監察各個須予報告分部應佔之業績、資產及負債:

分部資產包括所有按組別基準管理的有形 資產、無形資產、商譽、聯營公司及合營企 業權益、遞延税項資產及流動資產,惟不包 括公司間應收款項及其他企業資產。分部 負債包括各個個別分部之業務應佔之應付 税項、遞延税項負債、應付賬款、其他應付 款項及應計費用及由各個分部直接管理之 計息銀行及其他借貸,惟不包括按組別基 準管理的公司間應付款項及其他企業負債。

4. OPERATING SEGMENT INFORMATION (Continued)

Revenue and expenses are allocated to the reportable segments with reference to revenue generated by those segments and the expenses incurred by those segments or which otherwise arise from the depreciation or amortisation of assets attributable to those segments.

The measure used for reporting segment profit is "adjusted earnings before interest, taxes, depreciation and amortisation" ("adjusted EBITDA"). To arrive at adjusted EBITDA, the Group's earnings are further excluded for items not specifically attributed to individual segments, such as directors' and auditor's remuneration and other head office or corporate administration costs.

In addition to segment information concerning adjusted EBITDA, management is provided with segment information concerning revenue, interest expense from borrowings managed directly by the segments, depreciation and amortisation and additions to non-current segment assets used by the segments in their operations.

4. 運營分部資料(續)

收益及開支乃參考須予報告分部所賺取之 收益及所產生之開支或有關分部應佔之資 產所產生之折舊或攤銷而分配至有關分部。

用於報告分部盈利之表示方式為「經調整除利息、税項、折舊及攤銷前盈利」(「經調整EBITDA」)。為了得出經調整EBITDA,本集團之盈利已就無明確歸於個別分部之項目(例如:董事及核數師酬金及其他總公司或企業行政成本)作進一步撇除。

除有關經調整EBITDA之分部資料外,管理層亦獲提供有關收益、各分部直接管理之借貸利息開支及各分部運營時所使用非流動分部資產之折舊、攤銷及增置之分部資料。

4. OPERATING SEGMENT INFORMATION (Continued)

(i) Segment results, assets and liabilities

Information regarding the Group's reportable segments as provided to the Group's most senior executive management for the purposes of resource allocation and assessment of segment performance for the year is set out below:

For the year ended 31 December

4. 運營分部資料(續)

(i) 分部業績、資產及負債

本集團就本年度資源分配及分部表現 評估而向本集團最高管理層提供之須 予報告分部資料載列如下:

截至十二月三十一日止年度

		Integrated biomass utilisation project construction and operation 生物質綜合利用項目 建造及運營		utilisation project waste treatment project construction and construction and re operation operation 生物質綜合利用項目 危療及固麼處置項目		Environmental remediation project operation 環境修復項目運營		Solar energy and wind power project operation 光伏發電及 風電項目運營		Total 總計	
		2021		2021		2021		2021		2021	
		二零二一年 HK\$'000 港幣千元	二零二零年 HK\$'000 港幣千元	二零二一年 HK\$'000 港幣千元	二零二零年 HK\$'000 港幣千元	二零二一年 HK\$'000 港幣千元	二零二零年 HK\$'000 港幣千元	二零二一年 HK\$'000 港幣千元	二零二零年 HK\$'000 港幣千元	二零二一年 HK\$'000 港幣千元	二零二零年 HK\$'000 港幣千元
Segment revenue (note 5): Revenue from external customers and reportable segment revenue Segment results:	分部收益(附註5): 來自外界客戶的收益及 須予報告之分部收益 分部業績:	6,264,735	8,318,394	1,658,459	1,158,305	318,320	167,656	205,485	191,021	8,446,999	9,835,376
Reportable segment profit (adjusted EBITDA) Finance costs	須予報告之分部盈利 (經調整EBITDA) 財務費用 折舊及攤銷(包括未分配部分)	2,060,530	2,557,204	686,664	419,733	42,182	39,223	189,181	181,365	2,978,557 (741,858)	3,197,525 (543,564)
Depreciation and amortisation, including unallocated portion										(747,482)	(594,844)
Unallocated head office and corporate income	未分配總公司及企業收入									29,272	10,910
Unallocated head office and corporate expenses	未分配總公司及企業開支									(169,887)	(143,840
Consolidated profit before tax	綜合除稅前盈利									1,348,602	1,926,187

- 4. OPERATING SEGMENT INFORMATION (Continued)
- 4. 運營分部資料(續)
- (i) Segment results, assets and liabilities (Continued)
- (i) 分部業績、資產及負債(續)

For the year ended 31 December

截至十二月三十一日止年度

		Integrated utilisation construc opera 生物質綜合 建造及	n project tion and ation 合利用項目	waste treati construc oper	s and solid ment project ction and ation 發處置項目 及運營	Environ remediatio opera 環境修復	on project ation	Solar energy and wind power project operation 光伏發電及 風電項目連番			Total 總計 2021 2020
		2021	2020 二零二零年	2021	2020 二零二零年	2021	2020	2021	2020		2020
		ーキー一年 HK\$'000 港幣千元	—◆—◆年 HK\$'000 港幣千元	—苓——年 HK\$'000 港幣千元	—参—参年 HK\$'000 港幣千元	ー等ーー年 HK\$'000 港幣千元	二零二零年 HK\$'000 港幣千元	—苓——年 HK\$'000 港幣千元	—◆—◆年 HK\$'000 港幣千元	—参—一年 HK\$'000 港幣千元	—◆—◆年 HK\$'000 港幣千元
Other segment information:	其他分部資料:										
Finance costs	財務費用	383,670	336,161	48,120	38,950	10,707	8,065	19,031	19,537	461,528	402,713
Unallocated finance costs	未分配財務費用									280,330	140,851
Depreciation and amortisation	折舊及攤銷	478,280	369,157	180,518	139,606	13,217	13,989	71,109	65,699	743,124	588,451
Unallocated depreciation and amortisation	未分配折舊及攤銷									4,358	6,393
Impairment losses of intangible assets	無形資產耗損虧損	-	216,723	-	-	-	-	-	-	_	216,723
Impairment losses/(write-back of impairment)	應收賬款及合約資產耗損虧損/										
of debtors and contract assets and	(耗損撥回)及壞賬收回										
bad debt recovery		(881)	7,430	1,821	109	(554)	-	-	-	386	7,539
Share of (profits) and losses of joint ventures	所佔合營企業(盈利)及虧損	-	-	24,560	19,464	-	-	(248)	-	24,312	19,464
Share of profits of associates	所佔聯營公司盈利	(82,390)	-	-	-	-	-	-	-	(82,390)	-
Additions to property, plant and equipment,	增置物業、廠房及設備、使用權										
right-of-use assets, intangible assets,	資產、無形資產、商譽及										
goodwill and non-current portion of	預付款項之非即期部分										
prepayments		367,482	2,356,349	2,470,537	2,245,611	49,308	7,607	51,993	5,404	2,939,320	4,614,971
Additions to non-current portion of contract	增置合約資產之非即期部分										
assets		940,619	2,428,423	7,086	7,367	_				947,705	2,435,790

For the year ended 31 December

截至十二月三十一日止年度

		utilisation project was construction and o operation			ation 發處置項目	Environ remediatic opera 環境修復	on project ation	power proje 光伏	gy and wind oct operation 發電及 目運營		otal ®計
		2021 二零二一年 HK\$'000 港幣千元	2020 二零二零年 HK\$'000 港幣千元	2021 二零二一年 HK\$'000 港幣千元	2020 二零二零年 HK\$'000 港幣千元	2021 二零二一年 HK\$'000 港幣千元	2020 二零二零年 HK\$'000 港幣千元	2021 二零二一年 HK\$'000 港幣千元	2020 二零二零年 HK\$'000 港幣千元	2021 二零二一年 HK\$'000 港幣千元	2020 二零二零年 HK\$'000 港幣千元
Reportable segment assets Unallocated head office and corporate assets	須予報告之分部資產 未分配總公司及企業資產	28,328,011	25,658,491	9,223,772	6,707,061	759,083	660,590	1,388,933	1,312,799	39,699,799 839,782	34,338,941 925,727
Consolidated total assets	綜合資產總額									40,539,581	35,264,668
Reportable segment liabilities Unallocated head office and corporate liabilities	須予報告之分部負債 未分配總公司及企業負債	11,398,281	11,105,026	4,701,744	2,942,256	572,879	487,772	447,935	456,999	17,120,839 9,273,375	14,992,053 7,405,774
Consolidated total liabilities	綜合負債總額									26,394,214	22,397,827

4. OPERATING SEGMENT INFORMATION (Continued)

(ii) Geographic information

The following table sets out information about the geographical location of (i) the Group's revenue from external customers, (ii) the Group's property, plant and equipment, right-of-use assets and intangible assets and (iii) the Group's non-current portion of other receivables, deposits and prepayments and non-current portion of contract assets. The geographical location of customers is based on the location at which the services were provided. The geographical location of the assets is based on the physical location of the asset in the case of property, plant and equipment and right-of-use assets, whereas the location of the operation to which they are allocated in the case of other receivables, deposits and prepayments, intangible assets and contract assets.

4. 運營分部資料(續)

(ii) 地區資料

下表載列有關(i)本集團來自外界客戶之收益,(ii)本集團來自外界客戶之收益,(ii)本集團之物業、檢房(iii)本集團之其他應收款項、按金及預行,按金及預行,在地應收款項之所在地區的資料。。資產實際所在地點劃分之所在地區按資產實際所在地點(就一個原及設備以及使用權資產所,與大學之業務之所在地點(就一個於及之業務之所在地點(就一個於及之業務之所在地點(就一個於及之業務之所在地點(就一個於及之業務之所在地點(就一個於及之業務之所在地點(就一個於及之業務之所在地點(就一個於及一個於項。

		custo 來自外界 ? 2021	Revenue from external customers 來自外界客戶之收益		Property, plant and equipment, right-of-use assets and intangible assets 物業、廠房及設備、使用權資產及無形資產 2021 2020		prepayments and contract assets 其他應收款項、按金及 預付款項及合約資產之 非即期部分 2021 2020	
		HK\$'000 港幣千元	HK\$'000 港幣千元	HK\$'000 港幣千元	HK\$'000 港幣千元	HK\$'000 港幣千元	HK\$'000 港幣千元	
PRC Hong Kong Germany	中國 香港 德國	8,439,087 2,294 5,618	9,829,244 — 6,132	20,373,524 27,693 31,283	17,769,340 1,750 36,742	7,681,356 - -	7,131,903 — —	
Total	總計	8,446,999	9,835,376	20,432,500	17,807,832	7,681,356	7,131,903	

(iii) Information about a major customer

For the year ended 31 December 2021, the Group has transactions with one (2020: one) local government authority in the PRC from which the revenue individually exceeded 10% of the Group's total revenue. The aggregate revenue from this customer during the year ended 31 December 2021 amounted to HK\$2,148,756,000 (2020: HK\$1,847,626,000).

(iii) 主要客戶資料

截至二零二一年十二月三十一日止年度,本集團與中國一個當地政府機關(二零二零年:一個)進行交易,有關交易產生的收益單獨佔本集團收益總額10%以上。截至二零二一年十二月三十一日止年度,來自該客戶的收益總額為港幣2,148,756,000元(二零二零年:港幣1,847,626,000元)。

5. REVENUE

An analysis of revenue is as follows:

5. 收益

收益分析如下:

		2021 二零二一年	2020 二零二零年
		HK\$'000 港幣千元	HK\$'000 港幣千元
		他市门儿	他由一儿
Revenue from integrated biomass utilisation	生物質綜合利用項目		
project construction services	建造服務收益	859,786	3,869,337
Revenue from hazardous and solid waste	危廢及固廢處置項目		
treatment project construction services	建造服務收益	876,831	593,292
Revenue from integrated biomass utilisation	生物質綜合利用項目		
project operation services	運營服務收益	5,052,601	4,182,317
Revenue from hazardous and solid waste	危廢及固廢處置項目		
treatment project operation services	運營服務收益	774,542	557,647
Revenue from environmental remediation project	環境修復項目運營服務		
operation services	收益	318,320	167,656
Revenue from solar energy and wind power	光伏發電及風電項目		
project operation services	運營服務收益	205,485	191,021
Revenue from contracts with customers	客戶合約收益	8,087,565	9,561,270
Finance income from service concession	服務特許經營權安排之		
arrangements	財務收入	359,434	274,106
Total revenue	收益總額	8,446,999	9,835,376

The aggregated revenue from construction services, revenue from operation services and finance income derived from the local government authorities in the PRC amounted to HK\$6,945,368,000 (2020: HK\$8,659,260,000) for the year ended 31 December 2021. The revenues are included in four segments as disclosed in note 4 to the financial statements.

截至二零二一年十二月三十一日止年度,來自中國當地政府機關的建造服務收益、運營服務收益及財務收入總額為港幣6,945,368,000元(二零二零年:港幣8,659,260,000元)。如財務報表附註4所披露,該等收益計入四個分部。

5. REVENUE (Continued)

Revenue from contracts with customers

(a) Disaggregated revenue information

5. 收益(續)

客戶合約收益

(a) 經分拆收益資料

		Integrated biomass utilisation project construction and operation 生物質綜合利用項目 建造及運營		utilisation project waste treatment project construction and construction and ren operation operation 生物質綜合利用項目 危廢及固廢處置項目 建造及運營 環		remediation project operation 環境修復項目運營		Solar energy and wind power project operation 光伏發電及 風電項目運營		Total 總計	
		2021 二零二一年	2020	2021	2020	2021 二零二一年	2020		2020	2021	2020
		—专一一年 HK\$'000 港幣千元	—参—参年 HK\$'000 港幣千元	—零——年 HK\$'000 港幣千元	—参—参年 HK\$'000 港幣千元	ー 等 ーー年 HK\$'000 港幣千元	—参—参年 HK\$'000 港幣千元	—◆——年 HK\$'000 港幣千元	—◆—◆牛 HK\$'000 港幣千元	—零——年 HK\$'000 港幣千元	—参—参年 HK\$'000 港幣千元
(1) Towns of mands and another	(1) 化棒亚四次茶型										
(i) Types of goods and services Construction services	(i) 貨物及服務類型 建造服務	859,786	3.869.337	876.831	593.292	_	_	_	_	1,736,617	4.462.629
Operation services	運營服務	5,052,601	4,182,317	774,542	557,647	318,320	167,656	205,485	191,021	6,350,948	5,098,641
Total revenue from contracts with	客戶合約收益總額										
customers	各尸'百別'收益総朝	5,912,387	8,051,654	1,651,373	1,150,939	318,320	167,656	205,485	191,021	8,087,565	9,561,270
(ii) Geographical markets*	(ii) 地區市場*										
Hong Kong	香港	_	_	_	_	_	_	2,294	_	2,294	_
PRC	中國	5,912,387	8,051,654	1,651,373	1,150,939	318,320	167,656		184,889	8,079,653	9,555,138
Germany	德國	_	_	-	_	-	_	5,618	6,132	5,618	6,132
Total revenue from contracts with	客戶合約收益總額										
customers	台/ 口別牧童歌帜	5,912,387	8,051,654	1,651,373	1,150,939	318,320	167,656	205,485	191,021	8,087,565	9,561,270

^{*} The geographical location of customers is based on the location at which the services were provided.

Timing of revenue recognition

收益確認時間

		2021 二零二一年 HK\$'000 港幣千元	2020 二零二零年 HK\$'000 港幣千元
Services transferred over time Goods transferred at a point in time	隨時間轉移之服務 於某一時點轉移之貨物	7,967,798 119,767	9,489,724 71,546
		8,087,565	9,561,270

客戶所在地區按服務提供地點劃分。

5. REVENUE (Continued)

210

Revenue from contracts with customers (Continued)

(b) Performance obligations

The amounts of transaction prices allocated to the remaining performance obligations (unsatisfied or partially unsatisfied) as at 31 December are as follows:

5. 收益(續)

客戶合約收益(續)

(b) 履約責任

於十二月三十一日已分配至餘下履約 責任(未獲履行或部分未獲履行)之交 易價格金額如下:

	2021 二零二一年 HK\$'000 港幣千元	2020 二零二零年 HK\$'000 港幣千元
Expected to be recognised within one 預期將於一年內確認	40 400 000	0.704.000
Expected to be recognised after one year 預期將於一年後確認	10,190,090 177,318,474	9,784,220
	187,508,564	206,533,341

The amounts of transaction prices allocated to the remaining performance obligations which are expected to be recognised as revenue after one year relate to construction services and operation services in connection with the Group's environmental protection projects, of which the performance obligations are to be satisfied within 50 years. All the other amounts of transaction prices allocated to the remaining performance obligations are expected to be recognised as revenue within one year. The amounts disclosed above do not include variable consideration which is constrained.

The Group has applied the practical expedient under HKFRS 15 and does not include information about revenue that the Group will be entitled to when it satisfied the remaining performance obligations for contracts with an original expected duration of one year or less.

已分配至餘下履約責任並預期於一年後確認為收益之交易價格金額涉及本集團環保項目的須於五十年內履行建造服務及運營服務之履約責任。已分配至餘下履約責任之所有其他交易價格金額預期將於一年內確認為收益。上文所披露之金額並不包括受限制的可變代價。

本集團應用了香港財務報告準則第15 號下之可行權宜處理方法及並無包括 本集團將於原先預期時限為一年或以 內之合約之餘下履約責任獲完成時有 權獲得之收益之資料。

6. OTHER REVENUE, OTHER GAINS/(LOSSES), NET

An analysis of other revenue and other gains/(losses), net is as follows:

6. 其他收益、其他收益/(虧損) 淨額

其他收益及其他收益/(虧損)淨額之分析如下:

		2021 二零二一年 HK\$'000 港幣千元	2020 二零二零年 HK\$'000 港幣千元
Other revenue	其他收益		
Interest income	利息收入	23,103	17,451
Government grants*	政府補助金*	162,552	124,721
Value-added tax refunds**	增值税退税**	76,430	87,989
Others	其他	51,805	22,229
		313,890	252,390

- * Government grants of HK\$158,444,000 (2020: HK\$120,764,000) were granted during the year ended 31 December 2021 to subsidise certain integrated biomass utilisation and hazardous and solid waste treatment projects of the Group in the PRC. There were no unfulfilled conditions and other contingencies attached to the receipts of those grants. There is no assurance that the Group will continue to receive such grants in the future. Government grants received for which related expenditure has not yet been undertaken are included in deferred income in the consolidated statement of financial position.
- ** The Group was entitled to PRC value-added tax refunds of HK\$76,430,000 (2020: HK\$87,989,000) during the year ended 31 December 2021. There were no unfulfilled conditions and other contingencies attached to the receipts of such tax refunds. There is no assurance that the Group will continue to receive such tax refunds in the future.
- * 截至二零二一年十二月三十一日止年度, 本集團獲發政府補助金港幣158,444,000 元(二零二零年:港幣120,764,000元), 以資助本集團於中國的若干生物質綜合利 用及危廢及固廢處置項目。收取該等補助 金概無未達成條件及其他或然事項。概不 保證本集團日後將可繼續獲得該等補助 金。就尚未承擔相關開支之已收政府補助 金於綜合財務狀況表計入遞延收入。
- ** 截至二零二一年十二月三十一日止年度, 本集團有權獲得中國增值稅退稅港幣 76,430,000元(二零二零年:港幣 87,989,000元)。收取該等退稅概無未達 成條件及其他或然事項。概不保證本集團 日後將可繼續獲得該等退稅。

OTHER REVENUE, OTHER GAINS/(LOSSES), 6. NET (Continued)

6. 其他收益、其他收益/(虧損) 淨額(續)

		2021 二零二一年 HK\$'000 港幣千元	2020 二零二零年 HK\$'000 港幣千元
Other gains/(losses), net Net gain on disposal of items of property, plant and equipment	其他收益/(虧損)淨額 出售物業、廠房及設備 項目之淨收益	1,468	384
Write-back of impairment/(impairment losses) of contract assets Impairment losses of debtors Bad debt recovered	合約資產耗損撥回/ (耗損虧損) 應收賬款耗損虧損 壞賬收回	1,094 (2,134) 654	(7,524) (15)
Dad dobt tootto.ed	2/M MH	1,082	(7,155)

7. FINANCE COSTS

An analysis of finance costs is as follows:

7. 財務費用

財務費用分析如下:

		2021 二零二一年 HK\$'000 港幣千元	2020 二零二零年 HK\$'000 港幣千元
Interest on bank and other borrowings Interest on medium-term notes Interest on lease liabilities Asset-backed notes arrangement fee	銀行及其他借貸之利息 中期票據之利息 租賃負債之利息 資產支持票據 權利維持費	648,344 62,247 610 94,730	539,409 23,026 466
Finance costs incurred Less: interest capitalised*	產生之財務費用 減:資本化之利息*	805,931 (64,073) 741,858	562,901 (19,337) 543,564

The borrowing costs have been capitalised at a rate ranging from 3.89% to 4.75% (2020: 3.05% to 4.95%) per annum during the year ended 31 December 2021.

截至二零二一年十二月三十一日止年度, 借貸成本乃按介乎3.89%至4.75%(二零二 零年:3.05%至4.95%)的年利率予以資本 化。

8. PROFIT BEFORE TAX

8. 除税前盈利

The Group's profit before tax is arrived at after charging/ (crediting):

本集團除税前盈利已扣除/(計入):

		2021	2020
		二零二一年	二零二零年
			HK\$'000
		港幣千元	港幣千元
Cost of inventories consumed	已耗用存貨之成本	2,943,017	2,190,698
Depreciation of property, plant and equipment*	物業、廠房及設備折舊*	198,997	172,296
Depreciation of right-of-use assets	使用權資產折舊	18,093	16,625
Amortisation of intangible assets**	無形資產攤銷**	530,392	405,923
Lease payments not included in the	未計入租賃負債計量之		
measurement of lease liabilities	租賃付款	15,682	11,791
Auditor's remuneration	核數師薪酬		
- audit services	- 審核服務	2,900	2,650
- other services	- 其他服務	1,000	729
		3,900	3,379
Employee benefit expense (excluding directors'	僱員福利開支(不包括		
remuneration (note 9))#	董事酬金(附註9))#		
Wages and salaries	工資及薪金	707,743	607,632
Pension scheme contributions	退休保障計劃供款	66,514	31,218
		774,257	638,850
Impairment losses of debtors	應收賬款耗損虧損	2,134	15
Impairment losses of intangible assets	無形資產耗損虧損	_	216,723
(Write-back of impairment)/impairment losses of	合約資產(耗損撥回)/		
contract assets	耗損虧損	(1,094)	7,524
Foreign exchange differences, net	匯兑淨差額	10,677	(244)

8. PROFIT BEFORE TAX (Continued)

- * The depreciation of property, plant and equipment of HK\$163,026,000 (2020: HK\$139,906,000) was included in "Direct cost and operating expense" on the face of the consolidated statement of profit or loss.
- ** The amortisation of intangible assets of HK\$512,008,000 (2020: HK\$386,507,000) was included in "Direct cost and operating expense" on the face of the consolidated statement of profit or loss.
- As at 31 December 2021, the Group had no forfeited contributions available to reduce its contributions to the pension schemes in future years (2020: Nil).

9. DIRECTORS' AND CHIEF EXECUTIVES' REMUNERATION

Directors' and chief executive's remuneration for the year, disclosed pursuant to the Listing Rules, section 383(1)(a), (b), (c) and (f) of the Hong Kong Companies Ordinance and Part 2 of the Companies (Disclosure of Information about Benefits of Directors) Regulation, is as follows:

8. 除税前盈利(續)

- * 物業、廠房及設備折舊港幣163,026,000 元(二零二零年:港幣139,906,000元)計 入綜合損益表「直接成本及經營費用」內。
- ** 無形資產攤銷港幣512,008,000元(二零二零年:港幣386,507,000元)計入綜合損益表「直接成本及經營費用」內。
- # 於二零二一年十二月三十一日,本集團並 無沒收供款可用以扣減本集團在未來年度 之退休保障計劃供款(二零二零年:無)。

9. 董事及主要行政人員酬金

根據《上市規則》、香港公司條例第383(1) (a)、(b)、(c)及(f)條及公司(披露董事利益資料)規例第2部披露之年內董事及主要行政人員酬金如下:

		Group 本集團	
		2021 二零二一年	2020 二零二零年
		HK\$'000 港幣千元	HK\$'000 港幣千元
Fees	袍金	990	720
	# /L 포비스		
Other emoluments: Salaries, allowances and benefits in kind	其他酬金: 薪金、津貼及		
	實物利益	4,952	5,116
Discretionary bonuses	酌情花紅	5,183	5,122
Pension scheme contributions	退休保障計劃供款	972	1,232
		11,107	11,470
		12,097	12,190

9. DIRECTORS' AND CHIEF EXECUTIVES' REMUNERATION (Continued)

9. 董事及主要行政人員酬金(續)

2021

二零二一年

		Fees 袍金 HK\$'000 港幣千元	Salaries, allowances and benefits in kind 薪金、津貼及 實物利益 HK\$'000 港幣千元	Discretionary bonuses 酌情花紅 HK\$'000 港幣千元	Pension scheme contributions 退休保障 計劃供款 HK\$'000 港幣千元	Tota 總計 HK\$'000 港幣千元
Executive directors	執行董事					
QIAN Xiaodong	錢曉東	_	2,036	2,098	47	4,18
YANG Zhiqiang	楊志強	_	1,458	1,485	466	3,409
LO Kam Fan	盧錦勳	_	1,458	1,600	459	3,517
		_	4,952	5,183	972	11,10
Non-executive directors	非執行董事					
WANG Tianyi	王天義	_	_	_	_	_
GUO Ying	郭穎	_	_	_	_	_
SONG Jian	宋儉		_			-
		_	-	_	_	
Independent non-executive directors	獨立非執行董事					
CHOW Siu Lui	郷小磊	330	_	_	_	33(
Philip TSAO	曹為實	330	_	_	_	33(
YAN Houmin	嚴厚民	330	_	_		330
		990	_	_	_	99

9. DIRECTORS' AND CHIEF EXECUTIVES' REMUNERATION (Continued)

9. 董事及主要行政人員酬金(續)

2020 二零二零年

		Fees 袍金 HK\$'000 港幣千元	Salaries, allowances and benefits in kind 薪金、津貼及 實物利益 HK\$'000 港幣千元	Discretionary bonuses 酌情花紅 HK\$'000 港幣千元	Pension scheme contributions 退休保障計劃 供款 HK\$'000 港幣千元	Tota 總計 HK\$*000 港幣千元
Executive directors	執行董事					
QIAN Xiaodong	錢曉東	_	2,024	1,872	308	4,204
YANG Zhiqiang	楊志強	_	1,456	1,650	466	3,57
LO Kam Fan	盧錦勳	_	1,456	1,600	458	3,51
		_	4,936	5,122	1,232	11,29
Non-executive directors	非執行董事					
WANG Tianyi	王天義	_	_	-	_	-
GUO Ying	郭穎	_	_	_	_	-
SONG Jian	<u>宋儉</u>	_	_			
					_	_
		_		_		
Independent non-executive directors	獨立非執行董事					
•	獨立非執行董事 鄒小磊		60		_	30
CHOW Siu Lui			60 60		_ _ _	30
CHOW Siu Lui Philip TSAO	鄒小磊	240		- - - -	- - -	30
Independent non-executive directors CHOW Siu Lui Philip TSAO YAN Houmin	鄒小磊 曹為實	240 240	60	- - - -	- - -	

There was no arrangement under which a director or the chief executive waived or agreed to waive any remuneration during the year.

本公司並無訂立任何董事或主要行政人員 須於年內放棄或同意放棄任何薪酬的安排。

The discretionary bonuses of the Chief Executive Officer of the Company will be paid by instalments.

本公司行政總裁的酌情花紅將分期發放。

10. FIVE HIGHEST PAID EMPLOYEES

The five highest paid employees during the year included three directors (2020: three directors), details of whose remuneration are set out in note 9 above. Details of the remuneration for the year of the remaining two (2020: two) highest paid employees who are neither a director nor chief executive of the Company are as follows:

10. 万名最高薪酬僱員

年內五名最高薪酬僱員包括三名董事(二零二零年:三名董事),彼等之薪酬詳情載於上文附註9。年內餘下兩名(二零二零年:兩名)並非本公司董事或主要行政人員之最高薪酬僱員的薪酬詳情如下:

	2021 二零二一年 HK\$'000 港幣千元	2020 二零二零年 HK\$'000 港幣千元
Salaries and other emoluments 薪金及其 Discretionary bonuses 酌情花紅 Pension scheme contributions 退休保障		2,128 2,830 455
	5,345	5,413

The number of the highest paid non-director and non-chief executive employees whose remuneration fell within the following bands is as follows:

薪酬介乎以下範圍之非董事及非主要行政 人員最高薪酬僱員的人數如下:

		Number of employees 僱員人數 2021 2020		
			二零二零年	
HK\$2,500,001 — HK\$3,000,000	港幣2,500,001元至			
	港幣3,000,000元	2	2	

During the year, no emoluments were paid by the Group to the directors of the Company or any of the highest paid employees who are not a director of the Company as an inducement to join or upon joining the Group or as compensation for loss of office.

年內,本集團並無向本公司董事或任何並 非本公司董事之最高薪酬僱員支付任何酬 金,作為加入本集團或於加入本集團時之 獎勵或離職補償。

11. INCOME TAX

No provision for Hong Kong profits tax has been made as the Group did not generate any assessable profits arising in Hong Kong for the year ended 31 December 2021 (2020: Nil).

Tax for the PRC operations is charged at the statutory rate of 25% of the assessable profits under tax rules and regulations in the PRC. During the year, certain PRC subsidiaries are subject to tax concessions under the relevant tax rules and regulations.

11. 所得税

由於本集團於截至二零二一年十二月三十一 日止年度在香港並無賺取任何應課税盈利, 故此並無作出香港利得税撥備(二零二零 年:無)。

中國業務之税項根據中國税務法律及法規,按應課税盈利以法定税率25%計算。年內,根據相關稅務法律及法規,若干中國附屬公司享有稅項優惠。

		2021 二零二一年 HK\$'000 港幣千元	2020 二零二零年 HK\$'000 港幣千元
Current tax — Elsewhere Charge for the year Overprovision in prior years	本期税項 一 其他地方 本年度開支 過往年度超額撥備	136,106 (7,113)	197,705 (6,946)
Deferred tax (note 27)	遞延税項(附註27)	99,578	222,120
Total tax expenses for the year	本年度税項開支總額	228,571	412,879

11. INCOME TAX (Continued)

A reconciliation of the tax expense applicable to profit before tax at the statutory rates for the countries or jurisdictions in which the Company and the majority of its subsidiaries are domiciled to the tax expense at the effective tax rates is as follows:

11. 所得税(續)

按適用於本公司及其大部分附屬公司所在 國家或司法權區之法定税率計算除税前盈 利之税項支出與按實際税率計算之税項支 出之對賬如下:

		2021 二零二一年 HK\$'000 港幣千元	2020 二零二零年 HK\$'000 港幣千元
Profit before tax	除税前盈利	1,348,602	1,926,187
Tax at the statutory tax rate	按法定税率計算之税項	329,308	499,398
Difference in tax rates enacted by local	地方當局頒佈之		
authorities	税率差異	(85,907)	(97,345)
Effect of withholding tax on the distributable	預扣税對本集團		
and distributed profits of the Group's PRC	中國附屬公司可供		
subsidiaries	分派及已分派盈利		
	之影響	(14,715)	(6,801)
Overprovision in respect of prior years	過往年度超額撥備	(7,113)	(6,946)
Income not subject to tax	毋須課税收入	(11,891)	(7,348)
Expenses not deductible for tax	不可扣税開支	18,889	31,921
Tax expense at the Group's effective rate	按本集團實際税率計算		
	之税項支出	228,571	412,879

12. DIVIDENDS

12. 股息

		2021 二零二一年 HK\$'000 港幣千元	2020 二零二零年 HK\$'000 港幣千元
Dividends attributable to the year: Interim — HK7.0 cents	本年度股息: 中期 一 每股普通股		
(2020: HK8.0 cents) per ordinary share	7.0港仙(二零二零 年:8.0港仙)	144,625	165,286
Final - HK4.0 cents (2020: HK7.0 cents) per ordinary share	末期 - 每股普通股 4.0港仙(二零二零		
	年:7.0港仙)	82,643	144,625
		227,268	309,911

The final dividend for the year is proposed after the end of the reporting period and is subject to the approval of the Company's shareholders at the forthcoming annual general meeting. 本年度之末期股息擬於報告期末後分派及 須待本公司股東在應屆股東周年大會上批 准後方可作實。

13. EARNINGS PER SHARE ATTRIBUTABLE TO EQUITY SHAREHOLDERS OF THE COMPANY

The calculation of the basic earnings per share amount is based on the profit for the year attributable to equity shareholders of the Company of HK\$1,110,385,000 (2020: HK\$1,502,532,000), and the weighted average number of ordinary shares of 2,066,078,000 (2020: 2,066,078,000) in issue during the year.

No adjustment has been made to the basic earnings per share amounts presented for the years ended 31 December 2021 and 2020 in the calculation of diluted earnings per share as there were no potential dilutive ordinary shares during the years ended 31 December 2021 and 2020.

13. 本公司權益股東應佔每股盈利

每股基本盈利金額乃按本公司權益股東應 佔本年度盈利港幣1,110,385,000元(二零 二零年:港幣1,502,532,000元)以及年內已 發行普通股加權平均數2,066,078,000股 (二零二零年:2,066,078,000股)計算。

於計算每股攤薄盈利時,並無對所呈列截至二零二一年及二零二零年十二月三十一日止年度之每股基本盈利金額作出調整, 乃由於截至二零二一年及二零二零年十二月三十一日止年度並無具潛在攤薄影響之普通股。

14. PROPERTY, PLANT AND EQUIPMENT 14. 物業、廠房及設備

		Buildings 樓宇 HK\$'000 港幣千元	Plant and machinery 廠房及機器 HK\$'000 港幣千元	Leasehold improvements, furniture and fixtures 租賃物業裝修、 傢私及裝置 HK\$'000 港幣千元	Motor vehicles, electronic equipment and others 汽車、電子設備 及其他 HK\$'000 港幣千元	Construction in progress 在建工程 HK\$'000 港幣千元	Total 總額 HK\$'000 港幣千元
Cost: At 1 January 2021 Additions Disposals and write-off Acquisition of a subsidiary	成本: 於二零二一年 一月一日 增置 出售及撇銷 收購一間附屬公司	850,789 248,664 (877)	2,024,733 432,074 (124)	70,727 29,676 (134)	256,847 16,210 (2,802)	1,378,578 784,292 —	4,581,674 1,510,916 (3,937)
(note 30) Transfers Exchange realignment	收牌一间附屬公司 (附註30) 轉撥 匯兑調整	509,853 64,071	11,805 81,640 94,331	3,972	11,076	- (591,493) 58,913	11,805 — 232,363
At 31 December 2021	於二零二一年 十二月三十一日	1,672,500	2,644,459	104,241	281,331	1,630,290	6,332,821
Accumulated depreciation: At 1 January 2021 Charge for the year Disposals and write-off Exchange realignment	累計折舊: 於二年 一月 一月 一月 一月 一月 一月 一月 一月 一月 一月 一月 一月 一月	97,330 32,699 (485) 5,145	510,060 111,806 (48) 24,481	27,986 29,063 (127) 2,238	98,178 25,429 (2,358) 4,404	- - - -	733,554 198,997 (3,018) 36,268
At 31 December 2021	於二零二一年 十二月三十一日	134,689	646,299	59,160	125,653	_	965,801
Net carrying amount: At 31 December 2021	脹面淨值: 於二零二一年 十二月三十一日	1,537,811	1,998,160	45,081	155,678	1,630,290	5,367,020

14. PROPERTY, PLANT AND EQUIPMENT 14. 物業、廠房及設備(*續*) (Continued)

		Buildings 樓宇 HK\$'000 港幣千元	Plant and machinery 廠房及機器 HK\$'000 港幣千元	Leasehold improvements, furniture and fixtures 租賃物業裝修、 傢私及裝置 HK\$'000 港幣千元	Motor vehicles, electronic equipment and others 汽車、電子設備 及其他 HK\$*000 港幣千元	Construction in progress 在建工程 HK\$'000 港幣千元	Total 總額 HK\$'000 港幣千元
Cost: At 1 January 2020	成本: 於二零二零年						
	一月一日	680,349	1,725,374	43,594	214,931	483,336	3,147,584
Additions	增置	39,358	7,379	23,188	25,255	1,058,188	1,153,368
Disposals and write-off Transfers	出售及撇銷 轉撥	- 75,820	160,259	(715) —	(212)	(236,079)	(927)
Exchange realignment	理 注 注 注 注 注	55,262	131,721	4,660	16,873	73,133	281,649
At 31 December 2020	於二零二零年 十二月三十一日	850,789	2,024,733	70,727	256,847	1,378,578	4,581,674
Accumulated depreciation: At 1 January 2020	累計折舊: 於二零二零年						
7 1 0 and any 2020	一月一日	67,304	368,782	14,788	66,126	_	517,000
Charge for the year	本年度開支	24,152	110,046	11,591	26,507	-	172,296
Disposals and write-off	出售及撤銷	-	-	(122)	(61)	-	(183)
Exchange realignment	匯兑調整	5,874	31,232	1,729	5,606	_	44,441
At 31 December 2020	於二零二零年 十二月三十一日	97,330	510,060	27,986	98,178	-	733,554
Net carrying amount: At 31 December 2020		753,459	1,514,673	42,741	158,669	1,378,578	3,848,120

15. LEASES

The Group as a lessee

The Group has lease contracts for various items of buildings used in its operations. Lump sum payments were made upfront to acquire the leased land from the owners with lease terms of 10 to 50 years, and no ongoing payments will be made under the terms of these land leases. Leases of buildings generally have lease terms between 20 and 30 years. Generally, the Group is restricted from assigning and subleasing the leased assets outside the Group.

(a) Right-of-use assets

The carrying amounts of the Group's right-of-use assets and the movements during the year are as follows:

15. 租賃

本集團作為承租人

本集團具有涉及業務運作中使用的樓宇項目等多個項目的租賃合約。本集團已作出一次性前期付款,從擁有人獲取租期為十年至五十年的租賃土地,而根據該等土地租賃之條款,無需作出持續性付款。樓宇租賃租期一般為二十年至三十年。基本上,本集團不得向本集團以外人士轉讓及分租有關租賃資產。

(a) 使用權資產

本集團使用權資產之賬面值及其年內 變動如下:

		Buildings 樓宇 HK\$'000 港幣千元	Prepaid land lease payments 預付土地 租賃款項 HK\$'000 港幣千元	Total 總額 HK\$'000 港幣千元
As at 1 January 2020	於二零二零			
	年一月一日	12,659	403,987	416,646
Additions	增置	_	210,007	210,007
Depreciation provided	年內已計提折舊			
during the year		(4,874)	(11,751)	(16,625)
Exchange realignment		446	38,135	38,581
As at 31 December 2020 and 1 January 2021	於二零二零年 十二月三十一日 及二零二一年			
	一月一日	8,231	640,378	648,609
Additions Acquisition of a subsidiary	增置 收購一間附屬	1,733	62,210	63,943
(note 30)	公司(附註30)	6,176	_	6,176
Disposal Depreciation provided	出售 年內已計提折舊	_	(15,474)	(15,474)
during the year		(2,528)	(15,565)	(18,093)
Exchange realignment	匯兑調整	233	14,823	15,056
As at 31 December 2021	於二零二一年 十二月三十一日	13,845	686,372	700,217

15. LEASES (Continued)

The Group as a lessee (Continued)

(b) Lease liabilities

The carrying amount of lease liabilities and the movements during the year are as follows:

15. 租賃(續)

本集團作為承租人(續)

(b) 租賃負債

租賃負債之賬面值及其年內變動如下:

		2021 二零二一年 HK\$'000 港幣千元	2020 二零二零年 HK\$'000 港幣千元
Carrying amount at 1 January New leases Acquisition of a subsidiary (note 30)	於一月一日之賬面值 新訂租賃 收購一間附屬公司	8,836 1,733	13,015 —
Accretion of interest recognised during the year	(附註30) 年內已確認利息增加	7,145 610	466
Payments Exchange realignment	付款 匯兑調整	(2,934)	(5,108) 463
Carrying amount as at 31 December	於十二月三十一日之 賬面值	15,636	8,836
Analysed into: Current portion Non-current portion	分析: 即期部分 非即期部分	854 14,782	2,333 6,503

The maturity analysis of lease liabilities is disclosed in note 38 to the financial statements.

租賃負債之到期情況分析於財務報表 附註38披露。

15. LEASES (Continued)

The Group as a lessee (Continued)

(b) Lease liabilities (Continued)

The amounts recognised in profit or loss in relation to leases are as follows:

15. 租賃(續)

本集團作為承租人(續)

(b) 租賃負債(續)

於損益表中確認之租賃相關金額如下:

		2021 二零二一年 HK\$'000 港幣千元	2020 二零二零年 HK\$'000 港幣千元
Interest on lease liabilities Depreciation charge of right-of-use assets Expense relating to short-term leases not included in the measurement of lease liabilities	租賃負債之利息 使用權資產折舊費 有關短期租賃的開支 未計入租賃負債計量	610 18,093 15,682	466 16,625 11,791
Total amount recognised in profit or loss	於損益表中確認之總金額	34,385	28,882

The total cash outflow for leases and future cash outflows relating to leases that have not yet commenced are disclosed in notes 31(c) and 38 to the financial statements.

租賃之現金流出總額及尚未開始之租 賃之相關未來現金流出分別於財務報 表附註31(c)及38披露。

16. GOODWILL

16. 商譽

		2021 二零二一年 HK\$'000 港幣千元	2020 二零二零年 HK\$'000 港幣千元
At 1 January Exchange realignment	於一月一日 匯兑調整	157,609 5,029	149,079 8,530
Cost and net carrying amount at 31 December	於十二月三十一日之 成本值及賬面淨值	162,638	157,609

Impairment testing of goodwill

The carrying amounts of goodwill acquired through business combinations have been allocated to the relevant cash-generating units ("CGUs") of the individual companies for impairment testing, which are summarised as follows:

商譽之耗損測試

下表列示個別公司為進行耗損測試透過業務合併所收購已分配至相關現金產生單位(「現金產生單位」)之商譽之賬面值,其概述如下:

		2021 二零二一年 HK\$'000 港幣千元	2020 二零二零年 HK\$'000 港幣千元
Environmental remediation segment: Suntime Environmental Remediation CO., Ltd	環境修復分部: 上田環境修復有限 公司	75,002	72,682
EB Greentech Technology (Wuxi) Limited* (formerly known as: Jiangsu Jiayuan Environmental Technology Company	光大綠色環保科技 (無錫)有限公司 (前稱江蘇佳願環境	71 904	60 594
Limited) Hazardous and solid waste treatment segment: Zhangjiagang Gelin Environmental Engineering Co., Ltd.	科技有限公司) 危廢及固廢處置分部: 張家港格林環境工程 有限公司	71,804 15,832	69,584 15,343
Out, Etdi	ПКИП	162,638	157,609

The goodwill of HK\$75,002,000 as at 31 December 2021 (2020: HK\$72,682,000) arose from the acquisition of 88.88% of the equity interest in Suntime Environmental Remediation CO., Ltd ("Suntime Environmental") in 2019, and is attributable mainly to the expected synergies from combining the operations of the Group and the acquiree.

於二零二一年十二月三十一日之商譽港幣75,002,000元(二零二零年:港幣72,682,000元)來自二零一九年收購上田環境修復有限公司(「上田環境」)88.88%股權,其主要根據本集團及被收購公司合併業務之預期協同效益而計算。

16. GOODWILL (Continued)

Impairment testing of goodwill (Continued)

The goodwill of HK\$71,804,000 as at 31 December 2021 (2020: HK\$69,584,000) arose from the acquisition of 90% of the equity interest in EB Greentech Technology (Wuxi) Limited* ("Wuxi Technology") in 2019, and is attributable mainly to the expected synergies from combining the operations of the Group and the acquiree.

The goodwill of HK\$15,832,000 as at 31 December 2021 (2020: HK\$15,343,000) arose from the acquisition of 100% of the equity interest in Zhangjiagang Gelin Environmental Engineering Company Limited* ("Zhangjiagang Gelin") in 2019, and is attributable mainly to the expected synergies from combining the operations of the Group and the acquiree.

The recoverable amounts of the respective CGUs are determined based on value-in-use calculations. These calculations use cash flow projections based on financial budgets approved by management covering a five-year period. The pre-tax discount rates ranging from 10.6% to 10.8% (2020: 11.6% to 12.0%) have been used for the value-in-use calculations, and cash flows beyond the five-year period were extrapolated using a growth rate of 2% to 3% (2020: 2% to 3%). Management determined the budgets based on service agreements governing the relevant operations. The discount rates used are pre-tax and reflect specific risks relating to the relevant segments.

Based on management's assessment, no impairment is considered necessary at 31 December 2021 (2020: Nil).

16. 商譽(續)

商譽之耗損測試(續)

於二零二一年十二月三十一日之商譽港幣71,804,000元(二零二零年:港幣69,584,000元)來自二零一九年收購光大綠色環保科技(無錫)有限公司(「無錫科技」)90%股權,其主要根據本集團及被收購公司合併業務之預期協同效益而計算。

於二零二一年十二月三十一日之商譽港幣 15,832,000元(二零二零年:港幣 15,343,000元)來自二零一九年收購張家港 格林環境工程有限公司(「張家港格林」) 100%股權,其主要根據本集團及被收購公 司合併業務之預期協同效益而計算。

有關現金產生單位之可收回金額乃根據使用價值計算法釐定。計算方法按照管理層已核准之五年期間財務預算之現金流量預測估計。用於計算使用價值之稅前貼現率為介乎10.6%至10.8%(二零二零年:11.6%至12.0%),而超過五年期間之現金流量乃以增長率2%至3%(二零二零年:2%至3%)推算。管理層根據監管有關業務之服務協議,釐定有關預算。所使用之貼現率為能反映有關分部特定風險之除稅前貼現率。

根據管理層評估,於二零二一年十二月 三十一日,毋需作出任何耗損(二零二零 年:無)。

17. INTANGIBLE ASSETS

17. 無形資產

		Integrated biomass utilisation project operating rights 生物質综合利用 項目運營權 HK\$*000 港幣千元	Hazardous and solid waste treatment project operating rights 危廢及固廢處置 項目運營權 HK\$'000 港幣千元	Licences 牌照 HK\$'000 港幣千元	Technologies 技術 HK\$'000 港幣千元	Backlog contracts 未完成合同 HK\$'000 港幣千元	Computer software 電腦軟件 HK\$'000 港幣千元	Total intangible assets 無形資產總值 HK\$'000 港幣千元
31 December 2021	二零二一年十二月三十一日 成本:							
Cost: At 1 January 2021 Additions	成本· 於二零二一年一月一日 增置 匯兑調整	11,972,035 271,455	2,491,367 876,830 92,722	138,810	14,561 - 465	3,143 - 101	11,858 3,716 438	14,631,774 1,152,001 485,784
Exchange realignment	—————————————————————————————————————	387,628	92,122	4,430	403	101	430	400,704
At 31 December 2021	於二零二一年十二月三十一日	12,631,118	3,460,919	143,240	15,026	3,244	16,012	16,269,559
Accumulated amortisation and impairment: At 1 January 2021 Charge for the year Exchange realignment	累計攤銷及耗損: 於二零二一年一月一日 本年度開支 匯兑調整	1,122,753 417,538 43,700	162,355 94,644 7,477	27,432 14,142 1,722	3,640 1,848 147	3,143 - 101	1,348 2,220 86	1,320,671 530,392 53,233
At 31 December 2021	於二零二一年十二月三十一日	1,583,991	264,476	43,296	5,635	3,244	3,654	1,904,296
Net carrying amount: At 31 December 2021	腰面淨值: 於二零二一年十二月三十一日	11,047,127	3,196,443	99,944	9,391	_	12,358	14,365,263
31 December 2020 Cost:	二零二零年十二月三十一日 成本:							
At 1 January 2020 Additions Exchange realignment	於二零二零年一月一日 增置 匯光調整	9,523,715 1,711,243 737,077	1,746,511 593,292 151,564	116,838 13,306 8,666	13,633 - 928	2,941 — 202	- 11,255 603	11,403,638 2,329,096 899,040
At 31 December 2020	於二零二零年十二月三十一日	11,972,035	2,491,367	138,810	14,561	3,143	11,858	14,631,774
Accumulated amortisation and impairment:	累計攤銷及耗損:							
At 1 January 2020	於二零二零年一月一日	524,699	82,242	12,187	1,704	1,471	-	622,303
Charge for the year Impairment	本年度開支 耗損	317,008 216,723	70,727 —	13,683	1,728 —	1,491 —	1,286 —	405,923 216,723
Exchange realignment	匯兑調整	64,323	9,386	1,562	208	181	62	75,722
At 31 December 2020	於二零二零年十二月三十一日	1,122,753	162,355	27,432	3,640	3,143	1,348	1,320,671
Net carrying amount:	賬面淨值:							

17. INTANGIBLE ASSETS (Continued)

Notes:

(a) Intangible assets which are identified with indicators of impairment or had not commenced operation as at the end of reporting period are reviewed for impairment based on individual asset or individual cash-generating units ("CGUs"). These assets have been allocated to individual CGUs in the integrated biomass utilisation, and solar energy and wind power segments. The operating plants under each service concession agreement was identified as a CGU. The recoverable amount of each CGU to which these assets were allocated was determined based on fair value less cost of disposal ("FVLCD") calculations using the discounted cash flow method.

Under the discounted cash flow method, fair value is estimated based on projection of a series of cash flows from the perspective of market participants covering projection periods of the remaining service concession periods which are stipulated in the respective service concession agreements. A market-derived discount rate is applied to the projected cash flows in order to establish the present value of the cash flows.

Key assumptions used in FVLCD calculations of the relevant CGUs include revenue annual growth rate, operating costs and discount rates. Revenue is projected with a constant unit price and processing volume at growth rates of 5% to 8% (2020: 5% to 8%) per annum (till reaching optimal production capacity) over the projection periods. Operating expenses are expected to increase at the long term inflation rate. The pretax discount rates applied to the cash flow projections range from 13.3% to 17.9% (2020: 13.5% to 17.5%). Assumptions used are made with reference to historical data of existing projects, observable market data of comparable companies and industry reports, management's expectation for the market development and their business plans. The discount rates used are the pre-tax rates that reflect the current market assessments of the time value of money and the specific risks relating to the relevant CGUs.

17. 無形資產(續)

附註:

(a) 確認為有減值跡象或截至報告期末尚未開始投入運營的無形資產乃根據個別資產或個別現金產生單位(「現金產生單位」)進行減值審查。該等資產已獲分配至生物質綜合利用、光伏發電及風電分部的個別現金產生單位,及將服務特許經營權協議各自項下的運營廠房識別為一個現金產生單位。該等資產所分配的各個現金產生單位的可收回金額乃根據公允值減出售成本(「FVLCD」)計算方法使用貼現現金流量法釐定。

根據貼現現金流量法,公允值根據一系列 現金流量的預測從市場參與者的角度估計,涵蓋各服務特許經營權協議規定的剩 餘服務特許經營權期限的預測期間。採用 市場衍生的貼現率預測現金流量,以確立 現金流量現值。

相關現金產生單位的FVLCD計算方法所用的主要假設包括年度收益增長率、營運成本及貼現率。預測期間收益按固定單量以每年5%至8%(二零二零年:5%至8%)的增長率增長(直至達到最佳效能)預測。營運費用預期將按長期通脹率增長。應用於現金流量預測的稅前貼現率增置介乎13.3%至17.9%(二零二零年:13.5%至17.5%)。所使用的假設乃參所理目的歷史資料、可資比較公司的場別不可預目的歷史資料、可資比較公司的場別不可預則及彼等的業務計劃作出。所使用的貼現率為反映當前市場對貨幣時間價值的評估及與相關現金產生單位有關的特定風險的稅前利率。

17. INTANGIBLE ASSETS (Continued)

Notes: (Continued)

230

(a) (Continued)

A significant increase (decrease) in the revenue growth rate in isolation would result in a significant increase (decrease) in the fair value of the relevant CGUs. A significant increase (decrease) in the discount rate and inflation rate in isolation would result in a significant decrease (increase) in the fair value of the relevant CGUs. The fair value measurement was categorised under Level 3 with significant unobservable inputs.

Based on the management assessment, no impairment losses on intangible assets was considered as necessary as at 31 December 2021. Pursuant to the supplementary circular on issues related to the "Opinions on promoting the healthy development of non-hydro renewable power generation" (Caijian [2020] No 426) (關於《促進非水可再生能 源發電健康發展的若干意見》有關事項的補充通知) issued during the year ended 31 December 2020, the Group will not be entitled to the renewable energy tariff subsidy for certain projects either when the operation period exceeds certain years or when lifetime operation hours exceed certain hours, whichever is earlier. Accordingly, impairment losses of HK\$216,723,000 on certain intangible assets in the integrated biomass utilisation segment had been recognised for the year ended 31 December 2020. The aggregate recoverable amounts of the relevant CGUs as at 31 December 2020 with impairment loss recognised amounted to HK\$2,287,963,000.

(b) As at 31 December 2021, there were certain projects that had not commenced operation, the amount of the project operating rights of these projects was HK\$1,712,057,000 (2020: HK\$1,763,796,000).

17. 無形資產(續)

附註:(續)

(a) *(續)*

收益增長率大幅單項增加(減少)將導致相關現金產生單位的公允值大幅增加(減少)。貼現率及通貨膨脹率大幅單項增加(減少)將導致相關現金產生單位的公允值大幅減少(增加)。公允值計量分類為第三級,有重大不可觀察輸入數據。

(b) 於二零二一年十二月三十一日,若干項目 尚未開始營運,該等項目的項目經營權為 港幣1,712,057,000元(二零二零年:港幣 1,763,796,000元)。

18. INTERESTS IN JOINT VENTURES

18. 合營企業權益

		2021 二零二一年 HK\$'000 港幣千元	2020 二零二零年 HK\$'000 港幣千元
Share of net assets	應佔資產淨額	24,761	44,632

Particulars of the Group's joint ventures are as follows:

本集團合營企業之詳情如下:

			Proportion of ownership interest 擁有權益比例			
Name of joint ventures 合營企業名稱	Place of incorporation and business 註冊成立及 營業地點	Particulars of paid-up capital 已缴足股本詳情	Group' effective interest 本集團之 實際權益	Held by the Company 由本公司 持有	Held by a subsidiary 由附屬公司 持有	ー Principal activities 主要業務
EBG SUEZ Environmental Services (Changzhou) Co., Ltd.	PRC	RMB110,000,000	50%	-	50%	Design, construction, operation and maintenance of hazardous waste incineration project
光潔蘇伊士環境服務(常州)有限公司	中國	人民幣110,000,000元	50%	-	50%	設計、建造、運營及維護危廢焚燒項目
EBG K. Wah Solid Waste Treatment Holdings Limited	Hong Kong	HK\$10,000	51%	-	51%	Investment holding
光嘉固廢處置控股有限公司	香港	港幣10,000元	51%	-	51%	投資控股
Xiao County Everbright Energy Limited*	PRC	RMB6,160,000	49%	-	49%	Design, construction, operation and maintenance of heat generation project
蕭縣光民能源有限公司	中國	人民幣6,160,000元	49%	-	49%	設計、建造、運營及維護供熱項目
Kellon Concept Limited	Hong Kong	HK\$10,000	30%	_	50%	Photovoltaic energy
佳安創意有限公司	香港	港幣10,000元	30%	_	50%	光伏發電

All the joint ventures are unlisted corporate entities whose quoted market prices are not available.

所有合營企業均為非上市法人實體,並無 市場報價。

For identification purpose only

18. INTERESTS IN JOINT VENTURES (Continued) 18. 合營企業權益(續)

The following table illustrates the aggregate financial information of the Group's joint ventures that are not individually material:

下表闡述並非屬個別重大的本集團合營企 業的總體財務資料:

		2021 二零二一年 HK\$'000 港幣千元	2020 二零二零年 HK\$'000 港幣千元
Share of losses of joint ventures	所佔合營企業虧損	(24,312)	(19,464)
Share of total comprehensive losses of joint ventures	所佔合營企業全面虧損 總額	(22,820)	(15,828)
Aggregate carrying amount of the Group's interests in joint ventures	本集團於合營企業之 權益總賬面值	24,761	44,632

19. INTERESTS IN ASSOCIATES

19. 聯營公司權益

		2021 二零二一年	2020 二零二零年
		HK\$'000 港幣千元	HK\$'000 港幣千元
Share of net assets	應佔資產淨額	254,413	165,415

19. INTERESTS IN ASSOCIATES (Continued)

19. 聯營公司權益(續)

Particulars of the associates are as follows:

聯營公司之詳情如下:

			Proportion of ownership interest 擁有權益比例			
Name of associates 聯營公司名稱	Place of incorporation and business 註冊成立及營業地點	Particulars of paid-up capital 已缴足股本詳情	Group's effective interest 本集團之 實際權益	Held by the Company 由本公司 持有	由附屬公司	Principal activities 主要業務
Anqing Jinghuan Green Environmental Solid Waste Comprehensive Disposal co. LTD ("Anqing Solid Waste")	PRC	RMB141,000,000	49%	-	49%	Design, construction, operation and maintenance of hazardous and solid waste treatment project (note i)
安慶京環線色環境固廢綜合處置有限公司 (「安慶固廢」)	中國	人民幣141,000,000元	49%	_	49%	設計、建造、運營及維護危廢及固廢處置項((附註i)
Nanjing Liuhe Jasmine Green Energy Company Limited* ("Nanjing Liuhe")	PRC	RMB160,000,000	44.1%	-	44.1%	Financing, construction, operation maintenance and management in urbar household waste business services and power generation transmission and supply (note ii)
南京六合茉莉綠色能源有限公司 (「南京六合」)	中國	人民幣160,000,000元	44.1%	-	44.1%	城市生活垃圾經營服務及發電、輪電及供電 務的融資、建設、運營、維護和管理(Pi 註ii)

^{*} For identification purpose only

Notes:

(i) The Group has significant influence over Anqing Solid Waste's management, including participation in the financial and operating policy decisions, pursuant to the Articles of Association of Anqing Solid Waste. Accordingly, Anqing Solid Waste is classified as an associate of the Group.

Anqing Solid Waste was established by the Group with Beijing Environment Limited in the PRC, the other investor to this associate, to enhance the harmless disposal ability of hazardous waste of Anqing City.

Anging Solid Waste is an unlisted corporate entity whose quoted market price is not available.

附註:

(i) 根據安慶固廢之組織章程細則,本集團對安慶固廢的管理(包括參與財務及營運政策的決策)具重大影響力。因此,安慶固廢被分類為本集團聯營公司。

本集團與北京環境有限公司(此聯營公司 之另一投資者)於中國成立安慶固廢,以 加強安慶市的危險廢物無害處置能力。

安慶固廢為非上市法人實體,並無市場報價。

19. INTERESTS IN ASSOCIATES (Continued)

Notes: (Continued)

(ii) The Group has significant influence over Nanjing Liuhe's management, including participation in the financial and operating policy decisions, pursuant to the Articles of Association of Nanjing Liuhe. Accordingly, Nanjing Liuhe is classified as an associate of the Group.

Nanjing Liuhe was established by the Group with Nanjing Liuhe Environment Company Limited* in the PRC, the other investor to this associate, to improve the environmental quality, enhance efficiency in the construction and operation of environmental facilities, and to effectively alleviate the investment (financing), design, construction, operation, maintenance and delivery work relating to household waste treatment in Liuhe District, Nanjing.

Nanjing Liuhe is an unlisted corporate entity whose quoted market price is not available.

The following table illustrates the aggregate financial information of the Group's associates that are not individually material:

19. 聯營公司權益(續)

附註:(續)

(ii) 根據南京六合之組織章程細則,本集團對南京六合的管理(包括參與財務及營運政策的決策)具重大影響力。因此,南京六合被分類為本集團聯營公司。

本集團與南京六合環境有限公司(此聯營公司之另一投資者)於中國成立南京六合,以改善環境質量,提高環境基礎設施建設、運營效率,有效緩解南京市六合區生活垃圾處理問題的投(融)資、設計、建設、運營、維護和移交工作。

南京六合為非上市法人實體,並無市場報價。

下表闡述並非屬個別重大的本集團聯營公司的總體財務資料:

		2021 二零二一年 HK\$'000 港幣千元	2020 二零二零年 HK\$'000 港幣千元
Share of profits of associates Share of total comprehensive income of	所佔聯營公司盈利 所佔聯營公司之全面收	82,390	_
associates Aggregate carrying amount of the Group's interests in associates	入總額 本集團於聯營公司之權 益總賬面值	88,998 254,413	5,216 165,415

^{*} For identification purpose only

20. INVENTORIES

20. 存貨

		2021 二零二一年 HK\$'000 港幣千元	2020 二零二零年 HK\$'000 港幣千元
Raw materials and operating supplies Finished goods	原材料及運營用品 製成品	320,147 7,547	214,749 3,744
		327,694	218,493

21. CONTRACT ASSETS

21. 合約資產

			2021	2020
		Notes 附註	二零二一年 HK\$'000 港幣千元	二零二零年 HK\$'000 港幣千元
Service concession assets Unbilled renewable energy tariff	服務特許經營權資產 未開發票可再生能源	(a) (b)	7,471,736	6,789,387
subsidy Environmental remediation contract	電價補貼環境修復合約資產	(C)	1,630,338	3,162,113
assets			415,871	312,203
Impairment	耗損		9,517,945 (7,068)	10,263,703 (7,927)
Less: Non-current portion	減:非即期部分		9,510,877	10,255,776
Service concession assets	一 服務特許經營權 資產		(6,900,257)	(6,310,283)
Current portion	即期部分		2,610,620	3,945,493
Contract assets arising from performance under construction contracts in connection with service concession arrangements, which are included in "Intangible assets" (note 17)	履行與服務特許經營權 安排相關的建造合約 產生的合約資產, 其計入「無形資產」 (附註17)		1,712,057	1,763,796

The movements in the loss allowance for impairment of 合約資產耗損虧損撥備的變動情況如下: contract assets are as follows:

		2021 二零二一年 HK\$'000 港幣千元	2020 二零二零年 HK\$'000 港幣千元
At beginning of year (Write-back of impairment)/impairment losses, net (note 8)	年初 (耗損撥回)/耗損虧損 淨額(附註8)	7,927 (1,094)	_ 7,524
Exchange realignment At end of year	年末 年末	7,068	403 7,927

21. CONTRACT ASSETS (Continued)

Notes:

(a) Service concession assets arose from the Group's revenue from construction services under certain BOT and BOO arrangements and bear interest at rates ranging from 4.90% to 6.60% (2020: 4.90% to 6.60%) per annum as at 31 December 2021.

As at 31 December 2021, HK\$7,465,935,000 (2020: HK\$4,623,440,000) relates to certain BOT and BOO arrangements with operations commenced.

Pursuant to the BOT and BOO arrangements, the Group receives no payment from the local governments in Mainland China (the "Grantors") during the construction period and instead receives service fees for the Group's operation services when relevant services are rendered during the operating periods.

The service concession assets are not yet due for payment and will be settled by the service fees to be received during the operating periods of the arrangements. Details of the service concession arrangements are disclosed in note 40 to the financial statements.

All of the current portion of service concession assets is expected to be recovered within one year.

- (b) The balance represents government on-grid renewable energy tariff subsidy receivables for certain integrated biomass utilisation projects which newly commenced operations and arose from the Group's revenue from operations. The amounts will be billed and settled upon the completion of government administrative procedures pursuant to "Notice on Relevant Review Work on the Project List of Renewable Energy Power Generation Subsidies" (Caibanjian [2020] No. 6) (關於開展可再生能源發電補貼項目清單審核有關工作的通知) issued by the Ministry of Finance of the People's Republic of China.
- (c) The balance arose from performance under environmental remediation contracts. Such contracts include payment schedules which require stage payments over the service periods once milestones are reached.

An impairment analysis is performed at each reporting date using a provision matrix to measure expected credit losses. The provision rates for the measurement of the expected credit losses of the contract assets are with reference to the credit ratings assigned on the respective province where the counterparties belong to and the forward-looking factors to reflect the effect of the external economic environment. The provision rates of contract assets are based on geographical regions of various customer segments with similar loss patterns. The calculation reflects the probability-weighted outcome, the time value of money and reasonable and supportable information that is available at the reporting date about past events, current conditions and forecasts of future economic conditions.

21. 合約資產(續)

附註:

(a) 服務特許經營權資產產生自本集團根據若 干BOT及BOO安排產生的建造服務收益, 於二零二一年十二月三十一日按介乎 4.90%至6.60%的年利率計息(二零二零 年:4.90%至6.60%)。

> 於二零二一年十二月三十一日,與已開展 運營的若干BOT及BOO安排有關之款項為 港幣7,465,935,000元(二零二零年:港幣 4,623,440,000元)。

> 根據BOT及BOO安排,本集團於建造期內不會自中國大陸當地政府(「委託人」) 收取款項,而是於運營期內提供相關服務時,就本集團的運營服務收取服務費。

服務特許經營權資產尚未到期支付,並將 透過該等安排的運營期內收取的服務費償 付。服務特許經營權安排詳情於財務報表 附註40披露。

服務特許經營權資產之所有即期部分預計於一年內收回。

- (b) 結餘為若干新投入運營的生物質綜合利用項目之應收政府上網可再生能源電價補貼,及產生自本集團經營收益。待根據中華人民共和國財政部發佈的《關於開展可再生能源發電補貼項目清單審核有關工作的通知》(財辦建[2020]6號)完成政府行政手續後,該款項將會開出發票及收回。
- (c) 結餘因履行環境修復合約而產生。該等合約包括規定於服務期內達到若干里程碑時即須分期付款的付款計劃。

耗損分析於各報告日期使用撥備矩陣計量 預期信貸虧損。合約資產的預期信貸虧損 計量的撥備率乃參考交易對手所屬省份的 信用評級以及反映外部經濟環境影響報 瞻性因素釐定。合約資產的撥備率根被 個具類似虧損模式的客戶分部的地理位 計算。該計算反映概率加權結果、金錢之時 間價值以及於過去事件、當前狀況及對未 來經濟狀況的預測之於報告日期可獲得的 合理及支持性資料。

21. CONTRACT ASSETS (Continued)

Set out below is the information about the credit risk exposure on the Group's contract assets using a provision matrix:

21. 合約資產(續)

下文以撥備矩陣載列有關本集團合約資產之信貸風險之資料:

		2021 二零二一年	2020 二零二零年
Expected credit loss rate Gross carrying amount (HK\$'000) Expected credit losses (HK\$'000)	預期信貸虧損比率 總賬面值(港幣千元) 預期信貸虧損	0.07% 9,517,945	0.08% 10,263,703
	(港幣千元)	7,068	7,927

The Group's credit policy with contract assets is disclosed in notes 2.4 and 38 to the financial statements.

As at 1 January 2020, the balances of contract assets amounted to HK\$7,003,786,000. The decrease (2020: increase) in contract assets in 2021 was the result of the decrease (2020: increase) in the ongoing service concession arrangements in the initial construction stage and less (2020: more) unbilled amount at the end of the year.

本集團有關合約資產的信貸政策於財務報 表附註2.4及38披露。

於二零二零年一月一日,合約資產結餘港幣7,003,786,000元。二零二一年合約資產減少(二零二零年:增加)乃初始建造階段進行中的服務特許經營權安排減少(二零二零年:增加)及年末未開發票金額減少(二零二零二零年:增加)的結果。

22. DEBTORS, OTHER RECEIVABLES, DEPOSITS 22. 應收賬款、其他應收款項、按金 AND PREPAYMENTS 及預付款項

		2021	2020
		二零二一年	二零二零年
		HK\$'000	HK\$'000
		港幣千元	港幣千元
Debtors	應收賬款	5,530,856	2,294,824
Other receivables, deposits and prepayments	其他應收款項、按金及預		
	付款項	1,507,503	1,485,286
Amounts due from fellow subsidiaries	應收同系附屬公司款項	1,316	1,268
Amount due from an associate	應收一間聯營公司款項	550	_
Loan to a non-controlling interest	非控股權益貸款	27,115	25,021
Amounts due from joint ventures	應收合營企業款項	31,340	16,117
		7,098,680	3,822,516
Impairment	耗損	(6,474)	(4,172)
		(3)	(, , ,
		7,092,206	3,818,344
Less: Non-current portion	減: 非即期部分		
 Other receivables, deposits and 	- 其他應收款項、		
prepayments	按金及預付款項	(753,984)	(791,924)
 Loan to a non-controlling interest 	- 非控股權益貸款	(27,115)	(25,021)
		(781,099)	(816,945)
		,	,
Current portion	即期部分	6,311,107	3,001,399

22. DEBTORS, OTHER RECEIVABLES, DEPOSITS AND PREPAYMENTS (Continued)

The movements in the loss allowance for impairment of debtors are as follows:

22. 應收賬款、其他應收款項、按金 及預付款項(續)

應收賬款耗損虧損撥備之變動如下:

	2021 二零二一年 HK\$'000 港幣千元	2020 二零二零年 HK\$'000 港幣千元
At beginning of year 年初	4,172	3,812
Impairment losses, net (note 8) 耗損虧損淨額(附註8) Exchange realignment	2,134 168	15 345
At end of year 年末	6,474	4,172

An ageing analysis of the debtors, based on the date of invoice (or date of revenue recognition, if earlier) and net of loss allowance as at the end of the reporting period is as follows:

按發票日期(或收益確認日期(以較早者為準))計算並扣除虧損撥備,應收賬款於報告期末之賬齡分析如下:

		2021 二零二一年 HK\$'000 港幣千元	2020 二零二零年 HK\$'000 港幣千元
Within 1 month	不多於一個月	1,493,474	1,703,520
More than 1 month but within 2 months	超過一個月但不多於	1,100,111	1,1 00,020
	兩個月	201,076	75,253
More than 2 months but within 4 months	超過兩個月但不多於	554.005	00.400
More than 4 months but within 7 months	四個月 超過四個月但不多於	554,635	83,109
Word than 4 months but within 7 months	七個月	1,766,581	98,907
More than 7 months but within 13 months	超過七個月但不多於		
	十三個月	1,184,447	177,487
More than 13 months	超過十三個月	324,169	152,376
		5,524,382	2,290,652

240

22. DEBTORS, OTHER RECEIVABLES, DEPOSITS AND PREPAYMENTS (Continued)

Debtors are mainly due immediately to within 90 days from the date of billing. Further details on the Group's credit policy and concentrations of credit risk arising from customers are set out in notes 2.4 and 38.

The amounts due from fellow subsidiaries are unsecured, interest-free and the prepayments are expected to be recognised as expenses within one year.

Included in the amounts due from joint ventures is a loan to a joint venture of RMB9,500,000 (equivalent to HK\$11,612,000) (2020: RMB5,000,000 (equivalent to HK\$5,923,000)), which is unsecured, interest-bearing at 125% of the Loan Prime Rate ("LPR") in the PRC and recoverable in 2022. The remaining balance is unsecured, interest-free and recoverable within one year.

The loan to a non-controlling interest is secured by its equity interest in a non-wholly owned subsidiary, interest-bearing at 110% of the rates announced by the People's Bank of China and recoverable by December 2023.

All of the current portion of the above balances were expected to be recovered or recognised as expenses within one year.

22. 應收賬款、其他應收款項、按金 及預付款項(續)

應收賬款主要由發票日期起計九十日內到期。有關本集團信貸政策及客戶產生的信貸風險集中的進一步詳情載於附註2.4及38。

應收同系附屬公司款項為無抵押、免息及該項預付款預計一年內確認為開支。

向一家合營企業提供的貸款人民幣 9,500,000元(相等於港幣11,612,000元) (二零二零年:人民幣5,000,000元(相等於 港幣5,923,000元))計入應收合營企業款 項。該筆貸款無抵押,按中國貸款市場報價 利率(「LPR」)125%計息且可於二零二二年 收回。餘額為無抵押、免息及須於一年內收 回。

向非控股權益貸款由一間非全資附屬公司 之股權作抵押、按中國人民銀行所公佈利 率的110%計息及可於二零二三年十二月前 收回。

上述結餘的所有即期部分預期將於一年內 收回或確認為開支。

22. DEBTORS, OTHER RECEIVABLES, DEPOSITS AND PREPAYMENTS (Continued)

An impairment analysis is performed at each reporting date using the probability of default approach to measure expected credit losses. The provision rates are based on days past due for groupings of various customer segments with similar loss patterns. The calculation reflects the probability-weighted outcome, the time value of money and reasonable and supportable information that is available at the reporting date about past events, current conditions and forecasts of future economic conditions. Debtors are written off (either partially or in full) to the extent that there is no realistic prospect of recovery. This is generally the case when the Group determines that the debtor does not have assets or sources of income that could generate sufficient cash flows to repay the amounts subject to the write-off.

Set out below is the information about the credit risk exposure on the Group's debtors using a provision matrix:

As at 31 December 2021

Current 即期	Within 1 year 一年內	Over 1 year 一年以上	Total 總額
0.10% 1,827,460	0.10% 3,428,888	0.41% 274,508	5,530,856
丞元)	即期	接	Current 1 year 1 year 即期 一年內 一年以上 3 0.10% 0.10% 0.41%

As at 31 December 2020

			Past due 逾期		
		Current 即期	Within 1 year 一年內	Over 1 year 一年以上	Total 總額
Expected credit loss rate	預期信貸虧損比率	0.15%	0.15%	0.91%	0.004.00
Gross carrying amount (HK\$'000) Expected credit losses (HK\$'000)	總賬面值(港幣千元) 預期信貸虧損(港幣千元)	1,828,121 2,667	358,686 523	108,017 982	2,294,82 4,17

22. 應收賬款、其他應收款項、按金 及預付款項(續)

本集團於各個報告日期使用違約概率法進行耗損分析,以計量預期信貸虧損。撥備率乃基於具有類似虧損模式的多個客戶分類組別之逾期日釐定。有關計算反映或然率加權結果、金錢時間價值及於報告日期可得之有關過往事件、當前情況及未來經期情況預測之合理且有依據之資料。應收明清況預測之合理且有依據之資料。應收明,以無資產或收入來源足以產生充足的現金流量償還應予撇銷之金額。

下文以撥備矩陣載列有關本集團應收賬款 之信貸風險之資料:

於二零二一年十二月三十一日

於二零二零年十二月三十一日

23. CASH AND CASH EQUIVALENTS AND PLEDGED DEPOSITS

23. 現金及現金等價物及已抵押存款

		Notes 附註	2021 二零二一年 HK\$'000 港幣千元	2020 二零二零年 HK\$'000 港幣千元
Cash and bank balances Time deposits and pledged bank deposits	現金及銀行結餘 定期存款及已抵押銀行 存款		2,304,603	2,207,060 519,993
Less: Pledged bank deposits Time deposits with maturity period over three months	減:已抵押銀行存款 存款期超過三個月 之定期存款	(a) (b)	2,644,110 (160,542) —	2,727,053 (219,415) (1,663)
Cash and cash equivalents	現金及現金等價物	(c)	2,483,568	2,505,975

Notes:

- (a) Pledged bank deposits are mainly pledged to secure certain bank loans of the Group (note 25) and are pledged to banks for the issuance of guarantees by the banks to the Grantors in respect of the specific performance of the duties by the Group under certain service concession agreements.
- (b) Deposits with banks with maturity period over three months are not included in cash and cash equivalents.
- (c) Included in "Cash and cash equivalents" are deposits of HK\$317,697,000 (31 December 2020: HK\$309,853,000) placed with a bank, which is a fellow subsidiary of the Group, as at 31 December 2021.

附註:

- (a) 已抵押銀行存款主要已抵押作為本集團若 干銀行貸款(附註25)之抵押品,以及由於 若干銀行就本集團在若干服務特許經營權 協議下之特定履約責任而向授權人發出擔 保,故已抵押予有關銀行。
- (b) 現金及現金等價物並無計入存款期超過三個月之銀行存款。
- (c) 「現金及現金等價物」包括於二零二一年 十二月三十一日存放於一間銀行(為本集 團一間同系附屬公司)之存款港幣 317,697,000元(二零二零年十二月三十一 日:港幣309,853,000元)。

23. CASH AND CASH EQUIVALENTS AND PLEDGED DEPOSITS (Continued)

Pledged bank deposits and deposits with banks earn interest at the respective time deposit rates and are deposited with creditworthy banks with no recent history of default.

At the end of the reporting period, the cash and bank balances of the Group denominated in Renminbi ("RMB") amounted to HK\$2,461,388,000 (2020: HK\$2,123,903,000). The RMB is not freely convertible into other currencies, however, under Mainland China's Foreign Exchange Control Regulations and Administration of Settlement, Sale and Payment of Foreign Exchange Regulations, the Group is permitted to exchange RMB for other currencies through banks authorised to conduct foreign exchange business.

Cash at banks earns interest at floating rates based on daily bank deposit rates. Short term time deposits are made for varying periods of between one day and three months depending on the immediate cash requirements of the Group, and earn interest at the respective short-term time deposit rates. The bank balances and times deposits are deposited with creditworthy banks with no recent history of default.

23. 現金及現金等價物及已抵押存款 (續)

已抵押銀行存款及銀行存款按相關定期存款息率賺取利息,並存放於信譽良好且近 期並無違約記錄之銀行。

於報告期末,本集團以人民幣(「人民幣」) 計值之現金及銀行結餘為港幣 2,461,388,000元(二零二零年:港幣 2,123,903,000元)。人民幣不能自由兑換成 其他貨幣。然而,根據中國大陸《外匯管理 條例》及《結匯、售匯及付匯管理規定》,本 集團可透過獲授權經營外匯業務之銀行將 人民幣兑換成其他貨幣。

銀行結餘按浮動息率賺取利息,而浮動息率乃根據銀行存款每日息率釐定。視乎本集團之即時現金需求而定,短期定期存款之存款期介乎一日至三個月不等,並按相關短期定期存款息率賺取利息。銀行結餘及定期存款乃存放於信譽良好且近期並無違約記錄之銀行。

244

24. CREDITORS, OTHER PAYABLES AND 24. 應付賬款、其他應付款項及應計 ACCRUED EXPENSES

			2021	2020
			二零二一年	二零二零年
		Notes	HK\$'000	HK\$'000
		附註	港幣千元	港幣千元
Creditors	應付賬款			
third parties	- 第三方	(i)	2,403,924	2,619,974
fellow subsidiaries	一 同系附屬公司	(i)	15,919	23,254
Other payables and accrued	其他應付款項及			
expenses	應計費用		1,753,335	1,347,102
Amounts due to fellow subsidiaries	應付同系附屬公司款項	(ii)	16,578	892
Amount due to a non-controlling	應付非控股權益款項			
interest		(iii)	1,314	1,273
Loans from non-controlling interests	來自非控股權益的貸款	(i∨)	8,300	_
Deferred income — government	遞延收入 —			
grants	政府補助金	(v)	137,680	129,041
			4,337,050	4,121,536
Less: Non-current portion	減:非即期部分			
 Deferred income 	- 遞延收入 -			
government grants	政府補助金		(65,841)	(71,559)
 Other payables and 	- 其他應付款項			
accrued expenses	及應計費用		(156,221)	(79,009)
			(222,062)	(150,568)
Current portion	即期部分		4,114,988	3,970,968

24. CREDITORS, OTHER PAYABLES AND ACCRUED EXPENSES (Continued)

Notes:

 Included in "Creditors, other payables and accrued expenses" are creditors with the following ageing analysis based on the date of invoice as at the end of the reporting period:

24. 應付賬款、其他應付款項及應計費用(續)

附註:

(i) 「應付賬款、其他應付款項及應計費用」包括應付賬款,其按發票日期計算於報告期末之賬齡分析如下:

		2021	2020
		二零二一年	二零二零年
		HK\$'000	HK\$'000
		港幣千元	港幣千元
Within 6 months	六個月內	2,174,891	2,396,749
More than 6 months	六個月以上	244,952	246,479
		2,419,843	2,643,228

Creditors totalling HK\$1,653,411,000 (2020: HK\$1,951,163,000) as at 31 December 2021 represent construction payables for the Group's BOT and certain BOO arrangements.

Creditors due to fellow subsidiaries are unsecured, interest-free and repayable in accordance with the contract terms

- (ii) The amounts due to fellow subsidiaries are unsecured, interest-free and repayable on demand.
- (iii) The amount due to a non-controlling interest is unsecured, interest-free and repayable within one year.
- Loans from non-controlling interests are unsecured, interestfree and repayable on demand.
- (v) Deferred income represents government grants received to subsidise the construction of property, plant and equipment of the Group during the year ended 31 December 2021, of which an amount of HK\$4,108,000 (2020: HK\$3,957,000) was credited to the consolidated statement of profit or loss. There were no unfulfilled conditions and other contingencies attached to the receipts of those grants.

於二零二一年十二月三十一日,應付賬款合共港幣1,653,411,000元(二零二零年:港幣1,951,163,000元)為本集團BOT及若干BOO安排的應付建造款項。

應付同系附屬公司的應付賬款為無抵押、 免息及須按合約條款償還。

- (ii) 應付同系附屬公司款項為無抵押、免息及 須按要求償還。
- (iii) 應付非控股權益款項為無抵押、免息及須 於一年內償還。
- (iv) 來自非控股權益的貸款為無抵押、免息及 須按要求償還。
- (v) 遞延收入指本集團於截至二零二一年十二 月三十一日止年度內從政府獲得之補助 金,為補助本集團興建物業、廠房及設 備,其中為數港幣4,108,000元(二零二零 年:港幣3,957,000元)已計入綜合損益 表。收取該等補助金並無附帶未實現條件 或其他或然事項。

25. INTEREST-BEARING BANK AND OTHER 25. 計息銀行及其他借貸 BORROWINGS

		31 December 2021 31 Decem		31 December 20	ecember 2020	
		二零二一年十二月三 ⁻ Maturity 到期	十一日 HK\$'000 港幣千元	二零二零年十二月三 Maturity 到期	十一日 HK\$'000 港幣千元	
Current	即期					
Bank and other loans — secured	銀行及其他貸款 一 有抵押	2022 or on demand 二零二二年或按要求	1,180,411	2021 or on demand 二零二一年或按要求	871,866	
Bank loans - unsecured	銀行貸款 - 無抵押	2022 or on demand 二零二二年或按要求	1,968,492	2021 or on demand 二零二一年或按要求	1,442,840	
Loan from an intermediate holding company — unsecured	一間中間控股公司貸款 一 無抵押	2022 二零二二年	1,344,530	_	-	
			4.493.433		2.314.706	
			4,430,400		2,014,700	
Non-current Bank and other loans — secured	非即期 銀行及其他貸款 一 有抵押	2022-2037 二零二二年至二零三七年	8,539,920	2021-2032 二零二一年至二零三二年	7,694,188	
Bank loans - unsecured	銀行貸款 - 無抵押	2022-2034 二零二二年至二零三四年	5,075,265	2021-2027 二零二一年至二零二七年	4,438,298	
Loan from an intermediate holding company — unsecured	一間中間控股公司貸款 一 無抵押		-	2022 二零二二年	1,302,950	
Medium-term notes — unsecured (note 26)	中期票據 - 無抵押(附註26)	2023-2024 二零二三年至二零二四年	2,442,478	2023 二零二三年	1,183,23	
			16,057,663		14,618,66	
			20,551,096		16,933,37	

25. INTEREST-BEARING BANK AND OTHER BORROWINGS (Continued)

25. 計息銀行及其他借貸(續)

		2021 二零二一年 HK\$'000 港幣千元	2020 二零二零年 HK\$'000 港幣千元
Analysed into:	分析:		
Bank and other loans repayable:	須於下列期間償還之 銀行及其他貸款:		
Within one year or on demand	一年內或按要求	4,493,433	2,314,706
In the second year	第二年	4,028,144	3,176,575
In the third to fifth years, inclusive	第三至第五年(包括		
	首尾兩年)	5,288,355	6,719,612
Beyond five years	五年後	4,298,686	3,539,249
		18,108,618	15,750,142
Medium-term notes repayable:	須於下列期間償還之		
	中期票據:		
In the second year	第二年	1,221,533	_
In the third to fifth years, inclusive	第三至第五年(包括		
	首尾兩年)	1,220,945	1,183,231

Certain banking facilities of the Group are secured by certain revenue, contract assets and receivables in connection with the Group's service concession arrangements, property, plant and equipment and right-of-use assets of the Group. Such banking facilities amounting to HK\$12,289,886,000 (2020: HK\$12,357,266,000) as at 31 December 2021 were utilised to the extent of HK\$9,382,977,000 (2020: HK\$8,566,054,000).

The unsecured banking facilities of HK\$12,044,312,000 (2020: HK\$9,681,631,000) as at 31 December 2021 were utilised to the extent of HK\$7,043,757,000 (2020: HK\$5,881,138,000).

All of the non-current bank loans are carried at amortised cost. None of the non-current bank loans is expected to be settled within one year.

本集團若干銀行融資以有關本集團服務特許經營權安排之若干收益、合約資產及應收款項、本集團之物業、廠房及設備及使用權資產作抵押。於二零二一年十二月三十一日,上述銀行融資金額為港幣12,289,886,000元(二零二零年:港幣12,357,266,000元),其中已動用港幣9,382,977,000元(二零二零年:港幣8,566,054,000元)。

於二零二一年十二月三十一日,無抵押銀行融資金額為港幣12,044,312,000元(二零二零年:港幣9,681,631,000元),其中已動用港幣7,043,757,000元(二零二零年:港幣5,881,138,000元)。

所有非即期銀行貸款按攤銷成本列賬。概 無非即期銀行貸款預期於一年內結付。

25. INTEREST-BEARING BANK AND OTHER BORROWINGS (Continued)

The loans from an intermediate holding company as at 31 December 2021 included:

- (i) a shareholder's loan of a principal amount of RMB400,000,000 (2020: RMB400,000,000), which is unsecured, interest-bearing at 85% of the rates announced by the People's Bank of China (2020: interest-bearing from 85% of the rates announced by the People's Bank of China) and repayable in 2022; and
- (ii) a shareholder's loan of a principal amount of RMB700,000,000 (2020: RMB700,000,000), which is unsecured, interest-bearing at LPR in the PRC minus 0.45% and repayable in 2022.

At 31 December 2020, a bank loan of HK\$242,942,000 was due to a bank, which is a fellow subsidiary of the Group, which was secured, interest-bearing at rates ranging from 90% to 100% of the rates announced by the People's Bank of China and will be settled by instalment until 2028. The balance was fully repaid during the year ended 31 December 2021.

25. 計息銀行及其他借貸(續)

於二零二一年十二月三十一日,一間中間 控股公司貸款包括:

- (i) 本金額人民幣400,000,000元(二零二零年:人民幣400,000,000元)的股東貸款,該筆貸款為無抵押,按中國人民銀行公佈的利率85%計息(二零二零年:中國人民銀行公佈的利率85%計息),且須於二零二二年償還;及
- (ii) 本金額人民幣700,000,000元(二零二零年:人民幣700,000,000元)的股東貸款,該筆貸款為無抵押,按中國LPR減0.45%計息,且須於二零二二年償還。

於二零二零年十二月三十一日,應付予一間銀行(為本集團的一間同系附屬公司)之銀行貸款港幣242,942,000元為有抵押、按介乎中國人民銀行公佈息率之90%至100%計息及將於二零二八年之前以分期付款的方式結算。結餘已於截至二零二一年十二月三十一日止年度悉數償還。

26. MEDIUM-TERM NOTES

26. 中期票據

		2021 二零二一年 HK\$'000 港幣千元	2020 二零二零年 HK\$'000 港幣千元
Non-current	非即期		
Medium-term notes — unsecured	中期票據 - 無抵押	2,442,478	1,183,231

On 1 April 2020, the Company entered into an underwriting agreement with the relevant financial institutions in relation to the proposed issue of RMB-denominated medium-term notes with an aggregate principal amount of not exceeding RMB3.5 billion (equivalent to approximately HK\$4.3 billion) to the qualified investors in the PRC.

On 12 June 2020 (the "First Issue Date"), the Group issued the first tranche of the medium-term notes with a principal amount of RMB1,000,000,000 (equivalent to HK\$1,184,500,000) before related expenses of RMB1,330,000, with a maturity period of 5 years from the First Issue Date. The first tranche of the medium-term notes bears interest at a rate of 3.68% per annum and the interest will be repayable by the Group annually from the First Issue Date and up to the maturity date.

於二零二零年四月一日,本公司與有關金融機構就擬向中國合資格投資者發行本金總額不超過人民幣35億元(約相等於港幣43億元)且以人民幣計值的中期票據訂立包銷協議。

於二零二零年六月十二日(「首次發行日期」),本集團發行第一期中期票據,本金額為人民幣1,000,000,000元(相等於港幣1,184,500,000元)(扣除相關費用人民幣1,330,000元前),期限為自首次發行日期起計5年。第一期中期票據的年利率為3.68%,利息且將由本集團自首次發行日期至到期日每年予以償還。

26. MEDIUM-TERM NOTES (Continued)

On 27 July 2021 (the "Second Issue Date"), the Group issued the second tranche of medium-term notes with a principal amount of RMB1,000,000,000 (equivalent to HK\$1,222,300,000), before related expenses of RMB1,330,000, with a maturity period of 5 years from the Second Issue Date. The second tranche of the medium-term notes bears interest at a rate of 3.5% per annum and the interest will be repayable by the Group annually from the Second Issue Date and up to the maturity date.

According to the terms of the first and second tranches of medium-term notes (collectively, the "Medium-term Notes"), the Group is entitled to adjust the interest rate of the Medium-term Notes for the remaining 2 years before the maturity date after 3 years from the respective issue date of each tranche. The Group will announce the adjustment of interest rate, if any, 10 working days prior to the payment of interest for the third year. The bondholders have an option to sell the Medium-term Notes back to the Group at a nominal price and the exercisable period of this option is within 5 working days after the issuance of the Group's announcement related to the adjustment of interest rate.

27. DEFERRED TAX

The movements in deferred tax (assets)/liabilities and assets during the year are as follows:

26. 中期票據(續)

於二零二一年七月二十七日(「第二次發行日期」),本集團發行第二期中期票據,本金額為人民幣1,000,000,000元(相等於港幣1,222,300,000元)(扣除相關費用人民幣1,330,000元前),期限為自第二次發行日期起計5年。第二期中期票據的年利率為3.5%,利息且將由本集團自第二次發行日期至到期日每年予以償還。

根據第一期及第二期中期票據(統稱「該等中期票據」)的條款,本集團有權於各期各自發行日期起計滿3年後,調整於到期日前餘下兩年該等中期票據的利率。本集團將於第三年利息付款前10個工作天公佈調整利率(如有)。債券持有人可選擇以名義價格將該等中期票據回售予本集團且有關選擇可行使期為本集團有關調整利率的公告刊發後5個工作天內。

27. 遞延税項

遞延税項(資產)/負債及資產於年內之變動如下:

		Temporary differences on assets recognised under HK(IFRIC) Interpretation 12 根據《香港告會》 報告會》 整釋》第12號 確認之實善差異 解析感 HK\$000 港幣千元	Temporary differences arising from impairment of intangible assets 無形資產耗損 產生之暫時差異 HK\$*000 港幣千元	Fair value adjustments arising from acquisition of subsidiaries 收購附屬公司 產生之公允值 網整 HK\$*000 港幣千元	Undistributed profits of subsidiaries 附屬公司 未分派盈利 HK\$ 000 港幣千元	Others 其他 HK\$'000 港幣千元	Total 總額 HK\$ 000 港幣千元
At 1 January 2020 Charged/(credited) to profit or loss Exchange realignment	於二零二零年一月一日 在損益扣除/(計入) 匯兑調整	837,039 286,713 69,906	— (54,181) (2,901)	53,795 (4,902) 3,400	55,694 (6,801) 3,427	(19,160) 1,291 (1,235)	927,368 222,120 72,597
At 31 December 2020 and 1 January 2021	於二零二零年十二月 三十一日及 二零二一年						
Charged/(credited) to profit or loss Exchange realignment	一月一日 在損益扣除/(計入) 匯兑調整	1,193,658 119,048 40,017	(57,082) — (1,822)	52,293 (4,832) 1,591	52,320 (14,715) 1,457	(19,104) 77 (608)	1,222,085 99,578 40,635
At 31 December 2021	於二零二一年十二月 三十一日	1,352,723	(58,904)	49,052	39,062	(19,635)	1,362,298

27. DEFERRED TAX (Continued)

For presentation purposes, certain deferred tax assets and liabilities have been offset in the statement of financial position. The following is an analysis of the deferred tax balances of the Group for financial reporting purposes:

27. 搋延税項(續)

為了呈報目的,若干遞延税項資產及負債 已於財務狀況表中抵銷。下表為就財務申 報目的而對本集團遞延税項結餘作出之分 析:

	2021 二零二一年 HK\$'000 港幣千元	2020 二零二零年 HK\$'000 港幣千元
Deferred tax assets recognised in the consolidated statement of financial position Deferred tax liabilities recognised in the consolidated statement of financial position 之遞延稅項資產 於綜合財務狀況表確認 之遞延稅項負債	82,450 (1,444,748)	64,467 (1,286,552)
	(1,362,298)	(1,222,085)

Pursuant to the PRC Corporate Income Tax Law, a 10% withholding tax is levied on dividends declared to foreign investors from the foreign investment enterprises established in Mainland China. The requirement is effective from 1 January 2008 and applies to earnings after 31 December 2007. A lower withholding tax rate may be applied if there is a tax treaty between Mainland China and the jurisdiction of the foreign investors. For the Group, the applicable rate is 5%. The Group is therefore liable for withholding taxes on dividends distributed by those subsidiaries established in Mainland China in respect of earnings generated from 1 January 2008.

At 31 December 2021, the aggregate amount of temporary differences associated with investments in subsidiaries in Mainland China for which deferred tax liabilities have not been recognised was approximately HK\$358,537,000 (2020: HK\$282,724,000). In the opinion of the directors, it is not probable that these subsidiaries will distribute such earnings in the foreseeable future.

There are no income tax consequences attaching to the payment of dividends by the Company to its shareholders.

根據中國企業所得稅法,於中國大陸成立 之外資企業向外國投資者宣派股息時,需 按10%之稅率徵收預扣稅。該規定於二零 零八年一月一日起生效,並適用於二二零 七年十二月三十一日之後產生之盈利。 若中國大陸與有關外國投資者所屬司法之 若中國大陸與有關外國投資者所屬可法之 區訂有相關稅務協議,則可應用較低之之 明稅率。本集團之適用稅率為5%。因此 本集團須就中國大陸成立之附屬公司自 零零八年一月一日起產生之盈利所分派之 股息繳納預扣稅。

於二零二一年十二月三十一日,與投資於中國大陸附屬公司相關的尚未確認遞延税項負債的暫時性差異總額約為港幣358,537,000元(二零二零年:港幣282,724,000元)。董事認為,於可見將來,該等附屬公司不大可能分派該等利潤。

本公司向其股東派發股息並不附帶任何所 得稅後果。

28. SHARE CAPITAL

28. 股本

		2021 二零二一年 HK\$'000 港幣千元	2020 二零二零年 HK\$'000 港幣千元
Authorised: 5,000,000,000 (2020: 5,000,000,000) ordinary shares of US\$0.10 each	已獲授: 5,000,000,000股 (二零二零年: 5,000,000,000股) 每股面值0.10美元 之普通股	3,891,500	3,891,500
Issued and fully paid: 2,066,078,000 (2020: 2,066,078,000) ordinary shares	已發行及悉數繳足: 2,066,078,000股 (二零二零年: 2,066,078,000股) 普通股	1,608,209	1,608,029

29. RESERVES

The amounts of the Group's reserves and the movements therein for the current and prior years are presented in the consolidated statement of changes in equity on pages 157 to 158 of the financial statements.

(i) Share premium

Under the Companies Law (Revised) of the Cayman Islands, the fund in the share premium account of the Company is distributable to the shareholders of the Company provided that immediately following the date on which the dividend is proposed to be distributed, the Company will be in a position to pay off its debts as they fall due in the ordinary course of business.

(ii) Exchange reserve

The exchange reserve comprises all foreign exchange differences arising from the translation of the financial statements of entities outside Hong Kong.

29. 儲備

本集團於本年度及過往年度之儲備金額及 其變動詳情於財務報表中第157至158頁之 綜合權益變動表呈列。

(i) 股份溢價

根據《開曼群島公司法》(修訂本),本公司股份溢價賬內的資金可分派予本公司股東,惟於緊隨建議分派股息日期後,本公司將有能力在其日常業務過程中支付到期債項。

(ii) 匯兑儲備

匯兑儲備包括換算香港境外實體之財 務報表所產生之所有外匯匯兑差額。

29. RESERVES (Continued)

(iii) Other reserve

Other reserve comprises the difference between the consideration paid for the acquisition of non-controlling interests and the carrying amount of non-controlling interests at the transaction date, less the foreign exchange movements on translation of those subsidiaries attributable to the non-controlling interests.

(iv) Reserve fund

Statutory reserve — wholly-foreign-owned enterprises

Subsidiaries of the Group in the PRC, which are wholly-foreign-owned enterprises, follow the accounting principles and relevant financial regulations of the PRC applicable to wholly-foreign-owned enterprises ("PRC GAAP - WFOE") in the preparation of their accounting records and financial statements. Pursuant to the accounting regulations for business enterprises (企業會計制度財會(2000)25號), the subsidiaries are required to appropriate 10% of the profit arrived at in accordance with PRC GAAP-WFOE for each year to a statutory reserve. The profit arrived at must be used initially to set off against any accumulated losses. The appropriations to statutory reserve, after offsetting against any accumulated losses, must be made before the distribution of dividends to equity owners. The appropriation is required until the statutory reserve reaches 50% of the registered capital. This statutory reserve is not distributable in the form of cash dividends but may be used to set off losses or be converted into paid-in capital.

(v) Fair value reserve

The fair value reserve comprises the cumulative net change in the fair value of debt instruments at fair value through other comprehensive income held at the end of the reporting period and is dealt with in accordance with the accounting policies in note 2.4.

29. 儲備(續)

(iii) 其他儲備

其他儲備包括收購非控股權益所付的 代價與非控股權益於交易日期的賬面 值之間的差額,減換算非控股權益應 佔的該等附屬公司之外匯匯兑變動。

(iv) 儲備金

法定儲備 - 全外資企業

本集團位於中國之附屬公司(全外資 企業)依據適用於外商獨資企業之中 國會計原則及有關財務法規(「中國公 認會計原則 - 全外資企業」),編製 會計記錄及財務報表。根據《企業會 計制度財會(2000)25號》,附屬公司須 每年按照中國公認會計原則 - 全外 資企業計算所得之盈利其中10%劃撥 至法定儲備。盈利必須首先用以抵銷 任何累計虧損。只有在劃撥盈利(已 扣除任何累計虧損後)至法定儲備後 方可向股權擁有人分派股息。附屬公 司須一直劃撥盈利至法定儲備,直至 法定儲備達至註冊資本50%為止。此 法定儲備不可以現金股息形式分派, 惟可用於抵銷虧損或轉換為實繳股 本。

(v) 公允值儲備

公允值儲備包括報告期末按公允值計 入其他全面收入的債務工具的公允值 的累計變動淨值,並按照附註2.4的 會計政策處理。

30. BUSINESS COMBINATION

Acquisition of Everbright Kellon Green Energy Limited ("Kellon Green Energy")

On 1 April 2021, the Group acquired a 60% equity interest in Kellon Green Energy (formerly known as "Kellon Green Energy Limited"), which is principally engaged in solar energy projects, at a cash consideration of HK\$15,000 from certain independent third parties. The acquisition was completed on 1 April 2021 and Kellon Green Energy has become a subsidiary of the Company since then.

The acquisition was made as part of the Group's strategy to expand its market share in the solar energy business.

The fair values of the identifiable assets and liabilities of Kellon Green Energy as at the date of acquisition were as follows:

30. 業務合併

收購光大佳安綠色能源有限公司(「佳安綠色能源」)

於二零二一年四月一日,本集團以現金代價為港幣15,000元向若干獨立第三方收購佳安綠色能源(前稱(「佳安綠色能源有限公司」))60%股權,該公司主要從事光伏發電項目。收購已於二零二一年四月一日完成及佳安綠色能源自此成為本公司的一間附屬公司。

收購乃作為本集團拓展其光伏發電業務市 場份額策略的一部分而進行。

於收購日期,佳安綠色能源之可辨別資產 及負債之公允值如下:

		Fair value recognised on acquisition 收購時確認之 公允值 HK\$'000 港幣千元
Property, plant and equipment	物業、廠房及設備	11,805
Right-of-use assets	使用權資產	6,176
Debtors, other receivables, deposits and	應收賬款、其他應收款項、按金及	
prepayments	預付款項	3,216
Cash and cash equivalents	現金及現金等價物	276
Creditors, other payables and accrued expenses	應付賬款、其他應付款項及應計	
	費用	(3,003)
Loans from the shareholders	股東貸款	(11,300)
Lease liabilities	租賃負債	(7,145)
Total identifiable net assets at fair value	可辨別資產總淨值(按公允值)	25
Non-controlling interests	非控股權益	(10)
Total consideration	代價總值	15
Satisfied by:	按以下方式支付:	
Cash consideration	現金代價	15
Caori Coriolatration	<u> </u>	10

30. BUSINESS COMBINATION (Continued)

Acquisition of Everbright Kellon Green Energy Limited ("Kellon Green Energy") (Continued)

An analysis of the cash flows in respect of the acquisition of a subsidiary is as follows:

30. 業務合併(續)

收購光大佳安綠色能源有限公司(「佳安綠色能源」)(續)

有關收購附屬公司之現金流量分析如下:

		HK\$'000 港幣千元
Total cash consideration	現金代價總額	(15)
Less: cash and cash equivalents acquired	減:所收購現金及現金等價物	276
Net inflow of cash and cash equivalents included in cash flows from investing activities Add: Transaction costs for the acquisition included in cash flows from operating activities	現金及現金等價物流入淨額(計入 投資活動所得現金流量) 加:收購的交易成本(計入經營活動 所得現金流量)	261
in oden news from operating detivities	171 173 -26 並 別0 主 /	(010)
		(112)

Since the acquisition, Kellon Green Energy contributed HK\$2,294,000 to the Group's revenue and a profit of HK\$915,000 to the consolidated profit for the year ended 31 December 2021.

Had the acquisition taken place on 1 January 2021, the consolidated revenue and profit for the year ended 31 December 2021 of the Group would have been HK\$8,447,785,000 and HK\$1,118,711,000, respectively.

自收購以來,佳安綠色能源於截至二零二一年十二月三十一日止年度為本集團貢獻收益港幣2,294,000元,並為綜合盈利帶來盈利港幣915,000元。

倘有關收購於二零二一年一月一日進行, 於截至二零二一年十二月三十一日止年度, 本集團之綜合收益及盈利將分別為港幣 8,447,785,000元及港幣1,118,711,000元。

31. NOTES TO THE CONSOLIDATED STATEMENT 31. 綜合現金流量表附註 OF CASH FLOWS

(a) Major non-cash transactions

- During the year ended 31 December 2020, the Group had non-cash additions to right-of-use assets and lease liabilities of HK\$1,733,000 and HK\$1,733,000, respectively, in respect of lease arrangements for buildings.
- During the year ended 31 December 2021, interest expenses on medium-term notes of HK\$19,025,000 (2020: HK\$23,026,000) are not yet settled by the Group, and are recorded in "Creditors, other payables and accrued expenses" in the consolidated statement of financial position as at 31 December 2021.

(b) Changes in liabilities arising from financing activities:

(a) 主要非現金交易

- 於截至二零二零年十二月 三十一日止年度,本集團具有 有關樓宇項目之租賃安排之使 用權資產及租賃負債非現金增 置分別為港幣1,733,000元及港 幣1,733,000元。
- 於截至二零二一年十二月 三十一日止年度,本集團尚未 付清中期票據利息開支港幣 19,025,000元(二零二零年:港 幣23,026,000元),有關款項已 入賬二零二一年十二月三十一日 之綜合財務狀況表「應付賬款、 其他應付款項及應計費用 | 內。

(b) 融資活動產生的負債之變動:

		Bank loans 銀行貸款 HK\$'000 港幣千元	Other loans 其他貸款 HK\$'000 港幣千元	Medium- term Notes 中期票據 HK\$'000 港幣千元	Medium- term Notes interest payables 應付中期 票據利息 HK\$'000 港幣千元	Lease liabilities 租賃負債 HK\$'000 港幣千元	Total 總計 HK\$'000 港幣千元
At 1 January 2020	於二零二零年						
Changes from financing cash	一月一日 融資現金流量變動	11,094,776	460,235	_	_	13,015	11,568,026
flows		2,235,649	742,090	1,091,047	_	(5,108)	4,063,678
Finance costs, including capitalised interest	財務費用(包括已資本化利息開支)						
expenses	FET V 427 +1-	509,981	29,428	_	23,026	466	562,901
Exchange realignment	匯兑調整	606,786	71,197	92,184	1,190	463	771,820
At 31 December 2020 and 1 January 2021	於二零二零年 十二月三十一日 及二零二一年						
Changes from financing cash	一月一日 融資現金流量變動	14,447,192	1,302,950	1,183,231	24,216	8,836	16,966,425
flows		1,391,583	(63,214)	1,201,501	(43,222)	(2,934)	2,483,714
New leases Finance costs, including capitalised interest	新訂租賃 財務費用(包括已資 本化利息開支)	_	_	-	_	1,733	1,733
expenses Increase arising from	收購一間附屬公司	585,038	63,306	_	62,247	610	711,201
acquisition of a subsidiary	牧	_	_	_	_	7,145	7,145
Exchange realignment	匯兑調整	340,275	41,488	57,746	49	246	439,804
As at 31 December 2021	於二零二一年 十二月三十一日	16,764,088	1,344,530	2,442,478	43,290	15,636	20,610,022

31. NOTES TO THE CONSOLIDATED STATEMENT 31. 綜合現金流量表附計(續) OF CASH FLOWS (Continued)

(c) Total cash outflow for leases

The total cash outflow for leases included in the statement of cash flows is as follows:

(c) 租賃之現金流出總額

現金流量表所載租賃之現金流出總額 如下:

		2021 二零二一年 HK\$'000 港幣元	2020 二零二零年 HK\$'000 港幣千元
With operating activities With investing activities With financing activities	經營活動	15,682	11,791
	投資活動	62,210	210,007
	融資活動	2,934	5,108

32. PLEDGE OF ASSETS

Details of the Group's assets pledged for the Group's banking facilities and other borrowings are included in note 25 to the financial statements. The aggregate net book value of assets pledged amounted to HK\$21,584,176,000 (2020: HK\$19,019,934,000) as at 31 December 2021.

33. COMMITMENTS

- At 31 December 2021, the Group had outstanding (a) purchase commitments in connection with the Group's construction contracts not provided for in the financial statements of HK\$620,324,000 (2020: HK\$1,104,064,000).
- (b) At 31 December 2021, the Group had an outstanding capital commitment relating to the capital contribution to an associate not provided for in the financial statements of HK\$36,535,000 (2020: HK\$35,405,000).
- At 31 December 2021, the Group had no outstanding (C) capital commitment relating to the capital contribution to a joint venture not provided for in the financial statements (2020: HK\$3,575,000).

32. 資產抵押

就本集團銀行融資及其他借貸而已予抵押 之本集團資產之詳情載於財務報表附註 25。於二零二一年十二月三十一日,已抵 押資產之賬面總淨值為港幣21,584,176,000 元(二零二零年:港幣19,019,934,000元)。

33. 承擔

- 於二零二一年十二月三十一日,本集 (a) 團並未在財務報表中就有關本集團建 造合約之未履行採購承擔港幣 620,324,000元作撥備(二零二零年: 港幣1,104,064,000元)。
- (b) 於二零二一年十二月三十一日,本集 團並未在財務報表就有關向一家聯營 公司注資之資本承擔港幣36,535,000 元作撥備(二零二零年:港幣 35.405.000元)。
- 於二零二一年十二月三十一日,本集 (C) 團無並未在財務報表就有關向一家合 營企業注資之資本承擔作撥備(二零 二零年:港幣3,575,000元)。

34. RELATED PARTY TRANSACTIONS

In addition to the transactions and balances disclosed elsewhere in these financial statements, the Group entered into the following material related party transactions:

(a) Transactions with fellow subsidiaries

34. 關聯人士之交易

除財務報表其他部分披露之交易及結餘外, 本集團訂立以下重大關聯人士交易:

(a) 與同系附屬公司之交易

		Notes 附註	2021 二零二一年 HK\$'000 港幣千元	2020 二零二零年 HK\$'000 港幣千元
Rental expenses	租金開支		2,494	2,322
Hazardous and solid waste processing income	危廢及固廢處置收入		596	3,626
Interest on lease liabilities	租賃負債利息		_	129
Underwriting fee	包銷費用		4,032	1,453
Interest income	利息收入	(i)	1,082	3,577
Interest expenses	利息支出	(ii)	8,152	11,737
Purchase of machineries**	機器採購**	(iii)	26,037	92,874
Design fees	設計費用		2,015	_
Purchase of steam**	蒸汽採購**	(iv)	59,877	22,163
Purchase of insurance**	購買保險**	(v)	17,878	_

Notes:

- (i) Interest income was derived from deposit services provided by China Everbright Bank Company Limited ("CE Bank"). The deposit services to be provided by CE Bank was based on normal commercial terms and no less favourable than the terms available to the Group from independent third parties. Interest income was charged based on normal terms and agreed through arm's-length negotiations between the parties.
- (ii) Interest expenses were incurred on a loan from CE Bank. The loan services to be provided by CE Bank was based on normal commercial terms and no less favourable than the terms available to the Group from independent third parties. Interest expense was charged based on normal terms and agreed through arm's-length negotiations between the parties.
- (iii) Purchase of machineries from a fellow subsidiary, Everbright Environmental Technology Equipment (Changzhou) Company Limited*, was charged in accordance with the terms of the agreement entered into between the Group and the fellow subsidiary.

附註:

- (i) 利息收入源自中國光大銀行股份有限公司(「光大銀行」)提供之存款服務應按務。光大銀行提供之存款服務應按一般商業條款提供,且有關條款不遜於本集團自獨立第三方獲得之條款。利息收入按一般條款收取及透過訂約方之間的公平磋商協定。
- (ii) 利息支出乃由光大銀行貸款產生。 光大銀行將予提供之貸款服務乃按 一般商業條款提供,且有關條款不 遜於本集團自獨立第三方獲得之條 款。利息支出按一般條款收取及透 過訂約方之間的公平磋商協定。
- (iii) 向同系附屬公司光大環保技術裝備 (常州)有限公司的機器採購款項乃 根據本集團與同系附屬公司訂立的 協議條款收取。

34. RELATED PARTY TRANSACTIONS (Continued) 34. 關聯人士之交易(續)

Transactions with fellow subsidiaries (Continued)

Notes: (Continued)

- Purchase of steam from a fellow subsidiary, EB Environmental Energy (Sugian) Company Limited*, was charged in accordance with the terms of the agreement entered into between the Group and the fellow subsidiary.
- Medical insurance fee was paid to Sun Life Everbright Life Insurance Co., Ltd. under an employee healthcare protection services agreement. The fee was charged in accordance with the terms of the agreement entered into between the parties.
- For identification purpose only
- These related party transactions also constitute continuing connected transactions as defined in Chapter 14A of the Listing Rules.

(b) Transactions with an intermediate holding company

The Group incurred interest expenses of HK\$48,723,000 (2020: HK\$29,428,000) on an amount due to an intermediate holding company which is interest-bearing at 85% of the rates announced by the People's Bank of China (2020: interest-bearing at 85% of the rates announced by the People's Bank of China) and LPR in the PRC minus 0.45% during the year ended 31 December 2021.

Transactions with a joint venture

The Group received management service income of HK\$738,000 (2020: HK\$689,000) from a joint venture and interest income derived from a loan to a joint venture of HK\$259,000 (2020: HK\$112,000) during the year ended 31 December 2021.

(a) 與同系附屬公司之交易(續)

附註:(續)

- 向同系附屬公司光大環保能源(宿 遷)有限公司採購蒸汽的款項乃根 據本集團與同系附屬公司訂立的協 議條款收取。
- 根據僱員健康保障服務協議向光大 永明人壽保險有限公司支付醫療保 險費。該費用乃根據訂約方之間訂 立的協議條款收取。
- 該等關聯人十交易亦構成《上市規 則》第14A章所界定之持續關連交 易。

(b) 與一間中間控股公司之交易

本集團於截至二零二一年十二月 三十一日止年度就應付一間中間控股 公司款項產生利息支出港幣 48,723,000元(二零二零年:港幣 29,428,000元),其按中國人民銀行 公佈的利率85%(二零二零年:按中 國人民銀行公佈的利率85%計息)及 按中國LPR減0.45%計息。

(c) 與一家合營企業之交易

本集團於截至二零二一年十二月 三十一日止年度自一家合營企業收取 管理服務收入港幣738,000元(二零二 零年:港幣689,000元)及來自向一家 合營企業貸款之利息收入港幣 259,000元(二零二零年:港幣 112.000元)。

34. RELATED PARTY TRANSACTIONS (Continued) 34. 關聯人士之交易(續)

- (d) The Group paid key management personnel compensation as follows:
- (d) 本集團已支付之主要管理層人員酬金 如下:

		2021 二零二一年 HK\$'000 港幣千元	2020 二零二零年 HK\$'000 港幣千元
Salaries and other short-term employee benefits Retirement scheme contributions	薪金及其他短期僱員 福利 退休計劃供款	61,441 7,799	66,094 5,661
		69,240	71,755

Total remuneration is included in "Employee benefit expense" (see note 8).

薪酬總額計入「僱員福利開支」(見附註8)。

35. FINANCIAL INSTRUMENTS BY CATEGORY

The carrying amounts of each of the categories of financial instruments as at the end of the reporting period are as follows:

2021

Financial assets

35. 按類別劃分之金融工具

於報告期末,各類別金融工具之賬面值如下:

二零二一年

金融資產

		Financial assets at fair value through other comprehensive income 按公允值計入 其他全面收入 之金融資產 HK\$'000 港幣千元	Financial assets at amortised cost 按攤銷成本計算 之金融資產 HK\$'000 港幣千元	Total 總計 HK\$'000 港幣千元
Debtors Financial assets included in other receivables, deposits and	應收賬款 計入其他應收款項、 按金及預付款項	3,299,533	2,224,849	5,524,382
prepayments	之金融資產	-	288,173	288,173
Pledged bank deposits	已抵押銀行存款	_	160,542	160,542
Cash and cash equivalents	現金及現金等價物		2,483,568	2,483,568
		3,299,533	5,157,132	8,456,665

35. FINANCIAL INSTRUMENTS BY CATEGORY 35. 按類別劃分之金融工具(續) (Continued)

2021 (Continued)

Financial liabilities

二零二一年(續)

金融負債

		Financial liabilities at amortised cost 按攤銷成本 計算之金融 負債 HK\$'000
Financial liabilities included in creditors, other payables and accrued expenses Lease liabilities Interest-bearing bank and other borrowings	計入應付賬款、其他應付款項及 應計費用之金融負債 租賃負債 計息銀行及其他借貸	4,111,096 15,636 20,551,096 24,677,828

二零二零年 2020

金融資產 Financial assets

		Financial assets
		at amortised
		cost
		按攤銷成本
		計算之金融
		資產
		HK\$'000
		港幣千元
Debtors	應收賬款	2,290,652
Financial assets included in other receivables, deposits	計入其他應收款項、按金及	
and prepayments	預付款項之金融資產	230,900
Pledged bank deposits	已抵押銀行存款	219,415
Deposits with banks	銀行存款	1,663
Cash and cash equivalents	現金及現金等價物	2,505,975
		5,248,605

35. FINANCIAL INSTRUMENTS BY CATEGORY (Continued)

2020 (Continued)

Financial liabilities

35. 按類別劃分之金融工具(續)

二零二零年(續)

金融負債

Financial liabilities at amortised cost 按攤銷成本 計算之金融 負債 HK\$'000 港幣千元 計入應付賬款、其他應付款項及 Financial liabilities included in creditors, other payables 應計費用之金融負債 and accrued expenses 3,910,879 Lease liabilities 租賃負債 8,836 Interest-bearing bank and other borrowings 計息銀行及其他借貸 16,933,373 20,853,088

36. FAIR VALUE OF FINANCIAL INSTRUMENTS

Management has assessed that the fair values of cash and cash equivalents, pledged bank deposits, deposits with banks, the current portion of financial assets included in debtors, other receivables, deposits and prepayments, creditors, other payables and accrued expenses, lease liabilities and interest-bearing bank and other borrowings approximate to their carrying amounts largely due to the immediate or the short term maturities of these instruments.

36. 金融工具之公允值

管理層已評估現金及現金等價物、已抵押銀行存款、銀行存款、應收賬款內金融資產即期部分、其他應收款項、按金及預付款項、應付賬款、其他應付款項及應計費用、租賃負債及計息銀行及其他借貸之公允值與其賬面值相若,主要由於該等工具即時到期或於短期內到期。

36. FAIR VALUE OF FINANCIAL INSTRUMENTS (Continued)

The Group's finance management department is responsible for determining the policies and procedures for the fair value measurement of financial instruments. At each reporting date, the finance management department analyses the movements in the values of financial instruments and determines the major inputs applied in the valuation. The valuation is reviewed and approved by the chief financial officer. The valuation process and results are discussed with the Audit and Risk Management Committee twice a year for interim and annual financial reporting.

The fair values of the financial assets and liabilities are included at the amount at which the instrument could be exchanged in a current transaction between willing parties, other than in a forced or liquidation sale. The following methods and assumptions were used to estimate the fair values:

The fair values of the non-current portion of other receivables, deposits and prepayments, other payables, lease liabilities, interest-bearing bank and other borrowings and certain debtors have been calculated by discounting the expected future cash flows using rates currently available for instruments with similar terms, credit risk and remaining maturities. The Group's own non-performance risk for interest-bearing borrowings as at 31 December 2021 and 2020 was assessed to be insignificant. The carrying amounts of these balances approximate to their fair values.

36. 金融工具之公允值(續)

本集團的財務管理部門負責釐定金融工具 公允值計量的政策及程序。於各報告日期, 財務管理部門分析金融工具的價值變動及 釐定估值所應用的主要輸入數據。有關估 值由財務總監審閱及批准。審核及風險管 理委員會每年兩次討論估值程序及結果, 以便作出中期及年度財務報告。

金融資產及負債的公允值以該工具於自願交易方(強迫或清盤出售除外)當前交易下之可交易金額入賬。以下方法及假設用於估計公允值:

其他應收款項、按金及預付款項之非即期部分、其他應付款項、租賃負債、計息銀行及其他借貸及若干應收賬款的公允值使用現時可用於具有類似條款、信貸風險及剩餘到期日的工具的利率貼現預期未來現金流量計算。於二零二一年及二零二零年十二月三十一日,本集團自身計息借貸的違約風險評估為輕微。該等結餘之賬面值與其公允值相若。

36. FAIR VALUE OF FINANCIAL INSTRUMENTS (Continued)

Fair value hierarchy

The following tables illustrate the fair value measurement hierarchy of the Group's financial instruments:

Assets measured at fair value:

36. 金融工具之公允值(續)

公允值層級

下表説明本集團金融工具之公允值計量層級:

按公允值計量之資產:

		Quoted prices in active markets	Fair value meas 公允值計量使 Significant observable inputs		
		(Level 1) 於活躍市場 之報價 (第一級) HK\$'000 港幣千元	(Level 2) 重大可觀察 輸入數據 (第二級) HK\$'000 港幣千元	(Level 3) 重大不可觀察 輸入數據 (第三級) HK\$'000 港幣千元	## ## ## ## ## ## ## ## ## ## ## ## ##
As at 31 December 2021	於二零二一年十二月三十一日				
Financial assets at fair value through other comprehensive income	按公允值計入其他全面收入之 金融資產	_	3,299,533	_	3,299,533

The Group did not have financial assets measured at fair value as at 31 December 2020.

During the year ended 31 December 2021, there were no transfers of fair value measurements between level 1 and level 2 and no transfers into or at level 3 for financial assets (2020: nil).

於二零二零年十二月三十一日,本集團並 無擁有按公允值計量的金融資產。

截至二零二一年十二月三十一日止年度,就金融資產而言,第一級和第二級的公允值計量之間並無轉移及並無轉入第三級或自第三級轉出(二零二零年:無)。

37. TRANSFER OF FINANCIAL ASSETS

Transferred financial assets that are derecognised in their entirety

During the year ended 31 December 2021, the Group entered into agreements with certain financial institutions whereby the Group sells certain trade receivable of renewable energy tariff subsidies to a trust company, which in turn issues asset-backed notes in the National Association of Financial Market Institutional Investors. The asset-backed notes are backed by the receivables of renewable energy tariff subsidy.

During the year ended 31 December 2021, the Group transferred an aggregate carrying amount of HK\$938,449,800 (equivalent to RMB782,041,500) of trade receivables of renewable energy tariff subsidies to the trust company and received proceeds of HK\$843,719,800, net of the arrangement fee of HK\$94,730,000. In the opinion of the directors, the Group has transferred substantially all the risks and rewards relating to the transferred receivables, and the Group's exposure to the variability in the amounts of the transferred assets was not significant after the transaction. Accordingly, the full carrying amount of the transferred receivables has been derecognised. The Group has provided liquidity support to the asset-backed notes. The maximum exposure to loss from the Group's continuing involvement in the derecognised receivables is equal to their carrying amounts. In the opinion of the directors, the Group's continuing involvement in the derecognised receivables is not significant.

During the year ended 31 December 2021, the Group has not recognised any gain or loss on the transfer of the derecognised receivables.

37. 轉讓金融資產

已悉數終止確認的已轉讓金融資產

截至二零二一年十二月三十一日止年度,本集團與若干金融機構訂立協議,據此,本集團向一家信託公司出售若干可再生能源電價補貼的應收賬款,而該信託公司在中國銀行間市場交易商協會發行資產支持票據。該資產支持票據乃由可再生能源電價補貼的應收賬款支持。

截至二零二一年十二月三十一日止年度, 本集團向該信託公司轉讓總賬面值港幣 938,449,800元(相等於人民幣782,041,500 元)的可再生能源電價補貼的應收賬款並收 取所得款項港幣843,719,800元(扣除權利 維持費港幣94,730,000元)。董事認為,本 集團已經轉移與所轉讓應收賬款有關的絕 大部分風險及回報,且本集團於交易後於 已轉讓資產金額變動方面風險並不重大。 因此,我們已悉數終止確認已轉讓應收賬 款的賬面值。本集團已為資產支持票據提 供流動資金支持。本集團持續涉及的被終 止確認的應收賬款所面臨的最大虧損風險 等於其賬面金額。董事認為,本集團在已終 止確認的應收賬款中持續涉及的金額並不 重大。

截至二零二一年十二月三十一日止年度, 本集團並無就轉讓已終止確認應收賬款確 認任何收益或虧損。

38. FINANCIAL RISK MANAGEMENT OBJECTIVES AND POLICIES

The Group's principal financial instruments comprise interest-bearing borrowings, cash and short-term deposits. The main purpose of these financial instruments is to finance the Group's operations. The Group has various other financial assets and liabilities such as debtors, other receivables, deposits, and creditors, other payables and accrued expenses, which arise directly from its operations.

The main risks arising from the Group's financial instruments are interest rate risk, foreign currency risk, credit risk and liquidity risk. The board of directors reviews and agrees policies for managing each of these risks and they are summarised below.

Interest rate risk

The Group's interest rate risk arises primarily from the Group's cash and cash equivalents, deposits with banks, bank and other borrowings and medium-term notes. Borrowings issued at variable rates and at fixed rates expose the Group to cash flow interest rate risk and fair value interest rate risk respectively. The Group does not use financial derivatives to hedge against the interest rate risk. The Group's interest rate profile as monitored by management is set out in (i) below.

38. 財務風險管理目標及政策

本集團之主要金融工具包括計息借貸、現金及短期存款。此等金融工具之主要目的在於為本集團之業務運作提供資金。本集團還有其他金融資產及負債,包括應收賬款、其他應收款項、按金以及應付賬款、其他應付款項及應計費用,乃直接自其業務產生。

本集團金融工具產生之主要風險包括利率 風險、外幣風險、信貸風險及流動資金風 險。董事會檢討及協定管理各項有關風險 之政策,及有關政策概述於下文。

利率風險

本集團面對之利率風險主要來自本集團之 現金及現金等價物、銀行存款、銀行及其他 借貸及中期票據。按浮動利率及固定利率 批出之借貸令本集團分別承受現金流量利 率風險及公允值利率風險。本集團並無利 用金融衍生工具來對沖利率風險。本集團 之利率概況由管理層監察,詳情載於下文 (j)。

38. FINANCIAL RISK MANAGEMENT OBJECTIVES 38. 財務風險管理目標及政策(續) AND POLICIES (Continued)

Interest rate risk (Continued)

Interest rate profile

The following table details the interest rate profile of the Group's net borrowings (being interest-bearing financial liabilities less deposits with banks and cash and cash equivalents) at the end of the reporting period.

利率風險(續)

(i) 利率概況

下表載列本集團於報告期末之借貸淨 額(即計息金融負債減去銀行存款以 及現金及現金等價物)之利率概況。

		2021 二零二一年 Effective		二零二一年 二零二:		
		interest rate 實際利率 %	Amount 金額 HK\$'000 港幣千元	interest rate 實際利率 %	Amount 金額 HK\$'000 港幣千元	
Net fixed rate borrowings/ (deposits):	定息借貸/(存款)淨額:					
Medium-term notes	中期票據	3.50%-3.68%	2,442,478	3.68%	1,183,231	
Lease liabilities (note 15(b))	租賃負債(附註15(b))	3.50%-4.90%	15,636	3.50%-4.90%	8,836	
Less: Deposits with banks	減:銀行存款	_	-	1.35%	(1,663	
Cash and cash equivalents	現金及現金等價物	0.41%-1.70%	(178,965)	0.30%-1.65%	(298,915	
	_		2,279,149		891,489	
Net variable rate borrowings/ (deposits):	浮息借貸/(存款)淨額:					
Bank and other loans Loans from an intermediate holding	銀行及其他貸款 一間中間控股公司貸款	1.25%-4.95%	16,764,088	1.05%-5.39%	14,447,192	
company		3.35%-4.04%	1,344,530	3.40%-4.04%	1,302,950	
Less: Cash and cash equivalents	減:現金及現金等價物	3.40%-2.20%	(2,304,603)	0.05%-2.2%	(2,207,060	
Pledged bank deposits Loan to a non-controlling	已抵押銀行存款 非控股權益貸款	0.30%-0.35%	(160,542)	0.30%-2.75%	(219,415	
interest		5.23%	(27,115)	5.23%	(25,021	
			15,616,358		13,298,646	
Total net borrowings	總借貸淨額		17,895,507		14.190.135	

38. FINANCIAL RISK MANAGEMENT OBJECTIVES 38. 財務風險管理目標及政策(續) AND POLICIES (Continued)

Interest rate risk (Continued)

Sensitivity analysis

At 31 December 2021, it is estimated that a general increase/decrease of one percent in interest rates, with all other variables held constant, would decrease/increase the Group's profit before taxation by approximately HK\$156,164,000 (2020 HK\$132,986,000).

The sensitivity analysis above indicates the instantaneous change in the Group's profit before taxation that would arise assuming that the change in interest rates had occurred at the end of the reporting period and had been applied to re-measure those financial instruments held by the Group which expose the Group to fair value interest rate risk at the end of the reporting period. In respect of the exposure to cash flow interest rate risk arising from floating rate non-derivative instruments held by the Group at the end of the reporting period, the impact on the Group's profit before taxation is estimated as an annualised impact on interest expense or income of such a change in interest rates. The analysis is performed on the same basis as 2020.

利率風險(續)

敏感度分析 (ii)

於二零二一年十二月三十一日,據本 集團估計,倘利率整體上升/下降一 個百分點,而所有其他變數維持不 變,本集團之除稅前盈利將會減少/ 增加約港幣156,164,000元(二零二零 年:港幣132,986,000元)。

上述敏感度分析指出本集團之除稅前 盈利可能產生之即時變動。敏感度分 析假設利率變動已於報告期末發生, 並已用於重新計量本集團所持有並於 報告期末使本集團面臨公允值利率風 險之金融工具。對於由本集團於報告 期末所持有之浮動利率非衍生工具所 產生之現金流利率風險,其對本集團 除税前盈利之影響是基於利率變動而 產生之全年利息支出或收入影響作估 計。有關分析於二零二零年按相同基 準進行。

38. FINANCIAL RISK MANAGEMENT OBJECTIVES 38. 財務風險管理目標及政策(續) AND POLICIES (Continued)

Foreign currency risk

Exposure to foreign currency risk

The Group is exposed to foreign currency risk primarily from bank loans, cash and cash equivalents, receivables and payables that are denominated in a foreign currency, i.e., a currency other than the functional currency of the operations to which they relate. The currencies giving rise to this risk are primarily Hong Kong dollars, Renminbi, United States dollars and Euros. The Group ensures that the net exposure is kept to an acceptable level, by buying or selling foreign currencies at spot rates where necessary to address short-term imbalances.

The following table details the Group's exposure at the end of the reporting period to foreign currency risk arising from recognised assets or liabilities denominated in a currency other than the functional currency of the entity to which they relate. For presentation purposes, the amounts of the exposure are shown in Hong Kong dollars, translated using the spot rate at the reporting date. Differences resulting from the translation of the consolidated financial statements of foreign operations into the Group's presentation currency are excluded.

外幣風險

須承受之外幣風險

本集團面臨的外幣風險主要源自以外 幣(即與業務相關的功能貨幣以外的 貨幣)計值之銀行貸款、現金及現金 等價物、應收款項及應付款項。產生 該風險的貨幣主要為港幣、人民幣、 美元及歐元。透過於必要時以現貨匯 率買賣外幣以應對短期不平均情況, 本集團確保面對的風險淨額維持在可 接受的水平。

下表詳列本集團於各報告期末由已確 認資產或負債(以相關實體之功能貨 幣以外之貨幣計值)所產生之外幣風 險。就呈列目的而言,風險金額以港 幣列示,並按報告期末的現貨匯率換 算。因將外國業務的綜合財務報表換 算為本集團的呈列貨幣而產生的差額 不會計入外幣風險。

			2021 二零二一年 United States			2020 二零二零年 United States	
		Renminbi 人民幣 HK\$'000 港幣千元	dollars 美元 HK\$'000 港幣千元	Euros 歐元 HK\$'000 港幣千元	Renminbi 人民幣 HK\$'000 港幣千元	dollars 美元 HK\$'000 港幣千元	Euros 歐元 HK\$'000 港幣千元
Cash and cash equivalents Amounts due from/to fellow subsidiaries (net) Other receivables Bank loans Other payables	現金及現金等價物 應收/應付同系附屬公司款項淨額 其他應收款項 銀行貸款 其他應付款項	16,160 2,513,083 1,136 (2,444,600) (120,610)	2,496 - - - -	195 - - - -	67,868 1,152,392 1,071 (1,184,500) (91,841)	2,082 - - - -	222 69,979 — —
		(34,831)	2,496	195	(55,010)	2,082	70,201

38. FINANCIAL RISK MANAGEMENT OBJECTIVES 38. 財務風險管理目標及政策(續) AND POLICIES (Continued)

Foreign currency risk (Continued)

Sensitivity analysis

The following table indicates the instantaneous change in the Group's profit before taxation that would arise if foreign exchange rates to which the Group has significant exposure at the end of the reporting period had changed at that date, assuming all other risk variables remained constant. In this respect, it is assumed that the pegged rate between the Hong Kong dollar and the United States dollar would be materially unaffected by any changes in movement in value of the United States dollar against other currencies. The impact of foreign exchange rate fluctuations with respect to the assets and liabilities denominated in United States dollars is insignificant as the Hong Kong dollar is pegged to the United States dollar.

外幣風險(續)

敏感度分析

下表載列假設於報告期末本集團面對 重大風險的外匯匯率於當日出現變 動,而所有其他變動保持不變,將會 對本集團的除稅前盈利造成即時影 響。就此而言,假設港幣兑美元的聯 繫匯率不會因美元價值兑其他貨幣的 任何變動而受到重大影響。由於港幣 與美元掛鈎,與以美元計值的資產及 負債有關之外匯匯率波動的影響並不 重大。

			0 21 二一年)20 二零年
		Increase/ (decrease) in		Increase/ (decrease) in	
		foreign exchange rates 外匯匯率上升/ (下降)	Effect on profit before tax 對除税前盈利的 影響 HK\$'000 港幣千元	foreign exchange rates 外匯匯率上升/ (下降)	Effect on profit before tax 對除税前盈利的 影響 HK\$'000 港幣千元
Renminbi	人民幣	10% (10%)	(3,483) 3,483	10% (10%)	(5,501) 5,501
United States dollars	美元	10% (10%)	250 (250)	10% (10%)	208 (208)
Euros	歐元	10% (10%)	20 (20)	10% (10%)	7,020 (7,020)

Results of the analysis presented in the above table represent an aggregation of the instantaneous effects on each of the Group entities' profit before taxation measured in the respective functional currencies, translated into Hong Kong dollars at the exchange rate ruling at the end of the reporting period for presentation purposes.

上表呈列之分析結果總結了本集團各 個別公司以相關功能貨幣計量之除税 前盈利之即時影響,有關影響以報告 期末之匯率折算為港幣呈報。

38. FINANCIAL RISK MANAGEMENT OBJECTIVES 38. 財務風險管理目標及政策(續) AND POLICIES (Continued)

Foreign currency risk (Continued)

Sensitivity analysis (Continued)

The sensitivity analysis assumes that the change in foreign exchange rates had been applied to re-measure those financial instruments held by the Group which expose the Group to foreign currency risk at the end of the reporting period, including intercompany payables and receivables within the Group which are denominated in a currency other than the functional currencies of the lender or the borrower. The analysis excludes differences that would result from the translation of the financial statements of foreign operations into the Group's presentation currency. The analysis is performed on the same basis as 2020.

Credit risk

The Group assesses the credit quality of the customers and other counterparties, taking into account their background, financial position, past experience and other factors. The Group has a credit policy in place and the exposures to credit risks are monitored on an ongoing basis. Debtors are usually due immediately within 90 days from the date of billing.

Credit risk refers to the risk that a counterparty will default on its contractual obligations resulting in a financial loss to the Group. The Group's credit risk is primarily attributable to cash and cash equivalents, debtors, other receivables and contract assets.

外幣風險(續)

敏感度分析(續)

敏感度分析假設外匯匯率的變動已用 於重新計量報告期末本集團所持有及 使本集團承受外匯風險的該等金融工 具,包括以貸款人或借款人的功能貨 幣以外的貨幣計值的集團內公司間應 付款項及應收款項。該分析撇除將外 國業務的財務報表換算為本集團呈列 貨幣所產生的差額。該分析按二零二 零年同一基準執行。

信貸風險

本集團基於客戶及其他交易對手的背景、 財務狀況、過往經驗及其他因素來評估其 信貸質素。本集團設有一套信貸政策,並持 續監察所面臨的信貸風險。應收賬款通常 由發票日期起計九十日內到期。

信貸風險指交易對手未履行其合約責任而 導致本集團產生財務損失的風險。本集團 的信貸風險主要來自現金及現金等價物、 應收賬款、其他應收款項及合約資產。

38. FINANCIAL RISK MANAGEMENT OBJECTIVES 38. 財務風險管理目標及政策(續) AND POLICIES (Continued)

Credit risk (Continued)

Maximum exposure and year-end staging

The tables below show the credit quality and the maximum exposure to credit risk based on the Group's credit policy, which is mainly based on past due information unless other information is available without undue cost or effort, and year-end staging classification as at 31 December.

The amounts presented are gross carrying amounts for financial assets and the exposure to credit risk for the financial guarantee contracts.

As at 31 December 2021

信貸風險(續)

最高風險及年末分階段分類

下表根據本集團的信貸政策,列示信貸品 質及最高信貸風險,除無須過大成本或努 力便可獲得其他資料外,下表主要以逾期 資料及於十二月三十一日之年末分階段分 類為基礎。

呈列金額為金融資產及金融擔保合約信貸 風險的的總賬面值。

於二零二一年十二月三十一日

		12-month ECLs 12個月預期 信貸虧損	Lifetime ECLs 整個存續期的預期信貸虧損			
		Stage 1 第一階段 HK\$'000 港幣千元	Stage 2 第二階段 HK\$'000 港幣千元	Stage 3 第三階段 HK\$'000 港幣千元	Simplified approach 簡化法 HK\$'000 港幣千元	Total 合計 HK\$'000 港幣千元
Cash and cash equivalents	現金及現金等價物	2,483,568	_	_	_	2,483,568
Pledged bank deposits	已抵押銀行存款	160,542	_	_	_	160,542
Debtors*	應收賬款*	_	_	_	5,530,856	5,530,856
Financial assets included in other receivables, deposits and prepayments	計入其他應收款項、 按金及預付款項的					
	金融資產	288,173	_	_	_	288,173
Amounts due from fellow subsidiaries	應收同系附屬公司款項	1,316	_	_	_	1,316
Amounts due from joint ventures	應收合營企業款項	31,340	_	_	_	31,340
Amount due from an associate	應收一間聯營公司款項	550	_	_	_	550
Loan to a non-controlling interest	非控股權益貸款	27,115	_	_	_	27,115
Contract assets	合約資產					
- with significant financing component	- 具有重大融資組成					
	部分	7,471,736	_	_	_	7,471,736
- without significant financing component*	- 不具有重大融資組成 部分*				0.046.000	0.046.000
	部 万	_			2,046,209	2,046,209
		10,464,340	_	_	7,577,065	18,041,405

38. FINANCIAL RISK MANAGEMENT OBJECTIVES 38. 財務風險管理目標及政策(續) AND POLICIES (Continued)

Credit risk (Continued)

Maximum exposure and year-end staging (Continued)

As at 31 December 2020

信貸風險(續)

最高風險及年末分階段分類(續)

於二零二零年十二月三十一日

		12-month ECLs 12個月預期 信貸虧損	Lifetime ECLs 整個存續期的預期信貸虧損			
		Stage 1 第一階段 HK\$'000 港幣千元	Stage 2 第二階段 HK\$'000 港幣千元	Stage 3 第三階段 HK\$'000 港幣千元	Simplified approach 簡化法 HK\$'000 港幣千元	Total 合計 HK\$'000 港幣千元
Cash and cash equivalents	現金及現金等價物	2,505,975	_	_	_	2,505,97
Pledged bank deposits	已抵押銀行存款	219,415	_	_	_	219,41
Deposits with banks	銀行存款	1,663	_	_	_	1,66
Debtors*	應收賬款*	· –	_	_	2,294,824	2,294,82
Financial assets included in other receivables, deposits and prepayments	計入其他應收款項、 按金及預付款項的					
	金融資產	230,900	_	_	_	230,90
Amounts due from fellow subsidiaries	應收同系附屬公司款項	1,268	_	_	_	1,26
Amounts due from joint ventures	應收合營企業款項	16,117	_	_	_	16,11
oan to a non-controlling interest	非控股權益貸款	25,021	_	-	_	25,02
Contract assets	合約資產					
- with significant financing component	- 具有重大融資組成 部分	6,789,387	_	_	_	6,789,38
without significant financing component*	- 不具有重大融資組成 部分*	3,100,001			3,474,316	3,474,31

For contract assets without a significant financing component and debtors to which the Group applies the simplified approach for impairment, information is disclosed in notes 2.4, 21 and 22 to the financial statements.

Further quantitative data in respect of the Group's exposure to credit risk arising from and contract assets and debtors are disclosed in note 21 and 22 to the financial statements, respectively.

就本集團採用簡化法計算耗損的不具有重 大融資組成部分的合約資產及應收賬款而 言,相關資料披露於財務報表附註2.4、 21及22。

有關本集團合約資產及應收賬款所產生的 信貸風險敞口的進一步定量數據分別於財 務報表附註21及22披露。

38. FINANCIAL RISK MANAGEMENT OBJECTIVES 38. 財務風險管理目標及政策(續) AND POLICIES (Continued)

Credit risk (Continued)

Since the Group trades only with recognised and creditworthy third parties, there is no requirement for collateral. Concentrations of credit risk are managed by counterparty and by geographical region. At 31 December 2021, "Debtors, other receivables, deposits and prepayments" and "Contract assets" of the Group amounted to HK\$16,603,083,000 (2020: HK\$14,074,120,000), of which HK\$3,348,437,000 (2020: HK\$2,974,904,000) was due from the largest customer and HK\$5,689,040,000 (2020: HK\$3,983,158,000) was due from the five largest customers in aggregate of the Group, respectively. The maximum exposure to credit risk is represented by the carrying amount of each financial asset and contract asset in the consolidated statement of financial position.

Liquidity risk

Individual operating entities within the Group are responsible for their own cash management, including the short-term investment of cash surpluses and the raising of loans to cover expected cash demands. The Group's policy is to regularly monitor its liquidity requirements and its compliance with lending covenants to ensure that it maintains sufficient reserves of cash and adequate committed lines of funding from major financial institutions to meet its liquidity requirements in the short and longer term.

信貸風險(續)

由於本集團僅與認可及信譽卓著之第三方 進行買賣,故並未要求提供抵押品。集中信 貸風險按交易對手及地區進行管理。於二 零二一年十二月三十一日,本集團之「應收 賬款、其他應收款項、按金及預付款項 | 及 「合約資產」為港幣16,603,083,000元(二零 二零年:港幣14,074,120,000元),其中港 幣3,348,437,000元(二零二零年:港幣 2,974,904,000元) 為應收本集團最大客戶 款項及港幣5,689,040,000元(二零二零年: 港幣3.983,158,000元) 為應收本集團五大 客戶款項總額。最大信貸風險已於綜合財 務狀況表中按各項金融資產及合約資產之 賬面值呈列。

流動資金風險

本集團旗下獨立營運實體須自行負責現金 管理工作,包括現金盈餘之短期投資及籌 措貸款以應付預期現金需求。本集團之政 策是定期監察流動資金需求及監察其對借 貸契諾之合規情況,確保集團維持充裕的 現金儲備及從主要財務機構取得足夠的承 諾信貸融資,以應付短期及長期流動資金 需求。

38. FINANCIAL RISK MANAGEMENT OBJECTIVES 38. 財務風險管理目標及政策(續) AND POLICIES (Continued)

Liquidity risk (Continued)

The following tables show the remaining contractual maturities at the end of the reporting period of the Group's non-derivative financial liabilities, which are based on contractual undiscounted cash flows (including interest payments computed using contractual rates or, if floating, based on rates current at the end of the reporting period) and the earliest date the Group can be required to pay.

流動資金風險(續)

下表列示本集團於報告期末之非衍生工具 金融負債之剩餘合約期限情況,並以訂約 未貼現現金流量(包括按合約利率或(如屬 浮息)根據於報告期末之利率計算之利息付 款)及本集團須償還有關款項之最早日期為 基準而列出。

				31 Decem 二零二一年十			
		Carrying amount 賬面值 HK\$'000 港幣千元	Total contractual undiscounted cash flow 訂約未貼現 現金流量總額 HK\$'000 港幣千元	Within 1 year or on demand 一年內或 按要求 HK\$'000 港幣千元	More than 1 year but within 2 years 一年後 但兩年內 HK\$'000 港幣千元	More than 2 years but within 5 years 兩年後 但五年內 HK\$'000 港幣千元	More than 5 years 五年後 HK\$'000 港幣千元
Interest-bearing bank and other borrowings (note 25) Creditors, other payables and	計息銀行及其他借貸 (附註25) 應付賬款、其他應付款項及	20,551,096	23,125,986	5,127,094	4,542,799	8,715,752	4,740,341
accrued expenses* Lease liabilities (note 15(b))	應計費用* 租賃負債(附註15(b))	4,111,096 15,636	4,117,358 20,278	3,963,274 1,504	40,484 1,440	57,279 4,760	56,321 12,574
		24,677,828	27,263,622	9,091,872	4,584,723	8,777,791	4,809,236

				31 Decemb 二零二零年十 <u>-</u>			
		Carrying amount 賬面值 HK\$'000 港幣千元	Total contractual undiscounted cash flow 訂約未貼現 現金流量總額 HK\$'000 港幣千元	Within 1 year or on demand 一年內或 按要求 HK\$'000 港幣千元	More than 1 year but within 2 years 一年後 但兩年內 HK\$'000 港幣千元	More than 2 years but within 5 years 兩年後 但五年內 HK\$'000 港幣千元	More than 5 years 五年後 HK\$'000 港幣千元
Interest-bearing bank and other borrowings (note 25) Creditors, other payables and accrued expenses*	計息銀行及其他借貸 (附註25) 應付賬款、其他應付款項及 應計費用*	16,933,373 3,992,495	19,272,172 4,000,750	2,911,736 3,925,288	3,683,025 8,138	8,796,278 24,414	3,881,133 42,910
Lease liabilities (note 15(b))	租賃負債(附註15(b))	8,836	11,409	2,688	958	2,130	5,633

The balances excluded deferred income - government grants.

結餘不包括遞延收入 - 政府補助金。

38. FINANCIAL RISK MANAGEMENT OBJECTIVES AND POLICIES (Continued)

Capital management

The Group's primary objectives for managing capital are to maintain a strong credit rating and healthy capital ratios in order to support its business and maximise shareholders' value. The Group manages its capital structure and makes adjustments to it in light of changes in economic conditions. The Group reviews the capital structure on a regular basis and considers the cost of capital and the associated risks. Based on recommendations of the board of directors, the Group will balance its overall capital structure through adjusting the amount of dividends paid to shareholders, new share issues or new debt financing.

The Group monitors capital with reference to its debt position. The Group's strategy was to maintain the equity and debt in a balanced position and ensure there was adequate working capital to service its debt obligation. The Group's gearing ratio, being the Group's total liabilities over its total assets, as at 31 December 2021 was 65.1% (2020: 63.5%).

38. 財務風險管理目標及政策(續)

資本管理

本集團管理資本之主要目的是要維持優越的信貸評級及穩健的資本比率,以支持業務運作,並為股東帶來最大價值。本集團在管理資本架構的同時,亦會因應經濟狀況之變動對資本架構作出調整。本集團會產級計資本架構,並加以考慮資本與本人。 超調整派付予股東之股息數目、發行新股份或籌集新的債務融資,致力平衡整體資本架構。

本集團透過參照負債情況來監察資本情況。 本集團之策略,是保持權益與負債的適當 平衡,確保有足夠營運資金償付債務。於二 零二一年十二月三十一日,本集團之資產 負債比率(即本集團之總負債除以總資產所 得之數)為65.1%(二零二零年:63.5%)。

39. STATEMENT OF FINANCIAL POSITION OF THE 39. 本公司之財務狀況表 COMPANY

Information about the statement of financial position of the Company at the end of the reporting period is as follows:

以下為於報告期末本公司財務狀況表之資料:

		2021	2020
		二零二一年 HK\$'000 港幣千元	二零二零年 HK\$'000 港幣千元
Non-current assets	非流動資產		
Investments in subsidiaries	附屬公司投資	2,336,994	2,336,994
Amounts due from subsidiaries	應收附屬公司款項	9,738,365	8,027,863
Property, plant and equipment	物業、廠房及設備	775	358
		12,076,134	10,365,215
	<u> </u>		
Current assets	流動資產 其他應收款項及		
Other receivables and prepayments	兵他應收款項及 預付款項	109	264
Amounts due from joint ventures	應收合營企業款項	109	5
Cash and cash equivalents	現金及現金等價物	171,602	648,783
			,
		171,711	649,052
Current liabilities	流動負債		
Bank loans — unsecured	銀行貸款 - 無抵押	1,003,702	991,116
Other payables	其他應付款項	62,460	46,970
Tax payables	應付税項	11,313	3,659
		1,077,475	1,041,745
Net current liabilities	流動負債淨額	(905,764)	(392,693)
THE CONTONE HADMING	//ii 31 📯 (X /) · (X	(000,10-1)	(002,000)
Total assets less current liabilities	總資產減流動負債	11,170,370	9,972,522
Non-current liabilities	非流動負債		
Bank loans — unsecured	非加盟貝頂 銀行貸款 — 無抵押	3,866,755	3,527,152
Medium-term notes	中期票據	2,442,478	1,183,231
			,,
		6,309,233	4,710,383
Net assets	資產淨額	4,861,137	5,262,139

39. STATEMENT OF FINANCIAL POSITION OF THE 39. 本公司之財務狀況表(續) COMPANY (Continued)

		2021 二零二一年 HK\$'000 港幣千元	2020 二零二零年 HK\$'000 港幣千元
Capital and reserves	股本及儲備		
Share capital	股本	1,608,029	1,608,029
Reserves (note)	儲備(附註)	3,253,108	3,654,110
Total equity	權益總額	4,861,137	5,262,139

QIAN Xiaodong 錢曉東

Director 董事 LO Kam Fan 盧錦勳 Director 董事

Note: 附註:

A summary of the Company's reserves is as follows:

本公司之儲備概要如下:

		Share capital 股本 HK\$'000 港幣千元	Share premium 股份溢價 HK\$'000 港幣千元	Accumulated losses 累計虧損 HK\$'000 港幣千元	Total 總額 HK\$'000 港幣千元
Balance at 1 January 2020	於二零二零年一月一日之結餘	1,608,029	4,313,953	(201,846)	5,720,136
Loss and total comprehensive loss for the year 2019 final dividend paid 2020 interim dividend paid	年度虧損及全面虧損總額 派付二零一九年度末期股息 派付二零二零年度中期股息	- - -	— (165,286) (165,286)	(127,425) — —	(127,425) (165,286) (165,286)
Balance at 31 December 2020 and 1 January 2021	於二零二零年十二月三十一日 及二零二一年一月一日之 結餘	1,608,029	3,983,381	(329,271)	5,262,139
Loss and total comprehensive loss for the year 2020 final dividend paid 2021 interim dividend paid	年度虧損及全面虧損總額 派付二零二零年度末期股息 派付二零二一年度中期股息	_ _ _	– (144,625) (144,625)	(111,752) — —	(111,752) (144,625) (144,625)
		1,608,029	3,694,131	(441,023)	4,861,137

40. PARTICULARS OF PRINCIPAL SUBSIDIARIES 40. 主要附屬公司詳情

Particulars of the Company's principal subsidiaries are as follows:

本公司主要附屬公司詳情如下:

lame of company	Place of incorporation and business 註冊成立	Particulars of issued and paid-up capital 已發行及繳足	Percentage of attributable to the	he Company	Principal activities	
≳司名稱	及業務地點	股本詳情	本公司應佔權益百分比 Direct Indirect 直接 間接		主要業務	
B Greentech Biomass Energy (Guoyang) Limited* (note (b))	PRC	RMB108,020,000	_	100%	Design, construction, operation and maintenance of biomass electricity and heat cogeneration project	
光大綠色環保生物能源(渦陽)有限公司* (附註(b))	中國	人民幣108,020,000元			設計、建造、運營及維護生物質熱電聯供項目	
B Greentech Cogeneration (Suqian) Limited*^ (note (b))	PRC	RMB100,000,000	-	100%	Design, construction, operation and maintenance of industrial solid waste treatment and electricity and heat co-generation project	
光大綠色環保熱電(宿遷)有限公司*(附註(b))	中國	人民幣100,000,000元			設計、建造、運營及維護工業固廢處置及 電聯供項目	
B Greentech Solid Waste Treatment (Zhangjiagang) Limited* (note (c))	PRC	RMB302,940,000	-	80%	Design, construction, operation and maintenance of hazardous waste land	
4大綠色環保固廢處置(張家港)有限公司* (附註(c))	中國	人民幣302,940,000元			project 設計、建造、運營及維護危廢填埋項目	
B Greentech Renewable Energy (Xiao County) Limited* (note (b))	PRC	RMB86,002,000	-	100%	Design, construction, operation and maintenance of industrial solid waste treatment and electricity and heat co-generation project	
6大綠色環保再生能源(蕭縣)有限公司* (附註(b))	中國	人民幣86,002,000元			設計、建造、運營及維護工業固廢處置及 電聯供項目	
B Greentech Renewable Energy (Yiyuan) Limited* (note (b))	PRC	RMB185,520,000	-	95%	Design, construction, operation and maintenance of integrated biomass an waste-to-energy project	
光大綠色環保再生能源(沂源)有限公司# (附註(b))	中國	人民幣185,520,000元			設計、建造、運營及維護生物質及垃圾發 一體化項目	
B Greentech Urban and Rural Renewable Energy (Dali) Limited* (note (a))	PRC	RMB95,384,000	-	100%	Design, construction, operation and maintenance of waste-to-energy projections	
长大綠色環保城鄉再生能源(大荔)有限公司* (附註(a))	中國	人民幣95,384,000元			設計、建造、運營及維護垃圾發電項目	
B Greentech Urban and Rural Renewable Energy (Fengxian) Limited* (note (a))	PRC	RMB182,310,000	_	100%	Design, construction, operation and maintenance of integrated biomass an waste-to-energy project	
光大綠色環保城鄉再生能源(豐縣)有限公司* (附註(a))	中國	人民幣182,310,000元			設計、建造、運營及維護生物質及垃圾發一體化項目	
B Greentech Urban and Rural Renewable Energy (Gutian) Limited* (note (a))	PRC	RMB80,250,000	-	100%	Design, construction, operation and maintenance of integrated biomass an waste-to-energy project	
允大綠色環保城鄉再生能源(古田)有限公司★ (附註(a))	中國	人民幣80,250,000元			設計、建造、運營及維護生物質及垃圾發一體化項目	

40. PARTICULARS OF PRINCIPAL SUBSIDIARIES 40. 主要附屬公司詳情(*續*) (Continued)

Name of company 公司名稱	Place of incorporation and business 註冊成立 及業務地點	Particulars of issued and paid-up capital a 已發行及繳足 股本詳情			Principal activities 主要業務
			Direct 直接	Indirect 間接	
EB Greentech Urban and Rural Renewable Energy (Lintao) Limited* (note (a))	PRC	RMB95,630,000	-	100%	Design, construction, operation and maintenance of integrated biomass and waste-to-energy project
光大綠色環保城鄉再生能源(臨洮)有限公司* (附註(a))	中國	人民幣95,630,000元			設計、建造、運營及維護生物質及垃圾發電 一體化項目
EB Urban and Rural Renewable Energy (Fengyang) Company Limited*^ (notes (a) and (b))	PRC	RMB183,340,000	_	100%	Design, construction, operation and maintenance of integrated biomass and waste-to-energy project
光大城鄉再生能源(鳳陽)有限公司* (附註(a)及(b))	中國	人民幣183,340,000元			設計、建造、運營及維護生物質及垃圾發電 一體化項目
EB Urban and Rural Renewable Energy (Guanyun) Company Limited*^ (notes (a) and (b))	PRC	RMB199,120,000	_	100%	Design, construction, operation and maintenance of integrated biomass and waste-to-energy project
(内域的 (b) 指的 (b) 光大城鄉再生能源(灌雲)有限公司* (附註(a)及(b))	中國	人民幣199,120,000元			設計、建造、運營及維護生物質及垃圾發電 一體化項目
EB Urban and Rural Renewable Energy (Huai'an) Limited* (notes (a) and (b))	PRC	RMB238,000,000	-	100%	Design, construction, operation and maintenance of integrated biomass and waste-to-energy project
光大城鄉再生能源(淮安)有限公司* (附註(a)及(b))	中國	人民幣238,000,000元			設計、建造、運營及維護生物質及垃圾發電 一體化項目
EB Urban and Rural Renewable Energy (Mianzhu) Limited*^ (notes (a) and (b))	PRC	RMB183,670,000	_	100%	Design, construction, operation and maintenance of integrated biomass and waste-to-energy project
光大城鄉再生能源(綿竹)有限公司* (附註(a)及(b))	中國	人民幣183,670,000元			設計、建造、運營及維護生物質及垃圾發電 一體化項目
EB Urban and Rural Biomass Energy (Nanjing) Limited*^	PRC	RMB97,560,000	-	100%	Design, construction, operation and maintenance of integrated biomass and
光大城鄉生物能源(南京)有限公司*	中國	人民幣97,560,000元			waste-to-energy project 設計、建造、運營及維護生物質及垃圾發電 一體化項目
EB Urban and Rural Renewable Energy (Xiao County) Limited*^ (notes (a) and (b))	PRC	RMB275,350,000	_	100%	Design, construction, operation and maintenance of integrated biomass and
光大城鄉再生能源(蕭縣)有限公司* (附註(a)及(b))	中國	人民幣275,350,000元			waste-to-energy project 設計、建造、運營及維護生物質及垃圾發電 一體化項目
EB Urban and Rural Renewable Energy (Zhecheng) Limited* (notes (a) and (b))	PRC	RMB154,665,000	_	100%	Design, construction, operation and maintenance of integrated biomass and waste-to-energy project
光大城鄉再生能源(柘城)有限公司* (附註(a)及(b))	中國	人民幣154,665,000元			waste-to-energy project 設計、建造、運營及維護生物質及垃圾發電 一體化項目
EB Urban and Rural Renewable Energy (Zhongjiang) Limited* (note (b))	PRC	RMB128,333,000	_	100%	Design, construction, operation and maintenance of integrated biomass and waste-to-energy project
光大城鄉再生能源(中江)有限公司*(附註(b))	中國	人民幣128,333,000元			設計、建造、運營及維護生物質及垃圾發電 一體化項目

40. PARTICULARS OF PRINCIPAL SUBSIDIARIES 40. 主要附屬公司詳情(*續*) (Continued)

Name of company 公司名稱	Place of incorporation and business 註冊成立 及業務地點	Particulars of issued and paid-up capital 已發行及缴足 股本詳情	Percentage attributable to t		Principal activities	
			本公司應佔權 Direct 直接	益百分比 Indirect 間接	主要業務	
EB Urban and Rural Renewable Energy (Zhongxiang) Limited* (notes (a) and (b))	PRC	RMB159,750,000	-	100%	Design, construction, operation and maintenance of integrated biomass an waste-to-energy project	
光大城鄉再生能源(鐘祥)有限公司* (附註(a)及(b))	中國	人民幣159,750,000元			設計、建造、運營及維護生物質及垃圾發育 一體化項目	
Everbright Biomass Energy (Chuzhou) Company Limited*^ (note (b))	PRC	RMB106,670,000	-	100%	Design, construction, operation and maintenance of biomass direct	
光大生物能源(滁州)有限公司*(附註(b))	中國	人民幣106,670,000元			combustion power generation project 設計、建造、運營及維護生物質直燃發電 項目	
Everbright Biomass Energy (Dingyuan) Limited*^ (note (b))	PRC	RMB106,670,000	_	100%	Design, construction, operation and maintenance of biomass direct combustion power generation project	
光大生物能源(定遠)有限公司*(附註(b))	中國	人民幣106,670,000元			設計、建造、運營及維護生物質直燃發電 項目	
Everbright Biomass Energy (Huaiyuan) Limited* (note (a))	PRC	HK\$273,149,000	-	100%	Design, construction, operation and maintenance of integrated biomass an	
光大生物能源(懷遠)有限公司*(附註(a))	中國	港幣273,149,000元			waste-to-energy project 設計、建造、運營及維護生物質及垃圾發 一體化項目	
Everbright Biomass Energy (Shayang) Limited* (note (b))	PRC	RMB127,337,000	_	100%	Design, construction, operation and maintenance of biomass direct combustion power generation project	
光大生物能源(沙洋)有限公司*(附註(b))	中國	人民幣127,337,000元			設計、建造、運營及維護生物質直燃發電 項目	
Everbright Biomass Energy (Weihai) Limited* (note (b))	PRC	RMB127,337,000	-	100%	Design, construction, operation and maintenance of biomass electricity and	
光大生物能源(威海)有限公司*(附註(b))	中國	人民幣127,337,000元			heat cogeneration project 設計、建造、運營及維護生物質熱電聯供 項目	
Everbright Environmental Energy (Dangshan) Limited*^ (note (a))	PRC	RMB83,340,000	-	100%	Design, construction, operation and maintenance of waste-to- energy proje	
光大環保能源(碭山)有限公司*(附註(a))	中國	人民幣83,340,000元			設計、建造、運營及維護垃圾發電項目	
Everbright Environmental Energy (Lingbi) Limited*^ (note (a)) 光大環保能源(靈璧)有限公司*(附註(a))	PRC 中國	RMB83,333,000 人民幣83,333,000元	-	100%	Design, construction, operation and maintenance of waste-to- energy proje 設計、建造、運營及維護垃圾發電項目	
				4000/		
Everbright Environmental Protection (Lianyungang) Solid Waste Treatment Company Limited** (note (c)) ** 中國學 (油季等) 国族學 美国公司#(州社会)	PRC 中國	HK\$128,640,000	_	100%	Design, construction, operation and maintenance of hazardous waste land project 如此, 海洋、海洋、海洋、海洋、海洋、海洋、海洋、海洋、海洋、海洋、海洋、海洋、海洋、海	
光大環保(連雲港)固廢處置有限公司*(附註(c))	中國	港幣128,640,000元			設計、建造、運營及維護危廢填埋項目	
Everbright Environmental Protection (Suqian) Solid Waste Treatment Limited* (note (d))	PRC	HK\$152,934,000	-	100%	Design, construction, operation and maintenance of hazardous waste land project	
光大環保(宿遷)固廢處置有限公司*(附註(d))	中國	港幣152,934,000元			設計、建造、運營及維護危廢填埋項目	

40. PARTICULARS OF PRINCIPAL SUBSIDIARIES 40. 主要附屬公司詳情(續) (Continued)

Name of company 公司名稱	Place of incorporation and business 註冊成立	Particulars of issued and paid-up capital 已發行及繳足	Percentage of equity attributable to the Company		Principal activities	
	及業務地點	股本詳情	本公司應佔權 Direct 直接	益百分比 Indirect 間接	主要業務	
Everbright Environmental Solid Waste Treatment (Xinyi) Limited* (note (c))	PRC	HK\$144,490,000	_	100%	Design, construction, operation and maintenance of hazardous waste incineration project	
光大環保固廢處置(新沂)有限公司*(附註(c))	中國	港幣144,490,000元			設計、建造、運營及維護危廢焚燒項目	
Everbright Greentech Energy (Shayang) Limited* (note (a)) 光大綠色環保能源(沙洋)有限公司*(附註(a))	PRC 中國	RMB79,567,000 人民幣79,567,000元	-	100%	Design, construction, operation and maintenance of waste-to-energy projec 設計、建造、運營及維護垃圾發電項目	
Everbright Solid Waste Landfill (Xinyi) Holdings Limited* (note (c))	PRC	RMB93,670,000	-	100%	Design, construction, operation and maintenance of hazardous waste land project	
光大綠色環保固體廢物填埋(新沂)有限公司* (附註(c))	中國	人民幣93,670,000元			設計、建造、運營及維護危廢填埋項目	
Everbright Photovoltaic Energy (Suqian) Limited*	PRC	RMB80,740,000	_	100%	Design, construction and operation of sol energy project	
光大光伏能源(宿遷)有限公司*	中國	人民幣80,740,000元			設計、建造及運營光伏發電項目	
Everbright Urban and Rural Renewable Energy (Sheqi) Limited* (notes (a) and (b))	PRC	RMB208,780,000	_	100%	Design, construction, operation and maintenance of integrated biomass an	
光大城鄉再生能源(社旗)有限公司* (附註(a)及(b))	中國	人民幣208,780,000元			waste-to-energy project 設計、建造、運營及維護生物質及垃圾發 一體化項目	
Everbright Urban and Rural Renewable Energy (Xiayi) Limited* (notes (a) and (b))	PRC	RMB186,670,000	-	100%	Design, construction, operation and maintenance of integrated biomass an	
光大城鄉再生能源(夏邑)有限公司* (附註(a)及(b))	中國	人民幣186,670,000元			waste-to-energy project 設計、建造、運營及維護生物質及垃圾發 一體化項目	
Everbright Wind Power (Ningwu) Company Limited*^	PRC	RMB258,360,000	-	100%	Design, construction, operation and maintenance of wind power project	
光大風電(寧武)有限公司*	中國	人民幣258,360,000元			設計、建造、運營及維護風電項目	
Everbright Solarpark Schönewalde Ldt. & Co.	Germany	€1,000	-	100%	Design, construction and operation of sol energy project	
	德國	1,000歐元			設計、建造及運營光伏發電項目	
Suntime Environmental Remediation CO., Ltds	PRC	RMB55,000,000	_	100%	Operation of environmental remediation project	
上田環境修復有限公司&	中國	人民幣55,000,000元			運營環境修復項目	

- Registered under the laws of the PRC as foreign investment enterprises
- Registered under the laws of the PRC as private companies with limited liability
- Registered under the laws of the PRC as Sino-foreign co-operation joint ventures
- For identification purpose only

- 根據中國法律註冊為外資企業
- 根據中國法律註冊為私營有限公司
- 根據中國法律註冊為中外合資企業

40. PARTICULARS OF PRINCIPAL SUBSIDIARIES (Continued)

Notes:

(a) These subsidiaries of the Group entered into service concession arrangements with the Grantors. Pursuant to the service concession arrangements, the Group was granted rights to construct, operate and maintain waste-to-energy projects and integrated biomass and waste-to-energy projects in the PRC for a period not less than 30 years. The Grantors guarantee the Group will receive minimum annual payments in connection with the arrangements. During the operating period, the Group will be responsible for maintaining the waste-to-energy projects and integrated biomass and waste-to-energy projects in good condition.

The service concession arrangements do not contain renewal options. Both the Grantors and the Group have the rights to terminate the agreements in the event of a material breach of the terms of the agreements.

Revenue relates to the construction services provided in constructing the waste-to-energy projects and integrated biomass and waste-to-energy projects is recognised as "Service concession assets", which are included in "Contract assets" in the consolidated statement of financial position.

(b) These subsidiaries of the Group entered into service concession arrangements with the Grantors. Pursuant to the service concession arrangements, the Group was granted rights to construct, operate and maintain biomass direct combustion power generation projects, biomass heat supply project, biomass electricity and heat cogeneration projects and integrated biomass and waste-to-energy projects in the PRC for a period not less than 30 years. The service fees are based on the extent of services rendered and are subject to the approvals from the relevant local government authorities. During the operating period, the Group will be responsible for maintaining the biomass direct combustion power generation projects, biomass heat supply projects, biomass electricity and heat cogeneration projects and integrated biomass and waste-to-energy projects in good condition.

The service concession arrangements do not contain renewal options. Both the Grantors and the Group have the rights to terminate the agreements in the event of a material breach of the terms of the agreements.

Operating rights of the biomass direct combustion power generation projects, biomass heat supply projects, biomass electricity and heat cogeneration projects and integrated biomass and waste-to-energy projects are recognised as "Intangible assets" in the consolidated statement of financial position.

40. 主要附屬公司詳情(續)

附註:

(a) 本集團該等附屬公司與授予人訂立服務特 許經營權安排。根據服務特許經營權安 排,本集團獲授權於中國建造、運營及維 護垃圾發電項目及生物質及垃圾發電一體 化項目,為期不少於三十年。授予人保 證,本集團將每年可就有關安排收取最低 付款。於運營期內,本集團將負責維持垃 圾發電項目及生物質及垃圾發電一體化項 目處於良好狀況。

服務特許經營權安排並無包含續新選擇權。授予人及本集團均有權於協議條款遭重大違反之情況下終止協議。

與建設垃圾發電項目及生物質及垃圾發電一體化項目提供的建造服務有關的收益確認為「服務特許經營權資產」,其在綜合財務狀況表中計入「合約資產」。

(b) 本集團該等附屬公司與授予人訂立服務特 許經營權安排。根據服務特許經營權安 排,本集團獲授權於中國建造、運營及維 護生物質直燃發電項目、生物質供熱項 目、生物質熱電聯供項目及生物質及垃圾 發電一體化項目,為期不少於三十年關 務費按已提供之服務而定,並須待有關當 地政府機關批准後方可作實。於運營期 內,本集團將負責維持生物質直燃發電項 目、生物質供熱項目、生物質熱電聯供項 目及生物質处垃圾發電一體化項目處於良 好狀況。

服務特許經營權安排並無包含續新選擇權。授予人及本集團均有權於協議條款遭重大違反之情況下終止協議。

生物質直燃發電項目、生物質供熱項目、 生物質熱電聯供項目及生物質及垃圾發電 一體化項目之運營權在綜合財務狀況表中 確認為「無形資產」。

40. PARTICULARS OF PRINCIPAL SUBSIDIARIES (Continued)

Notes: (Continued)

(c) These subsidiaries of the Group entered into service concession arrangements with the Grantors. Pursuant to the service concession arrangements, the Group was granted rights to construct, operate and maintain hazardous waste landfill projects and hazardous waste incineration projects in the PRC for a period of 20 to 30 years. The Group has the obligation to maintain the hazardous waste landfill projects and hazardous waste incineration projects in good condition. The service fees are based on the extent of services rendered and are subject to the approvals from the relevant local government authorities. Upon expiry of the concession periods, the hazardous waste landfill projects and hazardous waste incineration projects and related facilities will be transferred to the local government authorities.

The service concession arrangements do not contain renewal options. Both the Grantors and the Group have the rights to terminate the agreements in the event of a material breach of the terms of the agreements.

Operating rights of the hazardous waste landfill projects and hazardous waste incineration projects are recognised as "Intangible assets" in the consolidated statement of financial position.

d) These subsidiaries of the Group entered into service concession arrangements with the Grantors. Pursuant to the service concession arrangements, the Group was granted rights to construct, operate and maintain hazardous waste landfill projects in the PRC for a period of 25 to 30 years. The Group has the obligation to maintain the hazardous waste landfill projects in good condition. The Grantors guarantee the Group will receive minimum annual payments in connection with the arrangements. Upon expiry of the concession periods, the hazardous waste landfill projects and related facilities will be transferred to the local government authorities.

The service concession arrangements do not contain renewal options. Both the Grantors and the Group have the rights to terminate the agreements in the event of a material breach of the terms of the agreements.

Revenue relates to the construction services provided in constructing the hazardous waste landfill projects is recognised as "Service concession assets", which are included in "Contract assets" in the consolidated statement of financial position.

40. 主要附屬公司詳情(續)

附註:(續)

(c) 本集團該等附屬公司與授予人訂立服務特 許經營權安排。根據服務特許經營權安 排,本集團獲授權於中國建造、運營及維 護危廢填埋項目及危廢焚燒項目,為期 二十至三十年。本集團有責任維持危廢填 埋項目及危廢焚燒項目處於良好狀況。服 務費按已提供之服務而定,並須待有關當 地政府機關批准後方可作實。待特許經營 期屆滿後,危廢填埋項目及危廢焚燒項目 及相關設施將撥歸當地政府機關所有。

服務特許經營權安排並無包含續新選擇權。授予人及本集團均有權於協議條款遭重大違反之情況下終止協議。

危廢填埋項目及危廢焚燒項目之運營權在 綜合財務狀況表中確認為「無形資產」。

(d) 本集團該等附屬公司與授予人訂立服務特 許經營權安排。根據服務特許經營權安 排,本集團獲授權於中國建造、運營及維 護危廢填埋項目,為期二十五至三十年。 本集團有責任維持危廢填埋項目處於良好 狀況。授予人保證,本集團將每年可就有 關安排收取最低付款。待特許經營期屆滿 後,危廢填埋項目及相關設施將撥歸當地 政府機關所有。

服務特許經營權安排並無包含續新選擇權。授予人及本集團均有權於協議條款遭重大違反之情況下終止協議。

與建造危廢填埋項目提供的建造服務有關 的收益確認為「服務特許經營權資產」,其 在綜合財務狀況表中計入「合約資產」。

40. PARTICULARS OF PRINCIPAL SUBSIDIARIES (Continued)

The above table lists the subsidiaries of the Company which, in the opinion of the directors, principally affected the results for the year or formed a substantial portion of the net assets of the Group. To give details of other subsidiaries would, in the opinion of the directors, result in particulars of excessive length.

41. APPROVAL OF THE FINANCIAL STATEMENTS

The financial statements were approved and authorised for issue by the board of directors on 8 March 2022.

40. 主要附屬公司詳情(續)

董事認為,上表所列的本公司附屬公司乃 主要影響年度業績或構成本集團資產淨值 的重大部分的附屬公司。董事認為提供其 他附屬公司的詳情會導致篇幅過於冗長。

41. 批准財務報表

董事會已於二零二二年三月八日批准並授 權刊發財務報表。

Financial Summary 財務概要

		As at 31 December 於十二月三十一日					
		2021	2020	2019	2018	2017	
		二零二一年	二零二零年	二零一九年	二零一八年	二零一七年	
		HK\$'000 港幣千元	HK\$'000 港幣千元	HK\$'000 港幣千元	HK\$'000 港幣千元	HK\$'000 港幣千元	
Assets and liabilities	資產及負債						
Property, plant and equipment	物業、廠房及設備,						
and interests in leasehold land	以及持作自用之						
held for own use	租賃土地權益	5,367,020	3,848,120	2,630,584	2,502,054	2,282,648	
Right-of-use assets	使用權資產	700,217	648,609	416,646	_	_	
Goodwill	商譽	162,638	157,609	149,079	_	_	
Intangible assets	無形資產	14,365,263	13,311,103	10,781,335	7,486,422	5,131,608	
Interest in associates	聯營公司權益	254,413	165,415	76,621	56,216	_	
Interest in joint ventures	合營企業權益	24,761	44,632	61,177	57,446	51,841	
Contract assets	合約資產	6,900,257	6,310,283	3,962,637	2,852,061	1,766,507	
Other receivables, deposits and	其他應收款項、按金及						
prepayments	預付款項	781,099	816,945	602,982	425,957	370,729	
Deferred tax assets	遞延税項資產	82,450	64,467	29,396	34,797	34,942	
Net current assets	流動資產淨額	3,246,504	3,561,948	2,471,322	1,832,332	2,576,616	
Non-current liabilities	非流動負債	17,739,255	16,062,290	10,594,427	5,816,211	3,448,845	
Net assets	資產淨額	14,145,367	12,866,841	10,587,352	9,431,074	8,766,046	
Share capital	股本	1,608,029	1,608,029	1,608,029	1,608,029	1,608,029	
Reserves	儲備	12,153,166	10,916,253	8,738,190	7,730,823	7,140,023	
Total equity attributable to equity	本公司權益股東應佔						
shareholders of the Company	本	13,761,195	12,524,282	10,346,219	9,338,852	8,748,052	
Non-controlling interests	非控股權益	384,172	342,559	241,133	92,222	17,994	
Non controlling interests	クト J エ バメ 7佳 皿	304,172	042,009	241,100	32,222	17,594	
	14 V (4 AT					0.76	
Total equity	權益總額	14,145,367	12,866,841	10,587,352	9,431,074	8,766,046	

Financial Summary 財務概要

		For the year ended 31 December 截至十二月三十一日止年度					
		2021 二零二一年 HK\$'000 港幣千元	2020 二零二零年 HK\$'000 港幣千元	2019 二零一九年 HK\$'000 港幣千元	2018 二零一八年 HK\$'000 港幣千元	2017 二零一七年 HK\$'000 港幣千元	
Results	業績						
Revenue	收益	8,446,999	9,835,376	9,279,555	7,001,820	4,581,352	
Profit from operations Finance costs Share of profit/(loss)	經營盈利 財務費用 所佔合營企業	2,114,772 (741,858)	2,489,215 (543,564)	2,476,468 (376,891)	1,870,961 (202,384)	1,314,044 (125,565)	
of joint ventures	盈利/(虧損)	(24,312)	(19,464)	9,890	(158)	(891)	
Profit before taxation Income tax	除税前盈利 所得税	1,348,602 (228,571)	1,926,187 (412,879)	2,109,467 (462,362)	1,668,419 (337,068)	1,187,588 (230,289)	
Profit for the year	年內盈利	1,120,031	1,513,308	1,647,105	1,331,351	957,299	
Attributable to: Equity shareholders of the Company	應佔部分: 本公司權益股東	1,110,385	1,502,532	1,621,477	1,324,871	953,823	
Non-controlling interests	非控股權益	9,646	10,776	25,628	6,480	3,476	
Profit for the year	年內盈利	1,120,031	1,513,308	1,647,105	1,331,351	957,299	
Basic and diluted earnings per share (HK cents)	每股基本及攤薄盈利 (港仙)	53.74	72.72	78.48	64.12	51.70	



中國光大綠色環保有限公司 CHINA EVERBRIGHT GREENTECH LIMITED

www.ebgreentech.com



