

China Mengniu Dairy Company Limited 中國蒙牛乳業有限公司\*

(Incorporated in the Cayman Islands with limited liability) (於開曼群島註冊成立之有限公司)

Stock Code 股份代號: 2319



只爲點滴幸福

ANNUAL REPORT 2016報



# **CORPORATE PROFILE** 公司簡介

China Mengniu Dairy Company Limited (the "Company"; stock code: 2319) and its subsidiaries (the "Group" or "Mengniu") manufacture and distribute quality dairy products in China. It is one of the leading dairy product manufacturers in China, with *MENGNIU* as its core brand. Mengniu's diversified products include liquid milk products (such as UHT milk, milk beverages and yogurt), ice cream, milk formula and other products (such as cheese). As of December 2016, the Group's annual production capacity reached 9.21 million tons. In March 2014, Mengniu became a Hang Seng Index constituent, making it the first blue chip Chinese dairy product manufacturer.

中國蒙牛乳業有限公司(「本公司」;股份代號:2319)及其子公司(統稱「本集團」或「蒙牛」)於中國生產及銷售優質乳製品。憑藉其主要品牌*蒙牛*,蒙牛已成為中國領先的乳製品生產商之一,提供多元化的產品,包括液態奶(如UHT奶、乳飲料及酸奶)、冰淇淋、奶粉及其他產品(如奶酪)。截至二零一六年十二月,本集團乳製品的全年生產能力達921萬噸。二零一四年三月,蒙牛獲納入恒生指數成份股,成為首家中國乳製品企業藍籌股。







# CONTENTS 目錄

| Highlights                                     | 摘要       |     |
|--|----------|-----|
| Plant Map                                      | 生產基地位置圖  | 4   |
| Major Awards and Achievements                  | 主要獎項及殊榮  | Ę   |
| CEO's Statement                                | 總裁致辭     | 8   |
| Management Discussion and Analysis             | 管理層討論及分析 | 14  |
| Directors and Senior Management                | 董事及高級管理層 | 54  |
| Corporate Governance Report                    | 企業管治報告   | 64  |
| Report of the Directors                        | 董事會報告    | 84  |
| Corporate Information                          | 公司資料     | 101 |
| Independent Auditor's Report                   | 獨立核數師報告  | 103 |
| Consolidated Statement of Profit or Loss       | 綜合損益表    | 11′ |
| Consolidated Statement of Comprehensive Income | 綜合全面收益表  | 113 |
| Consolidated Statement of Financial Position   | 綜合財務狀況表  | 114 |
| Consolidated Statement of Changes in Equity    | 綜合權益變動表  | 113 |
| Consolidated Statement of Cash Flows           | 綜合現金流量表  | 119 |
| Notes to Financial Statements                  | 財務報表附註   | 122 |
| Financial Summary                              | 財務概要     | 29  |



# **HIGHLIGHTS**

# 摘要

| For the Year Ended 31 December                      | 截至十二月三十一日止年度    | 2016<br>二零一六年<br>RMB Million<br>人民幣百萬元 | 2015<br>二零一五年<br>RMB Million<br>人民幣百萬元 |
|---|-----------------|--|--|
| Revenue   | 收入              | 53,779                                 | 49,027                                 |
| Gross Profit  | 毛利              | 17,635                                 | 15,375                                 |
| Profit/(Loss) Attributable to Owners of the Company | 本公司擁有人應佔利潤/(虧損) | (751)                                  | 2,367                                  |
| Net cash flows from operating activities            | 經營業務產生的凈現金流量    | 4,513                                  | 1,909                                  |
| Earnings/(Loss) per Share (RMB)                     | 每股盈利/(虧損)(人民幣元) |  |  |
| - Basic   | 一基本             | (0.193)                                | 0.609                                  |
| - Diluted   | <b>- 攤薄</b>     | (0.193)                                | 0.607                                  |

- Mengniu focuses on product quality and innovation, and is in the vanguard of the premium product consumption trend. During the year, Mengniu's liquid milk and chilled dairy products continued to lead the market with the largest market share.
- 蒙牛著力產品品質創新,引領消費升級。年內,蒙牛液態奶及低溫乳品持續領先市場, 市場份額保持第一。
- Continued with integration of the milk formula business, drawing on the resources support of Danone Group and the research and development expertise of Dumex Baby Food Co., Ltd. ("Dumex China") to improve its product development capabilities and augment the positioning of its product portfolio.
- 持續整合奶粉業務,憑藉Danone集團的資源支持及多美滋嬰幼兒食品有限公司(「多美滋中國」)的研發專業能力提高產品開發能力,並豐富產品組合定位。
- Implemented new reforms for its business divisions in order to develop the independent room temperature, chilled, milk formula and ice cream product business segments. This has facilitated resource coordination and risk control, and thereby enabled the Group to achieve a balanced development.
- 實施新事業部變革,打造常溫、低溫、奶粉、冰淇淋產品等獨立業務板塊,加強資源協同與風險管控,實現均衡發展。
- Entered into cooperative relations with international brands such as Shanghai Disney and NBA China to enhance the value of the Mengniu brand.
- 積極打造國際品牌合作矩陣,例如與上海迪士尼、NBA中國合作,提升蒙牛品牌價值。
- Visionary deployment of upstream and downstream resources by increasing Mengniu's shareholding in China Modern Dairy Holdings Ltd. ("Modern Dairy"; stock code: 1117) in 2017, which is expected to help the Group to build smoother cooperative ties between upstream and downstream and ensure the supply of quality raw milk.
- 蒙牛預先部署上下游資源,於二零一七年 增持中國現代牧業控股有限公司(「現代牧 業」:股份代號:1117),建立更順暢的上下 游合作關係,確保優質原奶供應。



Highlights 摘要

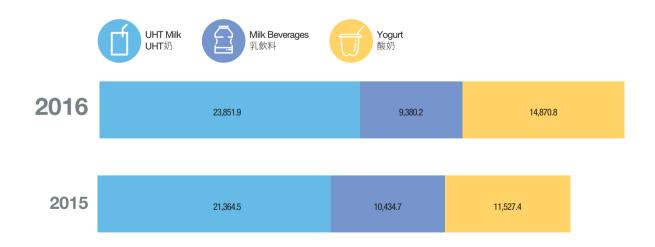
# REVENUE BY PRODUCT MIX (FOR THE YEAR ENDED 31 DECEMBER) 按產品劃分之收入(截至十二月三十一日止年度)

RMB Million 人民幣百萬元



Revenue by Product Mix in Liquid Milk Segment (For the year ended 31 December) 按液態奶產品劃分之收入(截至十二月三十一日止年度)

RMB Million 人民幣百萬元













Guangdong (Yashili) Plant 廣東(雅士利)生產基地



Baoji Plant 寶雞生產基地

Shanxi Plant 山西生產基地

Ad Wuhan Plant 武漢牛產基地

Qingyuan Plant 清遠生產基地

Zhengzhou (Plant-Based Food Business) Plant 鄭州植物基食品生產基地





雅士利新西蘭工廠已於2015年11月正式投產 The New Zealand factory of Yashili commenced formal production in November 2015

# MAJOR AWARDS AND ACHIEVEMENTS

# 主要獎項及殊榮

# THE GROUP

Awarded the "Special Award for Contributions to China's Space Program" presented by the China Space Foundation

Ranked as one of the "Top 100 Chinese Light Industry Enterprises" by the China National Light Industry Council

Honored "The Best Corporate Governance Awards 2016 - Gold Award" by Asset Magazine

Awarded the "Community Enterprises of China 2016" at the 2016 China Annual Conference on Philanthropy

Ranked the first in the Chinese dairy enterprise corporate social responsibility fulfillment level index in the "Blue Book of Corporate Social Responsibility for 2016" issued by the Chinese Academy of Social Sciences

Awarded the "Case Prize of the Belt & Road Initiative in 2016" in the third Media Cooperation Forum on Belt and Road organized by the People's Daily

## **MENGNIU BRAND**

Top 20 in the BrandZ<sup>™</sup>2016 list of the most valuable Chinese brands

Liquid milk and yogurt brands ranked first on the "2016 Sixth China Brand Power Index (C-BPI)" list published by the Ministry of Industry and Information Technology of the PRC

# **MENGNIU PRODUCTS**

At the 10th Global Dairy Congress, Hi Milk garnered the "Best Dairy Product" and "Best Packaging of Dairy Products" awards under the World Dairy Innovation Awards

Hi Milk garnered the "Design Award 2016" at "IF Product Design Award"

Just Yoghurt won the "Best Video Content Marketing Case - Silver Award" at the "China Content Marketing Awards Ceremony Gold Award"

Milk Deluxe won the "Best Integrated Social Marketing Case - Gold Award" at the "China Content Marketing Awards Ceremony Gold Award"

Yashiliy and Ruipuen were both awarded "Gold Prize - Quality" from the China Dairy Industry Association in 2016

Xinyangdao won the "FMCG category - Sliver Award" and "E-commerce and O2O - Sliver Award" at the 8th Jinding International Award of Creative Communications

Prime Ranch Pure Milk won the "Interactive Creative Awards - Gold Award" at the 2016 China Advertising Great Wall Awards

Xinyangdao won the "Annual Marketing Communication Case Award" at the 2016 China Advertising Great Wall Awards

# 本集團

獲中國航天基金會授予「中國航天事業特別貢

獲中國輕工業聯合會頒發「中國輕工業百強企業 |

獲《財資》雜誌「2016年最佳公司治理獎」之「最佳 公司治理獎-金獎|

獲中國公益年會授予「2016年度中國公益企業」

在中國社會科學院發佈《企業社會責任藍皮書 2016》的中國乳品企業社會責任發展指數中排名 第一

榮獲《人民日報》第三屆「一帶一路」媒體合作論壇 頒發[2016-帶-路案例大獎]

# 蒙牛品牌

BrandZ™2016最具價值中國品牌20強

液態奶及酸奶位列中國工業和信息化部[2016年第 六屆中國品牌力指數(C-BPI)排行榜」冠軍

# 蒙牛產品

嗨Milk在第十屆全球乳製品代表大會上奪得世界乳 業創新大獎中「最佳乳品」及「最佳乳品包裝」獎項

嗨 Milk 獲「IF產品設計獎」頒發「Design Award 2016]大獎

*純甄*榮獲「中國內容營銷盛典金成獎」頒發「最佳影 視內容營銷案例獎銀獎|

特侖蘇榮獲[中國內容營銷盛典金成獎]的[最佳社 會化整合營銷案例獎金獎|

雅士利、瑞哺恩雙雙獲得中國乳製品工業協會頒 發的2016年度「質量金獎」

*新養道*獲得「第八屆金鼎創意傳播國際大獎」頒發 「快消品項銀獎」及「電子商務與O2O項銀獎」

精選牧場獲得[2016年度中國廣告長城獎]的[互 動創意金獎|

新養道獲得[2016年度中國廣告長城獎廣告獎]的 「年度行銷傳播案例獎」







# 000

# **CEO'S STATEMENT**

總裁致辭

# FOCUSING ON DEVELOPMENT AND GATHERING STRENGTHS MARCHING FORWARD TO BECOME A HUNDRED-BILLION YUAN REVENUE INTERNATIONAL DAIRY ENTERPRISE

聚焦聚勢 凝心凝力 邁向千億級國際乳企



In 2016, Mengniu actively implemented innovative reforms starting with the finest details. The Group kept up efforts to improve on aspects including milk sources development, product quality, branding strategies, sales channels and digitalized management, allowing it to focus on its business with gathered strengths and raise brand value. On top of strengthening product differentiation in terms of brands and categories and a more solid milk sources foundation, Mengniu rolled out a new business division system that is more systematic, effective, and efficient, made up of independent business segments namely room temperature, chilled, milk formula and ice cream products. Mengniu is committed to becoming China's most dynamic brand and a hundred-billion yuan revenue international dairy enterprise.

During the year, Mengniu joined hands with strategic partners and lived up to international standards for integration, optimization and innovation upgrades. The joint-equity company of Mengniu and Danone Group is dedicated to ensuring product quality and also innovation, diligently adhering to uniform international food safety and quality standards. It was able to upgrade production capacity and at the same time improved cost control efficiency, thus enabled it to maintain leadership in the domestic chilled dairy products market. With Arla Foods' century-long experience of advanced ranch management, Mengniu has leveraged to optimize milk sources quality, thereby consolidate its core competitiveness.

二零一六年,蒙牛從點滴做起,積極創新變革。 蒙牛在奶源建設、產品品質、品牌策略、銷售等 道及信息化管理等方面持續發力,凝聚優勢 注業務及提升品牌價值。在聚焦品牌、品類差 化及夯實質量基礎的同時,我們構建更系統、 快速、高效的全新事業部運營平台打造常溫、供 溫、奶粉、冰淇淋產品等獨立業務板塊,致可 為最具中國活力的品牌,蓄勢打造千億級國際乳 企。

年內,蒙牛攜手戰略夥伴,對標國際標準整合優化及創新升級。蒙牛與Danone集團的合資公司致力於產品品質與創新,恪守全球統一食品安全與質量標準,提高產能的同時增加成本管控效益,持續領先全國低溫乳品市場。蒙牛藉助Arla Foods百年先進牧場管理經驗,提高奶源品質,夯實核心競爭力。年內,蒙牛旗下雅士利完成向Danone集團收購從事嬰幼兒配方奶粉的多美滋中國,奶粉業務實力得到進一步增強,可把握行業發展先









During the year, Yashili under Mengniu completed the acquisition of Dumex China, which operates infant milk formula products business, from Danone Group, and that has strengthened Mengniu's milk formula business for taking initiative to seize opportunities in the sector. Moreover, the Group was able to better integrate upstream and downstream resources on its industrial chain by increasing its stake in Modern Dairy in early 2017. The move will assure the Group of supply of quality milk sources as well as build a more harmonious ecosystem. At the same time, Mengniu and Arla Foods strengthened strategic cooperation by setting up a joint venture dedicated to cheese business to tap the high-potential cheese market.

Quality is a corporate value of Mengniu. "Perfect products" is the new milestone in quality management development that Mengniu is pushing forward as it embraces the strategic mission of giving the perfect experience to consumers by providing them with safer, healthier and more nutritious products. Through achieving constant synergistic operation of the Laboratory Information Management System ("LIMS") and SAP system, Mengniu has applied end-to-end quality management and built a food safety security matrix to offer intelligent and systematic quality assurance throughout the entire industrial chain.

機。蒙牛進一步整合產業鏈上下游資源,於二零一七年初增持現代牧業股份,確保高品質奶源供應,打造更融洽的生態體系。同時,蒙牛攜手Arla Foods在奶酪業務上加強戰略合作成立合資企業,以發力高潛力的奶酪市場。

蒙牛以質量作為企業的價值觀,以「完美產品」作為產品品質管理上的全新里程碑,致力為消費者提供更安全、更富營養、更健康的產品,實現消費者完美體驗。蒙牛持續通過LIMS(Laboratory Information Management System)系統和SAP系統高效協同工作,以端到端的全產業鏈質量管理及構建矩陣式食品安全防護網,為全產業鏈提供智慧化、系統化的品質保障。



## CEO's Statement 總裁致辭

Answering the country rally for support to "Internet+" innovation, we actively integrate online and offline resources to upgrade every aspect of our brand value. Via digital revolution, Mengniu has established a three-dimensional sales channel to promote closer interaction between customers and the brand, and more quickly and widely deliver the brand concept of "A Little Happiness Matters". Mengniu goes in-depth to gain understanding in consumers' preferences, to grasp market need more precisely, to upgrade brand structure and optimize product innovation. These efforts were honored by a number of awards reflecting consumers' recognition and support. Mengniu continues to push forward with "internationalization" at the core of its strategic layout and uphold its "A Little Happiness Matters" brand concept, targeting to enhance its brand value all-round. In addition, Mengniu was awarded the "Special Award for Contributions to China's Space Program" by China Space Foundation, which is a clear recognition of Mengniu's fit-for-aerospace strengths and quality.

Mengniu continues to put consumers first and, through innovative marketing and taking advantage of its access to top-grade resources worldwide, has created for itself a more forward-looking and younger brand image. Mengniu selects to work with highquality partners and platforms. As the strategic partner of NBA in China for a decade, Mengniu launched unique milk products in China with NBA elements incorporated in the package design, themed "Friends for 10 years. A little happiness matters". During the year, Mengniu became the official dairy product provider of Shanghai Disney Resort and mounted marketing activities taking advantage of the Rio Olympics to penetrate the markets. In addition, Mengniu has reached strategic agreement with Universal Beijing Resort in 2017, where it will become the exclusive official partner in providing dairy products and ice cream at the resort, hence becoming able to offer extensive product experience to visitors of the resort from all over the world. The two parties will also explore other possible cooperative endeavors.

Mengniu pushed forward with pragmatism the reform direction that emphasizes "vertical flattening, horizontal integration, function optimization and enhancement of sales regions", which enabled it to strengthen its Route to Market ("RTM") project and create an operation mode centered around distributors and developed together by distributors, sales companies and the Central Business Units ("CBU").

Mengniu has embedded the philosophy of sustainable development into its corporate culture, and carries out the mission of "Focus on nutrition and health, deliver a drop of happiness for every moment and every day to more people", with the support of its project implementation strategy that emphasizes "Leading standards, pragmatism, charity that touches hearts, top-level communication and pioneering leadership". Mengniu together with CSR partners from different communities, including celebrities, its own employees and the public to promote charity on all fronts, and to give the society endless care. Mengniu takes upon itself the responsibility of enhancing public confidence in Chinese milk products and maintaining the long-term healthy development of the dairy industry in China. Mengniu has fulfilled its corporate social responsibility via such initiatives as "University of Ranchers", "Star Ranchers" and "Gold Key Project" and its efforts have won wide recognition in the community. It was awarded the "Community Enterprises of China 2016" at China Annual Conference on Philanthropy 2016, the only dairy enterprise to receive the honor.

響應國家[互聯網+]創新號召,我們積極整合線上 線下資源,全方位提升品牌價值。透過數字化革 新,蒙牛打造立體式營銷渠道,促使消費者與品 牌之間更緊密的互動,並更快更廣地傳遞「只為點 滴幸福」的品牌理念。蒙牛深入洞察消費者偏好, 更精確地把握市場需求,升級品牌結構,優化產 品創新,獲得多個權威獎項,贏取了廣大消費者 的認可和喜愛。蒙牛持續深化「國際化」戰略佈 局,秉承「只為點滴幸福」的品牌理念,全方位提 升品牌價值。此外,蒙牛的航天品質實力獲得高 度肯定,獲中國航天基金會授予「中國航天事業特 別貢獻獎|。

蒙牛持續以消費者為中心,通過營銷模式的創 新,借勢國內外頂級資源優勢,打造更具前瞻性 的年輕品牌形象。蒙牛優選合作夥伴及平台,作 為NBA十年的中國戰略合作,以「十年友你,只為 點滴幸福」為主題,推出包裝設計中含有NBA元素 的蒙牛品牌的定制牛奶。年內,蒙牛成為上海迪 士尼度假區的官方乳品供應商,借勢里約奧運會 開展奧運營銷活動全面滲透市場,擴大品牌影響 力。此外,蒙牛於二零一七年與北京環球度假區 達成戰略協議,將成為在度假區提供乳製品和冰 淇淋的獨家官方合作夥伴,從而能夠為來自世界 各地的游客提供廣泛的產品體驗,並將探索其他 合作的可能性。

蒙牛務實推進「縱向扁平、橫向整合、完善職能、 做實大區」的變革方向,強化通路精耕(Route to Market, 簡稱「RTM」)項目,全力打造以經銷商為 主體,經銷商、銷售公司、核心業務單元(Central Business Unit,簡稱「CBU」)共同發展的運營模 式。

蒙牛將可持續發展理念融入企業文化,以「領先的 標準、務實的項目、感人的公益、頂層的溝通、 開創的引領 | 的項目實施策略,將蒙牛「專注營養 健康,每一天每一刻為更多人帶來點滴幸福」的理 念貫徹執行。蒙牛連同社會各界公益夥伴,包括 知名人士、本集團員工、社會大眾全方位推動公 益,為社會傾注源源不斷的關懷。蒙牛以提升公 眾對中國牛奶產品信心及維持中國乳業長遠健康 發展為己任,通過「牧場主大學」、「星牛人項目」 及「金鑰匙項目」踐行社會責任。我們在企業社會 責任的努力獲得社會各界認同,2016中國公益年 會榮獲「2016年度中國公益企業」大獎,成為唯一 獲此殊榮的乳品企業。



# CEO's Statement 總裁致辭

To effectively support the Group's 2020 Strategy, we reorganized the business setup at the end of 2016. The new setup comprises independent professional business segments dedicated to room temperature products, chilled products, milk formula and ice cream products, and more resources and support have been provided to each business segment, with the aim of facilitating overall and balanced development of the Group's various product categories.

為有效支撐本集團2020戰略,我們於二零一六 年底實施了新事業部制組織變革,打造常溫、低 温、奶粉及冰淇淋產品等獨立業務板塊,並為各 板塊業務發展提供更多資源和支持,促進本集團 旗下各品類全面均衡發展。

Looking ahead, Mengniu will continue to work closely with its three major shareholders and partners as well as take advantage of its access to first-class resources worldwide to create a global innovation platform, and in doing so align with international standards and raise the quality of Chinese dairy products to new levels. Mengniu will focus on various product segments, using its edges in branding and product differentiation, forming a consumer and market-oriented organizational model backed its professional business platform, and focusing on developing the chilled product division to create a new growth point. At the same time, Mengniu will draw on its foresights in deploying upstream and downstream resources to enhance quality of milk sources. Mengniu will also join hands with other partners in the dairy ecosystem to strive for constant innovation, to integrate resources, and build its brand, and core competitiveness. It will also keep strengthening its sales channels and marketing system, relying on its SAP and LIMS systems, to reinforce its digitalized management capabilities and carry out digitalized marketing to lay a strong foundation for the Group to achieve its long-term strategic goals.

展望未來,蒙牛將持續與三大股東及國際領先的 合作夥伴保持緊密互動,藉助全球頂級資源優勢 打造全球創新平台,實現與國際標準接軌,刷新 中國乳品品質高度。蒙牛將聚焦品類、品牌和差 異化優勢,以專業化運營的新事業部平台形成以 消費者及市場為導向的組織模式,重點打造低溫 事業部,創造新增長點。同時,蒙牛將前瞻性地 佈局產業上下游資源,提升奶源品質強化奶源。 蒙牛並將攜手乳業生態圈夥伴不斷創新,整合資 源及聚焦品牌建設,打造企業的核心競爭力。同 時進一步強化渠道和營銷體系,依託SAP及LIMS 系統,強化數字化管理能力,實踐數字化營銷, 為實現本集團的長期戰略目標打下扎實基礎。

With the milk formula registration system taking effect, the twochild policy in full rollout, per capita income of the Chinese people rising and urbanization continuing in China, demand for dairy products in the country will gradually be unleashed. For Mengniu, "going international" is the new normal and innovation is its core competitive strength. It will fortify resources integration, develop new product offerings, and promote delicacy management and cultivate channels with intensive effort. It aims to continue to lead consumption upgrade with the craftsman spirit of constantly striving for excellence.

隨著配方奶粉註冊制實施、全面開放二胎政策、 消費者人均收入增加和城鎮化持續推進,國內乳 品類市場需求正逐步釋放潛能。蒙牛以「國際化」 作為新常態,以創新作為核心競爭力,深化資源 整合,創新產品品類,推進精細化管理和渠道精 耕,以精益求精的工匠精神,繼續引領消費升級。

Adhering to the vision of "becoming a century-old consumeroriented and innovative-led food company offering nutrition and health", upholding the corporate culture of "Integrity, Innovation, Passion, Openness", and emphasizing the theme of "focusing development and gathering strengths", Mengniu will continue to integrate and enhance its resources, and gather the strength of its staff, customers and consumers. Adhering to its 2020 Strategy, Mengniu will speed up its strides toward becoming China's most dynamic and a hundred-billion yuan revenue international enterprise, enabling "Mengniu" emerge as a world class dairy brand.

我們將繼續圍繞「以消費者為中心,成為創新引領 的百年營養健康食品公司」的企業願景及秉承「誠 信、創新、激情、開放」的企業文化,從「聚焦、 聚勢、凝心、凝力」整合優化資源及凝聚員工、客 戶與消費者的力量,以求真務實地打造最具中國活力的千億級國際乳企,加速邁向「2020戰略」, 將蒙牛發展成為世界級乳業品牌。

Jeffrey, Minfang LU Chief Executive Officer

Hong Kong, 29 March 2017

盧敏放

總裁

香港,二零一七年三月二十九日









# **MANAGEMENT DISCUSSION AND ANALYSIS**

# 管理層討論及分析

# **INDUSTRY REVIEW**

In 2016, the market continued to be laden with challenges with the Chinese economy facing downward pressure. The dairy industry in China, however, revived with dairy products output up and price relatively stable. At the same time, dairy consumption moved obviously toward the high-end, as reflected in the gradually increasing consumption volume of high added-value products such as high-end UHT milk and yogurt. With improvement in the consumption level, brand awareness and health consciousness of the Chinese people, as well as dairy enterprises keep enhancing their products structure and business strategy, the impending consumption upgrade will drive the industry to further development. High-end products, especially high-end UHT milk and chilled products, will continue to boast relatively more rapid growth and make up a major share of the liquid milk product category. Furthermore, new dairy products such as cheese are likely to become new star products of the industry.

International raw milk price went through cyclical adjustments in 2016, and milk price in the domestic market also tuned as a result of improvement in the demand and supply structure. Competition among domestic dairy enterprises remained fierce; however, with the cost structure changing, it is likely that competitive landscape will ease in the future for the industry. On the other hand, the domestic dairy industry, especially the infant milk formula sector, has been facing challenges on various aspects, such as the sales system, from the impact of international players and cross-border e-commerce merchants. Against this backdrop, domestic dairy enterprises have not only strengthened internal management and monitoring of food safety to keep improving product quality, but are also embracing Internet marketing, using innovative and interactive online tactics to engage and communicate with consumers, building a new type of sales and marketing platform.

Since 2016, the regulatory authorities in China have tightened supervision on and inspection of infant milk formula products. The effects of these moves on market discipline are expected to manifest gradually. Under the impact of the infant milk formula registration system and the full rollout of the two-child policy, the demand and supply structure of the domestic milk formula industry has been improving, with enterprises and production capacities unable to meet relevant regulatory requirements to be ousted from the market. High-end products will be the main battle field in the future.

# 行業回顧

二零一六年,中國經濟仍面臨下行壓力,市場環 境充滿挑戰。中國乳製品行業有所恢復,乳製品 產量保持增長,價格相對穩定。與此同時,乳業 消費升級趨勢明顯,高端UHT奶及酸奶等高附加 值品類的消費規模逐步增長。隨著中國居民消費 水平、品牌意識及健康意識提升,伴隨乳企產品 結構及策略升級,未來消費升級將進一步帶動行 業增長。高端產品,特別是高端UHT奶和低溫品 類消費將維持較高增速並佔據液態奶產品主要份 額,此外,奶酪等新興乳品有望成為行業新亮點。

國際原奶價格在二零一六年經歷週期性調整,中 國奶價也隨著供需結構改善有所調節。中國乳業 競爭仍然激烈,但由於成本結構調整,未來行業 競爭格局有望緩和。另一方面,中國乳品行業, 尤其是嬰幼兒配方奶粉,受到國際品牌與跨境電 商衝擊,在銷售體系等多個方面均面臨挑戰。在 這樣的背景下,中國乳企均強化自身對食品安全 的管理和監控,持續提升產品品質,同時積極擁 抱互聯網,在營銷方面以創新互動的方式與消費 者深入溝通,搭建新型銷售平台。

二零一六年起,國內監管部門對嬰幼兒配方奶粉 產品的監管和抽檢日趨嚴格,對市場秩序的規範 成果預期將逐漸顯現。在嬰幼兒配方奶粉註冊制 與全面二胎政策的共同作用下,國內奶粉行業供 需結構逐漸得到改善,不符合監管要求的企業及 產能將被淘汰,行業未來競爭將進一步集中於高 端產品品類。



# 000

Management Discussion and Analysis 管理層討論及分析

# **BUSINESS REVIEW**

In 2016, Mengniu continued to perfect its international resources setup, which enabled it to fully utilize its global resources and industrial chain advantages to guard the product safety of Chinese dairy products on par with relevant international standards, and to make Chinese brands stronger. On top of continuously improving product quality, the Group has also worked hard on product differentiation in terms of brands and product categories, and, has allocated more resources to research and development of innovative products and product upgrade, thereby guiding the new nutritional demands of consumers. Furthermore, Mengniu has been active in optimizing its organizational structure and improving overall operational efficiency with the consumer and market demands in mind. At the end of 2016, Mengniu started to implement a new business division system that comprises independent business segments including room temperature, chilled, milk formula and ice cream products, aiming for a balanced development of the different business segments and to strengthen synergy among the resources and risk management. Moreover, through digitalized management, Mengniu has built itself into an intelligent dairy enterprise using Big Data. It was able to manage product quality and sales and marketing with innovation by employing a management and tracking system that covers its entire industrial chain.

Mengniu kept its leading position in the liquid milk market in 2016. Despite the fierce market competition, the room temperature products *Milk Deluxe* reported growth surpassing that of the industry, and *Just Yoghurt* also recorded substantial increase in revenue and market share. As for chilled products, Mengniu has kept the top spot in terms of market share throughout the year, maintaining its solid market leadership position. In regard to milk formula business, with challenges coming from international brands and cross-border e-commerce merchants and the brand upgrade and sales channel transformation, the improvement in operational efficiency and production capacity is expected to be seen gradually.

# 業務回顧

蒙牛液態奶於二零一六年仍然保持市場份額領先地位。在激烈的市場競爭下,常溫品類中的特侖蘇實現超出行業的增長,純甄也取得顯著收入增長及市場份額提升;此外,低溫品類全年市場份額保持第一,市場領先位置持續穩固。奶粉業務方面,由於受國際品牌及跨境電商衝擊,加上處於品牌升級、渠道轉型落地階段,預期對運營效率及產能的改善成效將逐步呈現。





During the year, Mengniu once again made it among the top 20 on the BrandZ™ 2016 list of the most valuable Chinese brands. In addition, the Group's liquid milk and yogurt topped their respective categories in the sixth China Brand Power Index (C-BPI) published by the Ministry of Industry and Information Technology of the PRC in 2016. That was the third consecutive year Mengniu made the two top C-BPI rankings and for its yogurt products the sixth consecutive win, taking home the "Golden Brand" title. In the third Media Cooperation Forum on Belt and Road organized by the People's Daily, Mengniu was awarded the "Case Prize of the Belt & Road Initiative in 2016". Mengniu was also honored "The Best Corporate Governance Awards 2016 - Gold Award" by Asset Magazine, being the only dairy enterprise to be honored. In addition, at the 10th Global Dairy Congress, Hi Milk, Mengniu's premium customized milk, garnered the "Best Dairy Product" and "Best Packaging of Dairy Products" awards under the World Dairy Innovation Awards. Mengniu was the only Chinese dairy enterprise that won two major awards at that event. And, Yashily and Ruipuen, the Group's infant milk formula products, were both awarded "Gold Prize - Quality" from the China Dairy Industry Association in 2016, a reflection of the market recognition and confidence that Mengniu enjoys for its quality products.

# **Strategic Cooperation and Integration**

# Chilled product business: Danone S.A. and its subsidiaries ("Danone Group")

Danone Group, which owns 9.9% stake in Mengniu, is Mengniu's second largest strategic shareholder. Inner Mongolia Mengniu Danone Dairy Co., Ltd. ("Mengniu Danone") is a joint-equity company held 80% by Mengniu and 20% by Danone Group.

In 2016, Mengniu Danone continued to boast leadership in the domestic chilled dairy products market, placing first in the market by virtue of commendable growth in sales. Applying a digitalized management system, Mengniu Danone was able to enhance matching of sales demand with raw material procurement and production capacity, starting at the beginning of its production management system, thus achieving a better balance between production and sales. In addition, Mengniu Danone was able to improve cost management effectiveness by using PET bottles and optimizing product formula.

年內,蒙牛再次入選BrandZ™ 2016最具價值中國 品牌20強,並在中國工業和信息化部2016年(第 六屆)中國品牌力指數(C-BPI)排名中,連續三年榮 獲液態奶及酸奶兩個行業C-BPI冠軍,其中蒙牛酸 奶連續六年蟬聯榜首,榮膺「黃金品牌」稱號。在 《人民日報》舉辦的第三屆「一帶一路」媒體合作論 壇上,蒙牛榮獲「2016一帶一路案例大獎」。而在 《財資》雜誌的「2016年最佳公司治理獎」評選中, 蒙牛還摘得[最佳公司治理獎-金獎],為唯一獲 獎乳企。此外,蒙牛高端定制牛奶嗨Milk在第十屆 全球乳製品代表大會上,奪得世界乳業創新大獎 中「最佳乳品」及「最佳乳品包裝」獎項,成為唯一 獨攬兩項大獎的中國乳企。而雅士利、瑞哺恩嬰 幼兒配方奶粉則雙雙獲得中國乳製品工業協會頒 發的2016年度「質量金獎」,反映市場對蒙牛產品 品質的肯定與信心。

# 戰略合作與整合

# 低溫業務: Danone S.A.及其子公司(統稱 「Danone集團」)

Danone集團持有蒙牛9.9%的股份,為蒙牛 的第二大戰略股東。蒙牛與Danone集團合 資成立的內蒙古蒙牛達能乳製品有限公司 (「蒙牛達能」)中,蒙牛和Danone集團分別 佔80%和20%的股份。

二零一六年,蒙牛達能在全國低溫乳品市場 繼續領先,錄得良好銷售增長,市場排名保 持第一。通過應用數字化管理系統,蒙牛達 能從生產管理體系的源頭出發,不斷強化銷 售需求、原材料採購和產能的配合,達致更 均衡的產銷匹配。此外,蒙牛達能通過引用 PET瓶和優化配方,獲得良好的成本管控效 益。



Regarding the Ma'anshan plant of Mengniu Danone, it completed a capacity upgrade during the year, stepped up cost control and notably reduced wastage, which translated into a substantial increase in production efficiency. The successful experience of the plant will be promoted at the other 15 fresh dairy products plants. Mengniu Danone's Jinhua plant officially began operation in 2016 adopting the unified food safety and quality standards used by Danone Group, making it the plant with the highest level of digitalization in the Group. The plant is able to maintain to the largest extent the original texture and taste of products and, at the same time, afford production processes that are more environmentally-friendly and conducive to energy conservation.

Mengniu Danone is dedicated to ensuring product quality and also innovation. It released five new products to the market during the year. Among them, Yoyi C launched the innovative cross-segment Live Tea series, a perfect blend of Indian black tea, the Longjing green tea, and probiotics. The Live Tea series launched had complemented a series of online and offline promotional initiatives enabling it to attract patronage of young consumers. And, Yoyi C obtained patent for its proprietary "Temperature Self-regulation Digital System", which can effectively ensure the stability of probiotics in the products. Champion added the Red+ yogurt series to its name, the first yogurt series - pomegranate & rose and cherry & rose - in the market that features red super fruit and fragrant flower flavors, which has won the heart of many female consumers. Furthermore, to its basic yogurt products, Mengniu Danone included the new product Nourishing Oats and Red Dates Flavor Yogurt in small bottle in January 2016. Driven by product innovation, the chilled product business segment achieved continuous growth in sales during the year. Drawing on Danone Group's advanced international technologies and capabilities in quality management and product innovation, and Mengniu's own strength in distribution, Mengniu Danone will continue to develop highend dairy products and set the trend for the country's chilled dairy products market.

蒙牛達能馬鞍山工廠在年內進一步提升產能,同時加強成本控制,降低損耗,大幅提升了生產效率。馬鞍山工廠的成功經驗將被推廣至其他15個新鮮乳工廠。二零一六年,蒙牛金華工廠正式投入運營,並引一及anone集團全球統一食品安全與質量標,成為本集團目前數字化程度最高的東大程度上保持產品原有質地和口感,最大程度上保持產品原有質地和口感,同時使生產過程更加節能環保。

蒙牛達能致力於產品品質與創新,年內五款 新品成功上市。其中, *優益C*推出跨界創新 的活茶系列,完美結合印度紅茶、龍井綠茶 和乳酸菌,並通過一系列線上線下的互動宣 傳,成功吸引年輕消費者。此外,*優益C*自 主創新的「溫度自控數字系統」已獲專利授 權,有效保證產品中的益生菌活菌穩定。冠 益乳推出紅色+系列酸奶,首創石榴玫瑰和 櫻桃玫瑰的超級紅色水果鮮花酸奶系列,備 受女性消費者青睞。此外,蒙牛達能於二零 一六年一月推出基礎酸奶新品*中華滋養燕麥* 紅棗小瓶酸奶。產品創新驅動低溫業務在年 內獲得持續的收入增長。蒙牛達能將借助 Danone集團國際化的先進技術、品質管理 和產品創新能力,以及蒙牛強大的分銷實 力,繼續投入發展高端乳品,引領全國低溫 乳製品市場。





## - Arla Foods

Mengniu has tapped into Arla Foods' century-long experience to optimize the quality of milk source thereby consolidating its core competitiveness. The Group also brought in Arla Foods' advanced ranch management system to help establish China's own dairy farming economy that embraces a new technology management model and fostered personnel with professional expertise in dairy production as well as in management. In 2016, Mengniu and Arla Foods stepped up cooperation on ranch management. The Standard Operational Procedure ("SOP") brought in from Arla Foods was modified and localized based on the practical situations and management experience of ranches in China, and detailed specifications were drawn up for several hundred key points in the production process, thereby standardizing every aspect of production control. At the same time, Mengniu introduced more lean management projects, and organized training programs on SOP and lean management in November 2016 for technical managers of the milk source operation from the headquarters and regional offices, to ensure that the Group has access to quality milk sources of international standard.

Mengniu and Arla Foods continued to exhume more synergies on the research and development and production fronts. Reaching deep into the experiences of the organic farms and agricultural research centers in Denmark for insights, the Group was able to promote product and nutrition innovation in categories including room temperature products, high-end organic milk formula and cheese products. Such endeavors have enabled Mengniu to pilot consumption upgrade and build a Chinese dairy brand which is confident of the quality of its products and its ability to innovate.

# Milk formula business: Yashili International Holdings Ltd ("Yashili"; stock code: 1230)

Mengniu holds an approximately 51% stake in Yashili and is its controlling shareholder. Yashili completed the acquisition of Dumex China from Danone Group on 31 May 2016. Dumex China mainly engages in the business of infant milk formula products. Through the acquisition of Dumex China, Yashili improved its production network by integrating the advanced manufacturing facilities of Dumex China with its own and optimizing those facilities. Furthermore, Yashili also has access to the research and development capabilities of Dumex China and the resources support of Danone Group, which raises the product development standards.

# Arla Foods

為提高奶源品質,夯實核心競爭力,蒙牛 藉助Arla Foods百年經驗,引入先進牧場管 理體系,建立中國牧場經濟技術管理新模 式,並培養專業乳業技術及管理人才。二 零一六年,蒙牛與Arla Foods針對牧場管控 進行了更深入的合作,結合中國牧場的實 際情況和管理經驗,蒙牛對從Arla Foods引 進的標準化操作規程(Standard Operational Procedure, 簡稱[SOP]) 進行因地制宜的 改良和本土化,從數百個關鍵點對生產管控 進行詳細的規範,在每一個環節精耕細作。 蒙牛還引進了更多精益管理項目,並於二零 一六年十一月舉辦了SOP及精益管理項目培 訓,為來自奶源總部及各區域的技術經理進 行針對性教學,全力保障國際化標準的高品 質奶源。

蒙牛與Arla Foods持續深化在研發生產方面的協同效益作用,通過深入丹麥有機農場及農業研究中心豐富生產經驗,進一步推動常溫品類、高端有機奶粉以及差異化乳酪等品類上的產品和營養創新,引領消費升級趨勢,在品質與創新水平上樹立中國乳品品牌的自信。

# - 奶粉業務:雅士利國際控股有限公司(「雅士利」,股份代號:**1230**)

蒙牛持有雅士利約51%的股份,為雅士利的控股股東。雅士利於二零一六年五月三十一日完成向Danone集團收購從事嬰幼兒配方奶粉業務的多美滋中國。通過收購多美滋中國,雅士利對其先進生產設施進行整合及優化,提升自身生產網絡,同時享有多美滋中國的研發能力及Danone集團資源支持,提高產品開發水平。



During the year, the size of the domestic infant formula market remained the same as last year with prices up and sales down. In general, the industry faced huge challenges from imported international brands and cross-border e-commerce merchants. In 2016, Yashili was in a critical stage of reform, embarking on sales channel transformation and integration of production capacity to enhance supply chain operations and boost its responsiveness to the market. On this basis, Yashili changed its marketing and sales structure to "four CBUs plus one project department", which provided the sales team more clearly defined objectives and facilitated sales channel transformation. Feeling the detrimental blow of the Internet, traditional business channels have continued to shrink. Yashili has actively coped with this new development trend by investing in the sales and marketing team and enhancing the model of the mother-and-baby store and e-commerce channels. On the e-commerce front, Yashili has transformed its single sales platform into a multi-dimensional and consumer-oriented business platform, and has been adopting delicacy management for more differentiated product lines, as a result of which, online sales have been on steady climb. As for mother-and-baby channels, Yashili has increased the proportion of such channels among all channels via promoting its "all staff engaging in mother-and-baby store channel" program.

擊,行業總體面對巨大挑戰。二零一六年, 雅士利處於銷售渠道轉型與內部產能整合的 變革關鍵階段,積極通過改善供應鏈運營效 率等措施,提升應對市場的能力。在此基礎 上,雅士利將營銷架構改制為[4個CBU+1 個項目部」形式,從而令銷售團隊的目標更 為明確,並進一步推進渠道改革。在互聯網 的衝擊下,傳統商超渠道繼續萎縮,雅士利 著力強化母嬰及電商渠道的營銷隊伍投入及 模式改進。在電商渠道方面,雅士利從單一 銷售平台逐漸轉型到以消費者為中心的多維 度業務平台,細分產品線進行精細化運營, 線上銷售規模穩步增長。而在母嬰渠道方 面,雅士利則通過推動「全員母嬰」工程,提 高母嬰渠道佔比。

年內,國內奶粉行業量跌價升,市場規模基

本持平,但由於國際進口品牌及跨境電商衝

Yashili is the only milk formula brand in China with its own factory in New Zealand. Yashili's New Zealand factory signed a strategic cooperation supply agreement with Danone Group, which will allow it to improve utilization rate of its production capacity thereby reducing production cost. In April 2016, Yashily Super α-Golden, a newly developed milk formula product directly canned in New Zealand, was launched for sale via various channels including mother-andbaby channels and e-commerce platforms in China and New Zealand, helping Yashili build a "professional, international, high-quality" image.

作為唯一一家在新西蘭自建工廠生產的國內 奶粉品牌,雅士利新西蘭工廠與Danone集 **圆簽訂戰略合作供應協議,進一步提升產能** 利用率,降低生產成本。二零一六年四月, 首發新西蘭原罐m+利超級 $\alpha-$ 金裝奶粉, 同步於國內母嬰、電商等多個渠道銷售及新 西蘭市場上架,打造雅士利「專業化、國際 化、高品質」的形象。

Furthermore, Yashili has brought in the superior high-end brand of Arla Foods to enrich its product lines, gradually optimizing the positioning of its product portfolio. By strengthening collaboration with its partners such as Danone Group and Arla Foods, Yashili has been propelling growth of brands including Baby & Me, Dumex and Ruipuen in high-end markets and first-tier cities, which will bear positively on its future operation.

此外,雅士利引進Arla Foods的超高端品 牌,進一步豐富其產品線,逐步完善產品組 合定位。通過加強Danone集團、Arla Foods 等合作夥伴之間的協同,雅士利致力於推動 寶貝與我、多美滋及瑞哺恩等品牌在高端及 一線城市的增長,進而對未來經營產生正面 影響。





With the implementation of the milk formula registration system and the positive impact of the full rollout of the two-child policy in China gradually noticeable, the infant milk formula sector is expecting to see the surface of new opportunities. Yashili will continue to improve its operations on such fronts as brand upgrade, sales channel transformation, product research and development, quality management and system support, and strive for stronger synergies with its partners, as well as to capture any promising development opportunities.

Plant-based nutrition product business: The WhiteWave Foods Company ("WhiteWave")

Mengniu and WhiteWave formed an equity joint venture in April 2014, in which Mengniu and WhiteWave holds 51% and 49% equity interest respectively.

Produced using the world-leading advanced µ-Grind™ grinding technology, the plant-based beverage brand Silk ZhiPuMoFang jointly developed by Mengniu and WhiteWave retains the nutritional content of the original ingredients and presents the most healthy taste to consumers. After launching the plant protein beverage of two flavors, namely walnut and almond, the joint venture marketed in May 2016 a series of new products of various flavors. In addition to refining the existing two flavors, it also launched the Mellow Soy Milk series. New products are developed using WhiteWave's leading technology in the field of plant-based nutritional products, with taste and feel more agreeable with the palate and preference of consumers. The low sugar content formula also fits in with the healthy diet need of today's consumers. The product series adds to the portfolio of the high-end plant protein beverage market and gives more nutritional choices to consumers in China.

In addition, Mengniu updated the packaging of the product with the English logo Silk highlighted even more vividly to emphasize that the products have "superior genes" originated in the United States. Thanks to product innovation and Mengniu's existing market and channel advantages, sales of ZhiPuMoFang increased notably in the second half of 2016.

隨著中國嬰幼兒奶粉配方註冊制的實施,以 及全面二胎政策的積極影響逐漸呈現,嬰幼 兒配方奶粉行業將迎來新機遇。雅士利將在 品牌升級、渠道轉型、產品研發、質量管理 及系統支持等方面持續改善經營,同時加強 與合作夥伴的協同效應,把握有利機會尋求 發展。

植物基營養品業務:The WhiteWave Foods Company(\[ \text{WhiteWave} \])

蒙牛和WhiteWave於二零一四年四月註冊成 立合資公司,分別持有合資公司51%及49% 的權益。

蒙牛與WhiteWave共同創立的植物原飲品牌 Silk植樸磨坊,採用全球領先的µ-Grind™微 米級研磨技術,保留原始營養成分,打造最 健康的味道。繼推出核桃及巴旦木兩種口味 的植物蛋白飲品後,合資公司在二零一六年 五月上市一系列多種口味產品,除了更新原 有兩種口味外,還推出醇香豆奶系列產品。 新產品的開發沿用WhiteWave在植物基營養 品領域的領先技術,口感和口味更符合消費 者偏好,配方中的低糖含量也更順應當前消 費者對健康飲食的要求,進一步填補了國內 植物蛋白飲料高端市場,為中國消費者帶來 更多營養選擇。

蒙牛還對包裝進行升級,更加突出英文標誌 Silk,強調產品源自美國的高品質基因。配 合產品革新,依託蒙牛的市場及渠道優勢, 植樸磨坊在二零一六年下半年的銷售表現顯 著提升。



The plant protein beverage market has seen rapid growth in recent years. As consumers' income level and food consumption level continue to rise, foods of better quality and that offer more balanced nutrition have become increasingly popular, thus plant protein beverages deemed natural, nutritious and healthy have tremendous market potential in China. The acquisition of WhiteWave by Danone Group is expected to give Mengniu's plant protein beverage business more access to support from Danone Group. The joint venture will step up integration with the existing market and channel resources of Mengniu's core business and continue to diversify its product lines, building the competitive strengths of its products in the plant-based nutritional product arena. Such moves will give Mengniu the differentiating edge to stand out in the industry.

China Modern Dairy Holdings Ltd. ("Modern Dairy", stock code: 1117)

On 4 January 2017, Mengniu announced the acquisition of 965,465,750 additional shares of Modern Dairy, representing approximately 15.7% of the total issued share capital of Modern Dairy upon completion of the relevant share purchase agreement, for a consideration of approximately HK\$1.9 billion. Upon completion of such acquisition, Mengniu beneficially held approximately 37.7% of the total issued share capital of Modern Dairy, and conditional mandatory cash offers (the "Offers") were triggered to acquire all the issued shares in Modern Dairy (other than those already owned or agreed to be acquired by Mengniu) and for cancellation of all outstanding options in Modern Dairy. Such transaction was approved at the extraordinary general meeting of the Company held on 3 February 2017. Mengniu announced on 7 March 2017 that the Offers were unconditional in all aspects, and announced on 21 March 2017 that the Offers were closed at 4:00 p.m. of that day. Under the Offers, Mengniu received valid acceptances in respect of a total of 1,442,400,662 shares of Modern Dairy (representing approximately 23.5% of the entire issued share capital of Modern Dairy) and in respect of a total of 264,320,873 outstanding options in Modern Dairy (representing approximately 83.8% of the total number of outstanding options in Modern Dairy). Immediately following the close of the Offers, taking into account the valid acceptances in respect of 1,442,400,662 shares of Modern Dairy under the Offers, Mengniu would hold an aggregate of 3,755,769,412 shares of Modern Dairy (representing approximately 61.3% of the issued share capital of Modern Dairy). The listing status of Modern Dairy was maintained after the close of the Offers. Please refer to the Company's announcements dated 4 January 2017, 25 January 2017, 7 February 2017, 14 February 2017, 7 March 2017 and 21 March 2017 for details.

植物蛋白飲料市場近年增速迅猛,隨著消費 者收入水平和食品消費能力與日俱增,品質 更高、營養更均衡的食品越來越受到青睞, 被定位為天然、營養、健康的植物蛋白飲料 在中國具有很大的市場潛力。預期Danone 集團收購WhiteWave有助蒙牛植物蛋白飲品 業務得到更多來自Danone集團的支持。合 資公司將更緊密結合蒙牛核心業務在市場及 渠道方面的資源,持續豐富產品線,打造植 物基營養品領域的競爭優勢,形成蒙牛在行 業內的差異化優勢。

# 中國現代牧業控股有限公司(「現代牧業」, 股份代號:1117)

二零一七年一月四日,蒙牛宣佈以約19億 港元增持現代牧業965.465.750股股份,相 當於有關購股協議完成時現代牧業的已發行 股本總額約15.7%。交易完成後,蒙牛實益 持有現代牧業已發行股本總額約37.7%,觸 發有條件強制性現金要約(「要約」),收購 現代牧業全部已發行股份(蒙牛已擁有或同 意收購的股份除外)及註銷現代牧業所有尚 未行使的購股權。有關交易已於二零一七年 二月三日的股東特別大會上通過。蒙牛已於 二零一七年三月七日宣佈要約於各方面為無 條件,並已於二零一七年三月二十一日宣佈 要約於當日下午四時正截止。根據要約, 蒙牛共就 1,442,400,662 股現代牧業股份 (相當於現代牧業全部已發行股本約23.5%) 及264,320,873份現代牧業尚未行使的購 股權(相當於現代牧業全部尚未行使的購股 權約83.8%)接獲有效接納。緊隨要約截止 後,鑒於要約已就現代牧業1,442,400,662 股股份接獲有效接納, 蒙牛將持有共計 3,755,769,412股現代牧業股份(相當於現代 牧業已發行股本約61.3%)。要約完成後, 現代牧業仍保留上市地位。詳情請參閱本公 司日期為二零一七年一月四日、二零一七年 一月二十五日、二零一七年二月七日、二零 一七年二月十四日、二零一七年三月七日及 二零一七年三月二十一日的公告。





According to the Dairy Association of China, in terms of herd size, Modern Dairy is the largest dairy farming company as well as the largest raw milk producer in China. It is the first to bring in advanced international management model to China's dairy breeding industry, in its hope to provide safe and quality dairy products to consumers. Modern Dairy is a long-term partner of Mengniu and its largest raw milk supplier. The further equity investment in Modern Dairy will enable Mengniu to smoothen upstream and downstream cooperation, thus creating a more harmonious industry ecosystem. The strict raw milk production process of Modern Dairy will assure Mengniu of supply of quality milk sources, conducive to the development of chilled products business, and also to help enrich its mid-range and high-end product lines and fortify its leadership in the high-end dairy products market.

# **Quality Management**

"Perfect products" is the new milestone in quality management development that Mengniu is pushing forward as it embraces the strategic mission of giving the perfect experience to consumers by providing them with safer, healthier and more nutritious products. During the year, Mengniu continued to apply end-toend quality management to strictly control risks throughout the entire industrial chain from milk source to production and sales. A quality information system has been established with coverage that stretches from the ranch to the dining table to improve overall product quality. Through achieving constant synergistic operation of the LIMS and SAP system combined with its own quality management and laboratory management systems, Mengniu has been able to assure quality systematically using intelligent technologies throughout the entire industrial chain, from delivery of raw milk to factories, procurement of raw/auxiliary materials, production processes to the point-of-sale. It is able to track information forward and backward at all quality control points along the industrial chain of the products. The LIMS-SAP system has since been introduced in the entire industrial chain, including to the Dumex plant in Shanghai, the ZhiPuMoFang plant in Jiaozuo and Yiqing plant in Linxia.

In alignment with the food safety management model of Danone Group, Mengniu's quality and safety management system is constantly upgraded and applied in the food safety and risk management mechanism that covers the entire industrial chain. It has built a digitalized "Real-time Food Safety and Quality Monitoring and Control Platform" of international standard that monitors real time food safety in every stage covering ranches, production plants and major sales regions. Product quality data are uploaded onto a "Food Safety Cloud" platform, realizing informatization of the entire industrial chain from ranches and factories to markets, for maintaining transparent communication with regulators as well as consumers. In 2016, Mengniu and Beijing Entry-Exit Inspection

# 質量管理

質量安全管理系統對標Danone集團的食品安全管理模式,持續完善覆蓋全產業鏈的食品安全風險管理機制,建設具國際水平的數字化「食品安全質量即時監控平台」,全面覆蓋各牧場、生產工廠和銷售大區,即時監測每一環節的產品安全狀況。同時通過「食品安全雲」平台,將產品質量數據上載至雲端,實現牧場、工廠、市場的全產業鏈信息化,保持與監管部門及消費者透明的溝通。



# . . . .

Management Discussion and Analysis 管理層討論及分析

and Quarantine Bureau jointly implemented the "Quality and Safety Tracing System of Beijing Entry-Exit Inspection and Quarantine Bureau – Mengniu Project", which involved the implementation and application of information tracing management system. Mengniu is the first dairy enterprise to join and be covered by the system.

二零一六年,蒙牛聯合北京出入境檢驗檢疫局實施「北京國檢局質量安全追溯系統蒙牛項目」,共同實施和運用信息化追溯管理系統,成為該系統首家上線乳品企業。

Mengniu is a pioneer in China dairy industry in building a quality cloud platform, which provides advanced international management platform for Mengniu's quality management systematization. During the year, supported by the salesforcePaaS cloud platform, Mengniu's quality information assessment system QA-Cloud has permitted the Group to realize multi-platform interaction, dynamic monitoring of food safety and sharing and exchange of quality assessment index. With the system, Mengniu can communicate and interact real time with quality-relevant parties including Danone Group, which laid a solid foundation for advancing the quality informationization in the future. By strengthening internal review, using advanced quality analysis tools to analyze Big Data as collected via the Group's quality risk warning system, the Group could timely grasp the quality trend and thus able to prevent quality risks. Mengniu has also been improving its quality management through the implementation of seasonal quality prevention management that entails warning and preventive control with regard to specific links in the entire industrial chain.

Mengniu has optimized a food safety security matrix which covers horizontally the entire industrial chain and vertically five major dimensions, namely standard specification, source management, process control, assessment improvement and digitalized assurance. General management covers six major dimensions, namely personnel, equipment, materials, environment, methods and inspection, forming a food safety security network system that guards all procedures. Through adopting procedural control and inspection means, products are given dual guarantee to their quality and safety standards. During the year, Mengniu started to develop a "One-stop Position Management System" to establish a scientific management mechanism for ensuring its business operations complying with quality management, food safety management requirements and relevant laws and regulations. Such a move can facilitate thorough implementation of the Total Food Security Quality Management ("TFSQM") system that serves the entire industrial chain. And the Group's "Quality 100 Talent" training platform has enabled it to groom teams of quality experts. Mengniu also worked with third party institutions on food safety monitoring, testing and studying food safety standards from the perspective of consumers' nutrition and health.

蒙牛優化完善了橫向覆蓋全產業鏈,縱向強化了 「標準建設、源頭管理、過程控制、評價改善, 數字化保障」五大維度的矩陣式食品安全防護 網,實施覆蓋人員、設備、物料、環境、方法、 檢驗檢測六個維度的全方位管理,形成全過程網 狀食品安全防護體系,通過過程控制及檢測手段 雙保險管控,確保產品符合質量與安全標準。年 內,蒙牛開展管理體系[一站式崗位管理制度] 的建設工作,形成科學管理制度,確保業務活動 符合質量管理要求、食品安全管理要求以及法律 法規管理要求,持續促進覆蓋全產業鏈的全面 食品安全管理體系(Total Food Security Quality Management,簡稱「TFSQM」)的深化與落實。同 時通過質量100人才培養平台,培養質量專家隊 伍。蒙牛與第三方機構開展食品安全監測合作, 並從消費者營養健康角度出發研究與探索食品的 安全標準。





On quality management of milk sources, all of the Group's business divisions actively responded to the stricter national standards. In particular, they enhanced their self-inspection capability in four major areas, namely dairy cattle, milk, fodder and equipment, and at the same time, increased the frequency of inspection on milk suppliers and tightened inspection requirements as well. During the year, milk suppliers of Mengniu's various business divisions passed 100% the tests conducted by inspection organizations on samples of raw milk.

奶源質量管理工作方面,各事業部主動響應更高的國家要求,從奶牛、牛奶、飼料、設備四個維度提高自檢能力,進一步提高供奶方抽檢頻次以及抽檢要求,年內抽檢機構對蒙牛各事業部供奶方原奶樣品抽檢的合格率達100%。

The operation quality management center has quantified the definition and benchmark of a "perfect product", and the assessment was carried out in various aspects of the product including its content, exterior packaging and consumer experience. Two interactive sessions to help the alignment of perfect product benchmarks throughout the entire industrial chain were organized during the year, the purpose of which was to ensure consumers would have an experience that exceeds their expectation. At the same time, the Group made sure it has full control over various operational stages such as formula design, packaging design, maintenance of production process and storage and delivery logistics, allowing it to boost the core competitiveness of its products with quality assured. Also, using Internet technology, Mengniu has built an online platform dedicated to craftsmanship standards and, taking reference of IBM's intelligent factory management resources, has come up with its own Total Quality Management ("TQM") analysis model. Moreover, it made technological innovation breakthroughs, empowering it for delicacy management and substantial reduction of quality safety risks. During the year, the laboratories in Jiaozuo, Shenyang, Ma'anshan and Wuhan were examined by the China National Accreditation Service for Conformity Assessment, and worked with the authority on compiling the "Guidance on technical requirements of enterprise internal testing laboratory", helping to lead the development of accreditation procedures for in-house laboratories of Chinese enterprises.

The sales quality management center has further propelled construction of cold chain at the sales terminals by conducting qualification reviews and risks investigation on distributors to ensure proper execution of cold chain management standards by them. Risk assessments on distributors in respect of their operating qualifications for chilled dairy products was completed during the year. And, the cold chain temperature control system which was already in trial operation performed well. Mengniu continued to strengthen traceability of products from delivery out of plants to the point-of-sale, with tracking of key products and markets on weekly basis. It has compiled full product batch records for 80 major markets in the country and informationized technologies are applied in tracing major products. To help its partners enhance quality safety management, Mengniu has signed approximately 10,000

銷售質量管理中心進一步推進終端冷鏈業務建設項目,對經銷商進行資質審核及風險排查,確保冷鏈管理標準落實到位。年內低溫品類經銷商經營資質風險排查已全面完成,已上線的冷鏈溫控試點市場系統均運行良好。蒙牛持續加強產品的可追溯性,貫穿從出廠到銷售終端的流通鏈,落實重點市場及產品按週追踪,對全國80個重點市場已建立全批次記錄,將信息化追溯成果應用於重點產品追溯中。為了加強合作夥伴的質量安全



# 六年年報 🍐 🌢 💧

Management Discussion and Analysis 管理層討論及分析

letters of commitment in respect of food safety with distributors, with execution rate amounting to 100%, to assure the quality and safety of its products.

管理,蒙牛與經銷商共簽訂約10,000份食品安全 承諾書,簽訂率達100%,確保產品質量安全。

The first domestic ranch food safety standards, which were jointly developed by Mengniu and New Zealand state-owned enterprise AsureQuality, have been applied at 119 control points, focusing on food safety management in ranches. Mengniu, in collaboration with third party institutions, have conducted food safety reviews on operations of its strategic partners to identify potential defects and risks and offer remedies and improvement suggestions, thereby helping the Group's strategic ranches execute food safety management system to assure food safety at the source. In 2016, Mengniu assisted its five strategic partners, namely Modern Dairy, Fuyuan Farming, Shengmu Group, Saikexing Group and YuanShengTai Dairy Farm, to conduct food safety reviews over a total of 21 ranches. Mengniu, together with third parties, recommended to the National Animal Husbandry Service to use these standards as code of conduct applicable for the entire industry, targeting to improve the overall food safety management of the industry.

# **Development of milk sources**

# Mengniu continued to develop the "2020 Sustainable Ecosystem of Milk Sources", and effectively promoted the improvement of the management techniques of milk suppliers with focus on five aspects – "Control of Regional Risk", "Upgrade of Production Bases", "SOP Standardization in Ranches", "W-W Virtual Dairy Farming" and "P+ Project of Milk Source Bases". By bringing in advanced international resources and technologies, as well as employing digitalization, informatization and other new technologies, Mengniu has continued to strengthen its milk sources foundation in aspects including deployment, structure, quality and technology, in order to optimize milk quality and minimize food safety risks. During the year, the percentage of Mengniu's milk sourced from standardized ranches and scaled farms reached 100%.

# 奶源建設

蒙牛持續推行「奶源2020可持續發展生態圈」,於五個方面包括「區域風險防控」、「基地升級改造」、「牧場SOP標準化」、「W-W虛擬牧業」、「奶源基地P+項目」積極促進管理技術的提升。通過引進國際先進的資源與技術,運用數字化、信息化和新技術,蒙牛從奶源的佈局、結構、質量、科技等方面持續夯實奶源基礎,提升牛奶質量,降低食品安全風險。年內,蒙牛規模化、集約化的奶源比例達到100%。

Braced by the advanced and century-long experience of Arla Garden in ranch management and heeding local conditions and situations, Mengniu has built the Mengniu Garden ranch management ecosystem to speed up construction of a modernized milk source system. The system has standards in relation to nutrients of raw milk, quality safety, animal welfare and the breeding environment that aligns with those of Arla Foods. During the year, Mengniu together with third party conducted food safety reviews on strategic milk supplying partners to make sure applicable food safety standards were implemented at strategic ranches and helped drive improvement of the overall level of food safety management in the industry.

在Arla Garden先進的百年牧場管理經驗基礎上,蒙牛因地制宜構建蒙牛Garden生態牧場管理體系,加快建設蒙牛現代化奶源體系,在奶源營養、品質安全、動物福利以及蓄養環境等環節與Arla Foods對標。年內,蒙牛聯合第三方對戰略合作供奶方進行食品安全審核,確保牧場食品安全保障標準在戰略牧場的落地及推動行業整體食品安全管理水平再上新高。





Mengniu has adopted advanced ranch management SOP standard from Denmark-based Arla Foods, to help it fortify the foundation for establishing standardized ranches and strengthen its ability to apply delicacy management of technologies, and in turn enhance the operational capability of ranches in China. For the raw milk production chain, Mengniu cooperated with the National Dairy Industry Technology System, the SEGES (formerly known as Knowledge Center of Agriculture of Denmanrk) and expert ranch operators to establish the "Mengniu Ranch Technology SOP" for general application, and for specific regions, dedicated terms were drawn up with the help of regional experts across the nation. Ranches in different regions can apply SOP standards befitting the cattle rearing conditions of their respective regions to improve their operation and contribute to the healthy development of the country's dairy industry.

蒙牛引入丹麥Arla Foods先進牧場管理SOP標準,進一步夯實牧場標準化建設的基礎和精細化技術管理能力,提高國內牧場營運能力。圍繞原奶生產鏈,蒙牛聯合國家奶牛產業技術體系、SEGES(前丹麥農業知識中心)以及業內專家牧場主,制定《蒙牛牧場技術SOP》的通用條款,並整合全國各區域專家意見,制定區域特殊條款,通過符合各地區養殖特點的SOP標準來指導不同地區的牧場提高運營水平,助力中國奶業健康發展。

During the year, Mengniu went ahead in full scope with promotion of the "W-W Virtual Dairy Farming" project, targeting to tighten cooperation with milk suppliers and improve operating performance of ranches. During the year, the project achieved coverage of more than 500 milk suppliers and approximately 80% of the front-line staff of milk sources department, and the concept of contractual responsibility was applied in selected ranches. Mengniu aligned the advanced assessment management system of Arla Garden with its own, focusing on four major modules namely source management, outcome assessment, technology management and financial management, to help milk suppliers effectively enhance profitability and minimize internal operating costs. The "W-W Virtual Dairy Farming" project was presented the "Second Class National Innovation Award" in 2016.

蒙牛年內全面推廣「W-W虛擬牧業」項目,提升供奶方與本集團的合作緊密度及牧場運營水平。年內,項目共覆蓋逾500個供奶方及約八成奶源部門前線員工,對試點牧場進行責任承包。蒙牛全方位對標Arla Garden先進的評估管理體系,重點圍繞源頭管理、結果評價、技術管理、財務管理四大模組開展,有效提升供奶方盈利能力及降低內部運營成本。「W-W虛擬牧業項目」於二零一六年榮獲「國家創新二等獎」。

Guided by the central government's "Grain to Fodder" policy, Mengniu has given support, in terms of capital aid and technical guidance, to ranches in the scientific use of corn silage in feeding. The use of silage in scaled farms has reached 100%, which effectively resolved the problem concerning the feeding of milk cattle. At the same time, to improve the overall milk cattle rearing husbandry standard in the country, Mengniu completed infrastructural upgrade during the year to improve the living environment of milk cattle, hence laid the foundation for enhancement of raw milk quality.

蒙牛還積極響應國家「糧改飼」的政策導向,通過資金扶持及技術指導全面推廣牧場科學飼餵全株青貯玉米的「糧改飼」項目,集約化牧場青貯覆蓋率已達100%,切實解決奶牛的飲食問題。同時,為改善中國奶牛飼養水平偏低的問題,蒙牛年內全面完成基礎設施改造,改善奶牛的居住環境,同時為原奶質量提升奠定基礎。

To strengthen supervision on and management of raw milk production at ranches, and gradually realize digitalized and intelligent management of raw milk production and the entire delivery process of raw milk, Mengniu implemented the "Ranch Monitor Project" in five selected business units in two major sales regions, namely northern China and Liaoning & eastern Inner Mongolia regions, during the year. The monitoring facilities in ranches were connected via the Internet with the business units' monitoring terminals, enabling Mengniu to remotely monitor

為加強牧場原奶生產的監督管理,逐步實現原奶生產至原奶運輸全程的數字化、智慧化管理,內蒙牛將華北、遼蒙東兩個大區五個事業部設工工程,將牧場監控項目」,將牧場監控設施運事業部監控終端進行網絡連接,實現對牧場強調程物聯監控。該項目通過先進技術對牧場進行數字化管理,於年內在飼料庫、獸藥室、擠更頭現之化驗室、奶車等生產過程中的關鍵區域已重播,從程物聯監控、原奶生產全程可追溯、可重播,從



ranch operations using Internet-of-Things ("IoT") technology. The project allows digitalized ranch management and IoT-enabled monitoring of key areas in the production process including feed storage, veterinary drugs room, milking hall, laboratory and milk transportation vehicles. As such, the entire production process of raw milk is traceable and can be reviewed, which can help assure the quality and safety of raw milk. In the future, Mengniu will keep optimizing the project and implement it in related facilities across the nation, hence realize seamless monitoring of ranch operations as well as lay a solid foundation for overall digitalized ranch management. Mengniu also developed the "Milk Vehicle GPS Project" during the year to strengthen safety management and lower safety risks during transportation of raw milk. As at the end of 2016, about half of its raw milk transportation vehicles had GPS positioning system and shooting lens installed, enabling visual tracking of transportation routes of the vehicles and any abnormalities on the way to guarantee safety of raw milk on its "last kilometer" transportation.

而保障原奶質量安全。未來蒙牛將深入優化該項目並於全國整體實施運行,實現對牧場的無縫監管,為牧場整體數字化管理打下堅實基礎。此外,蒙牛於年內推行「奶車GPS項目」,加強原奶運輸途中的安全管控,降低安全風險。截至二零一六年年底,約一半的原奶運輸車輛已安裝GPS定位系統及攝像鏡頭,對原奶運輸車輛運輸路線及在途異常行為進行可視化監控,保障原奶運輸「最後一公里」的安全。

To safeguard the supply of *Milk Deluxe* and give full support to the strategic upgrade of *Milk Deluxe* products, Mengniu focused on implementing the "P+ Project of Milk Source Bases" in 2016. It promoted in full scope management measures in relation to three core technologies relevant to dairy cattle welfare, refined feeding and species improvement. Four management approaches – 10 rounds of experiments, devising of technological solutions, hiring exclusive contractors and pricing support, plus daily reporting of monitoring findings and warning mechanism were used.

為保障特侖蘇供應需求,全面支持特侖蘇產品升級戰略,蒙牛於二零一六年重點推行「奶源基地P+項目」。圍繞奶牛福利、精細飼餵、品種改良三大核心技術,通過10期實驗、技術方案、專人承包、計價支持四大管理手段,同時以日報監控、信息預警雙重監控機制全面推廣。

# Management system

# In 2013, Mengniu adopted the SAP system to boost its management capabilities in six areas: precision marketing and in-depth sales channel management; integrated business and financial management platform; a responsive synergetic system for supply, production and sales; integrated quality management and gradually refined quality tracking; scientific and rational industry deployment, and highly effective management of procurement and logistics.

There are three phases in the roll out of the SAP project. The first was foundation implementation, which was completed in March 2015. Mengniu achieved integration of businesses throughout the entire supply chain, integration of finance and business functions as well as integration of production, supply and sales functions, enhancing substantially the level of standardization and transparency of Mengniu's business data. On top of improving the efficiency of internal work-related undertakings, management and decision-making, the Group now has boosted strength in data mining and application.

# 管理系統

蒙牛於二零一三年引入的SAP系統旨在提升六個方面的管理能力:精準營銷及深度渠道管理、業務與財務一體化的管控平台、快速反應的供產銷協同體系、集成的質量管理與逐步完善的質量追溯、科學合理的產業佈局和高效的採購及物流管理。

SAP項目整體規劃分三個階段,第一階段為基礎 夯實階段,已於二零一五年三月圓滿完成,實現 了蒙牛供應鏈全鏈條業務一體化、財務業務一體 化和產供銷業務一體化,大大提升了蒙牛業務數 據的標準化程度和透明度,在提升內部工作效 率、管理效率和決策效率的同時,實現進一步的 數據挖掘和數據應用。





The second phase involves operational refinements for roll out between 2015 and 2016. It includes four sub-projects, namely Business Intelligence ("BI"), Plant Maintenance ("PM"), Integration of Business and Finance of Sales Company ("IBFSC") and Finance Shared Service Center ("FSSC").

The BI marketing project was officially launched in June 2016. The BI system analysis platform provides access to real time sales data of different brands and product categories to facilitate related decision-making. The Group can thus monitor sales and expenses data timely and strengthen sales-end control, freeing the Group from the conventional analysis approach based on single business.

Mengniu is the first dairy enterprise in China to have a FSSC running on a mature operational model. In February 2016, it officially commenced phase II of the FSSC project. Currently, all production plants are FSSC-covered. On the back of innovative SAP-SSF (Share Service Framework) technology, business and finance systems of the Group are now connected and a solid foundation has been laid for establishing shared service centers for human resources, information technology and procurement functions. The FSSC platform provides full support to financial management and will continue to push for procedural upgrades of the center, so as to help the Group improve its management model, intensive cost saving, technology integration and innovation, as well as business transformation, etc. In 2016, the project received the "Best IBM Practice Project of the Globe IBM" award and the "2016 Best Innovation and Practice Prize in SAP Consumers Goods Industry 2016 SAP".

Also, to enjoy the economies of scale in procurement and to strengthen its management standard, core the competitiveness and risk resistance, Mengniu commenced the Supplier Relationship Management ("SRM") project in April 2016, the purpose of which is to provide systematic support to members of the Group to better establish and execute their procurement strategies via developing an efficient, centralized and integrated supplier and procurement information management platform. The platform built over six months was launched in October 2016 giving the Group a centralized procurement tender management platform, a supplier management platform and a supplier portal. The Group's contract management platform and SAP-ERP (Enterprise Resource Planning) system are effectively connected, permitting centralized purchasing of consumables via the system thus improving the efficiency of every procedure in the procurement process.

第二階段為二零一五至二零一六年精細營運階段,包括四個子項目,分別是商務智能項目(Business Intelligence,簡稱「BI」)、設備管理項目(Plant Maintenance,簡稱「PM」)、銷售公司業務財務一體化項目(Integration of Business and Finance of Sales Company,簡稱「IBFSC」)和財務共享中心項目(Finance Shared Service Center,簡稱「FSSC」)。

BI營銷項目已於二零一六年六月正式上線。利用 BI系統分析平台即時獲取各品牌、品類的銷售數 據和決策支援,本集團實現快速監測銷量、費 用,加強終端管控能力,突破原有傳統單一業務 分析的慣性思維。

此外,為更有效地實現本集團採購的規模效益,提升管理水平、核心競爭力和抗風險能力,蒙牛於二零一六年四月啟動了供應商關係管理(Supplier Relationship Management,簡稱「SRM」)項目,搭建高效、統一、集成的供應商及採購管理信息平台,為本集團內各單位更好地制定和執行採購策略提供系統支援。經過六個多月的建設,平台已於二零一六年十月上線,建立了本集團統一的採購招標管理平台、供應商管理平台和供應商門戶;有效銜接合同管理平台和SAP-ERP (Enterprise Resource Planning)系統;實現電腦目錄式採購物耗,提升各環節效率。



Currently, the project is in its third phase, going through coordination work and optimization, being improved and adjusted based on actual situations encountered during implementation.

目前蒙牛已全面進入第三階段,即協同優化階 段,根據項目實際執行情況進行局部優化及調整。

One of the main informatization endeavors of the Group in 2016 was to build a sales information management platform, therefore the construction of region-wide SAP and Wei Sales Platform ("WSP"). SAP+WSP was launched during the year offering the Group a closed-loop model for direct sales channel management that covers sales execution, operation and financial settlement functions. It was quickly promoted countrywide to help physical sales entities effectively implement their operating systems. Mengniu promotes both SAP and WSP at the same time, as the two together can integrate front-end sales execution and backend business operation, putting them in a closed-loop system for comprehensive management, allowing effective control over critical business procedures. It also provides Mengniu a stronger foundation for pursuing regional business expansion.

建設實體大區SAP與微銷售(Wei Sales Platform, 簡稱「WSP」),打造本集團銷售信息化管理平台是 二零一六年蒙牛信息化建設的重點工作之一。年 內SAP+WSP成功上線,形成從銷售執行、運營到 財務結算全面的直營渠道閉環管理模型,並快速 推廣至全國,協助實體銷售單元運營體系落地。 蒙牛同步推廣SAP+WSP雙項目,整合前端銷售執 行和後端業務運營,形成全面閉環管理,對業務 流程關鍵點進行有效管控,為蒙牛做實大區夯實 了信息化基礎。

With the help of partners in the ecosystem, the Group integrated resources from different segments and completed construction of the southern and northern data centers during the year, in other words, the "Heart of Mengniu Digitalization" has started beating. In 2017, Mengniu will continue to push forward construction of the "Mengniu Cloud" to provide fast and reliable IT infrastructure sharing service to its different business segments, which will reduce the overall cost the Group incurs for its information system and lay a solid foundation for the Group to develop in the "Internet+" market environment.

憑藉生態圈合作夥伴協助,本集團整合各板塊資 源,並於年內完成南北數據中心建設工作,標誌 著[蒙牛數字化心臟]的正式落成。二零一七年將 繼續推進「蒙牛雲」建設,為本集團各業務板塊提 供快速、可靠的IT基礎設施共享服務,降低企業 信息化系統整體成本,為蒙牛在「互聯網+」的市場 環境中打下堅實基礎。

## **Branding Strategy**

## 品牌策略

Taking advantage of its access to first-class resources worldwide, Mengniu continued to push for "internationalization" and "digitalization" in its innovative strategic layout targeting to enhance its brand value all-round. Adhering to its "A Little Happiness Matters" brand concept, Mengniu mounted a wide array of interactive marketing activities on three major platforms - food, sport and entertainment - to help it relay messages of living healthy and the concept of happiness to consumers.

借助全球頂級資源優勢,蒙牛持續深化「國際化」 及「數字化」的創新戰略佈局,全方位提升品牌價 值。蒙牛秉承「只為點滴幸福」的品牌理念,圍繞 [美食、運動、娛樂]三大平台展開多元化互動營 銷,將健康的生活方式、幸福的理念傳遞給消費 者。

Mengniu has been a strategic partner of China's aerospace program for 13 years, during which it has provided high quality dairy products to astronauts and aerospace workers in the country. It has kicked off an "aerospace probiotics program" and developed its proprietary BBMN68 Bifidobacterium Lactis (BL) that was taken into space in Shenzhou 11 for experiments to explore the possibilities in upgrading the nutritional value of dairy products. Mengniu launched a series of aerospace themed activities under the "Support China, Excel in Space" banner, to share with consumers the joy of the successful launch of Shenzhou 11. With the support of integrated online and offline promotions, the activities attracted tremendous

蒙牛作為中國航天事業戰略合作夥伴,13年來 持續為中國宇航員和航天工作者提供高品質乳製 品。蒙牛啟動「航天菌種計劃」,自主研發菌種「長 雙歧杆菌BBMN68」搭載神舟十一號載人航天飛船 開展太空科研,探索未來乳品營養升級的無限可 能。蒙牛開展[助力中國,牛到太空]航天主題營 銷活動,配合線下終端以及電商平台進行營銷推 廣,與消費者共享神舟十一號成功發射的喜悦, 迅速引起廣大消費者關注,強化蒙牛高科技、高





consumer attention and helped boost Mengniu's high-tech and high quality brand image. In 2016, the China Space Foundation awarded Mengniu the "Special Award for Contributions to China's Space Program", a clear recognition of Mengniu's strengths and quality in the aerospace aspect.

Mengniu and NBA China are long-standing strategic partners. The two parties have been devoted to promoting basketball culture and the healthy lifestyle of "more milk and more sports" and have cooperated closely in many areas to realize their respective brand value. In 2016, Mengniu initiated the 3V3 National University Basketball Challenge Match, which attracted participation of basketball fans in 48 universities in 12 cities. The champion team won the chance to visit the NBA overall champion, the Cleveland Cavaliers. The event has continued to elevate the influence of Mengniu among young consumers in China. During the NBA Global Game period, Mengniu and NBA China rolled out interactive activities themed "Friends for 10 years, A little happiness matters". Those activities resonated with basketball fans, bringing back for them memories about basketball and healthy living in the past decade. In addition, Mengniu was authorized to use the NBA logo on the packaging of its products and launch unique milk products in China with NBA elements incorporated in the package design to strengthen basketball fans' sense of affiliation to Mengniu.

Taking advantage of the 2016 Rio Olympics, Mengniu, together with its three sports champion ambassadors Jiao Liuyang, Wang Shun and Liu Xiang, initiated the "Tri-Champion Standards" brand proposition to support Chinese athletes taking part in the Rio Olympics. Champion mounted a large-scale marketing campaign themed "Everyone is Champion, Excel in Rio". The various marketing events put Champion's champion spirit in the news spotlight and the series of related activities that promoted sports and exercises gave consumers memorable experiences in relation to the Champion brand. Champion also cooperated with Rejoice Sport, a quality sport platform, on a running and accumulating mileage online activity, which was very well received and attracted the participation of a huge number of consumers, thus helping Champion build its champion brand image. In addition, Mengniu collaborated with Sina on a running event named "Excel in Rio, Run China", with activities organized in 100 cities nationwide featuring five nature-related themes - Blossoms, Ocean, Forest, Morning Light and Lake - to advocate exercise for all and convey its "High quality milk is definitely pure" brand value, letting participants experience the happiness of being with nature and exercising. Mengniu has married the value of sports with the pursuit of high nutritional standard in milk and is supporting consumers as a provider of nutritional dairy products.

質量的品牌形象。二零一六年,蒙牛更獲中國航 天基金會授予「中國航天事業特別貢獻獎」,蒙牛 的航天品質實力獲得高度肯定。

蒙牛借勢二零一六年里約奧運會,攜手焦劉洋、 汪順、劉湘三位冠軍代言人,啟動「三冠標準」品 牌主張,助力奧運健兒出征。冠益乳展開「全面奪 冠,牛到里約」的大型奧運營銷活動,通過新聞事 件傳播,將冠益乳的冠軍態度最大化;以一系列 豐富多彩的健身運動深化品牌體驗;同時與優質 運動平台悦動圈合作,進行線下跑步線上積累運 動里程活動,獲廣大消費者熱情參與及好評,打 造冠益乳的冠軍品牌形象。此外,蒙牛以跑步沸 騰國民,攜手新浪打造「牛到里約,跑動中國」活 動,在全國100座城市中展開,涵蓋花海、海洋、 森林、晨光、湖光五大自然主題。蒙牛通過百城 自然跑提倡全民運動生活理念,傳遞「好牛奶自然 純]的品牌價值,令參加者感受自然和運動帶來的 幸福體驗。同時,蒙牛將對牛奶營養標準的追求 融入運動價值,為消費者提供強力的營養支援。





The strategic alliance with Shanghai Disney Resort, which opened in June 2016, represented another milestone for Mengniu in taking its brand international. As the official dairy provider of Shanghai Disney Resort, Mengniu has an integrated brand presence at a variety of locations in the resort. Meanwhile, visitors from all over the world can enjoy Mengniu's quality products including milk, vogurt and ice cream in the resort. Many innovative delights are exclusively created for Shanghai Disney Resort, such as Mickey's Ice Cream Classic, Minnie's Sweet Treat and Donald's Duckburg Ice. In addition, Mengniu also launched several themed marketing campaigns with the resort, such as the "Happy Start to a Wonderful Journey" marketing activity featuring Future Star from June to July 2016 and the "A Wonderful Journey to Happy Festivals" activities between September and October 2016 to that coincided with Mid-Autumn Festival and National Day celebrations.

Innovation has been the driving force behind Milk Deluxe product upgrades, explaining its leadership in the development of premium UHT milk in China. Mengniu has redefined "premium" by enhancing the nutritional standard of all Milk Deluxe products and appointed the famous artist Chen Daoming as its ambassador, who perfectly represents its "New Nutrition Level Makes a Better Life" brand essence. Using the new media and offline activities combined, Milk Deluxe gained considerable exposure for its products and built for itself a high-end brand image that stands for "golden quality". Consumers responded very positively to Milk Deluxe's marketing efforts for its upgraded new products, with those efforts winning for the Group the "Best Integrated Social Marketing Case - Gold Award" at the "China Content Marketing Awards Ceremony Gold Award".

上海迪士尼度假區於二零一六年六月盛大開幕, 與上海迪士尼度假區建立戰略聯盟標誌著蒙牛品 牌國際化的又一里程碑。蒙牛作為上海迪士尼度 假區的官方乳品供應商,在度假區內不同位置均 呈現綜合品牌。同時,來自世界各地的遊客能在 度假區享受蒙牛高品質的牛奶、酸奶、冰淇淋等 產品。蒙牛更為上海迪士尼度假區打造多個創新 制定產品,包括米奇經典冰淇淋、米妮趣夾心冰 *淇淋、紳士唐納德蘇打冰棒*等。此外,蒙牛與上 海迪士尼度假區舉辦了多個主題營銷活動,如二 零一六年六月至七月在園區內開展「奇妙旅程,快 樂出發]未來星主題營銷活動;二零一六年九月至 十月,開展[幸福佳節,奇妙旅程]蒙牛中秋國慶 主題營銷活動。

特侖蘇一直以創新帶動產品升級,引領中國高端 UHT奶的發展。蒙牛通過提升特侖蘇全線產品營 養標準,二次定義[高端],並以著名藝術家陳道 明作為代言人,完美詮釋特侖蘇「營養新高度,成 就更好人生」的品牌內涵;結合新媒體及線下活動 製造話題,提升產品曝光率,打造「金牌品質」的 高端形象。*特侖蘇*升級新品的營銷策略獲得廣大 消費者的積極迴響,並取得「中國內容營銷盛典金 成獎」之「最佳社會化整合營銷案例獎金獎」的殊 榮。







Just Yoghurt again worked with Hunan TV, tapping into the popular prime-time variety show "Run for Time" in its second season to plant brand elements in the show setting. And, with strong ties to the show forged through its ambassador, awareness of the brand was markedly enhanced at the influence of fans of the show. At the same time, by sparking hot discussions on WeChat and Sina Weibo and interacting with consumers, the mass consumers came to appreciate the concept of "No additives, pure and delicious taste" of the brand and such appreciation turned into sales. Just Yoghurt also instilled its brand presence into the movie "The Mermaid", which won for it the "Best Video Content Marketing Case – Silver Award" at the "China Content Marketing Awards Ceremony Gold Award" in June 2016.

In June 2016, Mengniu cooperated with the Hollywood production "Independence Day: Resurgence". It demonstrated innovation in product development and created "Mengniu Moon Milk", which was seamlessly embedded in the movie, taking cooperation between Chinese brands and Hollywood movies to a new height. In addition, Mengniu embarked on a series of comprehensive online and offline movie-themed communications, which successfully grabbed the attention of young consumers and also strengthened the high-tech and high quality image of Mengniu's products befitting for consumption by Chinese astronauts. Through perfect integration of Mengniu Moon Milk with the movie and entertainment resources, Mengniu's "Independence Day: Resurgence" integrated marketing program won the "2016 Best Innovative Marketing Award - Gold Award 2016" at the China Innovative Marketing Award, the "Annual Marketing Communication - Case Award" and "Innovative Interaction - Gold Award" at the China Advertising Great Wall Awards - Advertisers Awards, the "Non-alcohol and Noncarbonate Beverage Bronze Award" and "Single Effect Interactive Communication Bronze Award" at the Greater China Effie Awards and other awards in 2016.

Mengniu organized a charitable campaign named "Salute to Great Parents" that echoed with the focus of its *Awakening Youth Milk* brand on the nutrition and health of the middle-aged and elderly. The campaign had the support of ambassadors including

*純*甄與湖南衛視再度合作,以王牌綜藝節目《全員加速中》第二季刷新娛樂營銷的新高度,將品牌元素通過多種形式植入場景模式,並通過代言人深度鄉定節目,實現幾何擴散的粉絲影響力,品牌認知度得以顯著提升。與此同時,透過微信、品牌認知度得以顯著提升。與此同時,透過微信、新浪微博創造熱話,與消費者構建互動體驗,使消費者對「不添加的純真好味道」的品牌理念產生共鳴,並引導購買,帶動產品銷售。純甄還通過《美生,並引導購買,帶動產品銷售。純甄還通過《美人魚》電影植入品牌氣質,於二零一六年六月榮獲「中國內容營銷盛典金成獎」之「最佳影視內容營銷案例獎銀獎」。

二零一六年六月,蒙牛與好萊塢電影《獨立日:捲 土重來》全方位深度合作,將產品創意化展現,打 造出「Mengniu Moon Milk(蒙牛月球牛奶)」,自 然貼切地將產品融入電影情節,將中國品牌與好 萊塢大片的合作提升到新高度。此外,蒙牛圍繞 電影主題開展一系列線上線下全方位傳播,成功 吸引年輕消費者關注,更深化蒙牛產品作為中國 航天員專用乳製品的高科技、高品質形象。憑藉 Mengniu Moon Milk與電影娛樂資源的完美融合, 蒙牛《獨立日:捲土重來》整合營銷項目在二零 一六年榮獲由「中國創新營銷大獎」頒發的「2016 年度最佳行業創新營銷案例獎-金獎」、由「中國 廣告長城獎廣告主獎」頒發的「年度營銷傳播一案 例獎」及「創意互動一金獎」以及由「大中華區艾菲 獎」頒發的「飲料非酒水非碳酸類銅獎」及「單一影 響互動傳播銅獎」等多個獎項。

蒙牛依托旗下專注中老年營養健康的*煥輕*品牌開展「致敬偉大」關愛父母公益活動,邀請明星代言人、社會精英及本集團內不同崗位的蒙牛人為該活動代言,通過社交媒體上的廣泛傳播提升*煥輕* 





# 444

# Management Discussion and Analysis 管理層討論及分析

celebrities, social elites and staff members of Mengniu in different positions. And, through the social media, this campaign was widely publicized and the *Awakening Youth Milk* brand gained vigor and fame, while encouraging more people to care about their parents. Furthermore, the *Awakening Youth Milk* brand has also integrated the resources of the Chinese national swimming team, with the products supplied to the parents of the swimming team members and the coaches, showing Mengniu's care for the heroes behind the "champions" and highlighting the brand spirit and character of *Awakening Youth Milk*.

品牌的活躍度和美譽度,喚起更多人一起關愛父母。同時,*煥輕*品牌還整合國家游泳隊資源,通過為游泳隊員的父母及教練專供*換輕*產品,關注「冠軍」背後的英雄,傳遞*煥輕*品牌態度及專屬產品屬性。

Mengniu was the title sponsor of "Chef Nic", a leading food variety show that boasts high rating nationwide, for two years in a row. The program through delicious foods inspires people to "live the essence of life" and Mengniu through the program advocated the "Healthy Intestines Keep You Young" brand proposition of *Yoyi C* encouraging people to live healthy and happy and setting a new standard for the pursuit of quality living. The *Yoyi C* brand was incorporated into the show in various forms, and was complemented with interactive marketing via both online and offline communications. *Yoyi C* also made use of different social media platforms to roll out a series of interactive activities surrounding highlights of the show for fans, aiming to boost its brand influence.

蒙牛連續兩年冠名高收視率的綜藝美食節目《十二道鋒味》,通過美食啟動人們「活出鋒味」的生活感悟,提倡優益C「腸活動,常年輕」的健康樂活的生活主張,刷新人們對質量生活的追求。蒙牛在節目中多元化植入優益C品牌,聯同線上線下雙向傳播,實現互動營銷。同時,借助不同社交媒體平台,優益C為節目粉絲們推出一系列圍繞節目亮點的互動活動,與消費者構建互動體驗,提升優益C的品牌影響力。

Suan Suan Ru became the title sponsor of "Super Girl" in 2016. With classic IP as its vehicle, Mengniu explored new online marketing approaches in association with the reality show in the new Internet era. Suan Suan Ru was the first in the industry to adopt the one barcode per pack technology to connect product marketing with the voting activities of "Super Girl", forging close ties between the product and the program and stimulating actual sales. At the same time, offline caravan roadshows were presented bringing with it the contestants to communicate with brand consumers, turning fans of the show into patrons of the brand and in turn driving sales. That was a new example of cooperation between reality shows and brands in the new Internet era.

二零一六年蒙牛酸酸乳冠名《超級女聲》,搭載經典IP,通過全新互聯網時代的真人秀節目進行互聯網化新探索。酸酸乳在行業中首次採用一包一碼技術,打通產品銷售及超女投票活動,將產品與活動深度結合,使品牌營銷活動切實拉動銷售;同時開展線下大篷車路演,將選手送到線下,與品牌消費者深度交流,將活動粉絲轉換為品牌消費者,拉動終端銷售,創造了互聯網化真人秀與品牌合作的新案例。

Future Star is the first milk product designed specifically for kids in China. In cooperation with the movie "Ice Age: Collision Course", it introduced the Ice Age limited edition packaging and engaged a host of different channels, including video and print, for marketing, building its premium image as a quality brand that helps children grow healthily. The movie with ice and coolness as elements also gave marketing leverage to Mengniu's Ice+ products. The Group put out Ice Age limited edition Ice+ products and mounted a variety of supportive promotion that succeeded in catching the eyes of many fans of the movie. It offered consumers soothingly cool products in the hot summer and received commendation from the partner.

未來星作為中國第一款專業兒童牛奶,攜手電影《冰川時代5:星際碰撞》強勢合作,推出冰川時代版限量包裝,進行視頻及平面媒體相結合的多渠道傳播,打造助兒童健康成長的優質品牌形象。蒙牛並乘勝追擊,貼合電影《冰川時代5:星際碰撞》受眾,藉著電影的冰涼元素與冰+產品賣點緊密結合,推出冰川時代限量版冰+產品並精準展開豐富多彩的宣傳活動,引發大量粉絲關注,為消費者在炎夏帶來無限冰爽體驗,並獲得合作方的讚賞。





Based on consumer Big Data research findings, Mengniu and JD upgraded strategic cooperation and jointly created the new brand *Tianxiaohai* that has unique Internet genes. The "Advisor Office of the *Tianxiaohai*" was set up online which kept coming up with interesting marketing topics and events and, via live shows featuring Jiang Jinfu, daily humorous Weibo and WeChat messages and videos, etc., communicated with and touched the heart of young consumers from various aspects. With humor and a sense of ease, the marketing activities helped publicized the positive and optimistic "Drink Sweet, Be Happy" life attitude.

The first high quality "Internet milk" (sold exclusively online) – Hi Milk which Mengniu launched jointly with its "Star Partner" the singer group Yu Quan contains 3.6g of lactoprotein per 100ml of milk. The product harvested tremendous success in IP customized marketing in 2016. Special packaging was launched respectively for the "Angry Birds" animated movie, the movie adapted from the best-selling book "Time Raiders" and the launch of the Logitech mouse, which were all hailed high among consumers. Hi Milk garnered many international honors in 2016, including two awards – "Best Dairy Product" and "Best Packaging of Dairy Products" – at the 10th Global Dairy Congress, and the "iF Product Design Award" dubbed the Oscar in the product design field, symbolizing the high acclaims Mengniu enjoys internationally for its innovative product designs.

Mengniu will continue to put consumers first and, through innovative marketing, rally the support of consumers to its brand value building efforts, thereby create for itself a more forward-looking and younger brand image.

## **Sales Channels**

Mengniu pushed forward with pragmatism the reform direction that emphasizes "vertical flattening, horizontal integration, function optimization and enhancement of sales regions", strengthened its RTM project and created an operation mode centered around distributors and developed together by distributors, sales companies and the CBU. With role and responsibility system improved and management mechanism implemented, the regional entities set up were able to fully deliver their functions. By increasing the number of its business representatives and distributors and employing system tools to standardize operations, Mengniu was able to carry out standardized management throughout its retail network. Furthermore, through establishing direct sales teams and strengthening their capacities in serving point-of-sale directly, Mengniu has been gradually boosting point-of-sale control and its core competitiveness, giving it a solid foundation for building an omni-channel delicacy management system.

依托消費者大數據研究,蒙牛與京東升級戰略合作,共同創出具獨特互聯網基因的新品牌一甜小嗨。運用線上營運模式,打造「甜小嗨解憂事務所」,不斷製造趣味營銷話題和事件,通過蔣勁夫系列直播、日常搞笑微博微信及視頻等優質內容,多維度與年輕消費者進行情感溝通,以輕鬆幽默手法傳播「喝點甜的,小嗨一下」的積極樂觀的生活態度。

蒙牛攜手「明星合夥人」歌手組合羽泉聯合推出的首款高質量互聯網牛奶嗨Milk純牛奶,每100毫升富含3.6克乳蛋白,並於二零一六年在IP定制化營銷方面大放異彩,與電影《憤怒的小鳥》、暢銷小説《盗墓筆記》改編的電影以及羅技滑鼠分別推出了聯合制定包裝,受到消費者的廣泛認可與歡迎。嗨Milk純牛奶於二零一六年榮膺多項國際殊樂,包括由第十屆全球乳製品大會頒發的「最佳乳品」和「最佳乳品包裝」兩大獎項,以及素有產品設計界奧斯卡之稱的「iF產品設計獎」,標誌著蒙牛創新的產品設計獲國際市場的高度評價。

蒙牛將繼續以消費者為中心,通過營銷模式的創新,拉動消費者一同打造品牌的核心價值,打造 更具前瞻性和年輕化的品牌形象。

## 銷售渠道

蒙牛務實推進「縱向扁平、橫向整合、完善職能、做實大區」的變革方向,強化RTM項目,全力打造 以經銷商為主體,經銷售公司、CBU共費 發展的運營模式。建立區域實體公司,完善整體系,落實管理機制,充分發揮區域實體公司實體。 體系,落實管理機制,充分發揮區域實體公司實體, 一體不能,對零售網點實行標準的系 於工具進行標準化作業,對零售網點實行標團的系 於工具進行標準化作業,對零售網點實行標團化 及一體化管理。此外,通過建立直營銷售團逐步, 培養團隊直接服務零售終端的能力,該中 等售終端的掌控力,打造市場核心優勢 蒙牛全渠道精細化管理體系奠下穩固的基礎。



#### Management Discussion and Analysis 管理層討論及分析

Mengniu uses the WSP project to manage sales personnel's work at the point-of-sale, applying a closed-loop management system that covers from objective setting to sales execution. The project performs such functions as standardizing sales visits, setting parameters for management of employee attendance, guiding target management, carrying out standardized management, and collecting and analyzing real-time point-of-sale data. Armed with the advantages of access to basic information and data and having standardized operational procedures, WSP helps connect the relevant functions of different business segments in the internal operation of the sales system, and as such contributes to channel management upgrade and the professional, regulated, standardized and integrated management of the overall system platform. The WSP project has been promoted by Mengniu in full scope to sales companies and the CBUs.

蒙牛運用WSP項目管理終端銷售人員在終端售點的作業,從目標到銷售全過程採用閉環式管理。 其功能包括實行標準拜訪步驟、規範考勤管理、 指導指標管理,開展標準化管理以及對終端實實 進行準確的數據收集及統計分析。WSP統一基礎 信息數據和標準化作業流程的優勢,有助於與互通銷售系統內部運營中各項業務模塊, 與互通銷售系統內部運營中各項業務模塊, 集道管理升級,實現整體系統平台專業化、規範 化、標準化及一體化管理。現時,蒙牛已在銷售 公司及CBU全面推廣WSP項目。

By enhancing the overall Key Account ("KA") management structure, Mengniu has enabled closer exchange and communication among the different parties in three-tier organizational structure - the client teams at the headquarters, key account teams at sales regions and the distributor KA teams. Mengniu has established a customer data analysis platform for major point-of-sale of the key accounts, by which it closely monitored each point-of-sale of major customers and product delivery rate data, giving it a full grasp of and control on sales progress at each outlet and also boosting its responsiveness to changes in consumer demand, as well as linking it seamlessly with retailers. The platform also provided reference for effective sales decision making for achieving sales targets. In addition, Mengniu adopted differentiated marketing strategies, launching products and marketing activities customized according to the characteristics of major customers, thus created new growth opportunities in line with local conditions. By forming strategic alliance with major retailers, Mengniu was able to direct limited resources to key markets and product categories, building together with retailers a win-win platform for the business ecosystem. At the same time, Mengniu has kicked off in full scale an enhancement program for the convenience store sales channel pinpointing such areas as product structure, pricing system, delivery logistics, customization and marketing.

通過全面提升關鍵客戶管理架構(Kev account, 簡稱「KA」), 蒙牛加強總部客戶經理、大區重點 客戶專員及經銷商KA團隊的三層級組織緊密交 流。蒙牛搭建重點零售客戶售點數據分析平台, 緊密監控重點客戶每個零售點及到貨率數據,全 面掌控賣場銷售進度,提升應對消費者需求變化 的能力,實現與零售商無縫對接;同時為銷售決 策提供依據,助力達成銷售目標。此外,蒙牛執 行差異化營銷策略,針對各個重點零售客戶的不 同特點,推出定制產品和營銷活動,通過多元化 的營銷方式因地制宜打造新的增長機會。透過與 重點零售商構建「零供戰略聯盟」, 蒙牛將有限資 源投入到重點市場和品類中,共同打造生態圈的 合作共贏平台。同時,蒙牛全面啟動便利店渠道 銷售提升項目,從產品結構、價格體系、物流配 送、定制化、粉絲營銷等多方面實施改善計劃。





With an appreciation of the power of the Internet, Mengniu is forging ahead with expanding e-commerce sales channels and connecting with consumers through all possible means. During the year, Mengniu consolidated its business layout on quality e-commerce platforms and signed strategic cooperation agreements with Tmall and JD. Currently, its products are sold on all major e-commerce platforms in China including Tmall, JD, Yhd.com, Suning and Womai.com. In 2016, Mengniu recorded outstanding results on e-commerce platforms. Thanks to well-tailored traffic plans and marketing efforts to zest up demands, Mengniu attracted considerable consumer attention during the "Double 11" period, achieving sales totaling near RMB100 million, and snatched the top spot in sales on major e-commerce platforms such as Tmall and JD.



Mengniu has been expanding its overseas business footprint actively. It now sells products in oversea markets such as Hong Kong, Macau, Mongolia, Myanmar and Singapore. The room temperature products included Pure Milk, Low-Fat High Calcium Milk, Milk Deluxe, Fruit Milk Drink, Just Yoghurt; and the chilled products included mainly Yoyi C, and ice cream product brands such as Deluxe, Suibian and Mood for Green, etc. Mengniu further adjusted its product structure and carried forward the introduction of chilled products and ice cream products into the market. Also, Mengniu increased product exposure and stimulated sales by employing diverse and innovative promotion activities. It achieved good sales performance in Hong Kong and Macau, and other overseas markets during the year.

蒙牛積極佈局海外業務版圖,產品現已涵蓋香港、澳門、蒙古、緬甸及新加坡等海外市場。常溫產品包括純奶、低脂高鈣奶、特侖蘇、真果粒、純甄;低溫產品主要為優益C;冰淇淋產品包括蒂蘭聖雪、隨變、綠色心情等。蒙牛進一步推動產品結構的調整,推進低溫品類和冰淇淋產品上市;同時透過展開多元創新的營銷推廣,增加品牌曝光度,成功拉動銷售,年內港澳及海外銷售表現理想。

#### **FINANCIAL REVIEW**

#### Revenue

Benefiting from the upgrade in product structure and brands, and active promotion and marketing efforts, the Group's total revenue for 2016 was RMB53,779.3 million (2015: RMB49,026.5 million), representing an increase of 9.7% year-on-year. Excluding Yashili, the Group's revenue increased by 10.2% to RMB51,576.0 million (2015: RMB46,814.7 million). Products with greater contributions to revenue growth were *Milk Deluxe, Just Yoghurt* and *Mengniu Pure Milk*.

#### 財務回顧

收入

受益於產品結構及品牌升級及積極營銷推廣,本集團二零一六年總收入為人民幣537.793億元(二零一五年:人民幣490.265億元),同比增長9.7%。不含雅士利,本集團收入增加10.2%至人民幣515.760億元(二零一五年:人民幣468.147億元)。對收入增幅貢獻較大的產品為特侖蘇、純數及蒙牛純牛奶。



#### **Gross Profit**

With the declined average price of raw milk during the year and continued optimization of product mix, the Group's gross profit for the year increased to RMB17,635.4 million (2015: RMB15,375.5 million) and gross profit margin increased by 1.4 percentage points to 32.8% as compared with last year (2015: 31.4%). Excluding Yashili, the Group's gross profit was RMB16,583.7 million (2015: RMB14,242.4 million), while gross profit margin increased by 1.8 percentage points year-on-year to 32.2%.

#### **Operating Expenses**

To cope with market competition, the Group implemented proactive channel expansion strategies and invested more heavily on branding. The Group also recognized an impairment provision on goodwill relating to milk powder product business, a non-cash expense, during the year. As such, its operating expenses increased to RMB18,757.3 million (2015: RMB13,248.9 million), representing an increase to 34.9% (2015: 27.0%) of the Group's revenue. Excluding Yashili's operating expenses and the impairment of goodwill, the Group's operating expenses were RMB14,731.2 million (2015: RMB11,883.1 million), representing 28.6% of its revenue (2015: 25.4%).

Selling and distribution expenses for the year increased by 22.3% to RMB13,435.2 million (2015: RMB10,985.0 million), representing an increase of 2.6 percentage points to 25.0% (2015: 22.4%) of the Group's revenue. Excluding Yashili, the selling and distribution expenses of the Group were RMB12,264.2 million (2015: RMB9,872.6 million), representing 23.8% of its revenue (2015: 21.1%), an increase of 2.7 percentage points year-on-year.

Advertising and promotion expenses included in selling and distribution expenses, for the year increased by 30.6% to RMB5,333.7 million (2015: RMB4,085.1 million), representing an increase to 9.9% (2015: 8.3%) of the Group's revenue. Excluding Yashili, the Group's advertising and promotion expenses increased by 35.1% to RMB4,835.5 million (2015: RMB3,578.2 million), representing 9.4% of its revenue (2015: 7.6%), an increase of 1.8 percentage points year-on-year.

As Yashili recorded a loss during the year and took into consideration the operating condition and financial performance of Yashili in recent years, the Group recognized an impairment provision of RMB2,253.8 million against the goodwill recorded in the related milk powder product business during the year (2015: nil).

Excluding the impairment of goodwill, administrative and other operating expenses increased by 35.5% to RMB3,068.2 million (2015: RMB2,263.8 million), representing an increase to 5.7% (2015:

#### 毛利

由於年內原奶平均價格下調和產品結構持續優化,本集團年內毛利升至人民幣176.354億元(二零一五年:人民幣153.755億元),毛利率較去年上升1.4個百分點至32.8%(二零一五年:31.4%)。不含雅士利,本集團毛利為人民幣165.837億元(二零一五年:人民幣142.424億元),毛利率為32.2%,同比上升1.8個百分點。

#### 經營費用

因應市場競爭,本集團採取積極的渠道推廣和品牌投入策略,加上年內對相關奶粉產品業務的商譽進行減值撥備(非現金費用),使經營費用升至人民幣187.573億元(二零一五年:人民幣132.489億元),佔本集團收入比例升至34.9%(二零一五年:27.0%)。不含雅士利的經營費用及商譽減值,本集團經營費用為人民幣147.312億元(二零一五年:人民幣118.831億元),佔其收入28.6%(二零一五年:25.4%)。

年內銷售及經銷費用上升22.3%至人民幣134.352 億元(二零一五年:人民幣109.850億元),佔本集團收入比例上升2.6個百分點至25.0%(二零一五年:22.4%)。不含雅士利,本集團的銷售及經銷費用為人民幣122.642億元(二零一五年:人民幣98.726億元),佔其收入23.8%(二零一五年:21.1%),同比上升2.7個百分點。

年內,計入銷售及經銷費用的廣告及宣傳費用上 升30.6%至人民幣53.337億元(二零一五年:人民 幣40.851億元),佔本集團收入比例上升至9.9% (二零一五年:8.3%)。不含雅士利,本集團廣告 及宣傳費用上升35.1%至人民幣48.355億元(二零 一五年:人民幣35.782億元),佔其收入9.4%(二 零一五年:7.6%),同比增加1.8個百分點。

由於雅士利年內錄得虧損,並考慮雅士利近年的經營狀況和財務表現,本集團於年內確認與相關奶粉產品業務的商譽減值撥備人民幣22.538億元(二零一五年:零)。

扣除商譽減值,行政及其他經營費用上升35.5%至 人民幣30.682億元(二零一五年:人民幣22.638億元),佔本集團收入比例升至5.7%(二零一五年:





4.6%) of the Group's revenue. The increase was mainly attributable to the inclusion of the costs arising from underutilized production capacity of certain milk powder plants during the year and the increase in staff costs. Excluding Yashili, the Group's administrative and other operating expenses were RMB2,466.9 million (2015: RMB2,010.5 million), representing 4.8% of its revenue (2015: 4.3%), an increase of 0.5 percentage points year-on-year.

#### **Profit from Operating Activities and Net Profit or Loss**

As a result of i) the loss recorded by Yashili during the year and the impairment of goodwill of the Group; ii) the optimization of raw milk powder inventory level including selling excessive quantity at market price; and iii) a significant loss incurred by an associate during the year, the EBITDA of the Group decreased by 77.4% to RMB956.0 million (2015: RMB4,229.9 million), and the EBITDA margin declined to 1.8% (2015: 8.6%). Excluding Yashili and the impairment of goodwill, the EBITDA of the Group was RMB3,524.7 million (2015: RMB4,228.7 million), with the EBITDA margin decreased to 6.8% (2015: 9.0%).

Loss attributable to owners of the Company amounted to RMB751.2 million (profit attributable to owners of the Company in 2015: RMB2,367.3 million). Basic loss per share was RMB0.193 (basic earnings per share in 2015: RMB0.609). Excluding Yashili and the impairment of goodwill, profit attributable to owners of the Company was RMB1,686.9 million (2015: RMB2,331.0 million), representing a decrease of 27.6% year-on-year.

#### **Income Tax Expenses**

The loss before tax of the Group in 2016 was RMB461.4 million (2015: profit before tax of RMB3,030.2 million), while the income tax expense was RMB351.4 million (2015: RMB510 million). It was mainly due to the impairment loss of goodwill amounting to RMB2,253.8 million being a non-deductible item.

Excluding the impairment of goodwill, the effective income tax rate of the Group for 2016 was 19.6% (2015: 16.8%), increased by 2.8 percentage points year-on-year, mainly due to the contribution of Yashili and a major associate turned from profit last year to loss during the year. Excluding Yashili and impairment of goodwill, the effective income tax rate of the Group was at 17.2%, which was comparable with last year (2015: 17.1%).

#### **Capital Expenditure**

As of 31 December 2016, the capital expenditure ("CAPEX") of the Group was RMB4,352.5 million (2015: RMB3,026.9 million), increased 43.8% year-on-year. The CAPEX consisted of expenditure that were spent on building new and modifying existing production facilities and related investment amounting to RMB3,037.5 million, purchasing biological assets amounting to RMB230.8 million and addition of equity investment (including

4.6%)。升幅主要由於計及部份奶粉工廠年內產能使用率不足而產生的費用及僱員成本增加所致;不含雅士利,本集團行政及其他經營費用人民幣24.669億元(二零一五年:人民幣20.105億元),佔其收入4.8%(二零一五年:4.3%),同比上升0.5個百分點。

#### 經營業務利潤及淨損益

因i)雅士利年內錄得虧損及本集團對商譽進行減值:ii)原料奶粉庫存優化措施,包括以市價出售多餘的存貨:及iii)聯營公司年內大幅虧損,本集團息稅折舊攤銷前利潤(EBITDA)下降77.4%至人民幣9.560億元(二零一五年:人民幣42.299億元),EBITDA利潤率降至1.8%(二零一五年:8.6%);不含雅士利及商譽減值,本集團EBITDA為人民幣35.247億元(二零一五年:人民幣42.287億元),EBITDA利潤率降至6.8%(二零一五年:9.0%)。

本公司擁有人應佔虧損為人民幣7.512億元(二零一五年本公司擁有人應佔利潤:人民幣23.673億元)。每股基本虧損為人民幣0.193元(二零一五年每股基本盈利:人民幣0.609元)。不含雅士利及商譽減值,本公司擁有人應佔利潤為人民幣16.869億元(二零一五年:人民幣23.310億元),同比下降27.6%。

#### 所得税支出

本集團於二零一六年的稅前虧損為人民幣4.614億元(二零一五年:稅前利潤為人民幣30.302億元),而所得稅支出為人民幣3.514億元(二零一五年:人民幣5.10億元),主要由於商譽減值虧損人民幣22.538億元為不可抵扣稅的項目。

扣除商譽減值,本集團二零一六年所得税有效税率為19.6%(二零一五年:16.8%),同比上升2.8個百分點,主要由於雅士利及一間主要聯營公司對本集團的貢獻從去年的利潤轉為今年的虧損。不含雅士利及商譽減值,本集團所得稅有效稅率為17.2%(二零一五年:17.1%),與去年相若。

#### 資本支出

截至二零一六年十二月三十一日止,本集團資本支出(「資本支出」)為人民幣43.525億元(二零一五年:人民幣30.269億元),同比上升43.8%;資本支出用於新建和改建生產設備及相關投入,達人民幣30.375億元;購入生物資產達人民幣2.308億元;及新增股權投資(包括多美滋中國)達人民幣10.842億元。不含雅士利,本集團資本支出為人



Dumex China) amounting to RMB1,084.2 million. Excluding Yashili, the CAPEX of the Group was RMB3,365.2 million (2015: RMB2,682.2 million).

#### Working Capital, Financial Resources and Capital Structure

As of 31 December 2016, the Group's net cash inflow from operating activities increased to RMB4,512.9 million (2015: RMB1,909.2 million), primarily due to (i) a significant decrease of raw materials inventories; (ii) an increase of trade payables; and (iii) an increase of other payables.

As at 31 December 2016, outstanding bank loans and bonds of the Group decreased to RMB8,587.6 million (31 December 2015: RMB11,050.3 million), of which bank loans amounted to RMB3,045.4 million (31 December 2015: RMB6,080.8 million) were repayable within one year. More than 60% of the bank loans and bonds were fixed interest-bearing loans. Excluding Yashili, the outstanding bank loans and bonds of the Group were RMB7,444.5 million (31 December 2015: RMB10,388.6 million).

Net borrowings (total amount of bank loans and bonds net of cash and bank balances) of the Group as at 31 December 2016 were RMB2,517.5 million (31 December 2015: RMB3,119.0 million). Excluding Yashili, the net borrowings of the Group were RMB3,017.2 million (2015: RMB4,938.7 million).

The Group's total equity as at 31 December 2016 was RMB25,503.7 million (31 December 2015: RMB26,615.2 million). Its debt-to-equity ratio (total amount of bank loans and bonds over total equity) was 33.7% (31 December 2015: 41.5%).

Finance costs of the Group for 2016 were RMB293.7 million (2015: RMB318.6 million), accounting for about 0.5% of the revenue (2015: 0.6%). Excluding Yashili, finance costs of the Group were RMB274.9 million (2015: RMB301.0 million), accounting for 0.5% of the revenue excluding that of Yashili (2015: 0.6%), decreased by 0.1 percentage points year-on-year.

#### **Share Repurchase**

The Group has full confidence in its long term development. To enhance its shareholder base and value, the Group repurchased in the open market a total of 6,116,000 ordinary shares of the Company, in six batches at the average price of HK\$11.09 per ordinary share or a total consideration of RMB58.1 million during the year.

民幣33.652億元(二零一五年:人民幣26.822億 元)。

#### 營運資金、財務資源及資本架構

截至二零一六年十二月三十一日止,本集團經營 業務所產生的現金淨流入增至人民幣45.129億元 (二零一五年:人民幣19.092億元),主要由於(i) 原材料庫存大幅減少;(ii)應付賬款增加;以及(iii) 其他應付款項增加。

於二零一六年十二月三十一日,本集團的未償還 銀行貸款及債券減至人民幣85.876億元(二零一五 年十二月三十一日:人民幣110.503億元),其中 一年內償還的銀行貸款為人民幣30.454億元(二零 一五年十二月三十一日:人民幣60.808億元)。超 過六成銀行貸款及債券按固定利率計算。不含雅 士利,本集團尚未償還銀行貸款及債券為人民幣 74.445億元(二零一五年十二月三十一日:人民幣 103.886億元)。

本集團於二零一六年十二月三十一日的淨借貸(銀 行貸款及債券總額扣除現金及銀行存款)為人民幣 25.175億元(二零一五年十二月三十一日:人民幣 31.190億元)。不含雅士利,本集團之淨借貸為人 民幣30.172億元(二零一五年:人民幣49.387億 元)。

本集團於二零一六年十二月三十一日的總權益為 人民幣255.037億元(二零一五年十二月三十 日:人民幣266.152億元)。債務權益比率(銀行貸 款及債券總額除以總權益)為33.7%(二零一五年 十二月三十一日:41.5%)。

本集團於二零一六年的融資成本為人民幣2.937億 元(二零一五年:人民幣3.186億元),佔收入比重 約0.5%(二零一五年:0.6%)。不含雅士利,本集 團融資成本為人民幣2.749億元(二零一五年:人 民幣3.010億元),佔不含雅士利收入的0.5%(二 零一五年:0.6%),同比下降0.1個百分點。

#### 股份購回

本集團對其長遠發展充滿信心,為強化其股東基 礎和價值,本集團於年內分別六次在公開市場購 回股份,共購回6.116.000股普通股份,總代價為 人民幣58.1百萬元,平均購回價為每股普通股份 11.09港元。





#### **Products**

In 2016, Mengniu continued to focus on key products, optimize product mix and innovate in product development and packaging. By undertaking Big Data-based precision marketing research, Mengniu was able to gauge the fine needs of consumers and quickly customize products and contents accordingly with precise input. Taking advantage of the flexibility of the digital media, it promoted the Mengniu brand and sales and enhanced the interaction between consumers and the brand, which has helped improve the brand's reputation.

#### 產品

二零一六年,蒙牛持續聚焦重點產品,優化產品結構,在產品及包裝上持續創新。通過大數據精準營銷研究,洞察消費者細分需求,快速制定產品和內容,實現精準投放。利用數字媒體靈活敏捷的優勢,在品牌推廣及營銷上,加強消費者與品牌的互動體驗,提高蒙牛的品牌美譽度。

| Product<br>category<br>產品品類 | Financial performance Highlights 財務表現 動向  |        |
|-----------------------------|---|--------|
| <b>Liquid milk</b><br>液態奶   | Revenue amounted to RMB48,102.9 million (2015: RMB43,326.6 million), accounting for 89.4% of the Group's total revenue 88.4%) 收入為人民幣481.029億元(二零一五年:人民幣433.266億元), 佔本集團總收入的89.4%(二零一五年:88.4%) | (2015: |
|                             | D   |        |

UHT milk UHT奶 Revenue amounted to RMB23,851.9 million (2015: RMB21,364.5 million), accounting for 49.6% of the liquid milk segment revenue (2015: 49.3%) 收入為人民幣238.519億元(二零一五年:人民幣213.645億元)·佔液態奶收入49.6%(二零一五年:49.3%)





- The new Milk Deluxe products, upgraded and in new packaging, which contain 3.6g of quality lactoprotein and 120mg of original calcium per 100ml of milk, are leader in the development of high-end UHT milk in China. Milk Deluxe's new ambassador, the famous artist Mr. Chen Daoming is a perfect representation of the "New Nutrition Level Makes a Better Life" essence of the brand
- 特侖蘇全新升級產品及包裝,每100毫升牛奶蘊含3.6克優質乳蛋白和120 毫克原生高鈣,引領中國高端UHT奶的發展。同時,以著名藝術家陳道明 先生作為新任代言人,完美詮釋*特侖蘇*「營養新高度,成就更好人生」的品 牌內涵
- Miao Miao Kid Growth Milk in the Future Star series contains fortified calcium, iron and zinc as well as probiotics, conducive to the healthy growth of children. During the year, the series cooperated with the movie "Ice Age: Collision Course", releasing limited edition Ice Age packaging to help build the image of a quality brand dedicated to fostering the healthy growth of children
- 未來星系列的妙妙兒童成長牛奶,擁有鈣鐵鋅及益生元等營養配方,成就 千萬孩子的健康成長。年內,未來星還與電影《冰川時代:星際碰撞》合 作,推出冰川時代限量版包裝,打造助兒童健康成長的優質品牌形象





**Financial performance** 財務表現

發售





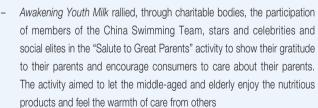
XinYangDao tied in promotion with the movie "Warcraft", complementing it with a limited edition milk product sold in Tmall for fans of the movie. In addition, the brand was planted in the TV drama "The Mystic Nine" of Iqiyi innovatively, tapping into hot talks among the consumers to interact with the audience and drive sales

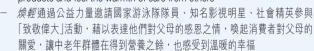
戰略性的意義;電影主題限量版*蒙牛純牛奶*於電影首映日在天貓商城正式

*新養道*與電影《魔獸》展開合作,為魔粉專門定制限量版包裝牛奶於天猫發 售;同時,於愛奇藝電視劇《老九門》以富創意方式進行品牌植入,利用社 會化的話題與觀眾進行互動,拉動產品銷售



- Mengniu worked with the "Star partner" singer group Yu Quan to launch the first high-quality "Internet milk" (sold exclusively online) - Hi Milk. The product contains 3.6g of lactoprotein per 100ml of milk, which is 20% higher than the international standard
- 蒙牛攜手[明星合夥人]歌手組合羽泉聯合推出首款高質量互聯網牛奶一嗨 Milk純牛奶,每100毫升牛奶的乳蛋白含量達3.6克,高出國際標準20%

















#### Product category Financial performance **Highlights** 財務表現 Milk beverages Revenue amounted to RMB9,380.2 million (2015: Fruit Milk Drink took on new thematic packaging designs, allowing it to 乳飲料 RMB10,434.7 million), accounting for 19.5% of the leverage such broadcast channels as TV dramas, variety shows and liquid milk segment revenue (2015: 24.1%) Internet videos to publicize the "Milk + Fruit Pulps, Natural and Fun" brand 收入為人民幣93.802億元(二零一五年:人民幣 attitude 104.347億元),佔液態奶收入19.5%(二零一五年: *真果粒*進行主題促銷版包裝切換,透過電視劇、綜藝、網絡視頻等傳播渠 24.1%) 道進行高密度傳播活動,傳達「牛奶+果粒,自然有樂趣」的品牌態度 Yoyi C upholds the brand motto of "Healthy Intestines Keep You Young" and is firmly founded on its offer of "30 billion live bacteria C" and "the only bacteria authorized by Denmark Chr. Hansen". It has built itself into a leading brand among functional beverages that contain active probiotics. During the year, Yoyi C launched an innovative cross-segment product - Live Tea, which integrates the exotic and unique characteristics of tea - Indian red and Longiing green - with probiotics, a combination of two very different flavors. A special edition packaging for the products 30017 was launched to complement the movie "Batman v Superman: Dawn of Justice". Yovi C also introduced to the market a low sugar version of the sea salt and lemon flavor drink that contains quality sea salt from Australia and 30 billion live bacteria C. With a lower sugar content and added micronutrients, it promises to taste better and be more health-enhancing for consumers *優益C*堅持「陽活動,常年輕」的品牌主張,立足「活的300億活力C菌」及 「丹麥科漢森唯一授權菌種」,打造活性乳酸菌功能飲料領導品牌。年內, *優益C*推出跨界創新產品活茶系列,融合了異域特色的印度紅茶以及獨特 質量的龍井綠茶,將茶飲料和乳酸菌飲料兩種看上去截然不同的口味合二 為一,同時借勢華納電影《蝙蝠俠大戰超人:正義黎明》推出定制包裝。優 益C還推出減糖型海鹽檸檬口味,甄選澳洲海鹽,蘊含有300億活的活力C 菌、在降低糖分的同時添加微量元素、為消費者帶來更多健康和美味 Yogurt Revenue amounted to RMB14,870.8 million Just Yoghurt is made with strictly selected quality milk from exclusive 酸奶 (2015: RMB11,527.4 million), accounting for 30.9% of farms and fermented with bacteria imported from Denmark. It has a pure the liquid milk segment revenue (2015: 26.6%) and simple taste and is high in nutrients, hence suitable for all members in 收入為人民幣148.708億元(二零一五年: a family. Just Yoghurt again worked with the variety show "Run for Time" 人民幣115.274億元),佔液態奶收入30.9% of Hunan TV and had its brand presence instilled into the movie "The (二零一五年:26.6%) Mermaid" to promote the brand concept of "Good taste, no additives" *純甄*酸牛奶嚴選優質牧場奶源,進口丹麥菌種發酵,口味簡單純淨,具有 豐富營養,適合全家人飲用。通過冠名湖南衛視《全員加速中》及自然植入

電影《美人魚》,傳遞品牌[好味道,不添加]的純淨主張





**Financial performance** 財務表現

# 動向







Ice Cream 冰淇淋

Revenue amounted to RMB2.179.9 million (2015: RMB2,141.2 million), accounting for 4.1% of the Group's total revenue (2015: 4.4%) 收入為人民幣21.799億元(二零一五年:人民幣21.412 億元),佔本集團總收入4.1%(二零一五年:4.4%)

- Champion launched the Red+ yogurt series, which contains BB bifidobacterium from Denmark, American pomegranates, cherries, plus roses from Yunnan and milk from exclusive farms in China. The two flavors of the Super Red Fruit Flower Yogurt series are Pomegranate & Rose and Cherry & Rose, which have set off a wave of "Red Fever" at the success of the Group's dedicated image building efforts
- 冠益乳推出紅色+系列酸奶,甄選丹麥BB冠菌、美國紅石榴、櫻桃、雲南 玫瑰及中國專屬牧場奶源,推出石榴玫瑰、櫻桃玫瑰兩種口味的超級紅色 水果鮮花酸奶系列; 通過整體終端形象的打造, 引發[紅色風暴]
- Bio launched a new product series that conveys a leisurely French-style ease. The products contain 10 billion Danone-patented B-Probiotics and taste exceptionally smooth thanks to Danone-patented production technique. They come in three flavors - blueberry, vanilla and red grape, which are perfect interpretations of French craftsmanship and romance
- *碧悠*推出悠漫系列法式風情酸奶,採用Danone專利平滑技術,每瓶富含 100億Danone專利B益暢®菌,以藍莓、香草、紅葡萄三種口味,完美演 繹法式風情的技藝與浪漫
- 200g Nourishing Oats and Red Dates Flavor Yogurt was launched, featuring concentrated pure red dates extract, imported oats of premium quality and live bacteria from Denmark. It has a smooth and creamy texture and is nourishing and invigorating for consumers
- 中華滋養200克燕麥紅棗瓶酸奶上市,濃縮提取純正棗汁,精選優質的進 口燕麥,原產丹麥活力菌群,口感更加細膩柔滑,為消費者注入滋養新活 力
- Xiao Jian introduced the 180g Ecolean Yogurt made with selected raw materials from Bulgaria, Taiwan and China, and rich and pure ranch milk for enhancing health of the Chinese people
- 消健推出180克愛克林酸奶,甄選來自保加利亞、台灣及中國的原料,融 入濃醇的牧場好奶,滋養國人健康
- Following the launch of the first fully-fermented pure yogurt ice cream in China in 2015 which was much-welcomed by the market, Deluxe launched another industry-leading product in 2016, the only fruit yogurt ice cream in the market, blending jam, fruit and yogurt with ice cream creating for consumers a probiotics-rich creamy treat that comes in many palate pleasing flavors
- 自二零一五年上市中國首款100%發酵的純酸奶冰淇淋並獲得市場好評 後,二零一六年*蒂蘭聖雪*再創行業之新,全新推出市場上唯一一款果粒酸 奶冰淇淋,將果醬、果粒、酸奶融合在冰淇淋產品中,富含活性乳酸菌, 並用更加豐富的冰淇淋結構為消費者帶來更多重美味滿足感





Financial performance 財務表現

## **Highlights**





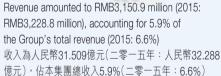


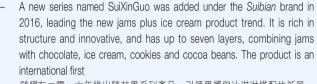












- *隨變*在二零一六年推出隨芯果系列產品,引領果醬與冰淇淋搭配的新風, 該系列產品結構豐富、創新、從上至下多達十個層次、創新的雙層果醬組 合同時搭配巧克力、冰淇淋、曲奇餅乾顆粒和巧克力豆,屬國際首創產品
- Ice+ released a brand new XuanCaiBing sea salt and pineapple flavor ice cream and also a brand new blueberry and lemon sorbet during the year. The XuanCaiBing series features delicious yogurt ice cream with real fruit pulps in an icy shell, presenting a new interpretation of the Ice+ brand to consumers. In 2016, the XuanCaiBing series had an upgrade and added sorbets to the original *Ice*+ ice cream family
- 冰+推出絢彩冰海鹽鳳梨口味雪糕和絢彩冰藍莓檸檬口味雪泥。絢彩冰系 列是一款冰爽外殼包裹濃鬱美味的酸奶口味雪糕,並混有真實果肉,給消 費者嶄新的品牌認知。二零一六年,冰+絢彩冰系列在雪糕的基礎上又進 行升級,增加雪泥系列
- Mengniu created eight different ice creams specifically for the Shanghai Disney Resort. They included Mickey's Ice Cream Classic, Minnie's Sweet Treat and Donald's Duckburg Ice, which were inspired by classic Disney cartoon characters. Coming in different flavors, they promise to surprise the palate and win the preference of consumers
- 蒙牛為上海迪士尼度假區創新打造八款冰淇淋,包括米奇經典冰淇淋、米 *妮趣夾心冰淇淋、紳士唐納德蘇打冰棒*等,產品創意靈感來自迪士尼動畫 中的經典角色,多樣口味、層層驚喜的趣味享受讓消費者愛不釋口
- Yashili's Oushi Mengniu continued to expand its organic product offerings. To add to the existing local organic infant milk formula Ruipuen it sells, the Group has begun final stage preparation importing organic infant milk formula which will be released to the market soon
- 雅士利旗下歐世蒙牛品牌繼續拓展有機產品線,除現有本土有機嬰幼兒配 方奶粉瑞哺恩外,原裝進口的有機嬰幼兒配方奶粉開發也進入了實質的準 備階段,將儘快推向市場



- Yashili upgraded the nutritional content and product packaging of the existing Youyi series milk powder, Future Star Kid milk powder products, and Mengniu's ordinary multi-dimensional and student milk powder products to satisfy the demand of consumers for not only more nutritious products but also for packaging at the forefront of time
- 雅士利對現有優怡系列調製乳粉、兒童未來星奶粉產品、蒙牛普多維奶粉 產品和學生奶粉產品進行了營養升級,並進行產品包裝形式的升級改進, 不僅滿足目前消費者對產品營養的追求,更力求在包裝形式上引領新時代



Milk formula

奶粉

#### Management Discussion and Analysis 管理層討論及分析

| Product<br>category<br>產品品類 | Financial performance<br>財務表現   | Highlights<br>動向   |
|-----------------------------|---|--|
| Other<br>Products<br>其他產品   | Revenue amounted to RMB345.6 million (2015: RMB329.9 million), accounting for 0.6% of the Group's total revenue (2015: 0.6%) 收入為人民幣3.456億元(二零一五年:人民幣3.299億元),佔本集團總收入0.6%(二零一五年: 0.6%) | <ul> <li>Imported from New Zealand, Yashily Super α-Golden Stage boasts the patented INFAT active energy system that can promote growth of probiotics in the intestines of babies thus encourages good bowel activities. The formula was also launched in New Zealand simultaneously offering babies there quality milk formula</li> <li>雅士利新西蘭原裝進口的超級α-金裝,擁有專利INFAT動態活力系統,提升寶寶腸道益生菌生長,充分釋放腸道活力;產品亦同步登陸新西蘭市場,為當地寶寶提供最優質的奶粉</li> <li>Mengniu and WhiteWave upgraded the flavors of the existing walnut and almond series of ZhiPuMoFang, a plant-based protein beverage jointly created by the two parties, and also released a Mellow Soy Milk series more agreeable with the Chinese palate. Using the world-leading nanoparticles milling technique μ-Grind™ and at temperature below 4℃,</li> </ul> |
|                             |   | fruits can be milled into nanoparticles with the original nutrients kept intact for consumers to enjoy the original and most healthy taste  一 蒙牛和WhiteWave共同創立的植物蛋白飲品品牌 <i>植樸磨坊</i> 更新了原有的核桃和巴旦木兩個系列的口味,還推出醇香豆奶系列產品,更貼合中國消費者口味。該產品採用全球領先的μ-Grind™微米級研磨技術,在攝氏4度低溫環境下,一次性將植物果實研磨至微米級,保住原果營養成分,為消費者帶來最原始最健康的味道  |

#### **PRODUCTION**

Mengniu deploys its production capacity taking into account market potential and its product strategies. As at December 2016, Mengniu had 33 production bases across the country and one production base in New Zealand, with total production capacity reaching 9.21 million tons (December 2015: 8.68 million tons).

#### **CORPORATE SOCIAL RESPONSIBILITY**

Mengniu has embedded the philosophy of sustainable development into its corporate culture, and carried out the mission of "Focus on nutrition and health, deliver a drop of happiness for every moment and every day to more people", with the support of its project implementation strategy that emphasizes "Leading standards, pragmatism, touching charity, top-level communication and pioneering guidance".

#### 生產

蒙牛根據市場潛力及產品策略佈局產能,截至二零一六年十二月,蒙牛於全國共設有生產基地33個,新西蘭設有生產基地一個,產能合共為921萬噸(二零一五年十二月:868萬噸)。

#### 社會責任

蒙牛將可持續發展理念融入企業文化,以「領先的標準、務實的項目、感人的公益、頂層的溝通、開創的引領」的項目實施策略,將蒙牛「專注營養健康,每一天每一刻為更多人帶來點滴幸福」的理念貫徹執行。



#### Management Discussion and Analysis 管理層討論及分析

Mengniu's "Have a Lecture in My Hometown" program with "companionship" at its core, carried out in four modes involving lectures given by celebrities, tutoring by university students, support from partners in the ecosystem and public participation. And, to echo with the Rio Olympics, in 2016, the program took on the key directions of "higher, faster and stronger" and three Olympic champions, namely, Yang Wei, Zhao Ruirui and Jiao Liuyang, were invited to visit and show their care and love to children in rural areas. Since 2012, Mengniu has, together with 108 charity partners, involved 92 celebrities in the program, who visited over 600 schools in remote villages and showed their care and support to more than 100,000 children.

蒙牛的公益項目「我回老家上堂課」以「陪伴」為核心,從名人上課、大學生支教、生態圈合作夥伴幫扶及全民聯動公益四方面全面開展。為響應里約奧運會,項目於二零一六年以「更高、更快、更強」為關鍵詞,分別邀請了楊威、趙蕊蕊、焦劉洋三位奧運冠軍得主,為鄉村孩子送上關愛。自二零一二年以來,蒙牛共聯合108家公益夥伴,邀請到92位名人參與項目,走訪了600多所鄉村學校,為10萬多名鄉村孩子送上關注和幫扶。

In August 2016, Mengniu hosted the "Codoon Micro Marathon • Shenzhen" capitalizing on the Rio Olympics craze, and together with Codoon, organized the charitable donation campaign "Exchange of Calories" on the competition day. The event had the in-person support of Zhao Ruirui, an Olympic champion and former member of the Chinese Women's Volleyball Team, and attracted the participation of 2,000 enthusiastic runners offline and over 100,000 online. The number of kilometers accomplished by the runners was converted into milk for donating to primary school pupils in rural villages. The activity provided participants a platform for charity on which they could render practical help to children living in rural areas of the country.

在二零一六年八月舉行的「咕咚城市微馬●深圳站」中,蒙牛把握里約奧運會熱潮,與咕咚攜手在比賽當天舉辦公益捐贈活動「交換卡路里」。活動邀請到奧運冠軍兼前中國女排運動員趙蕊蕊親臨現場助陣,成功吸引了線下2,000名、在線超過10萬的跑手踴躍參加。蒙牛把眾人跑過的公里數折合成牛奶,送給鄉村小學的孩子們,為一眾參與者提供公益平台,以實際行動幫助鄉村孩子。

Mengniu spares no effort in supporting AIDS prevention in the community. It engaged staff and partners in the on-campus AIDS prevention campaign "Red-ribbon Health Ambassador Campaign on Campuses Advocating a Beautiful Youth" and encouraged students to take part in its "Scanning Barcode for Milk" activity to obtain tips on AIDS prevention and light up the red-ribbon symbol of the WeChat Avatar as a show of support to the on-campus campaign. During the year, Mengniu visited 10 universities across the country and organized offline activities for students (e.g. Redribbon Running Race) at Northeastern University and the South China University of Technology.

蒙牛對公眾防治愛滋病工作不遺餘力,帶動員工和夥伴積極參與和支持「美好青春我做主-紅絲帶健康大使青春校園行」校園防治愛滋病活動。蒙牛還鼓勵同學參加「掃碼換牛奶」活動,獲取愛滋病防治小知識,並點亮微信頭像的紅絲帶標誌,以支持校園防愛工作。年內共走訪全國10所高校,在東北大學和華南理工大學兩所高校開展「紅色校園跑」等貼合學生的線下活動。



Mengniu is committed to enhancing public confidence in Chinese milk brands and maintaining the long-term healthy development of the dairy industry in China. To these ends, it has continued to push forward the "2020 Sustainable Ecosystem of Milk Sources", made up of such projects as "University of Ranchers", "Star Ranchers" and "Gold Key Project". In 2016, the "University of Ranchers" ran 15 sessions of theoretical and practical courses of different levels at 12 practice bases and the theoretical training courses had an attendance of over 1,500 person-time. During the year, this project offered 10 sessions of milk source management and technology improvement demonstration activities and 470 ranch-based practical technology innovation topics in major milk source areas across the country, and "Corporate Social Responsibility code of conduct" was signed with ranchers, helping over 800 ranches to improve on 24 aspects including herd structure and feeding management. The "Star Ranchers" program gathered together groups of industry experts and lecturers from around the world, who provided professional courses via satellite to attendees at the ranches. In 2016, the program covered 24 routine professional video courses. Mengniu also engaged Holstein Farmer Satellite Auditorium to produce two sessions of courses on practical ranch management skills and advanced industry technologies specially for Menaniu. These satellite courses were availed to over 1.500 ranch employees. And, for the "Gold Key Project", Mengniu organized special technology demonstration coursework systematically in 10 major milk source areas across the country, and provided comprehensive guidance and carried out assessment on ranches using professional assessment tools and by means of on-site assessment, Q&A session, technical salon and special topic reporting. The program covered more than 1,000 ranches in 29 cities in 15 provinces, benefiting more than 2,000 people and translating into economic benefit of RMB300 million for the ranches.

Mengniu has actively carried out specialized energy conservation projects during the year, including 10 key projects involving the enhancement of electrical motor systems, air compressors and refrigeration systems, renovation of boilers and cooling systems. These special projects have enabled the Group to reduce coal consumption by approximately 5,000 tons, and to reduce emissions of carbon dioxide by approximately 14,000 tons, sulfur dioxide by about 45 tons and nitrogen oxides by about 40 tons. which is equivalent to planting 270 acres of trees. The Group has gradually optimized its energy structure by increasing its reliance on renewable energy by proactively introducing technologies such as innovative biomass boilers and solar power systems. Also, Mengniu has sought to become a water-conservation enterprise. and has committed to controlling industrial water usage, raising water consumption efficiency and ultimately, preserving the water environment. Utilizing water-saving technologies including solutions for balancing and optimizing water systems and upgrading heavy water-consumed equipments, Mengniu has managed to facilitate more than 40 advancement projects on water conservation techniques and reduced water consumption by more than 3 million tons.

蒙牛以提升公眾對中國牛奶信心及維持中國乳業 長遠健康發展為己任,持續推進「奶源2020可持續 發展生態圈]項目,包括「牧場主大學」、「星牛人 項目」及「金鑰匙項目」。二零一六年,「牧場主大 學」於12個實踐基地開展了15期理論和實踐專業 化分級課程,理論培訓覆蓋1,500餘人次。該項目 還於年內在全國奶源大區開展10期奶源管理提升 技術示範活動和470項牧場實用技術創新課題,與 牧場主簽訂《社會責任守則》,幫扶逾800家牧場從 牛群結構、飼餵管理等24個維度提升。「星牛人項 目 | 整合全球各地行業專家及講師團、以衛星傳輸 專業化視頻直投牛場,於二零一六年開展了24期 例行專業化視頻課程。蒙牛更聯合荷斯坦衛星大 講堂制定兩期蒙牛專場,提供牧場實踐管理內容 及行業前端技術,網點覆蓋奶農1.500餘人。蒙牛 在全國10個奶源大區全面覆蓋「金鑰匙項目」技術 示範專場,利用現場評估、牧場答疑、技術沙龍 及專題報告四種方式,及專業的評估工具對牧場 做全方位指導及評估。項目覆蓋15個省,橫跨29 個市,覆蓋1.000餘座牧場,2.000餘人受惠,為 牧場提高效益達人民幣3億元。

年內,蒙牛積極開展節能專項行動,包括電機系 統、空壓機、工藝優化、鍋爐改造、製冷系統等 10個重點項目。專項行動共節約標煤約5.000噸, 減排二氧化碳約14,000噸、二氧化硫約45噸及氮 氧化物約40噸,相當於種植270畝綠樹。蒙牛逐 步優化能源結構,提高使用可再生能源的比重, 積極引進生物質鍋爐、太陽能發電等。同時,蒙 牛致力成為一家節水型企業,以控制工業用水總 量、提高用水效率、保護水環境為目標,採用水 系統平衡優化整體解決方案等節水技術,對高耗 水設備實施改造;每年推進節水技術改造項目40 多項,節水逾300萬噸。





Based on its own practical experience managing social responsibility delivery, Mengniu assisted the China Dairy Industry Association in formulating China's first "Corporate Social Responsibility Guidance for Dairy Product Manufacturers", in which the core content regarding the fulfillment of social responsibilities by dairy product manufacturers is clearly defined, to provide the dairy industry with reference and guidance on how to improve its capability in achieving sustainable development.

Mengniu's corporate social responsibility efforts are well recognized by different sectors of the community. In 2016, Mengniu made it among "First Batch of Loving Enterprises in the National Children Food Safety Protection Movement" as named jointly by the China Children and Teenagers' Fund, China Nutrition and Health Food Association, China Children Center and Peopleyuging.com and also among "Community Enterprises of China 2016" at the 2016 China Annual Conference on Philanthropy, the only dairy enterprise being honored. Mengniu's "University of Ranchers" program was awarded the prizes "China Excellent Corporate Citizen in 2016" and "Excellent CSR Project of China Enterprises in 2016" at the 12th China Excellent Corporate Citizen Annual Convention, and was also honored as one of the "Top 10 Popular Charity Programs" at the Second China CSR 100 Forum. Furthermore, Mengniu ranked first in the Chinese dairy enterprise corporate social responsibility fulfillment level index in the "Blue Book of Corporate Social Responsibility for 2016" issued by the Chinese Academy of Social Sciences and it is one of the only two five-star enterprises among the 39 sample enterprises in the food industry.

#### **HUMAN RESOURCES**

As at 31 December 2016, the Group had a total of about 41,613 employees in China and Hong Kong, including around 3,711 employees of Yashili. During the year, total staff costs (including salaries of directors and senior executives) amounted to approximately RMB4,479.5 million (2015: RMB3,438.9 million).

To actively nurture successors to support the Group's sustainable development in the future and to provide solid personnel support for the Group to achieve its strategic objectives, Mengniu established and rolled out a diversified and multi-level curriculum training system in 2016, which covers areas including induction, cultural training, general career development skills and leadership. The "General Skills + Leadership" curriculum, which was launched in June 2016, comprised a total of 42 sessions taught during the year and 1,132 employees had attended the training.

蒙牛基於自身社會責任管理和實踐經驗,協助中國乳製品工業協會制定中國首份《乳製品企業社會責任指南》,明確乳製品企業履行社會責任的核心內容,為乳製品行業改善可持續發展能力提供了參考和指引。

蒙牛履行企業社會責任的努力在社會各界獲得認同。二零一六年,蒙牛獲中國兒童少年基金會中國營養保健食品協會、中國兒童中心及及民企業」,並於二零一六年中國公益年會榮獲「2016年度中國公益企業」大獎,成為唯一獲此殊榮的乳品企業。蒙牛的「牧場主大學」公益項目於第十二屆中國優秀企業公民年會榮獲「2016中國優秀企業公民年會榮獲「2016中國優秀企業公民年會榮獲「2016中國優秀企業可以與一個人主要。而且,蒙牛在中國社會科學院、企業社會責任整皮書2016》的中國乳品企業、企業社會責任發展指數中排名第一:同時蒙牛是39家食品行業樣本企業中僅有的兩家五星級企業之一。

#### 人力資源

於二零一六年十二月三十一日,本集團於中國大陸及香港合共聘用僱員約41,613名,包括雅士利僱員約3,711名。年內僱員總成本(包括董事及高級行政人員薪金)約為人民幣44.795億元(二零一五年:人民幣34.389億元)。

為積極培育後繼以支撐企業未來的可持續發展, 以及為執行企業戰略目標提供堅實的人才支援, 蒙牛於二零一六年度建立並實施多元化、多層級 培養的課程體系,內容涵蓋入職、文化培養、通 用職業發展技能及領導力。「通用技能+領導力」課 程自二零一六年六月份開展,全年共實施42場, 共1,132位員工參與了培訓。



#### 六年年報 🍐 🌢 💧

Management Discussion and Analysis 管理層討論及分析

At the same time, Mengniu re-visited and re-positioned its leadership curriculum, involving four programs, namely, the Graduate Trainee ("GT") Program, the Management Trainee ("MT") Program, the Advanced Leadership Development Program ("ALDP") and the Entrepreneurship Leadership Development Program ("ELDP"). Mengniu optimized the GT Program and completed three training sessions. The first class of MT students graduated in October. After launching the first session, the ALDP Program developed nine learning programs and implemented the learning programs as scheduled. The ELDP Program was launched during the year and completed the first session of the entrepreneurship leadership course.

In addition, to help employees with career development, Mengniu continued to formulate and improve career development paths for them. It completed designing the dual channel for professional development in June 2016 and put it on trial in the financial management system to assist the system in completing the dual-channel system design. The program was officially launched at the end of August and completed within the year.

To effectively support its 2020 Strategy, Mengniu reorganized its business setup at the end of 2016. The new setup comprises independent business segments dedicated to room temperature products, chilled products, milk formula, ice cream products and etc., and more resources and support have been provided to each business segment, to the end of facilitating overall and balanced development of the Group's various product categories. Under the new organizational structure, Mengniu will enhance its responsiveness to the market and customers, and improve operational efficiency. At the same time, it will strengthen the role of its headquarters in resource coordination and risk control.

#### **PROSPECTS**

With the milk formula registration system taking effect, the two-child policy in full rollout, per capita income of the Chinese people rising and urbanization continuing in China, demand for dairy products in the country will gradually recover. Adhering to the two-pronged strategy of "internationalization + digitalization", Mengniu will press ahead with fortifying resources integration, realizing innovative development, developing new product offerings, and promoting delicacy management and cultivating channels with intensive effort. It aims to continue to lead consumption upgrade with the craftsman spirit of constantly striving for excellence.

同時,蒙牛對領導力課程進行重新梳理和定位,包括Graduate Trainee(簡稱「GT」)、Management Trainee(簡稱「MT」)、Advanced Leadership Development Program(簡稱「ALDP」)、Entrepreneurship Leadership Development Program(簡稱「ELDP」)共四個項目。GT項目完成方案設計優化並如期完成三場培訓。第一屆MT學員已於十月份畢業。ALDP項目首期開班後,已制定九個行動學習方案並如期推進行動學習項目。ELDP項目於年內開班並完成第一期創業領導力課程。

此外,為幫助員工拓展職業發展,蒙牛持續建設 與完善職業發展路徑。蒙牛於二零一六年六月完 成職業雙通道工具設計,並以財務管理系統為試 點,協助該系統完成雙通道體系設計。該項目於 八月底正式啟動,並已於年內完成。

為有效支撐本集團2020戰略,蒙牛於二零一六年底實施了新事業部制組織變革,將打造常溫、低溫、奶粉、冰淇淋產品等獨立業務板塊,並為各板塊業務發展提供更多資源和支持,促進本集團旗下各品類全面、均衡發展。在新的組織架構下,蒙牛將提升對市場與客戶的回應速度,提高運營效率,同時加強本集團總部資源協同、風險管控角色。

#### 展望

隨著配方奶粉註冊制實施、全面開放二胎政策、 消費者人均收入增加和城鎮化持續推進,國內乳 品類市場需求將逐步恢復。蒙牛通過「國際化+數 字化」雙軌驅動創新發展戰略,深化資源整合,創 新產品品類,推進精細化管理和渠道精耕,以精 益求精的工匠精神,繼續引領消費升級。





Looking ahead, Mengniu will be emphasizing the theme of "Focusing Development and Gathering Strengths", stick to the principle of "No Compromise" on four fronts - product, quality, values and execution to deliver high-quality dairy products to consumers. To make sure each business unit has a stronger focus on its business and is able to develop with a better balance, Mengniu initiated organizational structure adjustment, splitting the original core business into independent business segments: room temperature products, chilled products, ice cream products and milk formula. The new business setup has the merit of allowing focused development of each product segment, facilitating enhancement of the core competitiveness of products and the Group's overall operational efficiency, giving the Group a consumer and marketoriented organizational model which allows the Group to guickly respond to market situations, integrate production, supply and sales of its products, and guide channel development. In particular, heeding the potential of the fast-growing domestic market for chilled products in the next few years, the chilled product division is expected to develop new growth driver.

Milk source is the first quality assurance for dairy enterprises, which is why enhancing quality of the milk sources has always been the most important task of Mengniu. The increased shareholding in Modern Dairy in 2017, a raw milk supplier, will enable the Group to integrate the upstream supply chain resources, which will assure Mengniu of stable and high-quality milk supply, strengthen Mengniu's positioning in the high-end dairy product market and support the development of chilled dairy products. Furthermore, having stronger control over milk sources will further improve the Group's operating efficiency, and lay a good foundation for the Group to achieve its 2020 strategic objectives.

Mengniu will continue to work closely with its three major shareholders namely COFCO Group, Danone Group and Arla Foods, as well as leading international partners including WhiteWave and UC Davis from the United States, to create a global innovation platform. By stepping up efforts in relation to milk sources, products, production and operation, system management, brand strategy, sales channels and other aspects, Mengniu endeavors to promote the deployment of milk sources and research and development of dairy products worldwide, and the alignment with international standards, and ultimately takes the quality of Chinese dairy products to new heights.

奶源是乳品企業的第一道品質關口,提升奶源品質一直以來都是蒙牛重中之重的工作。於二零一七年增持原奶供應商現代牧業有助本集團整合上游供應鏈資源,為蒙牛提供穩定及優質的奶源,強化蒙牛於高端乳製品市場的定位,助力發展低溫乳製品;同時,強化奶源控制將進一步提升經營效益,為實現本集團的2020戰略目標打下良好基礎。

蒙牛將繼續與中糧集團、Danone集團及Arla Foods三大股東,以及美國WhiteWave、UC Davis 等國際領先的合作夥伴保持緊密互動,打造全球創新平台。從奶源、產品、生產運營、系統管理、品牌策略、銷售渠道等方面全面發力,推進全球奶源和研發佈局,實現與國際標準接軌,刷新中國乳品品質高度。



#### Management Discussion and Analysis 管理層討論及分析

Mengniu will continue to leverage on its advantage in the access to supreme resources worldwide to improve its brand value all-round. Mengniu has reached strategic agreement with Universal Beijing Resort, where it will become the exclusive official partner in providing dairy product and ice cream at the resort, hence becoming able to offer extensive product experience to visitors of the resort from all over world. Mengniu is also entitled to merchandising, product development and attraction brand exposure opportunities within the resort. In the future, Mengniu will continue to explore cooperative endeavors with Universal Parks & Resorts outside the theme park, with the aim of bolstering the international clout of the Mengniu brand.

蒙牛將繼續充分利用其在全球擁有的極其強大的 資源優勢,全面提高其品牌價值。蒙牛已與北 環球度假區達成戰略協議,將成為在度假區提供 乳製品和冰淇淋的獨家官方合作夥伴,從而能 為來自世界各地的游客提供廣泛的產品體驗。 牛亦將享有在度假區內進行商品推銷、產品開 以及景點品牌曝光的機會。未來,蒙牛將繼續 環球主題公園和度假區集團探索在主題公園以外 合作的可能性,以加強蒙牛品牌的國際影響力。

Mengniu will join hands with other partners in the ecosystem on constant innovation, and also focus on brand building and carry out digitalized marketing. Mengniu is committed to in-depth analysis of consumer characteristics based on Big Data, in a bid to realize precision marketing and innovative product customization, enhance interaction with consumers and achieve high value-added brand effect. Relying on its SAP and the LIMS systems, Mengniu will reinforce its digitalized management capabilities, develop a monitoring and tracking system that covers the entire industrial chain, enhance the accuracy in terms of quality and stability of its production, thus provide its products with intellectualized and systematic quality assurance.

蒙牛將攜手生態圈夥伴不斷創新,聚焦品牌建設,實踐數字化營銷。通過大數據對消費者特性深入分析,實現精準營銷和創新產品定制,加強與消費者的互動體驗,實現高附加值的品牌效應。蒙牛並將依託SAP及LIMS系統,強化數字化管理能力,打造全產業鏈的監控和追溯體系,全面提升生產的質量準確度和穩定性,為產品提供智慧化、系統化的品質保障。

With its solid brand presence, a strong shareholder base and formidable strategic partners, Mengniu will steadfastly and with determination follow its clear strategic roadmap and speed up its strides toward becoming China's most dynamic and internationalized hundred-billion-dollar enterprise.

憑著深厚的品牌基礎、強大的股東及戰略夥伴, 蒙牛將以清晰的戰略佈局及堅定不移的決心,向 「成為最具中國活力的千億級國際化公司」的目標 加速挺進。









# **DIRECTORS AND SENIOR MANAGEMENT**

# 董事及高級管理層

#### **EXECUTIVE DIRECTORS**

Mr. Lu Minfang, aged 48, was appointed as an executive director and the chief executive officer of the Company in September 2016. Mr. Lu is the chairman and a non-executive director of Yashili International Holdings Ltd ("Yashili"), a subsidiary of the Company listed in Hong Kong. He was the chief executive officer and executive director of Yashili before his appointment as chairman of the board of directors of Yashili. Mr. Lu was also a director of each of following subsidiaries of Yashili, namely Yashili International Ltd., Yashili International Group Limited, Newou Hong Kong International Co., Limited and Scient International Group Limited. Mr. Lu has been the Vice President (Greater China) of Danone Early Life Nutrition Greater China and had been with the Danone Group and Dumex Baby Food Co. Ltd. for over 10 years. During the tenure at the Danone Group, he demonstrated strong strategic business and market planning capabilities. With strong leadership, management skills and in-depth knowledge of markets, Mr. Lu contributed significantly to the success of the Danone Group's baby nutrition business in China. Prior to joining the Danone Group, Mr. Lu spent 9 years with Johnson & Johnson (China) Company Limited and almost 4 years with General Electric Company (China). Mr. Lu has over 18 years of experience in sales and marketing and has been serving in general manager or executive level roles for over 7 years. Mr. Lu has extensive experience in the management of fast moving consumer products and dairy companies and has an excellent grasp and the in-depth knowledge of the PRC market. Mr. Lu obtained his Bachelor's degree from Fudan University in Shanghai.

#### 執行董事

盧敏放先生,48歲,於二零一六年九月獲委任 為本公司執行董事及總裁。盧先生現時亦為本公 司於香港上市的子公司雅士利國際控股有限公司 (「雅士利」)主席及非執行董事。獲委任為雅士利 董事會主席之前,彼為雅士利總裁及執行董事。 盧先生亦曾為以下雅士利子公司的董事:雅士利 國際有限公司、雅士利國際集團有限公司、新歐 香港國際有限公司及施恩國際集團有限公司。盧 先生擔任Danone早期生命營養品公司大中華區副 總裁一職,已服務Danone集團及多美滋嬰兒食品 有限公司超過10年。任職Danone集團期間已展現 非凡戰略業務和市場規劃能力。盧先生利用其卓 越的領導能力和管理技巧,以及對市場的深入瞭 解,幫助Danone集團在中國的嬰幼兒營養品業務 取得巨大成功。加入Danone集團前,盧先生曾在 強生(中國)有限公司任職達9年,並在美國通用電 氣(中國)服務近4年。盧先生在銷售與市場領域 擁有逾18年經驗,亦擔任總經理或高層管理人員 職務超過7年。盧先生具有豐富快速消費品和乳業 公司管理經驗,對中國市場有充分理解和豐富知 識。盧先生於上海復旦大學獲得學士學位。



#### Directors and Senior Management 董事及高級管理層

Mr. Bai Ying, aged 46, was appointed as an executive director of the Company in July 2008 and is an executive vice president of Inner Mongolia Mengniu Dairy (Group) Company Limited ("Inner Mongolia Mengniu"). Mr. Bai was appointed as the chief operation officer of the Company on 6 June 2014. Mr. Bai graduated with a Doctor's degree from China Agricultural University. He also holds a Master of Business Administration degree from China Europe International Business School. Mr. Bai was the vice president of Inner Mongolia Mengniu and the general manager of UHT milk division of Inner Mongolia Mengniu. He has been working in the dairy industry for over 20 years and has extensive management experience in the dairy business. In 2010, Mr. Bai was elected as "Progressive Staff of Hohhot" and "Inner Mongolia Autonomous Region Labour Model" for the second time. Mr. Bai was elected as a committee member in the third session of the Standing Committee (Enlarged) meeting of the Third Young Federation of the Central Enterprises held on 12 October 2013. Mr. Bai was a nonexecutive director of Yashili during the period from June 2014 to April 2015.

白瑛先生,46歲,於二零零八年七月獲委任為本公司執行董事,並為內蒙古蒙牛乳業(集團)股份有限公司(「內蒙蒙牛」)執行副總裁。司司(「內蒙蒙牛」)執行副總裁公司傳營官。白先生畢業於中國農業大學,持有中歐國際工商學院工商管實生學位,並持有中歐國際工商學院工商管實生的,並持有中歐國際工商學院工商等蒙中國總裁及內蒙蒙中國經歷理。彼從事乳製品行業已超過20年,擁有豐富的乳品業管理經驗。白先生於二零一零年第二度當選「呼和浩特市先進工作者」及「內蒙古自治召開的第三屆中央企業青年聯合會曾於一月十二日召開的第三屆中央企業青年聯合會曾於二零一四年六月至二零一五年四月期間擔任雅士利非執行董事。

Ms. Wu Wenting, aged 53, was appointed as an executive director of the Company in September 2016. Ms. Wu was the executive deputy general manager and the chief financial officer of China Foods Limited, a company listed in Hong Kong, until September 2016. Ms. Wu joined COFCO Group in 1992 and was the director of the Audit and Discipline Department of COFCO Corporation from 2006 to March 2014. Ms. Wu also held various positions in COFCO Group, including the deputy general manager of the Finance Department of China Liang Feng Grains Import & Export Company from 1994 to 2000 and the general manager of the Finance Department of COFCO Oils & Grains Co., Ltd. from 2000 to 2006. Ms. Wu holds a Bachelor of Arts degree in economics from Beijing Technology and Business University and a Master of Arts degree in professional accounting from Central University of Finance and Economics and has extensive experience in financial management and auditing.





#### NON-EXECUTIVE DIRECTORS

Mr. Ma Jianping, aged 53, was appointed as a non-executive director and the chairman of the board of directors of the Company in February 2016. Mr. Ma joined COFCO Corporation and/or its subsidaries ("COFCO") in 1986 and is currently a vice president of COFCO Corporation. Mr. Ma holds several directorships in certain subsidiaries of COFCO, including the deputy managing director of COFCO (Hong Kong) Limited. Mr. Ma is also the chairman of the board and a non-executive director of China Foods Limited and COFCO Meat Holdings Limited respectively, both companies listed in Hong Kong. Mr. Ma was a director of COFCO Property (Group) Co., Ltd., a company listed in Shenzhen, up to December 2016 and was a non-executive director of Joy City Property Limited, a company listed in Hong Kong, up to January 2017. Mr. Ma was also a non-executive director of the Company during the period from August 2009 to March 2014.

Mr. Ma graduated from University of International Business and Economics and later obtained a degree of Executive Master of Business Administration from the same university and he has extensive experience in strategic planning, corporate finance, investment and M&A, and corporate management.

Mr. Niu Gensheng, aged 59, is a non-executive director of the Company, one of the members in the team founding Yili Group, the founder of Inner Mongolia Mengniu and the founder of Laoniu Foundation. Mr. Niu graduated from Inner Mongolia University with a degree in Administration and Management and obtained a Master's degree in Enterprise Management from the Chinese Academy of Social Sciences Graduate School. With his extensive experience and insights in China's dairy industry, Mr. Niu enjoys a high reputation in the industry. In 2007, Mr. Niu was elected as one of "China's Most Influential Business Leaders" for the fifth consecutive year, and was honoured the "2007 Hong Kong Bauhinia Award." Mr. Niu is devoted to charity. He was on the list of "China's Top 10 Philanthropists" published by the Ministry of Civil Affairs of the PRC in 2007 and ranked third in the "2007 Hurun Top 10 for Charity", and received the first and only "Lifetime Achievement in Philanthropy Award" presented by the "China Philanthropists List" in 2010.

#### 非執行董事

馬先生畢業於對外經濟貿易大學,後獲該校高級 管理人員工商管理碩士學位,於戰略規劃、企業 融資、投資併購及企業管理方面擁有廣泛經驗。

牛根生先生,59歲,本公司非執行董事及伊利集團創始團隊成員、內蒙蒙牛創始人和老牛基金會創始人。牛先生畢業於內蒙古大學,持有取得實理學位,並在中國社會科學院研究生院取得企業管理碩士學位。牛先生對中國乳品業的認識透徹,憑藉豐富的行業經驗,於行業中擁有崇良人。二零零七年,牛先生第五度當選「中國最具影響力的企業領袖」,並獲頒「二零零七年香港以前、中先生致力於慈善事業,於二零零七年香港、中華人民共和國民政部發佈的「中國十大慈善榜」中華人民共和國民政部發佈的「中國十大慈善榜」中華人民共和國民政部發佈的「中國十大慈善榜」中華人民共和國民政部發佈的「中國十大慈善榜」中華人民共和國民政部發佈的「中國十大慈善榜」中華人民共和國民政部發佈的「中國共大慈善榜」中華人民共和國民政部發佈的「中國十大慈善榜」中華人民共和國民政部發佈的「中國共大慈善榜」中華人民共和國民政部發佈的「中國統善非行榜」首次設立及唯一的「慈善終身成就獎」。



Mr. Tim Ørting Jørgensen, aged 52, was appointed as a nonexecutive director of the Company in April 2016. He was was a non-executive director of the Company during the period from July 2012 to September 2013. Mr. Jørgensen graduated from Copenhagen Business School in 1991 with a Master of Economics degree, specialising in international strategy and marketing. He joined Arla Foods amba ("Arla") in 1991 and has held several management positions within Arla's international business group, including a three year position in the Middle East and a threeyear position in Brazil. In 2005, he became the business group director for Arla's Danish division and in 2007, he was appointed as executive vice president, with the overall responsibility for Arla's international activities outside Scandinavia and the United Kingdom. In 2012, he was appointed to lead Arla's newly established German/Dutch business group, with the clear objective of establishing Arla as a leading dairy company in Germany through mergers and acquisitions. Throughout his 25 years in Arla, Mr. Jørgensen has acquired extensive management experience within international sales, brand building, supply chain efficiency and general management. Mr. Jørgensen has especially been focused on growing the business significantly both organically and through acquisitions.

Mr. Filip Kegels, aged 52, was appointed as a non-executive director of the Company in April 2016. Mr. Kegels has 30 years of experience in the management of fast-moving consumer goods with outstanding performance particularly in sales, marketing, integrated management and international business management. Mr. Kegels graduated from Catholic University of Antwerp in 1986 with a Master in Economics and obtained a Master's degree in Management and Business Administration from University of Brussels in 1987. He joined Danone SA, a multi-national corporation and global leader in food products, including fresh dairy products and other health and nutrition food products and beverages in 1987, where he was initially engaged in sales and marketing activities in France and later became the general manager of various local and regional companies of Danone SA. Between 2010 and 2012, he was appointed as chief executive officer of Danone Unimilk CIS, a merger between Danone and the Russian company and market leader in dairy products in CIS. In 2012, he became the general manager for Danone Eastern, Central and Northern Europe for the fresh dairy division overseeing over 30 countries and with the objective to accelerate the profitable growth of that region. In 2014, Mr. Kegels was appointed as vice-president of Danone Africa, Middle East, and Asia-Pacific for the Fresh Dairy Division. Since 2015, Mr. Kegels has been vice-president for Danone Asia Pacific, India and Middle East, and non-executive chairman of Danone China and Japan for fresh dairy products division, in which he is responsible for the strategy of the division in the aforementioned region. From December 2014 to July 2015, Mr. Kegels was a director of Centrale Danone, a company listed on the Casablanca Stock Exchange in Morocco. Mr. Kegels is currently a director of Inner Mongolia Mengniu Danone Dairy Co. Ltd, a joint venture which is owned by the Group and Danone Group as to 80% and 20%, respectively. Since June 2016, Mr. Kegels has also been a director of Yakult Honsha Co., Ltd., a company listed on the Tokyo Stock Exchange.

Tim Ørting Jørgensen先生,52歲,於二零一六 年四月獲委任為本公司非執行董事。二零一二年 七月至二零一三年九月,彼曾為本公司非執行董 事。Jørgensen先生在一九九一年畢業於哥本哈 根商學院,主修國際策略與市場推廣,榮獲經濟 碩士學位。一九九一年,彼加入Arla Foods amba (「Arla」),曾任國際業務部多個管理職位,包括三 年於中東工作及三年於巴西工作。二零零五年, 彼獲晉升為Arla丹麥分公司的業務集團董事,並於 二零零七年獲委任為Arla執行副總裁,負責斯堪地 那維亞及英國以外地區的國際業務。二零一二年, 彼獲委任負責領導Arla新設的德國/荷蘭業務部, 冀通過併購將Arla建立為德國具領導地位的乳業公 司。Jørgensen先生於Arla具備25年工作經驗,積 累豐富國際銷售、品牌建立、供應鏈效益與綜合 管理經驗。Jørgensen先生專注於以自然增長及收 購方式擴大業務。

Filip Kegels先生,52歲,於二零一六年四月獲 委任為本公司非執行董事。Kegels先生於快速消 費品行業擁有30年管理經驗,特別於銷售、市場 推廣、綜合管理及國際商務管理方面表現優異。 -九八六年,Kegels先生畢業於安特衛普天主教 大學,獲得經濟碩士學位,並於一九八七年取得 布魯塞爾大學工商管理碩士學位。一九八七年, 彼加入Danone SA(一間跨國企業,為全球領先的 食品生產企業,產品包括鮮奶製品及其他健康和 營養食品及飲品),最初於法國從事銷售及市場推 廣工作,其後擔任Danone SA多個地區公司的總 經理。於二零一零年至二零一二年間, Kegels先 生獲委任為Danone Unimilk CIS(Danone與俄羅斯 公司的合營企業,為CIS奶製品市場領導者)的行 政總裁。二零一二年,彼出任Danone東歐、中歐 及北歐地區鮮奶生產部門的總經理,負責管理逾 30個國家的生產,並以加速該等地區盈利增長為 目標。二零一四年,Kegels先生獲任命為Danone 非洲、中東及亞太地區鮮奶生產部門的副總裁。 自二零一五年起,Kegels先生擔任Danone亞太地 區、印度及中東地區鮮奶生產部門的副總裁,以 及Danone中國及日本地區鮮奶生產部門的非執 行主席,負責制定鮮奶生產部門於上述地區的戰 略。二零一四年十二月至二零一五年七月期間, Kegels先生出任摩洛哥卡薩布蘭卡證券交易所上 市公司Centrale Danone的董事。目前,Kegels先 生為內蒙古蒙牛達能乳製品有限公司(一間由本 集團及Danone集團分別持股80%和20%的合營企 業)的董事。自二零一六年六月起,Kegels先生亦 為東京證券交易所上市公司Yakult Honsha Co., Ltd.董事。





#### INDEPENDENT NON-EXECUTIVE DIRECTORS

Mr. Jiao Shuge (alias Jiao Zhen), aged 51, was appointed as a non-executive director of the Company in February 2004 and is a vice-chairman of the board of directors of the Company. Mr. Jiao was redesignated from a non-executive director of the Company to an independent non-executive director of the Company with effect from 12 April 2012. Mr. Jiao joined the Group in September 2002 and is currently a director and managing partner of CDH China Management Company Limited. Mr. Jiao received a bachelor's degree in mathematics from Shandong University and a master's degree in engineering from the No.2 Research Institute of Ministry of Aeronautics and Astronautics, Currently, Mr. Jiao also serves as a non-executive director and deputy chairman of WH Group Limited and an independent non-executive director of China Southern Airlines Company Limited, both companies listed in Hong Kong, a director of Joyoung Company Limited and a director of Henan Shuanghui Investment & Development Co., Ltd., both companies listed in Shenzhen. Mr. Jiao was a non-executive director of China Shanshui Cement Group Limited, a company listed in Hong Kong, from 30 November 2005 to 16 May 2014.

Mr. Julian Juul Wolhardt, aged 43, was appointed as a nonexecutive director of the Company in January 2006 and was redesignated from a non-executive director of the Company to an independent non-executive director of the Company with effect from 12 April 2012. Mr. Wolhardt is currently the chief executive officer of DCP Advisors, Limited focusing on private equity transactions in the Greater China region. Mr. Wolhardt was previously a partner at KKR and Morgan Stanley responsible for private equity business in China. Mr. Wolhardt is a certified public accountant and certified management accountant and received a Bachelor's degree in accounting from the University of Illinois (Urbana-Champaign) in the United States. Mr. Wolhardt currently serves as a non-executive director of Modern Dairy and a non-executive director of COFCO Meat Holdings Limited, both companies listed in Hong Kong. He was an independent non-executive director of China Cord Blood Corporation, a company listed on the New York Stock Exchange, from April 2012 to May 2015 and a non-executive director of United Envirotech Ltd, a company listed in Singapore, from October 2011 to August 2012.

#### 獨立非執行董事

焦樹閣(又名焦震)先生,51歳,於二零零四年 二月獲委任為本公司非執行董事,並為本公司董 事會副主席。自二零一二年四月十二日起,焦先 生由本公司非執行董事調任為本公司獨立非執行 董事。焦先生於二零零二年九月加盟本集團,現 為CDH China Management Company Limited的 董事兼執行合夥人。焦先生持有山東大學數學學 士學位及航空航天工業部第二研究院工學碩士學 位。焦先生目前亦擔任萬洲國際有限公司非執行 董事兼副主席及中國南方航空有限公司獨立非執 行董事,兩間公司均於香港上市。此外,彼目前 亦分別出任兩間深圳上市公司九陽股份有限公司 及河南雙匯投資發展股份有限公司的董事。焦先 生自二零零五年十一月三十日至二零一四年五月 十六日曾任香港上市公司中國山水水泥集團有限 公司非執行董事。

Julian Juul Wolhardt先生,43歲,於二零零六 年一月獲委任為本公司非執行董事,並自二零 一二年四月十二日起由本公司非執行董事調任為 本公司獨立非執行董事。Wolhardt先生現為DCP Advisors, Limited行政總裁,專注大中華地區私募 股權交易。Wolhardt先生曾為KKR及摩根士丹利 的合夥人,負責中國私募股權業務。Wolhardt先 生為執業註冊會計師及註冊管理會計師,並於美 國伊利諾大學Urbana-Champaign分校取得會計 學學士學位。Wolhardt先生目前擔任現代牧業非 執行董事,以及中糧肉食控股有限公司非執行董 事,兩間公司均於香港上市。於二零一二年四月 至二零一五年五月,彼曾任紐約證券交易所上市 公司中國臍帶血庫企業集團獨立非執行董事。於 二零一一年十月至二零一二年八月,彼曾任新加 坡上市公司United Envirotech Ltd非執行董事。



#### Directors and Senior Management 董事及高級管理層

Mr. Zhang Xiaoya, aged 54, was appointed as an independent non-executive director of the Company in May 2009. Mr. Zhang is a graduate of the Shandong University and the school of management at the Beijing University of Aeronautics and Astronautics and is a senior engineer. He is currently the chairman of Zhong Ding Dairy Farming Co., Ltd (中鼎牧業有限公司), as well as the chairman of Beijing Xindajiading Investment Limited Company (北京信達嘉鼎投資有限公司), an independent director of New Focus Auto Tech Holdings Limited, an independent director of Syswin Inc. (思源經紀) and Guangzhou Zhujiang Digital Group (廣州珠江數碼集團). Mr. Zhang previously served as a director and president of AirMedia, a company listed on NASDAQ, and the chairman of Unibank Media (銀廣通傳媒集團).

張曉亞先生,54歲,於二零零九年五月獲委任為本公司獨立非執行董事。張先生畢業於山東大學及北京航空航天大學管理學院,為高級工程師。彼現為中鼎牧業有限公司董事長,同時還擔任北京信達嘉鼎投資有限公司董事長、新焦點汽車技術控股有限公司獨立董事、思源經紀及廣州珠江數碼集團的獨立董事。張先生曾擔任納斯達克交易所上市公司航美傳媒集團董事兼總裁,以及銀廣通傳媒集團董事長。

Mr. Yau Ka Chi, aged 59, was appointed as an independent nonexecutive director of the Company in October 2016. Mr. Yau has over 30 years of professional accounting experience including 20 years in serving China enterprises. He had worked for Ernst & Young for over 20 years in its Hong Kong, Toronto and Beijing offices with primary focus in providing professional services in accounting and audit, initial public offering, and corporate restructuring before retiring in September 2015. During his professional career with Ernst & Young, Mr. Yau was appointed as the Professional Practice Director of Greater China from July 2007 to June 2009, the Assurance Leader for Northern China Region from July 2010 to June 2014, the Oil & Gas Industry Leader of Greater China from May 2012 to June 2015 and the Assurance Leader of the Energy & Resources Markets Segment of Greater China from July 2013 to June 2015. Mr. Yau is currently an independent non-executive director of Yihai International Holding Ltd. and China Power International Development Limited, both companies listed in Hong Kong.

邱家賜先生,59歲,於二零一六年十月獲委任為 本公司獨立非執行董事。邱先生擁有逾30年專業 會計服務經驗,包括20年服務中國企業經驗。彼 於二零一五年九月自安永會計師事務所退休前, 先後於其香港、多倫多及北京辦公室任職,主要 從事會計與審計、首次公開發售及公司重組專業 服務。於安永會計師事務所任職期間,於二零零 七年七月至二零零九年六月,邱先生獲委任為大 中華區專業標準技術部主管合夥人,於二零一 零年七月至二零一四年六月出任中國華北區審計 服務主管合夥人,於二零一二年五月至二零一五 年六月出任大中華區石油及天然氣業務主管合夥 人,及於二零一三年七月至二零一五年六月出任 大中華區能源和資源業審計主管合夥人。邱先生 現為頤海國際控股有限公司及中國電力國際發展 有限公司的獨立非執行董事,兩間公司均於香港 上市。

Mr. Yau holds a professional diploma in company secretaryship and administration from the Hong Kong Polytechnic (now known as the Hong Kong Polytechnic University) and is a member of the American Institute of Certified Public Accountants, the Illinois Certified Public Accountants Society and the Hong Kong Institute of Certified Public Accountants. Mr. Yau also holds a certified public accountant license issued by the Illinois Department of Financial and Professional Regulation, the United States.

邱先生持有香港理工學院(現稱為香港理工大學) 公司秘書及行政管理專業文憑,並為美國註冊會 計師協會、伊利諾伊州註冊會計師協會及香港會 計師公會的會員。邱先生亦持有美國伊利諾伊州 財政及專業監管部頒發的執業會計師執照。





#### SENIOR MANAGEMENT

Mr. Zhang Ping, aged 52, graduated from Beijing Information Science and Technology University with a Master degree in Management Engineering. Mr. Zhang, who joined the Group in 2014, is currently the chief financial officer of the Group. He has over 24 years of experience in the industry of fast-moving consumer goods, specializing in the management of operation, finance and audit as well as risk control. Mr. Zhang worked in Swire Beverages group companies as the manager of the internal audit and system development, the finance director, the general manager of its bottler manufacturing company and the chief executive officer of Coca-Cola Bottlers Manufacturing Holdings Limited, Mr. Zhang is also the non-executive director of Yashili and Modern Dairy, both companies listed in Hong Kong.

Mr. Liu Shengli, aged 52, is the vice president of Inner Mongolia Mengniu. Mr. Liu graduated from Dalian Fisheries University, and obtained a Master degree in Light Industry Technology and Engineering from Hubei University of Technology, then a master degree in business administration from China Europe International Business School. Mr. Liu joined the Group in 2002. He served as the general manager of the marketing department of UHT milk division, the general manager of ice cream division, the assistant to the president and the vice president of the Group. He is currently responsible for the chilled products and the business development of the Group. He has been working in the dairy industry for almost 19 years and has extensive management experience and advanced management concepts in the dairy industry. Mr. Liu was honored as a "Labour Model of Hohhot" of Inner Mongolia in 2010.

Mr. Wang Yansong, aged 49, joined the Group in February 2012 as the assistant vice president of Inner Mongolia Mengniu as well as the person in charge of the quality and safety management system. Since January 2016, he has also been responsible for public affairs and relation and government relation of Inner Mongolia. Mr. Wang graduated in 1990 from the food mechanical engineering department of Beijing Institute of Light Industry with a Bachelor's degree in Engineering. In 1990, he joined Beijing Refrigerator Compressor Factory as a production line technology engineer. In 1995, he was appointed the quality engineer for Beijing Embraco Snowflake Compressor Company Limited. In 1997, he joined Kimberly-Clark (China) Personal Hygienic Products Co., Ltd and took up positions including process control engineer, production manager, product development engineer and quality manager. In 2001, he joined Coca-Cola (China) Beverages Limited as technical service manager (North China). In 2009, he became the technical operation manager (Asia-Pacific Region) for Coca Cola. Prior to becoming the person in charge of the Group's product quality, Mr. Wang had accumulated over 20 years of experience in quality control for fast-moving goods.

#### 高級管理層

**張平先生**,52歳,北京信息科技大學管理工程學 專業畢業,取得研究生學歷。張先生於二零一四 年加入本集團,現任本集團首席財務官。彼於快 速消費品行業累積超過24年經驗,專責營運、財 務及審計之管理以及風險監控。張先生曾就職於 太古飲料公司,歷任內審及系統發展經理、財務 總監、裝瓶廠總經理,及可口可樂裝瓶商生產控 股有限公司首席執行官。張先生亦為香港上市公 司雅士利以及現代牧業的非執行董事。

劉勝利先生,52歲,為內蒙蒙牛副總裁。劉先生 畢業於大連水產學院,並先後獲得湖北工業大學 輕工技術與工程領域工程碩士、中歐國際工商學 院工商管理碩士學位。劉先生於二零零二年加入 本集團,歷任常溫液態奶事業本部營銷系統總經 理、冰淇淋事業本部總經理、總裁助理、集團副 總裁等職務。現分管低溫事業部及集團業務發展 工作,彼從事乳製品行業近19年,擁有豐富的乳 品行業管理經驗及先進的管理理念。劉先生於二 零一零年獲得內蒙古「呼和浩特市勞動模範」稱號。

王艷松先生,49歳,於二零一二年二月加盟本集 團,擔任內蒙蒙牛助理副總裁和質量安全管理系 統負責人,並於二零一六年一月起分管內蒙古公 共事務關係和政府關係的工作。王先生於一九九零年 畢業於北京輕工業學院食品機械工程系,獲得工 學學士學位。彼於一九九零年加入北京電冰箱壓 縮機廠,任生產綫技術工程師,於一九九五年出 任北京恩布拉科雪花壓縮機有限公司任質量工 程師,於一九九七年加入金佰利個人衛生用品 中國有限公司,曾先後任職過程控制工程師、生 產主管、產品開發工程師、質量經理等。彼於 二零零一年加入可口可樂(中國)飲料有限公司, 任職北方區域技術服務經理,二零零九年任職可 口可樂亞太地區技術運作經理。就任本集團質量 負責人前,王先生積累了20多年快速消費品質量 管理經驗。



Directors and Senior Management 董事及高級管理層

Mr. Gao Fei, aged 40, is the assistant vice president of the Group. Mr. Gao, joined Mengniu when it was established in 1999, and successively held the positions of regional manager, center manager, sales director and general manager of sales department and contributed to the rapid growth of the market share of Mengniu. Mr. Gao has abundant practical experience in the sales, marketing and promotion of dairy products. In 2016, he was appointed as the assistant vice president of the UHT business division. He is currently responsible for the operation management system of the core business of the Group. Mr. Gao obtained a Bachelor's degree from Shandong University, then an Executive Master in Business Administration degree from Tsinghua University.

一九九九年本公司成立時加入蒙牛,歷任銷售部 區域經理、中心經理、銷售總監、總經理等職, 參與創造了蒙牛份額迅速領先行業的業績。高先 生擁有豐富的乳製品銷售及營銷推廣實戰經驗。 於二零一六年,彼獲委任為常溫事業部副總裁。 現全面負責本集團核心業務的經營管理工作。高 先生於山東大學取得學士學位,後又於清華大學 獲得高級管理人員工商管理碩士學位。

高飛先生,40歲,為本集團副總裁。高先生於

Mr. Shi Dongwei, aged 52, joined the Group in 2017 as vice president and is responsible for public affairs of the Group. Mr. Shi worked for the Ministry of Foreign Affairs of the PRC from 1989 to 2001. He then served as the director of global government affairs in China region of Lucent Technologies, Inc. in the United States, the vice president in China region of Agilent Technologies in the United States, the vice president of Starbucks Coffee Company and Alibaba Group. Mr. Shi has 16 years of experience in public affairs. He graduated from department of diplomacy in China Foreign Affairs University and received a bachelor's degree in laws. He then obtained a master's degree in diplomacy and trade from Monash University in Australia. He is also the part-time professor in the department of public administration of Chinese Academy of Governance.

石東偉先生,52歲,於二零一七年加入本集團,擔任副總裁,負責本集團公共事務。石先生於一九八九年至二零零一年在中國外交部任職,隨曾任美國朗訊科技公司全球政府事務中國區監和美國安捷倫科技公司中國區副總裁。石先生國明公司副總裁及阿里巴巴集團副總裁。石先生婚有16年公共事務經驗。石先生畢業於外交系,獲取法學學士學位,後又於澳大利亞其納什大學,獲取外交與貿易碩士學位。彼亦兼任國家行政學院公共管理系兼職教授。

Mr. Kwok Wai Cheong, Chris, aged 44, the Financial Controller and Company Secretary of the Company, joined the Group in May 2007. Prior to joining the Group, Mr. Kwok was the financial controller of a Hong Kong listed company and he also served in an international accounting firm. Mr. Kwok graduated from The Hong Kong Polytechnic University with a Bachelor's degree in Accountancy. Mr. Kwok is a member of the Hong Kong Institute of Certified Public Accountants and a fellow member of Association of Chartered Certified Accountants.

郭偉昌先生,44歲,本公司財務總監兼公司秘書,於二零零七年五月加盟本集團。在加盟本集團前,郭先生曾任一間香港上市公司的財務總監,並曾於一間國際會計師事務所工作。郭先生畢業於香港理工大學,取得會計學學士學位,亦為香港會計師公會會員及英國特許公認會計師公會資深會員。









# CORPORATE GOVERNANCE REPORT

# 企業管治報告

The Company is dedicated to ensuring high standards of corporate governance with an emphasis on a diligent board of directors, sound internal control, and increasing transparency and accountability to shareholders of the Company (the "Shareholders"). The Board acknowledges that good corporate governance practices and procedures are beneficial to the Group and its shareholders. The Company is committed to improving those practices and maintaining its ethical corporate culture.

The Company has adopted the code provisions set out in the Corporate Governance Code (the "CG Code") contained in Appendix 14 of the Rules Governing the Listing of Securities on The Stock Exchange of Hong Kong Limited (the "Listing Rules") as its own code of corporate governance practices.

Throughout the year, the board of directors of the Company (the "Board") has reviewed the Company's corporate governance practices and is satisfied that the Company has been in compliance with all applicable code provisions of the CG Code, save as disclosed in the section headed "Nomination Committee" regarding the composition of the Nomination Committee.

#### THE BOARD

As at 31 December 2016, the Board comprised eleven Directors, including three executive Directors, namely, Mr. Lu Minfang, Mr. Bai Ying and Ms. Wu Wenting, four non-executive Directors, namely, Mr. Ma Jianping, Mr. Niu Gensheng, Mr. Tim Ørting Jørgensen and Mr. Filip Kegels and four independent non-executive Directors, namely, Mr. Jiao Shuge (alias Jiao Zhen), Mr. Julian Juul Wolhardt, Mr. Zhang Xiaoya and Mr. Yau Ka Chi. The Chairman of the Board is Mr. Ma Jianping and the Chief Executive Officer of the Company is Mr. Lu Minfang. Mr. Jiao Shuge (alias Jiao Zhen) is a Vice-Chairman of the Board.

本公司致力確保企業管治達致高水平,尤其著重 組建勤勉盡職的董事會和健全的內部監控制度, 以及提高透明度和對本公司股東(「股東」)的問 責。董事會深知,良好企業管治常規及程序對本 集團及其股東有利。本公司致力改善該等常規及 保持其道德企業文化。

本公司已採納香港聯合交易所有限公司證券上市 規則(「上市規則」) 附錄十四所載企業管治守則 (「企業管治守則」)的守則條文作為其本身的企業 管治常規守則。

本公司董事會(「董事會」)已於本年度內檢討本公 司企業管治常規,並確信除已於「提名委員會」一 節中披露的提名委員會組成外,本公司已符合企 業管治守則所有適用守則條文。

於二零一六年十二月三十一日,董事會由十一名 董事組成,包括三名執行董事(盧敏放先生、白 瑛先生及吳文婷女士)、四名非執行董事(馬建平 先生、牛根生先生、Tim Ørting Jørgensen先生及 Filip Kegels先生)及四名獨立非執行董事(焦樹閣 (又名焦震)先生、Julian Juul Wolhardt先生、張 曉亞先生及邱家賜先生)。本公司董事會主席為馬 建平先生,本公司總裁為盧敏放先生。焦樹閣(又 名焦震)先生為董事會副主席。



#### Corporate Governance Report 企業管治報告

The Board is responsible for the leadership and management of the Company. Key responsibilities of the Board comprise formulation of the Group's overall strategies and policies, setting of performance and management targets, evaluation of business performance and supervision of management's performance. The management is delegated with the authority and responsibility by the Board for the management and operations of the Group. The role of the management is to implement the strategies and directions determined by the Board and to work within the framework of any written procedures and instructions laid down by the Board. In addition, the Board has also delegated various responsibilities to the board committees of the Company (the "Board Committees") as detailed in this report.

董事會負責領導和管理本公司。董事會主要負責制訂本集團整體策略和政策,訂立績效和管理目標,評估業務表現和監察管理層表現。董事會向管理層轉授權力和責任,以管理和經營本集團,管理層負責實施董事會所決定的策略及指示架構內重重事會制訂的任何書面程序及指示架構員會(「董事委員會」)轉授多項責任,詳情載於本報告。

Biographies of the Directors are set out on pages 54 to 61 of the annual report, which demonstrate a diversity of skills, expertise, experience and qualifications of the Directors. There is no other material financial, business, family or other material/relevant relationships among the Directors.

董事簡歷載於年報第54頁至第61頁,當中列出董事各方面的技能、專長、經驗和資格。董事之間概無其他重大財務、業務、親屬或其他重大/相關關係。

#### **Independence of Independent Non-Executive Directors**

# The independent non-executive Directors possess appropriate professional qualifications or accounting or related financial management expertise. Their role is to provide independent and objective opinions to the Board for its consideration and decisions.

The Company has received an annual confirmation of independence from each of the independent non-executive Directors in accordance with Rule 3.13 of the Listing Rules. The Board has assessed their independence and concluded that all independent non-executive Directors are independent in accordance with the definition of the Listing Rules.

#### 獨立非執行董事的獨立性

獨立非執行董事具備合適專業資格、會計或相關財務管理專長。彼等職責乃提供獨立及客觀的意見以供董事會考慮及作出決定。

每名獨立非執行董事已根據上市規則第3.13條向本公司發出一份有關其獨立性的年度確認書。董事會已評估其獨立性,並作出結論,認為按上市規則的釋義,全體獨立非執行董事均為獨立。





#### **CORPORATE GOVERNANCE FUNCTIONS**

The Board is responsible for determining the policies for corporate governance of the Company and performing the corporate governance duties including:

- (a) to develop and review the Company's policies and practices on corporate governance;
- (b) to review and monitor the training and continuous professional development of Directors and senior management;
- (c) to review and monitor the Company's policies and practices on compliance with legal and regulatory requirements;
- (d) to develop, review and monitor the code of conduct and compliance manual (if any) applicable to employees and Directors: and
- to review the Company's compliance with Appendix 14 to the Listing Rules (Corporate Governance Code and Corporate Governance Report).

During the year, the Board has performed the corporate governance functions by reviewing the Company's corporate governance practices.

#### **DIRECTORS' TRAININGS**

Each newly appointed Director is provided with necessary induction and information to ensure that he/she has a proper understanding of the Company's operations and businesses as well as his/her responsibilities under relevant statues, laws, rules and regulations. The Company Secretary also provides Directors with updates on latest development and changes in the Listing Rules and other relevant legal and regulatory requirements from time to time.

#### 企業管治職能

董事會負責釐定本公司的企業管治政策及履行企 業管治職責,其中包括:

- 制定及檢討本公司的企業管治政策及常規;
- 檢討及監察董事及高級管理層的培訓及持續 專業發展;
- (c) 檢討及監察本公司遵守法律及監管規定的政 策及常規;
- 制定、檢討及監察適用於僱員及董事的操守 準則及合規手冊(如有);及
- 檢討本公司遵守上市規則附錄十四(《企業管 治守則》及《企業管治報告》)的情況。

年內,董事會已透過檢討本公司的企業管治常規 以履行企業管治職能。

#### 董事培訓

每名新委任的董事均獲得所需的就任須知及資 料,以確保其對本公司的運作及業務以及本身在 相關法令、法律、規則及法規下的職責均有適當 的理解。公司秘書亦會不時向董事提供有關上市 規則及其他相關法律及法規規定的最新發展及變 動的最新資料。



All Directors are encouraged to participate in continuous professional development to develop and refresh their knowledge and skills. The Company has arranged in-house trainings for Directors in the form of seminars and reading materials with appropriate emphasis on the roles, functions and duties of the Directors. During the year, a seminar was provided to all Board members for updates of the Listing Rules by legal advisor. A summary of trainings received by the Directors during the year according to the records provided by the Directors is as follows:

本公司鼓勵所有董事參與持續專業發展,以發展 並更新其知識及技能。本公司曾以研討會及派發 學習材料等形式為董事安排內部培訓,著重強調 董事的角色、職能及責任。年內,法律顧問已為 所有董事會成員舉辦研討會,以提供有關上市規 則的最新資料。根據董事所提供的記錄,董事於 年內所接受的培訓概述如下:

| Directors                                    | 董事                           | Type of trainings<br>培訓類別 |
|--|------------------------------|---------------------------|
| Executive Directors                          | 執行董事                         |                           |
| Lu Minfang (appointed on 15 September 2016)  | 盧敏放(於二零一六年九月十五日獲委任)          | A, B, C                   |
| Bai Ying                                     | 白瑛                           | A, C                      |
| Wu Wenting (appointed on 15 September 2016)  | 吳文婷(於二零一六年九月十五日獲委任)          | A, C                      |
| Sun Yiping (resigned on 15 September 2016)   | 孫伊萍(於二零一六年九月十五日辭任)           | A, C                      |
| Non-executive Directors                      | 非執行董事                        | ,                         |
| Ma Jianping (appointed on 19 February 2016)  | 馬建平(於二零一六年二月十九日獲委任)          | A, B, C                   |
| Niu Gensheng                                 | 牛根生                          | A, C                      |
| Tim Ørting Jørgensen                         | Tim Ørting Jørgensen         |                           |
| (appointed on 1 April 2016)                  | (於二零一六年四月一日獲委任)              | A, C                      |
| Filip Kegels (appointed on 1 April 2016)     | Filip Kegels(於二零一六年四月一日獲委任)  | A, C                      |
| Ning Gaoning (resigned on 19 February 2016)  | 寧高寧(於二零一六年二月十九日辭任)           | A, B, C                   |
| Yu Xubo (resigned on 15 September 2016)      | 于旭波(於二零一六年九月十五日辭任)           | A, C                      |
| Liu Ding (resigned on 15 September 2016)     | 柳丁(於二零一六年九月十五日辭任)            | A, C                      |
| Finn S. Hansen (resigned on 1 April 2016)    | Finn S. Hansen(於二零一六年四月一日辭任) | A, C                      |
| Christian Neu (resigned on 1 April 2016)     | Christian Neu(於二零一六年四月一日辭任)  | A, C                      |
| Independent Non-executive Directors          | 獨立非執行董事                      |                           |
| Jiao Shuge (alias Jiao Zhen)                 | 焦樹閣(又名焦震)                    | A, B, C                   |
| Julian Juul Wolhardt                         | Julian Juul Wolhardt         | A, C                      |
| Zhang Xiaoya                                 | 張曉亞                          | A, C                      |
| Yau Ka Chi (appointed on 1 October 2016)     | 邱家賜(於二零一六年十月一日獲委任)           | A, C                      |
| Wu Kwok Keung Andrew                         | 胡國強                          |                           |
| (resigned on 1 October 2016)                 | (於二零一六年十月一日辭任)               | A, C                      |
| Liao Jianwen (resigned on 15 September 2016) | 廖建文(於二零一六年九月十五日辭任)           | A, B, C                   |

- A: attending seminars and/or conferences and/or forums relevant to the business or directors' duties
- B: giving talks at seminars and/or conferences and/or forums
- reading materials relating to directors' duties and responsibilities and regulatory updates
- 出席與業務或董事職責有關的研討會及/或會議 及/或論壇
- 在研討會及/或會議及/或論壇上發表演説
- 閱讀與董事職責及責任及最新規管資料有關的學 習材料





#### **BOARD PROCEEDINGS**

The Board meets at least four times a year and additional operational meetings are also held, when required. The Company Secretary is responsible for preparing agenda and notices for the meetings. Senior management of the Group also provides the Directors with relevant information on a timely basis regarding key business developments of the Group and issues affecting the Group. Agenda and other information packages are normally delivered to the Directors before the meetings. The Directors also have independent access to the senior management in respect of operational issues. The Directors may take independent professional advice where appropriate to discharge their duties, at the Company's expenses.

The Board held five meetings during the year ended 31 December 2016 and one further meeting since 1 January 2017 up to the date of this report. Details of the Directors' attendance at the Board and Board Committee meetings, the annual general meeting of the Company (the "AGM") held in 2016 are set out in the following table.

#### 董事會處理事務程序

董事會每年最少舉行四次會議,並在有需要時也 會舉行其他業務會議。公司秘書負責編製會議議 程和通告。本集團高級管理層亦適時向董事提供 有關本集團主要業務發展和影響本集團事項的資 料。一般而言,議程和其他資料會在舉行會議前 發給董事。董事也可就營運事宜個別與高級管理 層商討。董事可在適當情況下徵詢獨立專業意 見,以便履行職責,費用由本公司負擔。

董事會截至二零一六年十二月三十一日止年度舉 行了五次會議,並於二零一七年一月一日至本報 告日期期間舉行了一次會議。各董事出席於二零 一六年舉行的董事會及董事委員會會議,以及本 公司股東週年大會(「股東週年大會」)的情況詳情 載於下表。

|   |                              |                    |                 |                        |                      | Strategy<br>and<br>Development | Annual             |
|---|------------------------------|--------------------|-----------------|------------------------|----------------------|--------------------------------|--------------------|
|   | W#                           | Board<br>Meetings* | Audit Committee | Remuneration Committee | Nomination Committee | Committee<br>戰略及               | General<br>Meeting |
| Directors                                   | - 董事<br>                     | 董事會會議*             | 審核委員會           | 新酬委員會                  | 提名委員會                | 發展委員會                          | 股東週年大會             |
| <b>Executive Directors</b>                  | 執行董事                         |                    |                 |                        |                      |                                |                    |
| Lu Minfang (appointed on 15 September 2016) | 盧敏放(於二零一六年九月十五日獲委任)          | 1/1                |                 |                        |                      | 1/1                            | 0/0                |
| Bai Ying                                    | 白瑛                           | 5/5                |                 |                        |                      |                                | 0/1                |
| Wu Wenting (appointed on 15 September 2016) | 吳文婷(於二零一六年九月十五日獲委任)          | 1/1                |                 | 0/0                    |                      |                                | 0/0                |
| Sun Yiping (resigned on 15 September 2016)  | 孫伊萍(於二零一六年九月十五日辭任)           | 3/4                |                 |                        |                      | 1/1                            | 0/1                |
| Non-executive Directors                     | 非執行董事                        |                    |                 |                        |                      |                                |                    |
| Ma Jianping (appointed on 19 February 2016) | 馬建平(於二零一六年二月十九日獲委任)          | 5/5                |                 |                        | 2/2                  | 1/1                            | 1/1                |
| Niu Gensheng                                | 牛根生                          | 3/5                |                 |                        |                      | 1/1                            | 0/1                |
| Tim Ørting Jørgensen (appointed on          | Tim Ørting Jørgensen         |                    |                 |                        |                      |                                |                    |
| 1 April 2016)                               | (於二零一六年四月一日獲委任)              | 4/4                |                 |                        | 0/0                  | 2/2                            | 0/1                |
| Filip Kegels (appointed on 1 April 2016)    | Filip Kegels(於二零一六年四月一日獲委任)  | 4/4                |                 |                        | 0/0                  | 2/2                            | 0/1                |
| Ning Gaoning (resigned on 19 February 2016) | 寧高寧(於二零一六年二月十九日辭任)           | 0/0                |                 |                        | 0/0                  |                                | 0/0                |
| Yu Xubo (resigned on 15 September 2016)     | 于旭波(於二零一六年九月十五日辭任)           | 1/4                |                 | 1/2                    |                      | 0/1                            | 0/1                |
| Liu Ding (resigned on 15 September 2016)    | 柳丁(於二零一六年九月十五日辭任)            | 0/4                |                 |                        |                      |                                | 0/1                |
| Finn S. Hansen (resigned on 1 April 2016)   | Finn S. Hansen(於二零一六年四月一日辭任) | 1/1                |                 |                        |                      |                                | 0/0                |
| Christian Neu (resigned on 1 April 2016)    | Christian Neu(於二零一六年四月一日辭任)  | 1/1                |                 |                        |                      |                                | 0/0                |



#### Corporate Governance Report 企業管治報告

| Directors                                    | 董事                   | Board<br>Meetings*<br>董事會會議* | Audit<br>Committee<br>審核委員會 | Remuneration<br>Committee<br>薪酬委員會 | Nomination<br>Committee<br>提名委員會 | Strategy<br>and<br>Development<br>Committee<br>戰略及<br>發展委員會 | Annual<br>General<br>Meeting<br>股東週年大會 |
|--|----------------------|------------------------------|-----------------------------|------------------------------------|----------------------------------|---|--|
| Independent Non-executive Directors          | 獨立非執行董事              |                              |                             |                                    |                                  |   |  |
| Jiao Shuge (alias Jiao Zhen)                 | 焦樹閣(又名焦震)            | 4/5                          | 2/2                         | 0/0                                | 2/2                              | 1/1   | 0/1                                    |
| Julian Juul Wolhardt                         | Julian Juul Wolhardt | 5/5                          | 3/3                         | 2/2                                | 2/2                              |   | 1/1                                    |
| Zhang Xiaoya                                 | 張曉亞                  | 5/5                          | 3/3                         | 2/2                                | 2/2                              |   | 0/1                                    |
| Yau Ka Chi (appointed on 1 October 2016)     | 邱家賜(於二零一六年十月一日獲委任)   | 1/1                          | 1/1                         |                                    |                                  |   | 0/0                                    |
| Wu Kwok Keung Andrew (resigned on            | 胡國強(於二零一六年十月一日辭任)    |                              |                             |                                    |                                  |   |  |
| 1 October 2016)                              |                      | 3/4                          | 2/2                         |                                    |                                  |   | 1/1                                    |
| Liao Jianwen (resigned on 15 September 2016) | 廖建文(於二零一六年九月十五日辭任)   | 2/4                          |                             | 1/2                                |                                  | 0/1   | 0/1                                    |

- During the year, the Company held four quarterly meetings and one other meeting to handle operational-level and investment matters. According to the Company's articles of association, the quorum for convening a Board meeting is two members.
- \* 本公司於年內舉行了四次季度會議及一次其他會議,以處理運作層面及投資等事宜。根據本公司組織章程細則,召開董事會會議的法定人數為二人。

Minutes of meetings of the Board and Board Committees are kept by the Company Secretary of the Company and are not only open for inspection by the Directors but also sent to the Directors for their records. All Directors have access to the Company Secretary of the Company, who is responsible for ensuring that the Board procedures are complied with and advising the Board on compliance matters.

董事會和董事委員會的會議紀錄由本公司的公司 秘書負責存置,不但可供董事查閱,同時也呈交 各董事以作記錄。全體董事均可與本公司的公司 秘書聯絡,而公司秘書負責確保董事會符合法規程序並就此向董事會提出建議。

#### CHAIRMAN AND CHIEF EXECUTIVE OFFICER

# The role of the Chairman is separate from that of the Chief Executive Officer to ensure a balance of power and authority. The Chairman is responsible for overseeing the functioning of the Board while the Chief Executive Officer is responsible for managing the Group's business. For the financial year ended 31 December 2016, the Chairman of the Board is Mr. Ma Jianping, a non-executive Director, and the Chief Executive Officer of the Company is Mr. Lu Minfang (since 15 September 2016) and Ms. Sun Yiping (up to 15 September 2016), each an executive Director.

#### 主席及總裁

本公司對主席與總裁角色加以區分,以確保權力得到平衡。主席負責監察董事會履行職能,而總裁則負責管理本集團的業務。截至二零一六年十二月三十一日止財政年度,本公司董事會主席為非執行董事馬建平先生,總裁為執行董事盧敏放先生(自二零一六年九月十五日起)及孫伊萍女士(至二零一六年九月十五日止)。

The Chairman shall ensure that Board meetings are planned and conducted effectively and all Directors are properly briefed on issues arising at Board meetings. He is also responsible for ensuring that the Directors receive adequate information in a timely manner, which must be accurate, clear, complete and reliable. The Chairman shall also ensure the Board works effectively and discharges its responsibilities; all key and appropriate issues are discussed by the Board in a timely manner; good corporate governance practices and procedures are established; and appropriate steps are taken to provide effective communication with Shareholders and that views of Shareholders are communicated to the Board as a whole.

主席須確保董事會會議有效籌劃和進行,而在董事會會議上就產生的問題,應向全體董事妥為簡報。他亦負責確保董事及時收取充足資料,而充資料必須準確、清晰、完備及可靠。主席亦須確保董事會有效地運作,履行應有職責,並良好的企業管治常規及程序,採取適當步驟保持與股東有效聯繫,以及確保股東意見可傳達到整個董事會。





#### APPOINTMENT, RE-ELECTION AND REMOVAL **OF DIRECTORS**

Each Director (for the avoidance of doubt, including the independent non-executive Directors) has entered into a letter of appointment with the Company for a term of three years. The Directors are subject to retirement by rotation and re-election at each annual general meeting of the Company in accordance with article 112 of the Company's articles of association. Directors appointed as an addition to the Board or to fill a casual vacancy on the Board will be subject to re-election by the Shareholders at the next following annual general meeting or the next following general meeting of the Company respectively after the appointment. Also, when an independent non-executive Director proposed for re-election has served the Company for more than nine years, his or her re-election will be subject to a separate resolution to be approved at the AGM.

#### **BOARD COMMITTEES**

To oversee particular aspects of the Company's affairs and to assist in the execution of its responsibilities, the Company has established four Board Committees under the Board, namely the Audit Committee, the Remuneration Committee, the Nomination Committee and the Strategy and Development Committee, each of which is governed by specific terms of reference approved by the Board, covering its functions, duties and powers. The terms of reference of the respective Board Committees have complied with the CG Code provisions and are disclosed on the websites of the Company and the Stock Exchange and are available for public inspection at the Company's principal place of business in Hong Kong.

#### REMUNERATION COMMITTEE

As at 31 December 2016, the Remuneration Committee comprised three members, two of whom are independent non-executive Directors (Mr. Julian Juul Wolhardt and Mr. Jiao Shuge (alias Jiao Zhen)) and the remaining one member is an executive Director (Ms. Wu Wenting). The Remuneration Committee is chaired by Mr. Julian Juul Wolhardt.

The duties of the Remuneration Committee are to review annually and recommend to the Board the overall remuneration policy and structure for the directors and senior management to ensure that the level of remuneration is linked to their level of responsibilities undertaken. These shall include making recommendations to the Board on the remuneration packages of individual executive Directors and senior management, including benefits in kind, pension rights and compensation payments, including any compensation payable for loss or termination of their office or appointment. The Remuneration Committee shall also evaluate annually the performance of the directors and the senior management and recommend to the Board specific adjustments in their remuneration and/or reward payments.

#### 董事的委任、重撰和罷免

每名董事(為免生疑,包括獨立非執行董事)已與 本公司訂立為期三年的委聘書。董事須根據本公 司的組織章程細則第112條在本公司每屆股東週年 大會上輪值告退和重選。委任為董事會新增成員 或填補董事會臨時空缺的董事,將於獲委任後分 別在下一個本公司股東週年大會或下一個本公司 股東大會上由股東重選。此外,倘獲提呈重選獨 立非執行董事已於本公司在任超過九年,彼的重 撰將以獨立決議案形式於股東週年大會通過。

### 董事委員會

為了監察本公司特定事務及協助履行其責任,本 公司董事會下設四個董事委員會,分別為審核委 員會、薪酬委員會、提名委員會和戰略及發展委 員會。各委員會分別受限於經董事會批准的特定 職權範圍,其中涵蓋了職能、職責及權力。董事 委員會各自的職權範圍已遵從企業管治守則條 文,並已於本公司及聯交所的網站披露,以及置 放於本公司的香港主要營業地點供公眾查閱。

#### 薪酬委員會

於二零一六年十二月三十一日,薪酬委員會有三 名成員,其中兩名為獨立非執行董事(Julian Juul Wolhardt先生及焦樹閣(又名焦震)先生),其餘一 名為執行董事(吳文婷女士)。Julian Juul Wolhardt 先生擔任薪酬委員會主席。

薪酬委員會的職責包括每年審閱董事和高級管理 層的整體薪酬政策及結構,並向董事會提出有關 建議,以確保薪酬水平與責任承擔相符。此應包 括向董事會建議個別執行董事及高級管理層的薪 酬待遇,包括非金錢利益、退休金權利及賠償金 額(包括喪失或終止職務或委任的賠償)。薪酬委 員會每年亦須評估董事和高級管理層的表現,並 就其薪酬及/或獎勵金應作出的特定調整,向董 事會提出建議。



The Company's policy on remuneration is to maintain fair and competitive packages based on business needs and industry practice. For determining the level of fees paid to members of the Board, market rates and factors such as each director's workload and required commitment will be taken into account. In addition, factors comprising economic and market situations, individual contributions to the Group's results and development as well as individual potential are considered when determining the remuneration packages of executive Directors.

本公司的薪酬政策乃根據業務需要及行業慣例維 持公平及具競爭力的薪酬福利。對於釐定支付予 董事會各董事袍金,會考慮市場水平與各項因 素,如董事工作量及所承擔的責任。此外,當釐 定執行董事薪酬福利時會考慮之因素包括:經濟 及市場情況、對本集團業績及發展的貢獻,以及 個人潛能等。

The Remuneration Committee held two meetings during the year ended 31 December 2016. During the year, the Remuneration Committee had performed the following:

薪酬委員會於截至二零一六年十二月三十一日止 年度舉行了兩次會議。本年度內,薪酬委員會完 成了下列各項工作:

- assessed the performance of the Directors and senior management;
- 評估董事及高級管理層的表現;
- reviewed and approved the remuneration for the Directors and senior management including terms of the letters of appointment;
- 檢討及批准董事及高級管理層的薪酬,包括 委聘書的條款;
- reviewed the remuneration policy and made recommendations to the Board:
- 檢討薪酬政策並向董事會提出建議;
- reviewed the Company's existing share option scheme and made recommendations to the Board; and
- 檢討本公司現行的購股權計劃並向董事會提 出建議;及
- reviewed the proposal of granting of shares according to the Company's share award scheme (the "share award scheme"), and made recommendations to the Board.
- 審議本公司按股票獎勵計劃(「股票獎勵計 劃」)授出股票的方案,並向董事會提出建議。

# REMUNERATION OF DIRECTORS AND SENIOR **MANAGEMENT**

# 董事及高級管理層薪酬

The remuneration of the members of the senior management by band for the year ended 31 December 2016 is set out below:

截至二零一六年十二月三十一日止年度,高級管 理層成員按組別劃分的薪酬載列如下:

| Remuneration bands (RMB)<br>薪酬組別(人民幣元) | Number of persons<br>人數 |
|--|-------------------------|
| 0–1,000,000                            | 0                       |
| 1,000,001–2,000,000                    | 3                       |
| 2,000,001–3,000,000                    | 2                       |
| 3,000,001-4,000,000                    | 0                       |
| 4,000,001–5,000,000                    | 1                       |

Further particulars regarding Directors' remuneration and the five highest paid employees as required to be disclosed pursuant to Appendix 16 to the Listing Rules are set out in notes 9 and 10 to the financial statements.

根據上市規則附錄十六須予披露的董事及五名最 高薪人士的薪酬詳情,載於財務報表附註9與10。





# NOMINATION COMMITTEE

As at 31 December 2016, the Nomination Committee comprised four members, one of whom is an independent non-executive Director (Mr. Julian Juul Wolhardt) and the remaining three members are non-executive Directors (Mr. Ma Jianping, Mr. Tim Ørting Jørgensen and Mr. Filip Kegels). The Nomination Committee is chaired by Mr. Ma Jianping.

Code Provision A.5.1 of the Corporate Governance Code provides that an issuer should establish a nomination committee which is chaired by the chairman of the board or an independent nonexecutive director and comprises a majority of independent nonexecutive directors. With effect from 15 September 2016, each of Mr. Jiao Shuge and Mr. Zhang Xiaoya (each an independent nonexecutive Director) ceased to be a member of the Nomination Committee, and each of Mr. Tim Ørting Jørgensen and Mr. Filip Kegels (each a non-executive Director) became a member of the Nomination Committee. As such, less than half of the members of Nomination Committee are independent non-executive Directors starting from 15 September 2016. The Directors are of the view that each of Mr. Tim Ørting Jørgensen and Mr. Filip Kegels is able to carry out his responsibilities as a member of the Nomination Committee in the best interest of the Shareholders notwithstanding that he is not an independent non-executive director as required under Code Provision A.5.1.

The responsibilities of the Nomination Committee are to determine the nomination policy, review the structure, size and composition, including the skills, knowledge and experiences of the Board and make recommendations to the Board regarding any proposed changes. The Nomination Committee is also responsible for identifying and nominating suitable candidates gualified to become Board members, in particular, candidates who can add value to the management through their contributions in the relevant strategic business areas and which appointments will result in the constitution of a stronger and more diverse Board, and makes recommendations to the Board on relevant matters relating to the appointment or re-appointment of Directors if necessary and succession planning for Directors, in particular the Chairman and the chief executive of the Company. In the selection process of a candidate to act as a Director, the Nomination Committee makes reference to criteria including, inter alia, reputation for integrity, accomplishment and experience in the dairy industry, professional and educational background, and commitment in respect of available time and assesses the independence of the independent non-executive Directors. The Board had also in August 2013 approved the adoption of the board diversity policy. Under such policy, board appointments will be based on merits and candidates will be considered against objective criteria, having due regard for the benefit of diversity on the Board. The selection of candidates on the Board is based on a range of diversity perspectives, including gender, age, cultural and education background, ethnicity, professional or industry experience, skills, knowledge and length of service. The Company will also take into account other factors based on its own business model and specific business needs from time to time. The Nomination Committee will continue to give adequate consideration to these measurable objectives when making recommendation of candidates for appointment to the Board.

# 提名委員會

於二零一六年十二月三十一日,提名委員會有四 名成員,其中一名為獨立非執行董事(Julian Juul Wolhardt先生),其餘三名為非執行董事(馬建平 先生、Tim Ørting Jørgensen先生及Filip Kegels先 生)。馬建平先生擔任提名委員會主席。

企業管治守則守則條文第A.5.1條規定發行人必 須設立由董事會主席或獨立非執行董事擔任主席 的提名委員會,成員須以獨立非執行董事佔大多 數。自二零一六年九月十五日起,獨立非執行董 事焦樹閣先生及張曉亞先生不再擔任提名委員會 成員,並由非執行董事Tim Ørting Jørgensen先生 及Filip Kegels先生出任提名委員會成員。因此, 自二零一六年九月十五日起,提名委員會中,獨 立非執行董事人數不足一半。董事認為,儘管Tim Ørting Jørgensen先生及Filip Kegels先生均並非守 則條文第A.5.1條規定的獨立非執行董事,但彼等 均有能力履行其作為提名委員會成員的職責,並 以股東的最大利益行事。

提名委員會負責制定提名政策、就董事會的架 構、規模和組成(包括技能、知識和經驗)作出檢 討,並就任何變動方案向董事會提出建議。提名 委員會亦負責物色並提名適合成為董事會成員的 人選,倘若有關人選能夠在有關的策略性業務領 域作出貢獻,尤其對管理層起增值作用,並且有 關委任會致使董事會成員組合更為強健和全面, 並就有關董事的委任或重新委任(如有需要)及董 事(尤其是本公司主席及主要行政人員)繼任計劃 的相關事宜,向董事會提出建議。在董事候選人 的篩選過程中,提名委員會所參照的標準包括有 關人選的廉正信譽、乳業方面的成就和經驗、專 業和教育背景以及其對時間投入的承擔,並會評 估獨立非執行董事的獨立性。董事會亦已於二零 三年八月批准採納董事會多元化政策。根據有 關政策,董事會任命將用人唯才,在考慮人選時 以客觀條件充份顧及董事會成員多元化的裨益。 董事會甄選人選將按一系列多元化角度為基準, 包括性別、年齡、文化及教育背景、種族、專業 或行業經驗、技能、知識及服務年期。本公司亦 會因應其自有業務模式及不時的特定業務需要而 考慮其他因素。提名委員會向董事會就委任人選 向董事會作出推薦建議時,將繼續充分檢討該等 可計量目標。



The Nomination Committee held two meetings during the year ended 31 December 2016 to discuss the new appointments and resignations of Directors during the year and to assess the independence of the independent non-executive directors of the Company and to review the structure, size, composition and diversity of the Board, etc.

提名委員會於截至二零一六年十二月三十一日止 年度舉行了兩次會議,以討論年內董事新委任及 退任,及評估本公司獨立非執行董事的獨立程 度,並檢討董事會結構、人數、組成及多元程度 等。

#### **AUDIT COMMITTEE**

As at 31 December 2016, the Audit Committee comprised three independent non-executive Directors (Mr. Julian Juul Wolhardt, Mr. Zhang Xiaova and Mr. Yau Ka Chi) in which two possess the relevant professional qualifications required under the Listing Rules. The Audit Committee is chaired by Mr. Yau Ka Chi.

The Audit Committee serves as a focal point for communication between other Directors, the external auditors, and the management as their duties relate to financial and other reporting, risk management, internal controls and auditing. The Audit Committee assists the Board in fulfilling its responsibilities by providing an independent review of financial reporting and by satisfying itself as to the effectiveness of the Company's internal controls and as to the efficiency of the audits.

The Audit Committee held three meetings during the year ended 31 December 2016. During the year, the Audit Committee has performed the following:

- met with the external auditors to discuss the general scope and findings of their audit and interim review works;
- reviewed external auditors' management letter and management's response;
- reviewed and recommended to the Board for approval of the external auditors' remuneration;
- made recommendations to the Board on the re-appointment of the external auditors:
- reviewed the external auditors' independence, objectivity and the effectiveness of the audit process;
- reviewed and monitored the integrity of financial statements, annual and interim reports, and annual and interim results announcements of the Company;

# 審核委員會

於二零一六年十二月三十一日,審核委員會成員 包括三名獨立非執行董事(Julian Juul Wolhardt先 生、張曉亞先生及邱家賜先生),其中兩名董事擁 有上市規則所規定的相關專業資格。邱家賜先生 擔任審核委員會主席。

審核委員會充當其他董事、外部核數師和管理層 之間的溝通渠道,因為此等人士的職責涉及財務 和其他申報、風險管理、內部監控及核數事宜。 審核委員會應對財務報告作出獨立審閱,並確保 本身信納本公司內部監控的效益和核數效率,藉 此協助董事會履行其職責。

審核委員會於截至二零一六年十二月三十一日止 年度舉行了三次會議。在本年度內,審核委員會 完成了下列各項工作:

- 與外部核數師討論其核數和中期審閱工作的 一般範疇和結果;
- 審閱外部核數師的管理建議書和管理層的回
- 檢討外部核數師酬金並建議董事會予以批 准;
- 就重新委任外部核數師事宜,向董事會提出 建議;
- 檢討外部核數師的獨立性、客觀性和核數程 序的效益;
- 檢討並監察本公司的財務報表、年報和中期 報告以及年度和中期業績公佈的完整性;



# 888

# Corporate Governance Report 企業管治報告

- reported to the Board on matters relating to the Audit Committee under the CG Code;
- reviewed the Group's financial controls, internal control and risk management systems;
- discussed auditing, internal control, risk management and financial reporting matters before recommending them to the Board for approval; and
- reviewed the arrangements that employees of the Company and those who deal with the Company can use, in confidence, to raise concerns about possible improprieties in financial reporting, internal controls or other matters.

All issues raised by the external auditors and the Audit Committee have been addressed by the senior management. The work and findings of the Audit Committee have been reported to the Board. During the year, no issues brought to the attention of the senior management and the Board were of sufficient significance for disclosure in the annual report.

Other than the reporting responsibilities of the Company's auditors (please refer to the independent auditors' report set out on pages 103 to 110), the Directors acknowledge their responsibility for preparing the financial statements of the Group which give a true and fair view of the consolidated financial position as at 31 December 2016 and the consolidated financial performance and cash flows of the Group for the year then ended.

# RISK MANAGEMENT AND INTERNAL CONTROL

The Board has the overall responsibility for maintaining sound and effective risk management and internal control systems and for reviewing their effectiveness. The objectives of the risk management and internal control of the Group are: to rationally establish comprehensive risk management strategies in a systematic manner and to apply the concepts, philosophies, procedures and tools of risk management throughout the establishment and implementation of strategies for effectively managing the risks while reasonably ensuring the realization of the Group's strategic objectives and operation objectives and propelling the sustainable development of the enterprise. Such risk management and internal control systems are designed for managing risks rather than eliminating the risk of failure to achieve business objectives, and can only provide reasonable and not absolute assurance against material misstatement or loss.

- 根據企業管治守則就有關審核委員會的事宜 向董事會匯報;
- 一檢討本集團的財務監控、內部監控及風險管 理系統;
- 就審核、內部監控、風險管理和財務報告事項,於建議董事會予以批准前進行討論;及
- 一檢討本公司設定的有關本公司僱員及其他與 本公司有往來者可秘密就財務匯報、內部監 控或其他方面可能發生的不正當行為提出關 注的安排。

高級管理層已就外部核數師和審核委員會提出的 所有問題作出回應。審核委員會的工作和結果已 經向董事會匯報。本年度內,需要高級管理層和 董事會注意的問題的重要性不足以在年報內作出 有關披露。

除本公司核數師肩負呈報責任(請參閱第103頁至 第110頁所載的獨立核數師報告)外,董事知悉其 須負責編製本集團的財務報表。此等財務報表須 真實公平反映本集團於二零一六年十二月三十一 日的綜合財務狀況及本集團截至該日止年度的綜 合財務表現及現金流量。

# 風險管理及內部監控

董事會須全面負責維持完善及有效的風險管理及內部監控系統並檢討其效能。本集團風險管理及內部監控的目標是:通過科學合理地制訂全面風險管理戰略,將風險管理的意識、理念、流程中風險管理有效落地,合理保證本集團戰略目標的實現,促進企業的可持續發展。結論經營目標的實現,促進企業的可持續發展。未能達成業務目標的風險,而且就避免重大的失實成業務目標的風險,而且就避免重大的失資或損失而言,僅能作出合理而非絕對的保證。



# 444

Corporate Governance Report 企業管治報告

The Group has set up a comprehensive risk management and internal control system, forming an effective system for labor division and three lines of defense in risk management, with the first line being each of the business units; the second line being the Risk and Internal Control Management Committee (hereinafter referred to as "Risk Control Committee"), risk management functions and each of the business review and supervision departments while the third being the internal audit and disciplinary review function.

本集團已建立起全面風險管理和內部監控體系, 形成科學有效的職責分工體系,建立風險管理三 道防線,即各業務單位為第一道防線;風險與內 控管理委員會(以下簡稱「風控委員會」)、風險管 理部門、各業務檢查監督部門為第二道防線;內 部審計和紀檢監察部門為第三道防線。

## **Risk Management**

The Group has set up a risk management framework comprising Risk Control Committee, the risk management department and the risk management commissioners of each business unit, and has clearly outlined the responsibilities of each risk management unit. The Group, through complying with the risk management framework under COSO (Committee of Sponsoring Organisations of the Treadway Commission) and introducing external consultation bodies for providing guidance and training on risk management and advocating the culture of risk management, has gradually enhanced the professional standard of the risk management staff.

The Group has established a series of basic regulatory control measures over risk management where the Audit Committee, the risk management committee of the management and the risk management department of the Group are responsible for the supervision and implementation of such measures. The risk management department of the Group follows the principle of "building the concepts of risk management and implementing the risk management policies" and through identifying and evaluating the risks in seven aspects, namely, the Group's strategies, market, finance, operation, law and compliance, quality and food safety as well as sustainable development, it places strong emphasis on the significant risks at the Group level, the business system level and the business operation level. Based on the principle of managing risks in different categories and ranks, it adopts a rotational management method in risk identification, risk evaluation, risk responses, risk control and risk reporting. Based on such an initiative, it has formulated appropriate risk strategies to effectively reduce and avoid the adverse impact brought by such significant risks to the Group's strategic objectives, operation objectives and sustainable development.

#### 風險管理

本集團已建立由風控委員會、風險管理部門、各業務單元風險管理專員組成的風險管理架構,並明確風險管理各單位的職責:通過遵守COSO (Committee of Sponsoring Organisations of the Treadway Commission)風險管理框架、引進外部諮詢機構進行風險管理指導和培訓、倡導風險管理文化等方式,逐步提高風險管理人員的專業素質。



In 2016, on the basis that a comprehensive risk management framework has been established and the formulation of the basic regulations for risk management has been basically completed, the Group has continuously dealt with, monitored and reported on the risks that were assessed as material to the Group and managed other significant risks according to the level and category. The focus of risk management, the responsible departments and responsible persons, the flow of management and the report system have been further clarified, which enables the risk management to be developed to the "defined stage". As the second line of defense of risk management, the risk management department of the Group fully takes part in, oversees and reports on the process and the results of material risk management of the risk management business department, which is the first line of defense of risk management. Meanwhile, the Group, after taking into account the Group's strategic and operation objectives, will conduct a new round of risk identification and assessment when appropriate, so as to manage factors that materially and adversely affect the achievement of the Company's strategic and operational objectives.

The chief executive officer of the Group and the Party secretary of the Group who is in charge of risk control and auditing business serve as the chairman and the deputy chairman of the Risk Control Committee respectively while the committee members primarily comprise the head of the major business management systems. The Risk Control Committee has set up a specialized risk management department which will be responsible for dayto-day management and the risk management department will report to the Risk Control Committee regularly on their works in risk management. Meanwhile, the Risk Control Committee and the risk management department will report at least twice a year to the Audit Committee on their works in risk management and the Audit Committee will evaluate and supervise the work of the Risk Control Committee.

#### **Internal Control**

The Board is responsible for maintaining an established and effective internal control system, to safeguard the assets of the Group and the interest of shareholders, and for reviewing its effectiveness regularly. Aiming at strengthening the risk management culture of the Group and minimizing the impacts of the major risks on the business and earnings of the Group, the senior management of the Group meets to actively evaluate and review the significant risks to which the Group is exposed to and reports to the Board on a regular basis. The Group also appoints external consultants, when considered appropriate, to review the Group's internal control, working systems and workflows, as well as the management systems, and to make suggestions on system enhancement.

二零一六年,本集團在已建立了全面風險管理框 架、基本完成了風險管理基礎規範建設基礎上, 對評估的本集團重大風險進行持續的應對、監督 和報告管理,對其他重要風險進行分層分級管 理,風險管理的重點、責任部門與責任人、管理 流程、報告機制進一步明確,使風險管理成熟度 上升到「已定義階段」。作為風險管理第二道防線 的本集團風險管理部門,全面參與、監督和報告 作為第一道防線的風險管理業務部門對重要風險 的管理過程和管理結果,同時,結合本集團戰略 和經營目標,適時進行新的風險識別與評估,以 應對影響企業戰略和經營目標實現的重大不利因

風控委員會由本集團總裁擔任主席,由分管風控 與審計業務的集團黨委書記擔任常務副主席,委 員由主要業務管理系統第一負責人組成,風控委 員會設立專門的風險管理部門進行日常管理,風 險管理部門定期向風控委員會報告風險管理工 作。同時,風控委員會和風險管理部門至少每年2 次向審核委員會報告風險管理工作,接受審核委 員會的工作評審和監督。

# 內部監控

董事會有責任維持穩健而有效的內部監控機制, 以保護本集團的資產及股東的權益,並定期檢討 有關機制是否有效。本集團的高級管理層定期舉 行會議,積極評估及檢討本集團面對的重大風 險,旨在強化本集團的風險管理文化,盡量減低 主要風險對本集團業務及盈利所帶來的影響,並 會定期向董事會彙報情況。本集團也適時聘用外 部顧問,以檢討本集團的內部監控、工作制度和 流程,以及管理體系等方面,並提供優化系統的 建議。



#### 手年報 ▲ ▲ ▲

Corporate Governance Report 企業管治報告

The Board has reviewed the risk management and internal control systems of the Group for the year ended 31 December 2016 and considered them to be effective and adequate.

Apart from strict implementation of a performance assessment system and training programs for its staff, the Group has in place a series of written working systems in respect of business, production, finance, legal compliance and administration aspects, to ensure the significant risks, to which the Group is exposed, are contained:

- Control environment The Group has established defined organizational structures. Authority to operate various business functions is delegated to respective management within limits set by senior management of the headquarters or the executive Directors. The senior management meets on a regular basis to discuss and approve business strategies, plans and budgets prepared by individual business units. The performance of the Group is reported to the Board on a regular basis.
- Risk assessment The Group identifies, assesses and ranks the risks that are most relevant to the Group's business according to their likelihood, financial consequence and reputational impact on the Group.
- Control activities Policies and procedures are set for each business function, in which approvals, authorization, verification, recommendations, performance reviews, asset security and segregation of duties are included.
- Information and communication The Group's working systems document operational procedures of all business units, as well as authorization and approval procedures for significant decision making.
- Monitoring The Group adopts a control and risk selfassessment methodology, continuously assessing and managing its business risks by way of assessment by the headquarters of the Group and each business unit on a regular basis, and communication of key control procedures to employees.

董事會已審閱本集團截至二零一六年十二月 三十一日止年度的風險管理及內部監控系統並認 為其有效而足夠。

本集團已設立一系列就業務、生產、財務、法律及行政等方面的書面工作制度,以及對員工的表現實施嚴格考核制度及為員工提供培訓,以確保本集團面對的重大風險得以控制:

- 監控環境一本集團有清晰的組織架構,授權各管理層經營不同業務職能的權力,惟該權力乃受限於總部高級管理層或執行董事的限制。高級管理層定期討論及批核個別業務單位所編製的業務策略、計劃及預算,而本集團的表現將定期向董事會報告。
- 風險評估一本集團根據業務最相關的風險發生的可能性及該等風險對本集團的財務及信譽所造成的影響進行識別、評估及評級。
- 監控活動一為各業務功能設定政策及程序, 當中包括批文、認可、核證、建議、表現檢 討、資產擔保及職責劃分。
- 信息及溝通一本集團的工作制度以書面形式 列明所有業務單位的運作程序,以及重大決 策的授權及批准程序。
- 監察一本集團採用監控及風險自我評估方法,透過本集團總部及各業務單位定期進行的考核及向員工傳遞主要監控程序,以持續評估及管理其業務風險。





#### **Internal Audit**

The Group has set up an independent internal audit department which will directly report to the Party secretary of the Group who is in charge of risk control and auditing business and the Audit Committee. In addition to maintaining objectivity and independency, the internal audit department also adheres to the management philosophy of "focusing on significant risks, prompting the improvement in management and increasing the value of the enterprise", and the standard of "objectivity, integrity, capability and confidentiality", with a view to constantly raising the quality of internal audit, adopting systematic ways to evaluate the effectiveness of the Group in corporate governance, risk management and control, procuring consistent improvement thereon, enhancing the value of the enterprise and reasonably ensuring the realization of corporate strategies and operation objectives.

In 2016, the internal audit department has completed the formulation of annual audit plan and the layout of audit requirements of the management approved by the management and the Audit Committee. The Audit Committee has also monitored and reviewed the effectiveness and result of the work of internal audit. Based on the risk assessment and the needs of the management, the internal audit department conducted internal audit and project audit in the risks areas that were significant to the Company and attached great importance to the follow-up and rectification in relation to the audit findings, which promoted the effective coping of significant operational risks and the improvement in management. Meanwhile, the Group has approved the establishment and the promotion of the standards for ICQ (Internal Control Questionnaire), further enhancing the awareness of internal control of business units and their ability of self-management.

The internal audit department attends the Audit Committee meeting and reports the works on internal audit at least twice a year. Significant audit findings can be directly and freely reported to the Audit Committee. Resources such as the annual budget on management fee, staffing of the internal audit department and competence are guaranteed to be taken into consideration by the Audit Committee and necessary support will be provided. This is to ensure that sufficient audit resources are allocated to the internal audit department for effective fulfilment of annual work objectives and responsibilities.

#### 內部審計

本集團已設立具有獨立性的內部審計部門,直接 向本集團分管風控與審計的集團黨委書記和審核 委員會彙報,內審部門遵循「聚焦重要風險、催化 管理改善、增加企業價值]的管理思想,保持客觀 性、獨立性原則,遵循[客觀、誠信、勝任、保 密]的標準,持續提高內部審計質量,採用科學系 統方法評估本集團在公司治理、風險管理和控制 方面的有效性並促進其持續改善,為企業增加價 值,合理保證企業戰略和經營目標的實現。

二零一六年,內部審計部門已完成經營管理層和 審核委員會批准的年度審計工作計畫和管理層的 審計需求,各項內審工作有效性及成果均經過審 核委員會的監督和審核。內部審計部門在風險 評估和管理層需求的基礎上,對企業重要的風 險領域進行了內部控制審計和專項審計,並著重 於審計發現的跟踪整改,促進了重要經營風險的 有效應對和管理的改善。同時,本年度通過ICQ (Internal Control Questionnaire)標準的建立和推 廣,進一步強化業務單位的內控意識和提升其自 我管理的能力。

內部審計部門每年參加至少兩次審核委員會會議 並彙報內審工作,對重大審計發現可不受限制地 向審核委員會直接彙報。內部審計部門的年度管 理費用預算、人員配備及勝任能力等資源保證得 到審核委員會的關注和支持,確保內部審計部門 擁有充足審計資源以有效完成年度工作目標和履



# 444

# Corporate Governance Report 企業管治報告

# **Handling and Dissemination of Inside Information**

The Group has formulated an internal Code on Information Disclosure to ensure the truthfulness, accuracy, completeness and timeliness of information disclosure of the Group in accordance with the SFO and the Listing Rules. The Code provides for detailed rules in the following areas.

- basic principles of information disclosure
- information that needs to be disclosed and the criteria thereof
- duties of the parties responsible for information disclosure
- procedures for the circulation, review and disclosure of information
- confidentiality of the undisclosed information
- information communication system with investors, securities analysts and the media, etc.
- accountability and handling measures

#### **Disciplinary Inspection and Reporting Channels**

The Group has set up a specific disciplinary department, which is responsible for investigating and handling reported matters on breach of disciplines or rules, misconducts and corruptions. This is to demonstrate openly to our business partners and staff on the methods and channels of reporting. At the end of 2015, the methods and channels of reporting were published on the Company's website. Such measures would have a deterrent and preventive effect on matters related to breach of disciplines or rules.

For the year ended 31 December 2016, the Audit Committee carried out review and evaluation on the Group's risk management and internal control systems and reporting channels, the resources, the staff qualification and experience for audit functions and the effectiveness of the work undertaken and there were no significant areas of concerns identified during the evaluation of the risk management and internal control systems and reporting channels. The Board had examined the risk management and internal control systems including financial, operational and compliance controls and reviewed the evaluation performed by the Audit Committee, the management and internal and external auditors, on the effectiveness of the risk management and internal control systems of the Group and considered them effective and adequate. No significant areas of concerns were identified.

#### 處理及發佈內幕消息

本集團已制訂關於信息披露的內部守則確保本集團信息披露真實、準確、完整、及時並符合證券 及期貨條例及上市規則要求。內部守則在以下方面進行了詳細規定。

- 一 信息披露的基本原則
- 需要披露的信息及其標準
- 一 負責信息披露人員的職責
- 傳閱、審閱及披露信息的程序
- 未披露信息的保密
- 與投資者、證券分析師及媒體等各方的信息 交流制度
- 責任及處理措施

#### 紀檢監察與舉報途徑

本集團已設立專門的紀檢監察部門,負責對各類 違紀違規、瀆職、腐敗行為的舉報進行調查和處 理,對合作夥伴和員工等相關方公示了舉報途徑 和方式,並於二零一五年年底在本公司網頁上對 外公示了舉報途徑和方式,對各類違紀違規等行 為起到了威懾和防範作用。





The Board also reviewed the adequacy of resources, qualifications and experience of staff of the Company's accounting, internal audit and financial reporting functions and their training programmes and budget and considered that they are adequate.

# **EXTERNAL AUDITORS**

The Group's independent external auditors are Ernst & Young. The Audit Committee is responsible for the appointment of the external auditors and reviewing the non-audit functions performed by the external auditors for the Group. In particular, the Audit Committee will, prior to the execution of contract with external auditor and the commencement of their duties, consider whether the non-audit functions will result in any potential material conflict of interest.

Details of fees paid or payable to Ernst & Young for the year ended 31 December 2016 are as follows:

董事會亦檢討了本公司負責會計、內部審計及財 務彙報職能方面的資源、員工的資歷及經驗、彼 等的培訓計劃及預算等的足夠性,檢討後認為是 足夠的。

# 外部核數師

本集團的獨立外部核數師為安永會計師事務所。 審核委員會負責委聘外部核數師及審閱外部核數 師為本集團進行的非核數工作。特別是審核委員 會將於與外部核數師簽訂合約及開始履行其職責 前,考慮有關非核數工作會否導致出現任何潛在 重大利益衝突。

截至二零一六年十二月三十一日止年度支付或應 支付予安永會計師事務所的費用詳情如下:

| Services rendered                           | 提供的服務     | <b>2016</b><br>二零一六年<br>RMB'000<br>人民幣千元 | 2015<br>二零一五年<br>RMB'000<br>人民幣千元 |
|---|-----------|--|-----------------------------------|
| Annual audit                                | 年度審計      | 4,100                                    | 4,100                             |
| Interim review                              | 中期審閱      | 700                                      | 700                               |
| Other subsidiaries' annual audit            | 其他子公司年度審計 | 1,950                                    | 1,350                             |
| Non-audit service                           | 非審計服務     |  |                                   |
| Review on continuing connected transactions | 審閲持續關連交易  | 45                                       | 40                                |
| Other professional services*                | 其他專業服務*   | 900                                      | 1,320                             |
|   |           | 7,695                                    | 7,510                             |

- Other professional services include agreed-upon procedures services, options incentives scheme consultation service and IT consultation service, etc.
- 其他專業服務包括商定程序服務、期權激勵計劃 諮詢服務及信息技術諮詢服務等。

除上述已付或應付核數師的費用外,本集團在聯

交所主板上市的子公司雅士利年內已付/應付核

數師酬金人民幣3,190,000元(二零一五年:人民

In addition to the above fees paid or payable to the auditors, Yashili, a subsidiary of the Group listed on the Main Board of the Stock Exchange, has an amount of RMB3,190,000 (2015: RMB2,930,000) paid/payable as auditors' remuneration during the year.

幣2,930,000元)。 董事會滿意安永會計師事務所

The Board is satisfied with the audit fees, process and effectiveness of Ernst & Young and has recommended their reappointment as the Company's external auditors at the forthcoming annual general meeting.

董事會滿意安永會計師事務所的核數費用、程序 及效益,並已建議在應屆股東週年大會續聘安永 會計師事務所為本公司的外部核數師。



# STRATEGY AND DEVELOPMENT COMMITTEE

The Company has established a Strategy and Development Committee on 27 August 2009. As at 31 December 2016, the Strategy and Development Committee comprised one executive Director, Mr. Lu Minfang, four non-executive Directors, Mr. Ma Jianping, Mr. Niu Gensheng, Mr. Tim Ørting Jørgensen and Mr. Filip Kegels. The Strategy and Development Committee is chaired by Mr. Ma Jianping.

The principal duties of the Strategy and Development Committee include drawing up long-term development strategies and significant investments on financing plans of the Company, proposing significant capital investment for operation projects, and conducting studies and making recommendations on important matters that would affect the development of the Company.

#### **COMPANY SECRETARY**

The Company Secretary is a full time employee of the Company and has day-to-day knowledge of the Company's affairs. The Company Secretary is responsible for facilitating the Board process, as well as communication among Board members, with Shareholders and management. For the year ended 31 December 2016, the Company Secretary has confirmed that he has taken no less than 15 hours of relevant professional trainings.

# **CONSTITUTIONAL DOCUMENTS**

During the year, there is no significant change in the Company's constitutional documents.

# **DIRECTORS' SECURITIES TRANSACTIONS**

The Company has adopted, in terms no less exacting than, the standard required by the Model Code for Securities Transactions by Directors of Listed Issuers set out in Appendix 10 of the Listing Rules as the Company's code of conduct and rules governing dealings by all the Directors in the securities of the Company (the "Model Code"). Having made specific enquiry of all the Directors, the Company confirms that, during the year ended 31 December 2016, all the Directors have strictly complied with the Model Code.

# 戰略及發展委員會

本公司於二零零九年八月二十七日成立戰略及發展委員會,於二零一六年十二月三十一日,戰略及發展委員會由一名執行董事(盧敏放先生)、四名非執行董事(馬建平先生、牛根生先生、Tim Ørting Jørgensen先生及Filip Kegels先生)組成。馬建平先生擔任戰略及發展委員會主席。

戰略及發展委員會的主要職責為草擬本公司長期 發展策略及融資計劃的重大投資、就經營項目提 出重大資本投資建議,並對影響本公司發展的重 要事宜進行研究及作出建議。

# 公司秘書

公司秘書為本公司全職僱員,了解本公司的日常事務。公司秘書負責安排董事會工作,以及促進董事會成員、與股東及管理層之間的溝通。公司秘書確認,其於截至二零一六年十二月三十一日止年度已參加不少於15小時的相關專業培訓。

# 組織章程文件

本年內,本公司組織章程文件概無任何重大變動。

# 董事的證券交易

本公司已採納不遜於上市規則附錄十所載上市發 行人董事進行證券交易的標準守則的規定準則, 作為規管本公司所有董事進行本公司證券交易的 行為守則和規則(「標準守則」)。對所有董事作 出特定查詢後,本公司確認所有董事於截至二零 一六年十二月三十一日止年度一直嚴格遵守標準 守則。





# **INVESTOR RELATIONS AND COMMUNICATIONS**

The Company adopts a proactive policy in promoting investor relations and communications. Regular meetings are held with institutional investors and financial analysts to ensure two-way communications on the Company's performance and development. When the Company announces its interim and annual results, briefings are conducted to apprise investors, analysts and the press of the Group's operating results as well as business strategies and outlook. Investor relations website is updated on a timely basis to ensure that investors are able to have access to the Company's information, latest news and reports.

Separate resolutions are proposed at general meetings for each substantially separate issue, including election of Directors. Poll voting has been adopted for decision-making at shareholders' meeting. Details of poll voting procedures were included in the circular dispatched to the Shareholders. The circular also included relevant details of proposed resolutions and biographies of the Directors standing for election.

# SHAREHOLDERS' RIGHTS

# Convening of extraordinary general meeting on requisition by Shareholders

According to the articles of association of the Company, any two or more Shareholders or any one Shareholder which is a recognized clearing house (or its nominee(s)) holding as at the date of deposit of the requisition not less than one-tenth of the paid up capital of the Company which carries the right of voting at general meetings of the Company shall have the right, by written requisition, to convene an extraordinary general meeting by depositing the written requisition at the principal office of the Company in Hong Kong at Suites 801-2, 8th Floor, COFCO Tower, 262 Gloucester Road, Causeway Bay, Hong Kong for the attention of the Company Secretary, specifying the objects of the meeting, the name(s) and contact details of the requisitionist(s) and signed by the requisitionist(s).

If the Board does not within 21 days from the date of deposit of the requisition proceed duly to convene the meeting to be held within a further 21 days, the requisitionist(s) themselves or any of them representing more than one-half of the total voting rights of all of them, may convene the general meeting in the same manner as that in which meetings may be convened by the Board provided that any meeting so convened shall not be held after the expiration of three months from the date of deposit of the requisition, and all reasonable expenses incurred by the requisitionist(s) as a result of the failure of the Board shall be reimbursed to them by the Company.

# 投資者關係及溝涌

本公司採取積極政策推動投資者關係及增進溝 通。本公司定期與機構投資者及財務分析員舉行 會議,以確保就本公司的表現及發展維持雙向的 溝通。當本公司宣佈中期及年度業績時,會以簡 報會形式知會投資者、分析員及媒體有關本集團 的營運業績和業務策略及展望。本集團會及時更 新投資者關係網站,以確保投資者可查閱本公司 的資訊、最新消息及報告。

股東大會上就每一重要事項提呈獨立的決議案, 包括董事選舉。股東大會上採用投票表決方式作 出決策。有關投票表決程序的詳情列載於寄發予 股東的通函內。通函亦詳列有關提呈決議案的詳 情及候選董事的履歷。

# 股東權利

# 應股東要求召開股東特別大會

根據本公司組織章程細則,於送達要求之日持有 附帶本公司股東大會投票權的不少於十分之一繳 足股本的任何兩名或以上股東或任何一名股東(為 一間認可結算所(或其代理人)),有權提出書面 要求召開股東特別大會。書面要求應送達本公司 於香港的主要辦事處(地址:香港銅鑼灣告士打道 262號中糧大廈8樓801-2室),並以公司秘書為收 件人,當中須列明大會的目的、請求人的姓名及 聯絡資料,並由請求人簽署。

倘董事會於送達要求之日起計21日內並無按既定 程序在之後的21日內召開大會,則請求人自身或 當中持有彼等全部投票權50%以上的任何請求人 可按董事會召開大會的相同方式召開股東大會。 惟按上述方式召開的任何大會不得於送達有關要 求之日起計三個月屆滿後召開,且本公司須向請 求人償付因應董事會未有召開大會而致使彼等須 召開大會所合理產生的所有開支。



# **Procedures for directing Shareholders' enquiries to the Board**

For enquiries to the Board, the Shareholders may contact the Company Secretary at the Hong Kong office of the Company at Suites 801-2, 8th Floor, COFCO Tower, 262 Gloucester Road, Causeway Bay, Hong Kong or by email to info@mengniuir.com. The Company will endeavor to respond to their queries in a timely manner. Shareholders may also make enquiries with the Directors at the general meetings of the Company.

In addition, the Shareholders can contact Computershare Hong Kong Investor Services Limited, the share registrar of the Company in Hong Kong, if they have any enquiries about their shareholdings and entitlements to dividend

# Procedures for putting forward proposals at general meetings by Shareholders

A Shareholder may, during the period commencing no earlier than the day after the despatch of the notice of any general meeting and ending no later than seven days prior to the date of such general meeting, give a notice in writing to the Nomination Committee of the Company of his/her intention to propose any person (other than himself/herself) for election to the office of a Director and a notice in writing signed by the person to be proposed of his/her willingness to be elected. Such notices shall be sent to Suites 801-2, 8th Floor, COFCO Tower, 262 Gloucester Road, Causeway Bay, Hong Kong, for the attention of the Company Secretary, specifying the name and contact details of the shareholder putting forward the proposal for election of Director and the name and contact details of the person proposed to be elected.

Other than the above concerning a proposal of a person for election as a Director, Shareholders may follow the procedures set out above to convene an extraordinary general meeting for any business specified in such written requisition.

# 股東可向董事會提出查詢的程序

股東如欲向董事會作出查詢,可聯絡本公司公司秘 書,地址為香港銅鑼灣告十打道262號中糧大廈8 樓801-2室,或電郵至info@mengniuir.com。本公 司定當盡力及時回應他們的查詢。股東亦可於本 公司股東大會上向董事查詢。

此外,股東如欲查詢其持股及獲派股息的權利, 可聯絡本公司的香港股份過戶登記處香港中央證 券登記有限公司。

# 股東在股東大會提出建議的程序

在不早於寄發任何股東大會通知翌日起至不遲於 該股東大會舉行日期前七日止之期間內,股東可 向本公司提名委員會發出表明有意建議任何人士 (不包括其本人)選舉董事的書面通知,及由該獲 建議人士簽署表明願意獲選舉的通知。該等通知 須送交香港銅鑼灣告士打道262號中糧大廈8樓 801-2室,以公司秘書為收件人,當中須列明提出 選舉董事建議的股東之姓名及聯絡資料,以及獲 建議選舉的人士之姓名及聯絡資料。

除上述有關選舉董事人士的建議外,股東亦可按 上述程序就有關書面要求所註明的任何事項召開 股東特別大會。





# REPORT OF THE DIRECTORS

# 董事會報告

The Board presents its report together with the audited financial statements of the Company and the Group for the year ended 31 December 2016. The business review of the Group for the year ended 31 December 2016 is set out in the sections headed "CEO's Statement", "Management Discussion and Analysis" and "Corporate Governance Report" of this Annual Report. The discussions therein form part of this Report of the Directors.

董事會提呈其報告,連同本公司及本集團截至二零一六年十二月三十一日止年度的經審核財務報表。本集團截至二零一六年十二月三十一日止年度的業務回顧載於本年報「總裁致辭」、「管理層討論及分析」及「企業管治報告」各節。該等討論為本董事會報告一部份。

# PRINCIPAL ACTIVITIES AND ANALYSIS OF OPERATIONS

The principal activity of the Company is investment holding. The principal activities of the Group are manufacturing and distribution of quality dairy products including liquid milk products (such as UHT milk, milk beverages and yogurt), ice cream, milk formula and other products (such as cheese) in China. There were no significant changes in the nature of the Group's principal activities during the year under review.

Particulars of the Company's subsidiaries are set out in note 1 to the financial statements.

The Group's revenue is derived principally from business activities in China. An analysis of the Group's performance for the year ended 31 December 2016 by business segments is set out in note 4 to the financial statements.

# **BUSINESS REVIEW**

The business review of the Group including a fair review of the Group's business, a description of the principal risks and uncertainties facing the Group, particulars of important events affecting the Group that have occurred since the end of the financial year, an indication of likely future development in the Group's business, key performance indicators, environmental policies and performance, and the Group's key relationships with its employees, customers and suppliers and others that have a significant impact on the Group and on which the Group's success depends is set out in the sections of this annual report headed "CEO's Statement", "Management Discussion and Analysis" and in the notes to the financial statements.

# 主要業務及營運分析

本公司主要業務為投資控股。本集團的主要業務 為在中國生產及銷售優質乳製品,包括液態奶產 品(如超高溫滅菌奶(UHT奶)、乳飲料及酸奶)、 冰淇淋、奶粉及其他產品(如奶酪)。回顧年內, 本集團主要業務性質並無重大改變。

本公司子公司的詳情載於財務報表附註1。

本集團的收入主要來自在中國的業務活動。本集 團截至二零一六年十二月三十一日止年度按業務 分部資料劃分的業績分析載於財務報表附註4。

# 業務回顧

本集團的業務回顧載於本年報的「總裁致辭」、「管理層討論及分析」及財務報表附註,內容包括對本集團業務的中肯審視、對本集團面臨的主要風險及不確定因素的概述、財政年度末起所發生的影響本集團的重要事件的詳情、對本集團可能日後業務發展的預測、主要表現指標、環境保護政策及表現,以及本集團與其僱員、顧客及供應商的重要關係以及與其他對本集團有重要影響(而本集團的興盛繫於該等人士)的人士的關係。



# COMPLIANCE WITH LAWS AND REGULATIONS

The Group's main operations are carried out by the Company's subsidiaries in the PRC while the Company itself is listed on the Hong Kong Stock Exchange. The Group's operations are regulated by Hong Kong and PRC laws. During the year ended 31 December 2016 and up to the date of this report, the Board was not aware of any non-compliance with the relevant laws and regulations that have a significant impact on the Company.

Please refer to the discussions in this report and the "Corporate Governance Report" for further details on the Group's compliance with the relevant laws and regulations.

# **RESULTS AND DISTRIBUTION**

The results of the Group for the year ended 31 December 2016 are set out in the consolidated statement of profit or loss on pages 111 to 112.

The Board has recommended the payment of a final dividend of RMB0.089 (2015: RMB0.14) per share, amounting to approximately RMB349,327,000 (2015: RMB549,357,000) in total, to Shareholders whose names appear on the register of members on Thursday, 8 June 2017.

# PROPERTY, PLANT AND EQUIPMENT

Details of the movements in the property, plant and equipment of the Group and the Company during the year are set out in note 15 to the financial statements.

# **RESERVES**

Details of the movements in the reserves of the Group and of the Company during the year are set out in the consolidated statement of changes in equity on pages 117 to 118 and note 55 to the financial statements. The Company's distributable reserves, calculated in accordance with statutory provisions applicable in the Company's place of incorporation, amounted to approximately RMB13,222,061,000 as at 31 December 2016 (2015: RMB12,943,077,000).

# 遵守法律及法規

本集團的主要業務營運由本公司在中國的子公司 進行,而本公司本身在香港聯交所上市。本集團 的營運受香港及中國法律規管。截至二零一六年 十二月三十一日止年度及直至本報告日期,董事 會並無得悉任何違反相關法律及法規而對本公司 有重大影響的事件。

有關本集團遵守相關法律及法規的進一步詳情亦 載於本報告及「企業管治報告」。

# 業績及分派

本集團截至二零一六年十二月三十一日止年度的 業績載於第111頁至第112頁綜合損益表。

董事會建議向二零一七年六月八日(星期四) 名列股東名冊的股東派付期末股息每股人民幣 0.089元(二零一五年:人民幣0.14元),合共 約人民幣349,327,000元(二零一五年:人民幣 549,357,000元)。

#### 物業、廠房及設備

本集團及本公司本年度物業、廠房及設備的變動 詳情載於財務報表附註15。

# 儲備

本集團及本公司年內的儲備變動詳情載於第117頁至第118頁綜合權益變動表及財務報表附註55。本公司於二零一六年十二月三十一日的可供分派儲備(根據本公司註冊成立地點適用的法定條文計算)約為人民幣13,222,061,000元(二零一五年:人民幣12,943,077,000元)。





# **DONATIONS**

Charitable and other donations made by the Group during the year amounted to approximately RMB13,209,000 (2015: RMB12,362,000).

#### SHARE CAPITAL AND SHARE OPTIONS

During the year, the Company issued 7,165,736 ordinary shares (2015: 4,093,971 ordinary shares), fully paid, were issued for a total consideration of RMB76.5 million (2015: RMB65.1 million) as a result of the exercise of share options under the share option scheme of the Company.

Details of movement in the Company's share capital and share options during the year are set out in notes 38 and 41 to the financial statements.

# 捐款

本集團於年內捐獻約人民幣13.209.000元(二零 一五年:人民幣12,362,000元)作為慈善及其他捐

# 股本及購股權

年內,本公司已根據本公司購股權計劃行使購股 權而發行7,165,736股繳足普通股(二零一五年: 4,093,971股普通股),總代價為人民幣76.5百萬 元(二零一五年:人民幣65.1百萬元)。

本公司年內股本及購股權變動的詳情載於財務報 表附註38及41。



# **DIRECTORS**

The Directors during the year ended 31 December 2016 were:

#### **Executive Directors**

Lu Minfang (appointed on 15 September 2016) Bai Ying Wu Wenting (appointed on 15 September 2016)

Sun Yiping (resigned on 15 September 2016)

# **Non-executive Directors**

Ma Jianping (appointed on 19 February 2016) Niu Gensheng Tim Ørting Jørgensen (appointed on 1 April 2016) Filip Kegels (appointed on 1 April 2016) Ning Gaoning (resigned on 19 February 2016) Yu Xubo (resigned on 15 September 2016) Liu Ding (resigned on 15 September 2016) Finn S. Hansen (resigned on 1 April 2016) Christian Neu (resigned on 1 April 2016)

## **Independent Non-executive Directors**

Jiao Shuge (alias Jiao Zhen) Julian Juul Wolhardt Zhang Xiaoya Yau Ka Chi (appointed on 1 October 2016) Wu Kwok Keung Andrew (resigned on 1 October 2016) Liao Jianwen (resigned on 15 September 2016)

In accordance with Article 112 of the Company's articles of association, Mr. Jiao Shuge (alias Jiao Zhen) and Mr. Zhang Xiaoya will retire by rotation and Mr. Lu Minfang, Ms. Wu Wenting and Mr. Yau Ka Chi will also retire in accordance with the Company's articles of association and, being eligible, offer themselves for reelection at the forthcoming annual general meeting as at the date of this report.

The Company considers that all the independent non-executive Directors are independent pursuant to the criteria set out in Rule 3.13 of the Listing Rules and that a confirmation of independence has been received from each of them.

# 董事

於截至二零一六年十二月三十一日止年度內,董 事如下:

#### 執行董事

盧敏放(於二零一六年九月十五日獲委任) 白瑛 吳文婷(於二零一六年九月十五日獲委任) 孫伊萍(於二零一六年九月十五日辭任)

#### 非執行董事

馬建平(於二零一六年二月十九日獲委任) 牛根生

Tim Ørting Jørgensen

(於二零一六年四月一日獲委任) Filip Kegels(於二零一六年四月一日獲委任) 寧高寧(於二零一六年二月十九日辭任) 于旭波(於二零一六年九月十五日辭任) 柳丁(於二零一六年九月十五日辭任) Finn S. Hansen(於二零一六年四月一日辭任) Christian Neu(於二零一六年四月一日辭任)

## 獨立非執行董事

焦樹閣(又名焦震) Julian Juul Wolhardt 張曉亞 邱家賜(於二零一六年十月一日獲委任) 胡國強(於二零一六年十月一日辭任) 廖建文(於二零一六年九月十五日辭任)

截至本報告日期,根據本公司組織章程細則第112 條,焦樹閣(又名焦震)先生及張曉亞先生將會輪 值告退,而盧敏放先生、吳文婷女士及邱家賜先 生亦將根據本公司的組織章程細則退任,惟彼等 符合資格及願意於應屆股東週年大會膺選連任。

根據上市規則第3.13條所載的準則,本公司認為 獨立非執行董事均為獨立人士,並已收到其有關 獨立性的確認書。





# **BIOGRAPHICAL DETAILS OF DIRECTORS** AND SENIOR MANAGEMENT

Brief biographical details of the Directors and the senior management are set out on pages 54 to 61.

#### **DIRECTORS' SERVICE CONTRACTS**

No director proposed for re-election at the forthcoming annual general meeting has service contract with the Company which is not determinable by the Company within one year without payment of compensation, other than statutory compensation.

# **DIRECTORS' REMUNERATION**

The directors' fees are subject to shareholders' approval at general meetings. Other emoluments are determined by the Company's board of directors with reference to directors' duties and responsibilities in the Group and the prevailing market rate.

# **DIRECTORS' INTERESTS IN TRANSACTIONS.** ARRANGEMENTS OR CONTRACTS

No transaction, arrangement or contract of significance in relation to the Group's business to which the Company or any of its subsidiaries was a party and in which a Director had a material interest, whether directly or indirectly, subsisted at the end of the year or at any time during the year.

# PERMITTED INDEMNITY PROVISION

The articles of association of the Company provides that every Director or other officer of the Company shall be entitled to be indemnified out of the assets of the Company against all losses or liabilities incurred or sustained by him as a Director or other officer of the Company in defending any proceedings, whether civil or criminal. In addition, the Company has maintained appropriate insurance in respect of potential legal actions against the Directors and its officers.

# 董事及高級管理人員履歷詳情

董事及高級管理人員簡要履歷詳情載於第54頁至 第61頁。

# 董事的服務合約

將於應屆股東週年大會提呈重選的董事概無與本 公司簽訂不可由本公司於一年內免付補償(法定補 償除外)予以終止的服務合約。

# 董事薪酬

董事袍金須於股東大會經股東批准。其他酬金經 參考董事於本集團的職責及責任及現行市場薪酬 水平後由本公司董事會釐定。

# 董事的交易、安排或合約權益

於年底時或年內任何時間,本公司或其任何子公 司概無簽訂任何涉及本集團的業務而任何董事直 接或間接在其中擁有重大權益的重大交易、安排 或合約。

# 獲准許的彌償條文

本公司的組織章程細則規定每位董事或本公司其 他高級職員均有權就在任何民事或刑事訴訟中提 出答辯而作為董事或本公司其他高級職員招致或 蒙受的所有損失或責任獲得以本公司資產向其作 出彌償保證。此外,本公司已就針對董事及其高 級職員的潛在法律行動購買合適的保險。



# **DIRECTORS' INTERESTS. LONG AND SHORT** POSITIONS IN SHARES, UNDERLYING SHARES AND DEBENTURES

As at 31 December 2016, the interests and short positions of the Directors and chief executives of the Company and their respective associates in the shares, underlying shares and debentures of the Company and any of its associated corporations (within the meaning of Part XV of the Securities and Futures Ordinance (the "SFO")) (the "Associated Corporations") as recorded in the register required to be kept under Section 352 of the SFO or as otherwise notified to the Company and The Stock Exchange of Hong Kong Limited (the "Stock Exchange") pursuant to the Model Code for Securities Transactions by Directors of Listed Issuers (the "Model Code") as set out in Appendix 10 to the Listing Rules were as follows:

Long positions in the shares of the Company or any of the Associated Corporations (not including options granted under the Company's share option scheme):

# 董事於股份、相關股份及債權證的權 益、好倉及淡倉

於二零一六年十二月三十一日,本公司董事及主 要行政人員及各自的聯繫人士於本公司及其任何 相聯法團(定義見證券及期貨條例(「證券及期貨條 例 | ) 第XV部 ) (「相聯法團 | ) 的股份、相關股份及債 權證中,擁有已列入證券及期貨條例第352條規定 存置的登記冊內的權益及淡倉,或如上市規則附 錄十所載列,根據上市發行人董事進行證券交易 的標準守則(「標準守則」)須知會本公司和香港聯 合交易所有限公司(「聯交所」)的權益及淡倉如下:

於本公司或其任何相聯法團股份的好倉(不包括根 據本公司購股權計劃授予的購股權):

| Name of Director<br>董事姓名 | Company/Name of<br>Associated Corporation<br>本公司/相聯法團名稱  | Nature of Interest<br>權益性質 | Total Number of<br>Ordinary Shares<br>普通股總數 | Percentage of<br>the Company's/<br>Associated<br>Corporation's<br>Issued Share Capital<br>佔本公司/相聯法團<br>已發行股本的百分比 |
|--------------------------|--|----------------------------|---|--|
| Bai Ying<br>白瑛           | The Company<br>本公司   | Personal Interest<br>個人權益  | 4,937,277 (L) <sup>(1)</sup>                | 0.13%(2)   |
|                          | Inner Mongolia Mengniu Dairy<br>(Group) Company Limited<br>("Inner Mongolia Mengniu")<br>內蒙古蒙牛乳業(集團)股份<br>有限公司(「內蒙蒙牛」) | Personal Interest<br>個人權益  | 336,151 (L)                                 | 0.02%  |

#### Notes:

- It included shares granted to Mr. Bai Ying under the restricted share award scheme and the key management retention plan of the Company.
- The calculation is based on the number of shares as a percentage of the total number of issued shares of the Company (i.e. 3,925,027,186 shares) as at 31 December 2016.
- (L) Indicates a long position.

#### 附註:

- (1) 該數目包括根據本公司限制性股票獎勵計劃及關 鍵崗位員工留任方案授予白瑛先生的股票。
- 按照股份數目佔本公司於二零一六年十二月 三十一日已發行股份總數3,925,027,186股的百分 比計算得出。
- 表示好倉。





Certain Directors have been granted options and shares under the Company's share option scheme and the share award scheme, details of which are set out in the sections headed "Share Option Scheme" and "Share Award Scheme", respectively below.

Save as disclosed above and as set out in the section headed "Share Option Scheme" below, as at 31 December 2016, none of the Directors and the chief executive of the Company and their respective associates had any interests and short positions in the shares, underlying shares and debentures of the Company or any of the Associated Corporations as recorded in the register of the Company required to be kept under Section 352 of the SFO or as otherwise notified to the Company and the Stock Exchange pursuant to the Model Code.

#### **DIRECTORS' RIGHTS TO ACQUIRE SHARES**

Save as disclosed under the sections headed "Directors' Interests, Long and Short Positions in Shares, Underlying Shares and Debentures" above and "Share Option Scheme" and "Share Award Scheme" below, at no time during the year were rights to acquire benefits by means of the acquisition of shares in or debentures of the Company or any other body corporate granted to any Director, or his or her respective spouse or minor children, or were any such rights exercised by them; or was the Company, or any of its holding companies, subsidiaries or fellow subsidiaries, a party to any arrangement to enable the Directors to acquire such rights in the Company or any other body corporate.

若干董事根據本公司的購股權計劃及股票獎勵計 劃獲授購股權及股票,詳情分別載於下文[購股權 計劃」及「股票獎勵計劃」各節。

除上文所披露者及下文「購股權計劃」一節所述 外,於二零一六年十二月三十一日,本公司各董 事及主要行政人員及各自的聯繫人士於本公司或 仟何相聯法團的股份、相關股份及債權證中,概 無擁有任何須登記在根據證券及期貨條例第352條 規定存置的登記冊內,或根據標準守則須知會本 公司和聯交所的權益及淡倉。

# 董事收購股份的權利

除於上文「董事於股份、相關股份及債權證的權 益、好倉及淡倉」一節及下文「購股權計劃」及「股 票獎勵計劃」所披露者外,於年內任何時間,概無 仟何董事或其各自的配偶或未成年子女獲授出可 藉收購本公司或任何其他法團實體的股份或債權 證獲利的權利,而彼等並無行使任何有關權利, 且本公司或其任何控股公司、子公司或同系子公 司概無訂立任何安排,致使董事可獲得於本公司 或任何其他法團實體的有關權利。



# SUBSTANTIAL SHAREHOLDERS' INTERESTS

As at 31 December 2016, the interests or short positions of substantial shareholders of the Company, other than the Directors or the chief executive of the Company whose interests and short positions in the shares of the Company and of the Associated Corporations are set out above, in the shares and underlying shares of the Company as recorded in the register required to be maintained under section 336 of the SFO were as follows:

# 主要股東權益

於二零一六年十二月三十一日,根據證券及期貨 條例第336條規定存置的登記冊所記錄,本公司的 主要股東(於本公司及相聯法團的股份中所擁有的 權益及淡倉已於上文載列的本公司董事及主要行 政人員除外)於本公司股份及相關股份中的權益或 淡倉如下:

| Name of Substantial Shareholder | 主要股東姓名/名稱                      | Number of<br>Ordinary Shares<br>普通股數目 | Percentage of<br>the Company's<br>Issued<br>Share Capital <sup>(7)</sup><br>佔本公司已發行<br>股本百分比 <sup>(7)</sup> |
|---------------------------------|--------------------------------|---------------------------------------|---|
|                                 |                                |                                       |   |
| COFCO Corporation               | 中糧集團有限公司                       | 1,234,500,758 (L) (1)                 | 31.45%  |
| COFCO (Hong Kong) Limited       | 中糧集團(香港)有限公司                   | 1,233,700,758 (L) (2)                 | 31.43%  |
| China Foods (Holdings) Limited  | 中國食品(控股)有限公司                   | 1,233,700,758 (L) (3)                 | 31.43%  |
| Farwill Limited                 | 志遠有限公司                         | 1,233,700,758 (L) (2)                 | 31.43%  |
| Colour Spring Limited           | 彩泉有限公司                         | 1,233,700,758 (L) (2)                 | 31.43%  |
| COFCO Dairy Holdings Limited    | 中糧乳業控股有限公司                     | 1,233,700,758 (L) (2)(4)              | 31.43%  |
| COFCO Dairy Investments Limited | 中糧乳業投資有限公司                     | 1,233,700,758 (L) (2)(5)              | 31.43%  |
| Prominent Achiever Limited      | 互達有限公司                         | 1,233,700,758 (L) (2)(5)              | 31.43%  |
| Arla Foods amba                 | Arla Foods amba                | 1,233,700,758 (L) (2)                 | 31.43%  |
| Danone SA                       | Danone SA                      | 1,233,700,758 (L) (6)                 | 31.43%  |
| Danone Asia Pte Ltd             | Danone Asia Pte Ltd            | 1,233,700,758 (L) (2)                 | 31.43%  |
| Commonwealth Bank of Australia  | Commonwealth Bank of Australia | 468,578,000 (L)                       | 11.94%  |
| JP Morgan Chase & Co            | JP Morgan Chase & Co           | 270,444,841 (L)                       | 6.89%   |
|                                 | 5                              | 5,655,841 (S)                         | 0.14%   |
|                                 |                                | 237,480,088 (P)                       | 6.05%   |

# Notes:

COFCO Corporation is deemed interested in an aggregate of 1,234,500,758 shares in the Company, comprising (a) 1,233,700,758 shares in the Company through its wholly-owned subsidiary, COFCO (Hong Kong) Limited and (b) 800,000 shares in the Company through another of its wholly-owned subsidiary, COFCO (BVI) Limited. COFCO (BVI) Limited is deemed interested in 800,000 shares in the Company through its wholly-owned subsidiary, COFCO (BVI) No. 9 Limited.

# 附註:

中糧集團有限公司被視為於本公司合共 1,234,500,758股股份中擁有權益,當中包括(a)透 過其全資子公司中糧集團(香港)有限公司於本公 司1,233,700,758股股份及(b)透過其另一全資子公 司COFCO (BVI) Limited於本公司800,000股股份 中擁有權益。COFCO (BVI) Limited被視為透過其 全資子公司COFCO (BVI) No. 9 Limited於本公司 800,000股股份中擁有權益。





- COFCO (Hong Kong) Limited, Farwill Limited, Colour Spring Limited, COFCO Dairy Holdings Limited, COFCO Dairy Investments Limited, Prominent Achiever Limited, Arla Foods amba, Danone Asia Pte Ltd are deemed interested in an aggregate of 1,233,700,758 shares in the Company under section 317 of the SFO.
- China Foods (Holdings) Limited (previously known as COFCO (BVI) No. 108 Limited) is deemed interested in 1,233,700,758 shares in the Company through its wholly-owned subsidiary, Farwill Limited.
- COFCO Dairy Holdings Limited is deemed interested in 1,233,700,758 shares in the Company through its subsidiary, COFCO Dairy Investments Limited.
- COFCO Dairy Investments Limited is deemed interested in 296,028,044 shares in the Company through its wholly-owned subsidiary, Prominent Achiever Limited.
- Danone SA is deemed interested in 1,233,700,758 shares in the Company through its subsidiary, Danone Asia Pte Ltd.
- The total issued shares of the Company as at 31 December 2016 (7)was 3,925,027,186.
- (S) Indicates a short position.
- (L) Indicates a long position.
- (P) Indicates a put position.

Saved as disclosed above, as at 31 December 2016, no other interests or short position in the shares or underlying shares of the Company were recorded in the register maintained under Section 336 of the SFO.

- 根據證券及期貨條例第317條,中糧集團(香港) 有限公司、志遠有限公司、彩泉有限公司、中糧 乳業控股有限公司、中糧乳業投資有限公司、互 達有限公司、Arla Foods amba、Danone Asia Pte Ltd被視為於本公司合共1,233,700,758股股份中 擁有權益。
- (3)中國食品(控股)有限公司(前稱COFCO (BVI) No. 108 Limited)被視為透過其全資子公司志遠有限公 司擁有本公司1,233,700,758股股份的權益。
- 中糧乳業控股有限公司被視為透過其子公司中糧 (4)乳業投資有限公司擁有本公司1,233,700,758股股 份的權益。
- (5)中糧乳業投資有限公司被視為透過其全資子公司 互達有限公司擁有本公司296,028,044股股份的權
- (6)Danone SA被視為誘過其子公司Danone Asia Pte Ltd於本公司1,233,700,758股股份中擁有權益。
- (7)於二零一六年十二月三十一日,本公司已發行股 份總數為3,925,027,186股。
- (S) 表示淡倉。
- 表示好倉。 (L)
- 表示認沽倉盤。

除上文所披露者外,於二零一六年十二月三十一 日,根據證券及期貨條例第336條規定存置的登記 冊所示,概無任何其他於本公司股份或相關股份 中的權益或淡倉。



## CONNECTED TRANSACTION

The equity transfer agreement in relation to the entire equity interest in Dumex Baby Food Co., Ltd. (多美滋嬰幼兒食品有限公司) ("Dumex China")

On 1 December 2015, Yashili International Group Limited (雅士利國際集團有限公司) (the "Purchaser") and Danone Asia Pacific Holdings Pte. Ltd. (the "Seller") entered into an equity transfer agreement (the "Equity Transfer Agreement") pursuant to which the Purchaser has conditionally agreed to purchase and the Seller has conditionally agreed to sell the entire issued capital of Dumex China (including the rights to be licensed or assigned to Dumex China pursuant to a trademark license agreement, a patent license agreement and a trademark assignment agreement) for a consideration of €150 million (equivalent to approximately HK\$1,230 million), subject to adjustments, payable in cash (the "Dumex Transaction"). Please refer to the joint announcement of Yashili International Holdings Ltd ("Yashili", together with its subsidiaries, the "Yashili Group") and the Company dated 1 December 2015 for further details.

The Directors (including the independent non-executive Directors) are of the view that the Dumex Transaction will benefit the Company and its Shareholders as a whole as the Dumex Transaction may benefit the Yashili Group in the following areas: (1) obtaining the "Dumex" trademark which is highly recognized in the PRC; (2) obtaining access to Dumex China's sales network which enable the Yashili Group to penetrate into the markets of first and second tier cities; (3) optimizing the Yashili Group's production network and reducing production costs by acquiring advanced production facilities; (4) obtaining the Danone Group's continuous support in research and development which in turn would enhance the Yashili Group's research and development capabilities; and (5) broadening the product portfolio of the Yashili Group. Please refer to the joint announcement of Yashili and the Company dated 1 December 2015 for further details.

The Dumex Transaction was completed in May 2016, upon which Dumex China became an indirect wholly-owned subsidiary of Yashili.

Dumex China is a company incorporated in the PRC and an indirect wholly-owned subsidiary of Danone SA dedicated to the IMF business in the PRC. It is primarily engaged in the manufacture, sale and import of dairy products and other related nutrition products.

# 關連交易

有關多美滋嬰幼兒食品有限公司(「多美滋中國」)全部股權的股權轉讓協議

二零一五年十二月一日,雅士利國際集團有限公司(「購買方」)和Danone Asia Pacific Holdings Pte. Ltd.(「出售方」)訂立一項股權轉讓協議(「股權轉讓協議」),據此,購買方有條件地同意購買,且出售方有條件地同意出售,多美滋中國的互發行股本(包括根據一項商標許可協議、一項商標轉讓協議將向多美滋中國許可協議及一項商標轉讓協議將向多美滋中國許可或轉讓的權利),代價為150百萬歐元(相當於約1,230百萬港元(可予以調整)),全部以現金支付(「多美滋交易」)。進一步詳情請參閱雅士利國際控股有限公司(「雅士利」,連同其子公司統稱「雅士利集團」)與本公司日期為二零一五年十二月一日的聯合公告。

董事(包括獨立非執行董事)認為多美滋交易將有益於本公司及其股東的整體利益,原因是多美滋交易將可能在下述方面有益於雅士利集團:(1)獲得在中國被高度認可的「多美滋」商標:(2)獲得多美滋中國的銷售網絡,有助於雅士利集團拓展一、二線城市市場;(3)通過收購先進的生產成本;(4)獲得Danone集團在研發方面給予的持續支持,從而加強雅士利集團的研發能力;及(5)豐富雅士利集團的產品組合。進一步詳情請參閱雅士利與本公司日期為二零一五年十二月一日的聯合公告。

多美滋交易事項已於二零一六年五月完成交割, 於交割完成後,多美滋中國成為雅士利的間接全 資子公司。

多美滋中國為一家於中國註冊成立的公司,且是一間在中國專門從事嬰幼兒配方奶粉業務達能SA的間接全資子公司,其主要從事製造、銷售及進口乳製品及相關營養品業務。





As at the date of the signing of the Equity Transfer Agreement, Yashili is an approximate 51% owned subsidiary of the Company. Since Danone Asia Baby Nutrition Pte. Ltd. ("Danone Asia") has 25% shareholding interest in Yashili, Danone Asia is a connected person of the Company at the subsidiary level under the Listing Rules. As each of Danone Asia and the Seller is a member of the Danone Group, therefore, the Seller is also a connected person of the Company at subsidiary level and the Dumex Transaction constitutes a connected transaction for the Company under Chapter 14A of the Listing Rules. As the highest of the applicable percentage ratios calculated under Chapter 14A of the Listing Rules in respect of the Dumex Transaction exceeds 1% but is less than 5% for the Company, the Dumex Transaction is subject to the reporting and announcement requirements but is exempt from the independent shareholders' approval requirement under Chapter 14A of the Listing Rules.

於簽署股權轉讓協議的日期,雅士利為本公司擁有約51%股權的子公司。由於Danone Asia Baby Nutrition Pte. Ltd.(「Danone Asia」)持有雅士利25%股權,Danone Asia為上市規則下本公司在子公司層面的關連人士。由於Danone Asia及出售方均為Danone集團的成員,因此出售方亦為本公司在子公司層面的關連人士,而多美滋交易構成上市規則第14A章下本公司的關連交易。由於就多美滋交易而言上市規則第14A章下的最高適用百分比率就本公司而言超過1%但低於5%,多美滋交易將遵守上市規則第14A章下知會聯交所及發佈公告要求,但獲豁免獨立股東批准要求。

# CONTINUING CONNECTED TRANSACTION

On 20 February 2012, the Company entered into a master sale and purchase agreement (the "Master Sale and Purchase Agreement") with COFCO Corporation ("COFCO"), a substantial shareholder of the Company holding approximately 31.45% in the shares of the Company as at 31 December 2016 and therefore a connected person of the Company, pursuant to which the Group will continue to, subject to the Group's regular review and at the Group's option, purchase white sugar, edible oil, other raw materials and related products (including packaging materials) from COFCO, its subsidiaries and certain associated companies (collectively "COFCO Corporation Group Companies") for a term commencing from 20 January 2012 to 31 December 2014.

On 31 December 2014, the Company entered into a new master sale and purchase agreement (the "New Master Sale and Purchase Agreement") with COFCO to renew the existing Master Sale and Purchase Agreement for a term of three years commencing from 1 January 2015 and ending on 31 December 2017, which may be extended at the Company's option, for a further period of not more than three continuous years, subject to compliance with any relevant requirement under the Listing Rules. The annual transaction amount under the New Master Sale and Purchase Agreement for each of the three years ending 31 December 2015, 2016 and 2017 is not expected to exceed RMB800,000,000.

As COFCO, being a substantial shareholder of the Company, is a connected person of the Company, the transactions under the New Master Sale and Purchase Agreement constituted continuing connected transactions of the Group.

# 持續關連交易

於二零一二年二月二十日,本公司與中糧集團有限公司(「中糧集團」)(為於二零一六年十二月三十一日在本公司的股份中持有約31.45%權益的主要股東,故此為本公司的關連人士)訂立總購銷協議(「總購銷協議」)。據此,在本集團定期檢討及本集團有權選擇的情況下,由二零一二年一月二十日至二零一四年十二月三十一日期間,本集團繼續從中糧集團、其子公司及其若干聯營公司(統稱「中糧集團公司」)購入白砂糖、食用油、其他原料及相關產品(包括包裝材料)。

於二零一四年十二月三十一日,本公司與中糧集團訂立新總購銷協議(「新總購銷協議」)以續新現有總購銷協議,協議期為三年,自二零一五年一月一日起至二零一七年十二月三十一日止,有關期限可在本公司選擇下再延長不超過連續三年,惟須遵守上市規則下的任何相關規定。新總購銷協議於截至二零一五年、二零一六年及二零一七年十二月三十一日止三個年度各年之交易額按每年計算預期不超過人民幣800,000,000元。

因中糧集團作為本公司之主要股東是本公司之關 連人士,新總購銷協議項下的交易構成本集團的 持續關連交易。



# 444

# Report of the Directors 董事會報告

For the year ended 31 December 2016, the total amount paid/payable by the Group to the COFCO Corporation Group Companies for the purchase of white sugar, edible oil, other raw materials and related products (including packaging materials) was approximately RMB405,348,000.

W 括包裝材料)已付/應付中糧集團公司之總金額約 為人民幣405,348,000元。 e 本公司獨立非執行董事已審閱上文所載之持續關 e 連交易,並已確認該等持續關連交易乃(i)於本集團 由常及一般業務過程中進行;(ii)按正常商業條款

The independent non-executive Directors of the Company have reviewed the continuing connected transactions set out above and have confirmed that these continuing connected transactions were entered into (i) in the ordinary and usual course of business of the Group; (ii) on normal commercial terms or better; and (iii) in accordance with the relevant agreements governing them on terms that are fair and reasonable and in the interests of the Shareholders as a whole. The Company confirms that it has complied with the disclosure requirements in accordance with Chapter 14A of the Listing Rules.

本公司獨立非執行董事已審閱上文所載之持續關連交易,並已確認該等持續關連交易乃(i)於本集團日常及一般業務過程中進行:(ii)按正常商業條款或更佳條款而進行:及(iii)根據規管上述交易的相關協議條款進行,而該等條款屬公平、合理,並符合股東之整體利益。本公司確認其已遵守上市規則第14A章的披露規定。

截至二零一六年十二月三十一日止年度,本集團

就購入白砂糖、食用油、其他原料及相關產品(包

Ernst & Young, the Company's auditors, were engaged to report on the Group's continuing connected transactions in accordance with Hong Kong Standard on Assurance Engagements 3000 Assurance Engagements Other Than Audits or Reviews of Historical Financial Information and with reference to Practice Note 740 Auditor's Letter on Continuing Connected Transactions under the Hong Kong Listing Rules issued by the Hong Kong Institute of Certified Public Accountants. Ernst & Young have issued their unqualified letter containing their findings and conclusions in respect of the continuing connected transactions disclosed above by the Group in accordance with Rule 14A.56 of the Listing Rules. A copy of the auditors' letter has been provided by the Company to the Stock Exchange.

本公司之核數師一安永會計師事務所獲委聘根據香港會計師公會頒佈的香港核證委聘準則第3000號「對過往財務資料進行審核或審閱以外的核證委聘」及參考實務説明第740號「關於香港上市規則所述持續關連交易的核數師函件」,對本集團的持續關連交易進行報告。安永會計師事務所已根據上市規則第14A.56條發出無保留意見函,當中載有彼等就本集團於上文披露之持續關連交易之發現及結論。本公司已向聯交所提供核數師函之副本。





# **SHARE OPTION SCHEME**

The Company adopted a share option scheme (the "2005 Share Option Scheme") on 28 June 2005 for the purpose of providing incentives and rewards to eligible participants who contribute to the success of the Group's operations. The 2005 Share Option Scheme expired on 27 June 2015. The following share options are granted under the 2005 Share Option Scheme and are valid and exercisable during the year.

# 購股權計劃

本公司於二零零五年六月二十八日採納一項購股 權計劃(「二零零五年購股權計劃」),藉此鼓勵及 獎勵對本集團業務成功有貢獻的合資格參與者。 二零零五年購股權計劃於二零一五年六月二十七 日屆滿。年內,根據二零零五年購股權計劃授 出,且於年內仍然有效及可予行使的購股權如下:

|   |                                   | Number of share options<br>購股權數目      |   |                                      |   |   |   |  |   |
|---|-----------------------------------|---------------------------------------|---|--------------------------------------|---|---|---|--|---|
| Name or category of participant<br>參與者姓名或類別 | As at 1 January 2016 於 二零一六年 一月一日 | Granted<br>during<br>the year<br>年內授出 | Exercised<br>during<br>the year <sup>四</sup><br>年內行使 <sup>向</sup> | Lapsed<br>during<br>the year<br>年內失效 | Cancelled<br>during<br>the year<br>年內註銷 | As at<br>31 December<br>2016<br>於二零一六年<br>十二月三十一日 | Date of<br>grant of<br>share options<br>授出購股權日期 | Exercise period of share options (both dates inclusive) <sup>(1)</sup> 購股權行使期間 (包括首尾兩天) <sup>(1)</sup> | Exercise<br>price of share<br>options<br>購股權行使價<br>HK\$<br>港元 |
| Executive Director<br>執行董事                  |                                   |                                       |   |                                      |   |   |   |  |   |
| 新打里争<br>Bai Ying<br>白瑛                      | 4,163,548                         | -                                     | -   | (3,200,000)                          | -                                       | 963,548   | 10.10.2011<br>二零一一年<br>十月十日                     | 10.10.2015 to 9.10.2018<br>二零一五年十月十日至<br>二零一八年十月九日   | 12.05   |
| Employees in Aggregate<br>僱員總計              | 37,036,134                        | -                                     | (7,165,736)   | (28,500,000)                         | -                                       | 1,370,398   | 10.10.2011<br>二零一一年<br>十月十日                     | 10.10.2015 to 9.10.2018<br>二零一五年十月十日至<br>二零一八年十月九日   | 12.05   |
|   | 41,199,682                        | -                                     | (7,165,736)   | (31,700,000)                         | -                                       | 2,333,946   |   |  |   |



#### 444

# Report of the Directors 董事會報告

#### Notes:

- (1) The exercise period of the share options granted commences after a certain vesting period and the fulfilment of certain performance targets, and ends on a date which is no later than seven years from the date of grant of such options. Further details of the share option scheme are set out in note 41 to the financial statements.
- (2) The weighted average closing price of the Company's shares immediately before the dates on which the options were exercised was HK\$14.18.

On 3 June 2016, the shareholders of the Company approved the adoption of a new share option scheme (the "2016 Share Option Scheme") in order to enable the Group to continue to offer valuable incentive to attract and retain quality personnel to work to increase the value of the shares of the Company. The 2016 Share Option Scheme shall be valid and effective for a period of 10 years commencing from 3 June 2016 and will expire on 2 June 2026.

During the year ended 31 December 2016, no share option was granted under the 2016 Share Option Scheme.

Save as disclosed above, at no time during the year was the Company or any of its subsidiaries a party to any arrangement to enable the Directors or the chief executive of the Company or their respective associates to acquire benefits by means of acquisition of shares in or debentures of the Company or any other body corporate.

Save as disclosed above, none of the Directors or the chief executive (including their spouses and children under the age of 18) during the year ended 31 December 2016, held any interest in, or were granted any right to subscribe for, the securities of the Company and its associated corporations within the meaning of the SFO, or had exercised any such rights.

The values of share options calculated using the binomial model are subject to certain fundamental limitations, due to the subjective nature of and uncertainty related to a number of assumptions of the expected future performance input to the model, and certain inherent limitations of the model itself.

The value of an option varies with different variables of certain subjective assumptions. Any change to the variables used may materially affect the estimation of the fair value of an option.

#### 附註:

- (1) 該等購股權的行使期由若干歸屬期及達成若干表 現目標後開始生效,直至授出該等購股權日期起 不超過七年當日為止。有關購股權計劃的進一步 詳情載於財務報表附註41。
- (2) 本公司股份緊接購股權獲行使日期前的加權平均 收市價為14.18港元。

二零一六年六月三日,本公司股東批准採納新購股權計劃(「二零一六年購股權計劃」),以讓本集團繼續向傑出僱員提供優厚獎勵,以吸引並挽留彼等效力本集團,提高本公司股份價值。二零一六年購股權計劃自二零一六年六月三日起生效,有效期為十年,並將於二零二六年六月二日失效。

截至二零一六年十二月三十一日止年度,概無購股權根據二零一六年購股權計劃授出。

除上文披露者外,本公司或其任何子公司於年期 內概無訂立任何安排,以使董事或本公司主要行 政人員或其各自的聯繫人士藉收購本公司或任何 其他法團股份或債權證獲取利益。

除上文披露者外,截至二零一六年十二月三十一日止年度,概無任何董事或主要行政人員(包括彼等的配偶及18歲以下的子女)持有或獲授予任何權利認購本公司及其相聯法團(定義見證券及期貨條例)證券的任何權益,亦無行使任何該等權利。

購股權價值採用二項計價模式計算,但由於模式 所採納的多項未來表現假設所存在的主觀性及不 肯定因素,以及模式本身若干內在限制,故此計 算方法受到某些基本限制。

購股權價值隨著若干主觀假設不同變數而變動。 所使用變數的任何變動或會對購股權估計公允值 造成重大影響。





# SHARE AWARD SCHEME

#### 1) Restricted Share Award Scheme

The Company operates a restricted share award scheme (the "Restricted Share Award Scheme") to motivate the employees to maximize the value of and share the results with the Company in order to achieve sustainable development of the Group.

As at 31 December 2016, the number of shares of the Company granted to selected participants before bonus issue was 32,349,400 and that after bonus issue was 10,653,825, of which 2.229.500 (before bonus issue) shares were granted to Mr. Bai Ying, an executive Director. For further details of the grant of shares, please refer to the Company's announcements dated 29 April 2013, 22 April 2014, 19 September 2014, 8 April 2015, 30 September 2015 and 22 September 2016. Further details of the Restricted Share Award Scheme are also set out in note 42 to the financial statements.

### **Key Management Retention Plan**

The Company adopted the key management retention plan (the "Retention Plan") to retain and reward the Group's key management personnel and employees with great potential and to drive the achievement of strategic objectives of the Company. According to the Retention Plan, the Company will contribute a maximum of RMB150 million for the execution of the Retention Plan.

As at 31 December 2016, the aggregate number of shares of the Company granted to selected participants under the Retention Plan was 14,492,753, of which 466,521 shares were granted to Mr. Bai Ying, an executive Director. For further details of the Retention Plan, please refer to the Company's announcement dated 11 April 2016. Further details of the Retention Plan are also set out in Note 42 to the financial statements.

#### **PRE-EMPTIVE RIGHTS**

There is no provision for pre-emptive rights under the Company's articles of association or the laws of the Cayman Islands which would oblige the Company to offer new shares on a pro rata basis to its existing Shareholders.

# 股票獎勵計劃

#### 限制性股票獎勵計劃

本公司採納一項限制性股票獎勵計劃(「限制 性股票獎勵計劃」),藉以激勵僱員為本公司 創造更高價值,與本公司共享成果,推動本 集團持續發展。

於二零一六年十二月三十一日,紅股發行 前已授予獲選參與者的本公司股票數目為 32.349.400 股,紅股發行後為10.653.825 股,其中2,229,500股(紅股發行前)股票授予 執行董事白瑛先生。有關授出股票的進一步 詳情,請參閱本公司日期為二零一三年四月 二十九日、二零一四年四月二十二日、二零 一四年九月十九日、二零一五年四月八日、 二零一五年九月三十日及二零一六年九月 二十二日的公告。有關限制性股票獎勵計劃 的進一步詳情亦載於財務報表附註42。

#### 關鍵崗位員工留任方案

本公司採納關鍵崗位員工留任方案(「留任方 案1)以挽留及激勵本集團內高潛質的關鍵管 理崗位人員及僱員,並實現本公司的戰略目 標。根據留任方案,本公司將就執行留任方 案出資最多人民幣150百萬元。

於二零一六年十二月三十一日,本公司向留 任方案下獲選參與者合共授出14.492.753股 本公司股份,當中有466,521股股份已授予 執行董事白瑛先生。有關留任方案的進一步 詳情,請參閱本公司日期為二零一六年四月 十一日的公告。留任方案的進一步詳情亦載 於財務報表附註42。

#### 優先認購權

本公司的組織章程細則或開曼群島法例並無訂出 任何有關本公司須向現有股東按比例發售新股的 優先認購權規定。



# PURCHASE, SALE OR REDEMPTION OF THE COMPANY'S LISTED SECURITIES

During the year ended 31 December 2016,

- (1) the Company repurchased on the open market a total of 6,116,000 shares of the Company at a total consideration of RMB58.1 million, all of which were cancelled during the year ended 31 December 2016; and
- (2) the trustee of the share award scheme purchased on the open market a total of 2,094,000 shares of the Company at a total consideration of approximately RMB16.9 million.

Save as disclosed above, neither the Company nor any of its subsidiaries purchased, redeemed or sold any of the Company's listed securities during the year ended 31 December 2016.

# **EQUITY-LINKED AGREEMENTS**

Save for the share option scheme as set out on pages 96 to 97 and the share award scheme as set out on page 98, no equity-linked agreements were entered into by the Group, or existed during the year.

# **PUBLIC FLOAT**

As at the date of this report, the Company has maintained the prescribed public float under the Listing Rules, based on the information that is publicly available to the Company and within the knowledge of the Directors.

#### MANAGEMENT CONTRACTS

No contracts concerning the management and administration of the whole or any substantial part of the business of the Company were entered into or existed during the year.

# **MAJOR CUSTOMERS AND SUPPLIERS**

The percentage of purchases attributable to the five largest suppliers of the Group combined was less than 30% of the total purchases of the Group.

The percentage of revenue attributable to the five largest customers of the Group combined was less than 30% of the total revenue of the Group.

# 購買、出售或贖回本公司的上市證券

截至二零一六年十二月三十一日止年度,

- (1) 本公司以總代價人民幣58.1百萬元於公開市 場購回合共6,116,000股本公司股份,全部已 於截至二零一六年十二月三十一日止年度註 銷;及
- (2) 股票獎勵計劃受託人以總代價約人民幣16.9 百萬元於公開市場購入合共2,094,000股本公 司股份。

除上述披露者外,截至二零一六年十二月三十一 日止年度,本公司或其任何子公司概無購買、贖 回或出售本公司任何上市證券。

# 股票掛鈎協議

除第96頁至第97頁所載的購股權計劃及第98頁所載的股票獎勵計劃外,本集團並無訂立或年內並無存在任何股票掛鈎協議。

# 公眾持股量

基於公開予本公司查閱的資料及據董事所知悉, 於本報告日期,本公司已維持上市規則所訂明的 公眾持股量。

# 管理合約

本公司於年內概無訂立或存在牽涉本公司整體業 務或任何重大業務部分的管理及行政合約。

# 主要客戶及供應商

本集團五大供應商合共應佔的採購百分比不足本 集團總採購額的30%。

本集團五大客戶合共應佔的收入百分比不足本集 團收入總額的30%。





# **PLEDGE OF ASSETS**

As at 31 December 2016, the Group has pledged certain investment deposits, pledged deposits, land use rights, property, plant and equipment and dairy cows aggregating to approximately RMB1,641,618,000 (2015: RMB1,181,352,000).

Details are set out in the respective notes to the financial statements.

# **CONTINGENT LIABILITIES AND COMMITMENTS**

Details of contingent liabilities and commitments are set out in notes 46 and 49, respectively, to the financial statements.

#### FINANCIAL SUMMARY

A summary of the results for the year and of the assets and liabilities of the Group as at 31 December 2016 and for the previous four financial periods are set out on pages 291 to 292.

#### CORPORATE GOVERNANCE

The Company's corporate governance principles and practices are set out in the Corporate Governance Report on pages 64 to 83.

# **AUDITORS**

The financial statements have been audited by Ernst & Young. A resolution for the re-appointment of Ernst & Young as auditors of the Company will be proposed at the forthcoming annual general meeting.

By order of the Board of Directors

# Jeffrey, Minfang Lu

Chief Executive Officer

Hong Kong, 29 March 2017

# 資產抵押

於二零一六年十二月三十一日,本集團已 抵押的若干投資存款、保證金存款、土地 使用權、物業、廠房及設備及乳牛合共約人 民幣 1,641,618,000 元 (二零一五年:人民幣 1.181.352.000元)。

有關詳情載於財務報表相關附註。

# 或然負債及承諾

有關或然負債及承諾的詳情分別載於財務報表附 註46及49。

# 財務概要

本集團於二零一六年十二月三十一日及過去四個 財政年度期間的年度業績及資產負債概要載於第 291頁至292頁。

# 企業管治

本公司的企業管治原則及慣例載於第64頁至第83 頁所載的企業管治報告內。

#### 核數師

財務報表已由安永會計師事務所審核。應屆股東 週年大會將提呈決議案,續聘安永會計師事務所 為本公司核數師。

承董事會命

#### 盧敏放

總裁

香港,二零一十年三月二十九日



# **CORPORATE INFORMATION**

# 公司資料

# **BOARD OF DIRECTORS**

## **Executive Directors**

Mr. LU Minfana

(appointed on 15 September 2016)

Mr. BAI Yina

Ms. WU Wenting

(appointed on 15 September 2016)

Ms. SUN Yiping

(resigned on 15 September 2016)

#### **Non-executive Directors**

Mr. MA Jianping (Chairman)

(appointed on 19 February 2016)

Mr. NIU Gensheng

Mr. Tim Ørting JØRGENSEN

(appointed on 1 April 2016)

Mr. Filip KEGELS

(appointed on 1 April 2016)

Mr. NING Gaoning

(resigned on 19 February 2016)

Mr. YU Xubo

(resigned on 15 September 2016)

Ms. LIU Ding

(resigned on 15 September 2016)

Mr. Finn S. HANSEN (resigned on 1 April 2016)

Mr. Christian NEU (resigned on 1 April 2016)

# **Independent Non-executive Directors**

Mr. JIAO Shuge (alias JIAO Zhen) (Vice-Chairman)

Mr. Julian Juul WOLHARDT

Mr. ZHANG Xiaoya

Mr. YAU Ka Chi

(appointed on 1 October 2016)

Mr. WU Kwok Keung Andrew

(resigned on 1 October 2016)

Mr. LIAO Jianwen

(resigned on 15 September 2016)

# **Senior Management**

Mr. ZHANG Ping

Mr. LIU Shengli

Mr. WANG Yansong

Mr. GAO Fei

Mr. SHI Dongwei

Mr. KWOK Wai Cheong, Chris (Qualified Accountant & Company Secretary)

#### Stock Code

Hong Kong Stock Exchange 2319

# 董事會

執行董事

盧敏放先生

(於二零一六年九月十五日獲委任)

白瑛先生

吳文婷女士

(於二零一六年九月十五日獲委任)

孫伊萍女士

(於二零一六年九月十五日辭任)

#### 非執行董事

馬建平先生(主席)

(於二零一六年二月十九日獲委任)

牛根生先生

Tim Ørting JØRGENSEN先生

(於二零一六年四月一日獲委任)

Filip KEGELS先生

(於二零一六年四月一日獲委任)

寧高寧先生

(於二零一六年二月十九日辭任)

干旭波先生

(於二零一六年九月十五日辭任)

柳丁女士

(於二零一六年九月十五日辭任)

Finn S. HANSEN先生(於二零一六年四月一日辭任) Christian NEU先生(於二零一六年四月一日辭任)

# 獨立非執行董事

焦樹閣(又名焦震)先生(副主席)

Julian Juul WOLHARDT先生

張曉亞先生

邱家賜先生

(於二零一六年十月一日獲委任)

胡國強先生

(於二零一六年十月一日辭任)

廖建文先生

(於二零一六年九月十五日辭任)

## 高級管理層

張平先生

劉勝利先生

王豔松先生

高飛先生

石東偉先生

郭偉昌先生(合資格會計師及公司秘書)

# 股份代號

香港聯合交易所 2319





# Corporate Information 公司資料

# **INVESTOR RELATIONS CONTACT**

Ms. SHI Lei Suites 801-2, 8th Floor, COFCO Tower 262 Gloucester Road Causeway Bay

Hong Kong

Email: ir@menaniu.cn

Website: www.mengniuir.com

# PLACE OF BUSINESS IN HONG KONG

Suites 801-2, 8th Floor, COFCO Tower 262 Gloucester Road, Causeway Bay Hong Kong

### REGISTERED OFFICE

Maples Corporate Services Limited P.O. Box 309 Ugland House Grand Cayman KY1-1104 Cayman Islands

# PRINCIPAL SHARE REGISTRAR

Royal Bank of Canada Trust Company (Cayman) Limited 4th Floor, Royal Bank House 24 Shedden Road, George Town Grand Cayman KY1-1110 Cayman Islands

#### HONG KONG BRANCH SHARE REGISTRAR

Computershare Hong Kong Investor Services Limited 46th Floor, Hopewell Center 183 Queen's Road East, Wanchai Hong Kong

#### **LEGAL ADVISORS**

As to Hong Kong Law Sullivan & Cromwell (Hong Kong) LLP

As to Cayman Islands Law Maples and Calder Asia

# PRINCIPAL BANKERS

Agricultural Bank of China **BNP** Paribas Industrial Commercial Bank of China Ping An Bank Rabobank Standard Chartered Bank

#### **AUDITORS**

Ernst & Young

# **INVESTOR RELATIONS CONSULTANT**

Strategic Financial Relations (China) Limited

# 投資者關係聯絡人

石蕾女十 香港 銅鑼灣 告士打道262號 中糧大廈8樓801-2室 電郵地址:ir@menaniu.cn 網址: www.mengniuir.com

# 香港營業地點

香港 銅鑼灣告士打道262號 中糧大廈8樓801-2室

# 註冊辦事處

Maples Corporate Services Limited P.O. Box 309 Ualand House Grand Cavman KY1-1104 Cayman Islands

# 主要股份過戶登記處

Royal Bank of Canada Trust Company (Cayman) Limited 4th Floor, Royal Bank House 24 Shedden Road, George Town Grand Cayman KY1-1110 Cayman Islands

# 香港股份過戶登記分處

香港中央證券登記有限公司 香港 灣仔皇后大道東183號 合和中心46樓

# 法律顧問

香港法律

蘇利文 • 克倫威爾律師事務所(香港) 有限法律責任合夥

#### 開曼群島法律

Maples and Calder Asia

# 主要往來銀行

中國農業銀行 法國巴黎銀行 中國工商銀行 平安銀行 荷蘭合作銀行 渣打銀行

#### 核數師

安永會計師事務所

# 投資者關係顧問

縱橫財經公關顧問(中國)有限公司



# INDEPENDENT AUDITOR'S REPORT

獨立核數師報告



Ernst & Young 22/F, CITIC Tower 1 Tim Mei Avenue Central, Hong Kong

安永會計師事務所 香港中環添美道1號 中信大廈 22 樓

Tel 電話: +852 2846 9888 Fax 傳真: +852 2868 4432 ey.com

# To the shareholders of China Mengniu Dairy Company Limited

(Incorporated in the Cayman Islands with limited liability)

#### OPINION

We have audited the consolidated financial statements of China Mengniu Dairy Company Limited (the "Company") and its subsidiaries (the "Group") set out on pages 111 to 290, which comprise the consolidated statement of financial position as at 31 December 2016, and the consolidated statement of profit or loss, the consolidated statement of comprehensive income, the consolidated statement of changes in equity and the consolidated statement of cash flows for the year then ended, and notes to the consolidated financial statements, including a summary of significant accounting policies.

In our opinion, the consolidated financial statements give a true and fair view of the consolidated financial position of the Group as at 31 December 2016, and of its consolidated financial performance and its consolidated cash flows for the year then ended in accordance with International Financial Reporting Standards ("IFRSs") issued by the International Accounting Standards Board ("IASB") and have been properly prepared in compliance with the disclosure requirements of the Hong Kong Companies Ordinance.

# 致:中國蒙牛乳業有限公司全體股東

(於開曼群島註冊成立的有限公司)

吾等已完成審計中國蒙牛乳業有限公司(「貴公 司」)及其子公司(「貴集團」)載於第111至290頁的 綜合財務報表,包括於二零一六年十二月三十一 日的綜合財務狀況表、截至該日止年度的綜合損 益表、綜合全面收益表、綜合權益變動表及綜合 現金流量表,以及綜合財務報表附註,包括重大 會計政策概要。

吾等認為,該等綜合財務報表已根據國際會計準 則理事會頒佈的國際財務報告準則真實而公平地 反映 貴集團在二零一六年十二月三十一日的綜 合財務狀況及截至該日止年度的綜合財務表現及 綜合現金流量,並已遵照香港公司條例的披露規 定妥為編製。





Independent Auditor's Report 獨立核數師報告

#### **BASIS FOR OPINION**

We conducted our audit in accordance with Hong Kong Standards on Auditing ("HKSAs") issued by the Hong Kong Institute of Certified Public Accountants ("HKICPA"). Our responsibilities under those standards are further described in the Auditor's responsibilities for the audit of the consolidated financial statements section of our report. We are independent of the Group in accordance with the HKICPA's Code of Ethics for Professional Accountants (the "Code"), and we have fulfilled our other ethical responsibilities in accordance with the Code. We believe that the audit evidence we have obtained is sufficient and appropriate to provide a basis for our opinion.

## **KEY AUDIT MATTERS**

Key audit matters are those matters that, in our professional judgement, were of most significance in our audit of the consolidated financial statements of the current period. These matters were addressed in the context of our audit of the consolidated financial statements as a whole, and in forming our opinion thereon, and we do not provide a separate opinion on these matters. For each matter below, our description of how our audit addressed the matter is provided in that context.

We have fulfilled the responsibilities described in the Auditor's responsibilities for the audit of the consolidated financial statements section of our report, including in relation to these matters. Accordingly, our audit included the performance of procedures designed to respond to our assessment of the risks of material misstatement of the consolidated financial statements. The results of our audit procedures, including the procedures performed to address the matters below, provide the basis for our audit opinion on the accompanying consolidated financial statements.

# 意見基礎

吾等已根據香港會計師公會頒佈的香港審計準則 進行審計。吾等就該等準則下承擔的責任於本報 告「核數師就審計綜合財務報表須承擔的責任」一 節中進一步闡述。根據香港會計師公會專業會計 師道德守則(「守則」),吾等獨立於 貴集團,並 已履行守則中其他職業道德責任。吾等相信,吾 等獲得的審計憑證充足且能適當地為吾等的意見 提供基礎。

# 關鍵審計事項

關鍵審計事項為吾等的專業判斷中,審計本期綜 合財務報表中最重要的事項。此等事項乃於吾等 審計整體綜合財務報表及就此出具意見時處理, 而不會就此等事項單獨發表意見。下文載有吾等 的審計如何處理以下各項事項的資料。

吾等已履行本報告「核數師就審計綜合財務報表須 *承擔的責任*」一節所述的責任,包括有關此等事項 的責任。因此,吾等的審計包括執行為評估應對 綜合財務報表重大錯誤陳述風險而設的程序。審 計程序結果包括處理以下事項的程序,為吾等就 隨附的綜合財務報表審計意見提供基礎。



#### Independent Auditor's Report 獨立核數師報告

# KEY AUDIT MATTERS (continued)

# 閣鍵審計事項(續)

Key audit matter 關鍵審計事項

How our audit addressed the key audit matter 審計關鍵審計事項時的處理方法

Impairment testing of goodwill and trademarks with indefinite lives

商譽及無限年期商標的減值測試

Goodwill and trademarks with indefinite useful lives before impairment provision amounting to RMB8,622,686,000 represented 18% of the Group's total assets as at 31 December 2016. The impairment tests performed by management for various cashgenerating units or groups of cash-generating units ("CGUs or CGU groups") involved significant judgement for the determination of the value in use of the CGU or CGU group. In particular, due to the deterioration of the performance of the milk powder product CGU group in 2016, management focused on the assessment of the recoverability of goodwill and trademarks with indefinite lives before impairment provision recorded for the milk powder product CGU group aggregating RMB7,587,870,000, which resulting in an impairment provision of RMB2,253,794,000 in the current year. This is a key audit matter due to the magnitude, the complexity, and the management estimates involved in the impairment testing. The accounting policies and related disclosures are included in notes 2.4, 3 and 21 to the financial statements.

Our audit procedures included an assessment of the 2017 budget and the five-year projection prepared by management and a reconciliation of the inputs used to determine the value in use calculations in the 2017 budget and the five-year projection. Furthermore, we involved internal valuation specialists to assist us in evaluating the inputs used including the weighted average costs of capital and expected perpetual rates, and the model used. We also focused on the adequacy of the Company's disclosures concerning those key assumptions included in note 21 to the financial statements.

二零一六年十二月三十一日,減值撥備前商譽及無限年 期商標達人民幣8.622.686,000元,佔 貴集團總資產 18%。管理層就不同現金產生單位或各現金產生單位組 別(「現金產生單位或現金產生單位組別」)執行釐定現金 產生單位或現金產生單位組別的使用價值的減值測試涉 及重大判斷。具體而言,由於二零一六年奶粉產品現金 產生單位組別表現倒退,故管理層針對評估奶粉產品現 金產生單位組別減值撥備前商譽及無限年期商標共人民 幣7,587,870,000元的可收回能力,導致本年減值撥備人 民幣2,253,794,000元。由於減值測試涉及規模、複雜程 度及管理層估計,故此乃關鍵審計事項。會計政策及相 關披露載於財務報表附註2.4、3及21。

吾等的審計程序包括評估管理層編製的二零一七年預算及 五年預測,以及評估釐定以二零一七年預算及五年預測計 算使用價值所用數據的對賬。此外,吾等由內部估值專家 協助評估已用數據,包括加權平均資本成本、預期長遠增 長率及所使用模型。吾等亦著重 貴公司就財務報表附註 21所載主要假設所作披露是否準確。





### Independent Auditor's Report 獨立核數師報告

#### KEY AUDIT MATTERS (continued)

# 閣鍵審計事項(續)

Key audit matter 關鍵審計事項

How our audit addressed the key audit matter 審計關鍵審計事項時的處理方法

Acquisition of Dumex Baby Food Co., Ltd. ("Dumex China")

收購多美滋嬰幼兒食品有限公司(「多美滋中國」)

On 31 May 2016, the Group acquired a 100% equity interest of Dumex China from Danone Asia Pacific Holdings Pte. Ltd. ("Danone") at a cash consideration of RMB1,027,258,000. Management engaged external appraisers to evaluate the fair value of the identifiable assets and liabilities of Dumex China. This is a key audit matter due to the significant management estimates and judgment involved in the accounting for the fair value of the identifiable assets and liabilities.

Related disclosures are included in notes 3 and 44 to the financial statements.

二零一六年五月三十一日, 貴集團自Danone Asia Pacific Holdings Pte. Ltd. (「Danone」) 收購多美滋中 國全部股權,現金代價為人民幣1,027,258,000元。管理 層委聘外部估值師評估多美滋中國的可識別資產及負債 公允值。由於可識別資產及負債公允值的會計處理涉及 重大管理層估計及判斷,故此乃關鍵審計事項。

相關披露載於財務報表附註3及44。

We evaluated the competency and objectivity of the external appraisers engaged by the Company to perform the valuation. We also involved our internal valuation specialists in evaluating the valuation methodologies adopted and the assumptions used in the valuation of the identifiable assets and liabilities of Dumex China, in particular, trademarks, land use rights and property, plant and equipment.

吾等已評估 貴公司為估值委聘的外部估值師的能力及客 觀程度。吾等亦要求內部估值專家評估多美滋中國的可識 別資產及負債(尤其商標、土地使用權及物業、廠房及設 備)估值採用的估值方法及所用的假設。



#### OTHER INFORMATION INCLUDED IN THE ANNUAL REPORT

The directors of the Company are responsible for the other information. The other information comprises the information included in the Annual Report, other than the consolidated financial statements and our auditor's report thereon.

Our opinion on the consolidated financial statements does not cover the other information and we do not express any form of assurance conclusion thereon.

In connection with our audit of the consolidated financial statements, our responsibility is to read the other information and, in doing so, consider whether the other information is materially inconsistent with the consolidated financial statements or our knowledge obtained in the audit or otherwise appears to be materially misstated. If, based on the work we have performed, we conclude that there is a material misstatement of this other information, we are required to report that fact. We have nothing to report in this regard.

#### RESPONSIBILITIES OF THE DIRECTORS FOR THE CONSOLIDATED FINANCIAL **STATEMENTS**

The directors of the Company are responsible for the preparation of the consolidated financial statements that give a true and fair view in accordance with IFRSs issued by the IASB and the disclosure requirements of the Hong Kong Companies Ordinance, and for such internal control as the directors determine is necessary to enable the preparation of consolidated financial statements that are free from material misstatement, whether due to fraud or error.

In preparing the consolidated financial statements, the directors of the Company are responsible for assessing the Group's ability to continue as a going concern, disclosing, as applicable, matters related to going concern and using the going concern basis of accounting unless the directors of the Company either intend to liquidate the Group or to cease operations or have no realistic alternative but to do so.

The directors of the Company are assisted by the Audit Committee in discharging their responsibilities for overseeing the Group's financial reporting process.

## 年報所載其他資料

貴公司董事須負責編製其他資料。其他資料包括 年報所載資料,但不包括綜合財務報表及吾等的 核數師報告。

吾等對綜合財務報表的意見並不涵蓋其他資料, 吾等亦不對其他資料發表任何形式的鑒證結論。

審計綜合財務報表時,吾等的責任為閱讀其他資 料,在此過程中,考慮其他資料是否與綜合財務 報表或吾等於審計過程中所瞭解的情況有重大抵 觸,或者似乎有重大錯誤陳述。基於吾等已執行 的工作,倘吾等認為其他資料有重大錯誤陳述, 吾等須報告該事實。在此方面,吾等並無任何報

#### 董事對綜合財務報表的責任

貴公司董事遵照國際會計準則理事會頒佈的國際 財務報告準則及香港公司法的披露規定編製真實 且公允地呈列的綜合財務報表,並須負責其認為 就編製不存在由於欺詐或錯誤而導致的重大錯誤 陳述的綜合財務報表而言屬必要的內部監控。

編製綜合財務報表時, 貴公司董事負責評估 貴 集團持續經營的能力,並在適用情況下披露與持 續經營有關的事項,以及使用持續經營為會計基 礎,除非 貴公司董事有意將 貴集團清盤或停 止經營,或別無其他實際的替代方案。

審核委員會協助 貴公司董事履行監督 貴集團 財務報告過程的責任。





#### **AUDITOR'S RESPONSIBILITIES FOR THE AUDIT OF THE CONSOLIDATED FINANCIAL STATEMENTS**

Our objectives are to obtain reasonable assurance about whether the consolidated financial statements as a whole are free from material misstatement, whether due to fraud or error, and to issue an auditor's report that includes our opinion. Our report is made solely to you, as a body, and for no other purpose. We do not assume responsibility towards or accept liability to any other person for the contents of this report.

Reasonable assurance is a high level of assurance, but is not a guarantee that an audit conducted in accordance with HKSAs will always detect a material misstatement when it exists. Misstatements can arise from fraud or error and are considered material if, individually or in the aggregate, they could reasonably be expected to influence the economic decisions of users taken on the basis of these consolidated financial statements.

As part of an audit in accordance with HKSAs, we exercise professional judgement and maintain professional scepticism throughout the audit. We also:

- Identify and assess the risks of material misstatement of the consolidated financial statements, whether due to fraud or error, design and perform audit procedures responsive to those risks, and obtain audit evidence that is sufficient and appropriate to provide a basis for our opinion. The risk of not detecting a material misstatement resulting from fraud is higher than for one resulting from error, as fraud may involve collusion, forgery, intentional omissions, misrepresentations, or the override of internal control.
- Obtain an understanding of internal control relevant to the audit in order to design audit procedures that are appropriate in the circumstances, but not for the purpose of expressing an opinion on the effectiveness of the Group's internal control.
- Evaluate the appropriateness of accounting policies used and the reasonableness of accounting estimates and related disclosures made by the directors.

## 核數師就審計綜合財務報表須承擔的 青 仟

吾等的目標為合理確定整體綜合財務報表是否不 存在由於欺詐或錯誤而導致的重大錯誤陳述,並 發出載有吾等意見的核數師報告。本報告僅為全 體股東編製, 並不能作其他用途。吾等概不就本 報告內容對任何其他人士承擔或接受任何責任。

合理確定屬高層次核證,但不能擔保根據香港審 計準則進行的審計工作總能發現所有存在的重大 錯誤陳述。錯誤陳述可源於欺詐或錯誤,倘個別 或整體於合理預期情況下可影響使用者根據綜合 財務報表作出的經濟決定時,則被視為重大錯誤 陳述。

根據香港審計準則審計時,吾等運用專業判斷, 於整個審計過程中抱持專業懷疑態度。吾等亦:

- 識別及評估綜合財務報表由於欺詐或錯誤而 導致的重大錯誤陳述風險,因應此等風險設 計及執行審計程序,獲得充足及適當審計憑 證為吾等的意見提供基礎。由於欺詐涉及合 謀串通、偽造、故意遺漏、誤導性陳述或凌 駕內部控制,因此未能發現由此造成的重大 錯誤陳述風險較未能發現由於錯誤而導致的 重大錯誤陳述風險更高。
- 瞭解有關審計的內部控制,以設計恰當的審 計程序,但並非旨在對 貴集團內部控制的 有效程度發表意見。
- 評估所用會計政策是否恰當,以及董事所作 會計估算及相關披露是否合理。



#### **AUDITOR'S RESPONSIBILITIES FOR THE AUDIT OF THE CONSOLIDATED FINANCIAL** STATEMENTS (continued)

- Conclude on the appropriateness of the directors' use of the going concern basis of accounting and, based on the audit evidence obtained, whether a material uncertainty exists related to events or conditions that may cast significant doubt on the Group's ability to continue as a going concern. If we conclude that a material uncertainty exists, we are required to draw attention in our auditor's report to the related disclosures in the consolidated financial statements or, if such disclosures are inadequate, to modify our opinion. Our conclusions are based on the audit evidence obtained up to the date of our auditor's report. However, future events or conditions may cause the Group to cease to continue as a going concern.
- Evaluate the overall presentation, structure and content of the consolidated financial statements, including the disclosures, and whether the consolidated financial statements represent the underlying transactions and events in a manner that achieves fair presentation.
- Obtain sufficient appropriate audit evidence regarding the financial information of the entities or business activities within the Group to express an opinion on the consolidated financial statements. We are responsible for the direction, supervision and performance of the group audit. We remain solely responsible for our audit opinion.

We communicate with the Audit Committee regarding, among other matters, the planned scope and timing of the audit and significant audit findings, including any significant deficiencies in internal control that we identify during our audit.

We also provide the Audit Committee with a statement that we have complied with relevant ethical requirements regarding independence and to communicate with them all relationships and other matters that may reasonably be thought to bear on our independence, and where applicable, related safeguards.

#### 核數師就審計綜合財務報表須承擔的 青任(續)

- 總結董事採用以持續經營為基礎的會計法是 否恰當, 並根據已獲取的審計憑證, 總結是 否有對 貴集團持續經營的能力構成重大疑 問的事件或情況等重大不確定因素。倘吾等 總結認為存在重大不確定因素,吾等需於核 數師報告中提請注意綜合財務報表內的相關 資料披露,或如果相關披露不足,則修訂吾 等的意見。吾等的結論以截至核數師報告日 期所獲得的審計憑證為基礎,惟未來事件或 情況可能導致 貴集團不再具有持續經營的 能力。
- 評估綜合財務報表(包括資料披露)的整體列 報、架構及內容,以及綜合財務報表是否已 公允反映及列報相關交易及事項。
- 就 貴集團內各實體或業務活動的財務資料 獲得充足的審計憑證,以就綜合財務報表發 表意見。吾等須負責指導、監督及執行集團 的審計工作。吾等須為吾等的審計意見承擔 全部責任。

吾等與審核委員會就(其中包括)審計工作的計劃 範圍及時間安排及重大審計發現,包括吾等於審 計期間識別出內部監控的任何重大缺陷溝通。

吾等亦向審核委員會提交聲明,説明吾等已遵守 有關獨立性的道德要求,並就所有被合理認為可 能影響吾等的獨立性的關係及其他事宜及相關防 範措施(如適用)與審核委員會溝通。





#### **AUDITOR'S RESPONSIBILITIES FOR THE AUDIT OF THE CONSOLIDATED FINANCIAL** STATEMENTS (continued)

From the matters communicated with the Audit Committee, we determine those matters that were of most significance in the audit of the consolidated financial statements of the current period and are therefore the key audit matters. We describe these matters in our auditor's report unless law or regulation precludes public disclosure about the matter or when, in extremely rare circumstances, we determine that a matter should not be communicated in our report because the adverse consequences of doing so would reasonably be expected to outweigh the public interest benefits of such communication.

The engagement partner on the audit resulting in this independent auditor's report is Tong Ka Yan, Augustine.

核數師就審計綜合財務報表須承擔的 青任(續)

吾等從與審核委員會溝通的事項中,決定哪些事 項對本期綜合財務報表的審計工作最為重要,因 而構成關鍵審計事項。除非法律或法規不容許公 開披露此等事項,或於極罕有的情況下,吾等認 為披露此等事項可合理預期的不良後果將超越公 眾知悉此等事項的利益而不應於報告中披露,否 則吾等會於核數師報告中描述此等事項。

出具本獨立核數師報告的審計項目合夥人為唐嘉 欣。

**Ernst & Young** 

Certified Public Accountants Hong Kong 29 March 2017

安永會計師事務所

執業會計師 香港 二零一七年三月二十九日



# **CONSOLIDATED STATEMENT OF PROFIT OR LOSS**

综合損益表 Year ended 31 December 2016 截至二零一六年十二月三十一日止年度

|   |                                   | Notes<br>附註 | <b>2016</b><br>二零一六年<br>RMB'000<br>人民幣千元             | 2015<br>二零一五年<br>RMB'000<br>人民幣千元                    |
|---|-----------------------------------|-------------|--|--|
| CONTINUING OPERATIONS REVENUE Cost of sales   | <b>持續經營業務</b><br>收入<br>銷售成本       | 5           | 53,779,339<br>(36,143,937)                           | 49,026,516<br>(33,651,042)                           |
| GROSS PROFIT Other income and gains Selling and distribution expenses Administrative expenses | 毛利<br>其他收入及收益<br>銷售及經銷費用<br>行政費用  | 5           | 17,635,402<br>701,784<br>(13,435,206)<br>(2,471,365) | 15,375,474<br>521,268<br>(10,985,039)<br>(1,871,250) |
| Other expenses Interest income Finance costs Share of profits/(losses) of associates          | 其他費用<br>利息收入<br>融資成本<br>應佔聯營公司利潤/ | 6<br>8      | (2,850,668)<br>477,844<br>(293,700)                  | (392,591)<br>563,273<br>(318,634)                    |
| PROFIT/(LOSS) BEFORE TAX FROM CONTINUING OPERATIONS   | (虧損)  來自持續經營業務的 税前利潤/(虧損)         | 7           | (225,477)  | 3,030,170  |
| Income tax expense  PROFIT/(LOSS) FOR THE YEAR FROM   | 所得税支出<br>來自持續經營業務的                | 11          | (351,379)  | (510,038)  |
| CONTINUING OPERATIONS  DISCONTINUED OPERATION   | 本年利潤/(虧損)                         |             | (812,765)  | 2,520,132  |
| Profit for the year from a discontinued operation   | 來自已終止經營業務的本年利潤                    | 12          | -  | 122  |
| Attributable to:  | 本年利潤/(虧損)<br>以下各方應佔:              |             | (812,765)  | 2,520,254  |
| Owners of the Company Non-controlling interests   | 本公司擁有人<br>非控股股東權益                 |             | (751,155)<br>(61,610)<br>(812,765)                   | 2,367,291<br>152,963<br>2,520,254                    |



### Consolidated Statement of Profit or Loss 綜合損益表

Year ended 31 December 2016 截至二零一六年十二月三十一日止年度

|   |  | Notes<br>附註 | <b>2016</b><br>二零一六年<br>RMB'000<br>人民幣千元 | 2015<br>二零一五年<br>RMB'000<br>人民幣千元 |
|---|--|-------------|--|-----------------------------------|
| EARNINGS/(LOSS) PER SHARE ATTRIBUTABLE TO ORDINARY EQUITY HOLDERS OF THE COMPANY (EXPRESSED | 本公司普通股擁有人<br>應佔每股盈利/(虧損)<br>(以每股人民幣元計) |             |  |                                   |
| IN RMB PER SHARE) Basic   | 基本                                     | 14          |  |                                   |
| <ul><li>For profit/(loss) for the year</li><li>For profit/(loss) from continuing</li></ul>  | 一本年利潤/(虧損)<br>一來自持續經營業務的               |             | (0.193)                                  | 0.609                             |
| operations  | 利潤/(虧損)                                |             | (0.193)                                  | 0.609                             |
| Diluted   | 攤薄                                     |             |  |                                   |
| <ul><li>For profit/(loss) for the year</li><li>For profit/(loss) from continuing</li></ul>  | 一本年利潤/(虧損)<br>一來自持續經營業務的               |             | (0.193)                                  | 0.607                             |
| operations  | 利潤/(虧損)                                |             | (0.193)                                  | 0.607                             |



# CONSOLIDATED STATEMENT OF COMPREHENSIVE INCOME

# 綜合全面收益表 Year ended 31 December 2016 截至二零一六年十二月三十一日止年度

|   |  | Notes<br>附註 | <b>2016</b><br>二零一六年<br><b>RMB'000</b><br>人民幣千元 | 2015<br>二零一五年<br>RMB'000<br>人民幣千元 |
|---|--|-------------|---|-----------------------------------|
| PROFIT/(LOSS) FOR THE YEAR  | 本年利潤/(虧損)  |             | (812,765)                                       | 2,520,254                         |
| OTHER COMPREHENSIVE INCOME/(LOSS)   | 其他全面收益/(虧損)  |             |   |                                   |
| Other comprehensive income/(loss) to be reclassified to profit or loss in subsequent periods: Exchange differences: Exchange differences on translation of foreign operations Cash flow hedges: Effective portion of changes in fair value of hedging instruments arising during the year Income tax effect | 其後期間重新分類至<br>損益之(虧損):<br>腹之差額:<br>收差額:<br>換算治差額<br>避免差對中類<br>強定量本有值部分<br>所得稅影響     |             | (128,597)<br>-<br>-                             | (66,650)<br>9,645<br>(1,257)      |
| Net other comprehensive loss to be reclassified to profit or loss in subsequent periods   | 其後期間重新分類至<br>損益的其他全面<br>虧損淨額   |             | (128,597)                                       | (58,262)                          |
| Other comprehensive income/(loss) not to be reclassified to profit or loss in subsequent periods: Equity investments designated at fair value through other comprehensive income: Changes in fair value   | 其後期間不會重新分類<br>至損益的其他全面<br>收益/(虧損):<br>指定為以公允值計量且<br>其變動計入其他全面<br>收益的股本投資:<br>公允值變動 | 25(a)/(b)   | 94,371  | (117,050)                         |
| Net other comprehensive income/(loss) not to be reclassified to profit or loss in subsequent periods  | 其後期間不會重新分類<br>至損益的其他全面<br>收益/(虧損)淨額  |             | 94,371  | (117,050)                         |
| OTHER COMPREHENSIVE LOSS,<br>NET OF TAX   | 其他全面虧損,<br>扣除税項  |             | (34,226)  | (175,312)                         |
| TOTAL COMPREHENSIVE INCOME/<br>(LOSS) FOR THE YEAR  | 年度全面收益/(虧損)<br>總額  |             | (846,991)                                       | 2,344,942                         |
| Attributable to: Owners of the Company Non-controlling interests  | 以下各方應佔:<br>本公司擁有人<br>非控股股東權益   |             | (823,053)<br>(23,938)                           | 2,157,043<br>187,899              |
|   |  |             | (846,991)                                       | 2,344,942                         |



# **CONSOLIDATED STATEMENT OF FINANCIAL POSITION**

# **綜合財務狀況表** As at 31 December 2016 於二零一六年十二月三十一日

|   |                     | Notes<br>附註 | 31 December<br>2016<br>二零一六年<br>十二月三十一日<br>RMB'000<br>人民幣千元 | 31 December<br>2015<br>二零一五年<br>十二月三十一日<br>RMB'000<br>人民幣千元 |
|---|---------------------|-------------|---|---|
| NON-CURRENT ASSETS                      | 非流動資產               |             |   |   |
| Property, plant and equipment           | 物業、廠房及設備            | 15          | 12,698,374  | 11,637,977  |
| Construction in progress                | 在建工程                | 16          | 1,271,844   | 900,939   |
| Investment properties                   | 投資物業                | 17          | 67,486  | 20,078  |
| Land use rights                         | 土地使用權               | 18          | 983,794   | 888,680   |
| Goodwill                                | 商譽                  | 19          | 4,527,518   | 5,850,599   |
| Other intangible assets                 | 其他無形資產              | 20          | 2,086,247   | 1,731,018   |
| Investments in associates               | 於聯營公司的投資            | 22          | 4,132,099   | 4,185,883   |
| Deferred tax assets                     | 遞延税項資產              | 23          | 529,123   | 307,534   |
| Biological assets                       | 生物資產                | 24          | 479,386   | 289,823   |
| Non-current financial assets            | 非流動金融資產             | 25          | 2,495,681   | 2,327,916   |
| Long term prepayments                   | 長期預付款               | 28          | 15,566  | 91,738  |
| Total non-current assets                | 總非流動資產              |             | 29,287,118  | 28,232,185  |
|   | \                   |             |   |   |
| CURRENT ASSETS                          | 流動資產                | 0.5         | 4 405 707   | 5.055.070   |
| Other current financial assets          | 其他流動金融資產            | 25          | 4,195,737   | 5,255,273   |
| Derivative financial instruments        | 衍生金融工具              | 34          | 36,501  | 10,944  |
| Inventories Trade and bills receivables | 存貨<br>應收賬款及票據       | 26<br>27    | 3,314,282<br>2,340,099                                      | 4,339,506<br>1,617,757                                      |
| Prepayments, deposits and other         | 應收账款及崇嫁<br>預付款、按金及  | 21          | 2,340,099   | 1,017,737   |
| receivables                             | 其他應收款項              | 28          | 2,704,611   | 2,158,884   |
| Pledged deposits                        | 保證金存款               | 29          | 960,863   | 722,402   |
| Cash and bank balances                  | 現金及銀行結存             | 29          | 6,070,078   | 7,931,237   |
|   | ンロコエンヘシン   1 ル日   1 |             | 2,010,010   | .,551,251   |
|   |                     |             | 19,622,171  | 22,036,003  |
| Assets of disposal groups               | 分類為持有待售的            |             |   | 0040==  |
| classified as held for sale             | 處置組內資產              | 12          | 215,138   | 384,353   |
| Total current assets                    | 總流動資產               |             | 19,837,309  | 22,420,356  |



### Consolidated Statement of Financial Position 綜合財務狀況表

### As at 31 December 2016 於二零一六年十二月三十一日

|  |                                     | Notes<br>附註 | 31 December<br>2016<br>二零一六年<br>十二月三十一日<br>RMB'000<br>人民幣千元 | 31 December<br>2015<br>二零一五年<br>十二月三十一日<br>RMB'000<br>人民幣千元 |
|--|-------------------------------------|-------------|---|---|
| CURRENT LIABILITIES  | 流動負債                                |             |   |   |
| Trade and bills payables Other payables and accruals Interest-bearing bank and | 應付賬款及票據<br>其他應付款項及預提費用<br>計息銀行及其他借貸 | 30<br>31    | 5,405,620<br>6,510,886                                      | 4,644,298<br>4,989,524                                      |
| other borrowings   |                                     | 32          | 3,045,417   | 6,080,751   |
| Other loans  Derivative financial instruments                                  | 其他貸款<br>衍生金融工具                      | 33<br>34    | 52,559<br>-   | 43,915<br>3,160   |
| Deferred income  | 遞延收入                                | 36          | 135,093   | 45,652  |
| Income tax payable   | 應付所得税                               |             | 145,242   | 153,367   |
| Liabilities directly associated with the                                       | 與分類為持有待售的                           |             | 15,294,817  | 15,960,667  |
| assets classified as held for sale   | 資產直接相關的負債                           | 12          | 7,852   | 15,708  |
| Total current liabilities  | 總流動負債                               |             | 15,302,669  | 15,976,375  |
| NET CURRENT ASSETS   | 淨流動資產                               |             | 4,534,640   | 6,443,981   |
| TOTAL ASSETS LESS CURRENT<br>LIABILITIES                                       | 總資產減流動負債                            |             | 33,821,758  | 34,676,166  |
| NON-CURRENT LIABILITIES Interest-bearing bank and other borrowings             | <b>非流動負債</b><br>計息銀行及其他借貸           | 32          | 5,542,163   | 4,969,511   |
| Long term payables Deferred income   | 長期應付款項<br>遞延收入                      | 35<br>36    | 36,914<br>533,385   | 68,399<br>303,116   |
| Deferred tax liabilities   | 遞延稅項負債                              | 23          | 62,190  | 76,050  |
| Other non-current financial liabilities  | 其他非流動金融負債                           | 37          | 2,143,378   | 2,643,936   |
| Total non-current liabilities  | 總非流動負債                              |             | 8,318,030   | 8,061,012   |
| NET ASSETS   | 淨資產                                 |             | 25,503,728  | 26,615,154  |



### Consolidated Statement of Financial Position 綜合財務狀況表

As at 31 December 2016 於二零一六年十二月三十一日

|  |         | Notes<br>附註 | 31 December<br>2016<br>二零一六年<br>十二月三十一日<br>RMB'000<br>人民幣千元 | 31 December<br>2015<br>二零一五年<br>十二月三十一日<br>RMB'000<br>人民幣千元 |
|--|---------|-------------|---|---|
| EQUITY                                 | 權益      |             |   |   |
| Equity attributable to owners of the   | 本公司擁有人  |             |   |   |
| Company                                | 應佔權益    |             |   |   |
| Share capital                          | 股本      | 38          | 357,374   | 357,262   |
| Treasury shares held under share award | 股票獎勵計劃下 |             |   |   |
| scheme                                 | 持有的庫存股份 | 42          | (354,409)   | (415,762)   |
| Other reserves                         | 其他儲備    | 39          | 12,940,822  | 13,321,140  |
| Retained earnings                      | 保留利潤    |             | 7,901,126   | 8,873,599   |
|  |         |             |   |   |
|  |         |             | 20,844,913  | 22,136,239  |
| Non-controlling interests              | 非控股股東權益 |             | 4,658,815   | 4,478,915   |
| TOTAL EQUITY                           | 總權益     |             | 25,503,728  | 26,615,154  |

Ma Jianping 馬建平 Director 董事

Jeffrey, Minfang Lu 盧敏放 Director 董事



# **CONSOLIDATED STATEMENT OF CHANGES IN EQUITY**

綜合權益變動表 Year ended 31 December 2015 截至二零一五年十二月三十一日止年度

|  |                                 |               |                         |                            |                 |                                |                                | ₩.                                    | 本公司擁有人應佔                             |                |                 |             |  |                 |             |             |                |
|--|---------------------------------|---------------|-------------------------|----------------------------|-----------------|--------------------------------|--------------------------------|---------------------------------------|--------------------------------------|----------------|-----------------|-------------|--|-----------------|-------------|-------------|----------------|
|  |                                 | I             |                         | Treasury                   |                 |                                |                                |                                       |                                      | Share          |                 |             | Puttable                               |                 |             |             |                |
|  |                                 |               |                         | shares                     |                 |                                |                                | Foreign                               | Financial                            | option         |                 |             | -uou                                   |                 |             |             |                |
|  |                                 |               |                         | held under                 |                 |                                |                                | currency                              | assets                               | reserve/       |                 | Equity      | controlling                            |                 |             | Non-        |                |
|  |                                 |               | Shares                  | share award                | Share (         | Contributed                    | Statutory                      | translation                           | revaluation                          | share award    | Hedging         | transaction | interest                               | Retained        |             | controlling | Total          |
|  |                                 |               | capital                 | scheme                     | premium         | sndns                          | reserves                       | reserve                               | reserve                              | reserve        | reserve         | reserve     | reserve                                | earnings        | Total       | interests   | funba          |
|  |                                 |               |                         | 股票 奨勵<br>計劃下 持有            |                 |                                |                                | 他<br>被被<br>加                          | 全部                                   | 購股權<br>儲備 / 股份 |                 | はない。        | 可沽售北坡股股車                               |                 |             | 北坡路         |                |
|  |                                 |               |                         | 的庫存股份                      | 股份溢價            | 實繳盈餘                           | 法定儲備                           | = = = = = = = = = = = = = = = = = = = | 重估儲備                                 | 類別 英制 富備       | 野洋蟹無            |             | 權益儲備                                   | 保留利潤            | 仙           | 股東權益        | 響響             |
|  |                                 | Notes<br>pt # | RMB/000<br>旧零月旧         | RMB'000<br>正零片市            | RMB,000<br>正零片山 | RMB'000<br>日曜十川                | RMB'000<br>正際片山                | RMB/000                               | RMB'000<br>正義H<br>出                  | RMB'000<br>正際出 | RMB'000<br>正義片山 | RMB,000     | RMB'000<br>正零片市                        | RMB'000<br>旧零片山 | RMB'000     | RMB'000     | RMB'000<br>正零月 |
|  |                                 | `             | 大市十九<br>Note 38<br>附註38 | Note 42<br>Nite 42<br>附註42 | 7X#7            | へたポイル<br>Note 39(d)<br>附註39(d) | A大部子儿<br>Note 39(e)<br>附註39(e) | 7/L                                   | ハモボイル<br>Note 25(a)(b)<br>附註25(a)(b) | AK#77.         | \X#T1.          | , J. H.     | \\\\\\\\\\\\\\\\\\\\\\\\\\\\\\\\\\\\\\ | ΛK₩T.1L         | \A##<br>    | \X₩17.L     | \A\#\<br>      |
| At 1 January 2015  | 於二零一五年-月-日                      |               | 196,246                 | (489,075)                  | 11,771,025      | 232,020                        | 2,496,524                      | (590,205)                             | 152,347                              | 314,765        | (5,718)         | 1,810,862   | (1,218,235)                            | 6,818,844       | 21,489,400  | 3,003,473   | 24,492,873     |
|  | #<br>#<br>#                     |               |                         |                            |                 |                                |                                |                                       |                                      |                |                 |             |  | 100 100 0       | 0 004       | 100         | 0 500 053      |
| Pront for the year Other commentencine incommenters for the year.                      | 4年利润<br>太年其州全面收益 // 虧捐):        |               |                         |                            | ı               | ı                              | ı                              |                                       |                                      |                |                 |             |  | 1,307,7381      | 1,301,281   | 102,903     | 4,020,204      |
| 22   | 換算海外業務的匯兑差額                     |               | 1                       | ı                          | 1               | 1                              | 1                              | (98,916)                              | 1                                    | ı              | 1               | 1           | ı                                      | 1               | (98,916)    | 32,266      | (09,650)       |
| Cash flow hedges, net of tax   | 現金流量對沖,扣除稅項                     |               | 1                       | 1                          | 1               | 1                              | 1                              | 1                                     | 1                                    | 1              | 5,718           | 1           | 1                                      | 1               | 5,718       | 2,670       | 8,388          |
| Changes in fair value of equity investments designated at fair value through other     | 指定為以公允值計量且其變動<br>計入其他全面收益的股本投資的 |               |                         |                            |                 |                                |                                |                                       |                                      |                |                 |             |  |                 |             |             |                |
| comprehensive income, net of tax   | 公允值變動,扣除稅項                      |               |                         | 1                          | 1               | 1                              | 1                              | 1                                     | (117,050)                            | 1              | 1               | 1           | 1                                      | 1               | (117,050)   | 1           | (117,050)      |
| Total comprehensive income/(loss) for the year   | 年度全面收益/(虧損)總額                   |               | ı                       | 1                          | 1               | ı                              | 1                              | (98,916)                              | (117,050)                            | ı              | 5,718           | 1           | 1                                      | 2,367,291       | 2,157,043   | 187,899     | 2,344,942      |
|  | 發行紅股                            | 38(c)         | 160,687                 | 1                          | (160,687)       | 1                              | ,                              | - 1                                   | 1                                    | ,              | 1               |             | 1                                      |                 |             |             | 1              |
| d share option arrangements  | 以股份支付的購股權安排                     | 14            | 1                       | 1                          | · 1             | ı                              | 1                              | 1                                     | 1                                    | (69,359)       | 1               | 1           | 1                                      | ı               | (69'328)    | ı           | (69,359)       |
| rder equity-settled share option   | 根據以股份支付的購股權                     | :             |                         |                            | į               |                                |                                |                                       |                                      |                |                 |             |  |                 | ;           |             | :              |
| arrangements   | 安排發行股份<br>存品權配達時指中權配達除提         | 4             | 329                     | ı                          | 64,771          | ı                              | 1                              | ı                                     | ı                                    | 1              | 1               | 1           | ı                                      | ı               | 65,100      | ı           | 65,100         |
|  | 11 汉势众律对特人地众有强制                 |               | 1                       | 1                          | 6,601           | 1                              | 1                              | 1                                     | 1                                    | (6.601)        | 1               | 1           | 1                                      | 1               | 1           | 1           | 1              |
| s for share award scheme   | 為股票獎勵計劃購股                       | 42            | 1                       | (135,535)                  |                 | 1                              | 1                              | 1                                     | 1                                    | 1              | 1               | 1           | 1                                      | 1               | (135,535)   | 1           | (135,535)      |
|  | 股票獎勵計劃                          | 42            | 1                       | 1                          | ı               | ı                              | ı                              | 1                                     | 1                                    | 91,724         | ı               | ı           | 1                                      | ı               | 91,724      | 1           | 91,724         |
|  | 根據股票獎勵計劃歸屬的股份                   | 42            | 1                       | 208,848                    | 9,349           | 1                              | 1                              | 1                                     | 1                                    | (218,197)      | 1               | 1           | 1                                      | 1               | 1           | 1           | 1              |
| Deamed disposal of equity interests in subsidiaries. A without loss of control         | 祝问古管于公司即敗羅<br>(沒有失夫控制罐)         | 39(a)/[c]     |                         | 1                          | ı               | ı                              | ı                              | 1                                     | 1                                    | 1              | ı               | 1.269.362   | 1                                      | ı               | 1.269.362   | 2.144.957   | 3.414.319      |
| riributed surplus to equity  | KTH]                            |               |                         |                            |                 |                                |                                |                                       |                                      |                |                 |             |  |                 |             |             | -              |
|  | 權益交易儲備                          | 39(d)         | ı                       | 1                          | 1               | (27,343)                       | 1                              | 1                                     | 1                                    | 1              | ı               | 27,343      | 1                                      | ı               | 1           | 1           |                |
|  | 收購非控股股東權益                       | 39(b)         | 1                       | 1                          | 1               | 1                              | 1                              | 1                                     | 1                                    | 1              | 1               | (1,885,419) | 1                                      | 1               | (1,885,419) | (625,256)   | (2,510,675)    |
|  |                                 |               | 1                       | 1                          | 1               | 1                              | 1                              | 1                                     | 1                                    | 1              | 1               | 480         | 1                                      | 1               | 480         | 19,446      | 19,926         |
|  |                                 | 37(b)/(c)     | ı                       | 1                          | 1 3             | ı                              | 1                              | 1                                     |                                      | 1              |                 |             | (299,634)                              | ı               | (299,634)   | (142,210)   | (441,844)      |
|  | 向本公司擁有人派付/應付股息                  | 9             | ı                       | 1                          | (546,923)       | 1                              | 1                              | ı                                     | 1                                    | 1              | 1               | ı           | 1                                      | 1               | (546,923)   | 1 3         | (546,923)      |
| Uwdenas padrpayable to non-controlling interests    <br>Transfer to statutory reserves | 凡非程胶胶果權益派內/ 應內胶思<br>轉發至法定儲備     |               | 1 1                     |                            |                 |                                | 312,536                        |                                       |                                      |                |                 |             |  | (312,536)       |             | (108,384)   | (109,394)      |
|  |                                 |               |                         |                            |                 |                                |                                |                                       |                                      |                |                 |             |  |                 |             |             |                |
| At 31 December 2015  | 於二零一五年十二月三十一日                   |               | 357,262                 | (415,762) 1                | 11,144,136*     | 204,677*                       | 2,809,060*                     | (689,121)*                            | 35,297*                              | 112,332*       | *1              | 1,222,628*  | (1,517,869)*                           | 8,873,599       | 22,136,239  | 4,478,915   | 26,615,154     |



## Consolidated Statement of Changes in Equity 綜合權益變動表

#### Year ended 31 December 2016 截至二零一六年十二月三十一日止年度

| kmany 2016<br>kmany 2016<br>kman | D 在  | Share sapital capital capital BAMB'000 人民幣千元 Note 38 附註38 附註38 | Treasury<br>shares<br>held under<br>share award<br>scheme<br>殷票獎勵<br>計劃下落有 |                          |                          |   | Foreign                            | Financial  | Share                              |  | Puttable<br>non-                       |                          |                        |                                  |  |
|--|--|--|--|--------------------------|--------------------------|---|------------------------------------|--|------------------------------------|--|--|--------------------------|------------------------|----------------------------------|--|
| 沙二 神 本 本 本 本 本 本 本 本 本 本 本 本 本 本 本 本 本 中 coome/(loss) for the year: 本 本 本 本 本 a the of equity investments  |  | 股本<br>人民幣千元<br>Note 38<br>附註38<br>8357,262                     | 股票獎勵<br>計劃下持有  |                          | Contributed surplus      | Statutory reserves                                | currency<br>translation<br>reserve | assets<br>revaluation<br>reserve                   | reserve/<br>share award<br>reserve | Equity<br>transaction<br>reserve       | controlling<br>interest<br>reserve     | Retained<br>earnings     |                        | Non-<br>controlling<br>interests | Total<br>equity                        |
| 1   1   1   1   1   1   1   1   1   1  | 5.<br>5.<br>5.<br>1.<br>1.<br>1.<br>1.<br>1.<br>1.<br>1.<br>1.<br>1.<br>1.<br>1.<br>1.<br>1. | 357,262  | 的庫存設份<br>RMB'000<br>人民幣千元<br>Note 42<br>附註42                               | 股份溢價<br>RMB'000<br>人民幣千元 | 實態盈餘<br>RMB'000<br>人民幣千元 | 法定儲備<br>RMB'000<br>人民幣千元<br>Note 39(e)<br>培莊39(e) | 道際<br>BMB 000<br>人民幣千元<br>N        | 金融資產<br>重估儲備<br>RMB'000<br>人民幣千元<br>(ote 25(a)/(b) | 蘇爾<br>漢國<br>漢國<br>斯MB'000<br>人民幣千元 | 權益公易<br>雖然<br><b>RMB</b> '000<br>人民幣千元 | 非拉胺酸<br>權益<br><b>BMB</b> 7000<br>人民幣千元 | 保留利潤<br>RMB'000<br>人民幣千元 | 合計<br>RMB'000<br>人民幣千元 | 非控股<br>股東權益<br>RMB'000<br>人民幣千元  | 總<br>總<br><b>8<br/>MB</b><br>人<br>民幣千元 |
| Van  |  |  | (415,762)  | 11,144,136*              | 204,677*                 | 2,809,060*  | (689,121)*                         | 35,297*  | 112,332*                           | 1,222,628*                             | (1,517,869)*                           | 8,873,599                | 22,136,239             | 4,478,915                        | 26,615,154                             |
| A     A       A     A       A     A       A     A       A     A       A     A       A     A       A     A       A     A       A     A       A     A       A     A       A     B       A     B       A     B       A     B       A     B       A     B       B </td <td>韵勇):<br/>. 差額<br/>1 日 其變動<br/>始 股本 投資</td> <td></td> <td>ı</td> <td>ı</td> <td>ı</td> <td>1</td> <td>1</td> <td>1</td> <td>ı</td> <td></td> <td>1</td> <td>(751,155)</td> <td>(751,155)</td> <td>(61,610)</td> <td>(812,765)</td>   | 韵勇):<br>. 差額<br>1 日 其變動<br>始 股本 投資   |  | ı  | ı                        | ı                        | 1   | 1                                  | 1  | ı                                  |  | 1                                      | (751,155)                | (751,155)              | (61,610)                         | (812,765)                              |
| 年 最 教 作  | 5的股本投資   |  |  | 1                        | 1                        |   | (166,269)                          | 1  | 1                                  | 1                                      | 1                                      | 1                        | (166,269)              | 37,672                           | (128,597)                              |
|  | 除税項  |  |  |                          | 1                        | ı   |                                    | 94,371   |                                    |  | ı                                      |                          | 94,371                 |                                  | 94,371                                 |
|  | 1886<br>1880   |  | ı  |                          | 1                        |   | (166,269)                          | 94,371   |                                    |  |  | (751,155)                | (823,053)              | (23,938)                         | (846,991)                              |
|  | · 41   | 635  |  | 75,829                   |                          | 1   | 1                                  | 1  |                                    |  | 1                                      |                          | 76,464                 | 1                                | 76,464                                 |
| Transter of share option reserve upon exercise of   行便購收權時轉出購收權儲備<br>share options   | 權儲備  |  |  | 10.194                   | 1                        | 1   |                                    |  | (10.194)                           |  | 1                                      | 1                        |                        | 1                                |  |
| Shares purchases for share award scheme 為股票獎勵計劃購股  | 42   | 1  | (16,916)   | 1                        |                          | 1   | 1                                  | 1  |                                    |  | 1                                      | 1                        | (16,916)               | 1                                | (16,916)                               |
|  | 42   | 1  | 1  | 1                        | 1                        | 1   | 1                                  | 1  | 40,939                             | 1                                      | 1                                      | 1                        | 40,939                 | 1                                | 40,939                                 |
| scheme   |  | 1 00 1   | 78,269   | (24,707)                 |                          | 1   | 1                                  | 1  | (53,562)                           | 1                                      | 1                                      | 1                        | 1 847 04               | 1                                | 1 (01)                                 |
| Shares repurchased and cancelled 放荡阿以比斯 Availeting of non-controlling interacts  | 38(0)  | (523)  |  | (619,/c)                 |                          |   |                                    |  |                                    | - (488.430)                            |  |                          | (58,142)               | - (84 985)                       | (58,142)                               |
| 以 開  |  |  |  |                          |                          |   |                                    |  |                                    | (604/001)                              |  |                          | (100,409)              | (607,10)                         | 41.620                                 |
| controlling interests  |  |  | 1  |                          |                          |   |                                    |  |                                    | 1                                      |  | 1                        |                        | 38,475                           | 38,475                                 |
| StS  | 股東權益 37(b)/(c)   | 1  | 1  |                          | 1                        | 1   | 1                                  | 1  | 1                                  | 1                                      | 230,518                                | 1                        | 230,518                | 260,589                          | 491,107                                |
|  | 版息 13  |  |  | (552,697)                | 1                        |   |                                    |  |                                    |  |  | 1                        | (552,697)              |                                  | (552,697)                              |
| Dividends paid/payable to non-controlling interests 向非控股股東權益派付/應付股息  | //應付股息   |  |  |                          |                          |   |                                    |  |                                    |  |  |                          |                        | (55,561)                         | (55,561)                               |
| Fransfer to statutory reserves   |  | 1  | 1  | 1                        | 1                        | 221,318   | 1                                  | 1  | 1                                  |  | 1                                      | (221,318)                | 1                      | 1                                | '                                      |
| At 31 December 2016  |  | 357,374  | (354,409)  | 10,595,136*              | 204,677*                 | 3,030,378*  | *(855,390)                         | 129,668*   | 89,515*                            | 1,034,189*                             | (1,287,351)*                           | 7,901,126                | 20,844,913             | 4,658,815                        | 25,503,728                             |

These reserve accounts comprise the consolidated other reserves of RMB12,940,822,000 (2015: RMB13,321,140,000) in the consolidated statement of financial position.

該等儲備賬戶包括綜合財務狀況表內綜合其他儲備人民幣12,940,822,000元(二零一五年:人民幣13,321,140,000元)。



# CONSOLIDATED STATEMENT OF CASH FLOWS 綜合現金流量表 Year ended 31 December 2016 截至二零一六年十二月三十一日止年度

|   |                               |           | 2016                 | 2015                 |
|---|-------------------------------|-----------|----------------------|----------------------|
|   |                               |           | 二零一六年                | 二零一五年                |
|   |                               | Notes     | RMB'000              | RMB'000              |
|   |                               | 附註        | 人民幣千元                | 人民幣千元                |
| Cash flows from operating activities  | 經營業務產生的現金流量                   |           |                      |                      |
| Profit/(loss) before tax:   | 税前利潤/(虧損):                    |           |                      |                      |
| From continuing operations  | 來自持續經營業務                      |           | (461,386)            | 3,030,170            |
| From a discontinued operation Adjustments for:  | 來自已終止經營業務<br>就下列各項調整:         |           | -                    | 122                  |
| Interest income   | 利息收入                          |           | (477,844)            | (563,273)            |
| Finance costs   | 融資成本                          | 8         | 293,700              | 318,634              |
| Depreciation of items of property,  | 物業、廠房及設備折舊                    | 7         | 4 500 404            | 1 001 000            |
| plant and equipment Depreciation of investment properties                               | 投資物業折舊                        | 7<br>7    | 1,536,404<br>2,457   | 1,391,302<br>3,030   |
| Amortisation of land use rights   | 土地使用權攤銷                       | 7         | 24,760               | 26,005               |
| Amortisation of other intangible assets   | 其他無形資產攤銷                      | 7         | 37,903               | 23,951               |
| Loss/(gain) on disposal of items of property,   | 處置物業、廠房及<br>設備虧損/(收益)         | 5/6       | 20 624               | (10 (10)             |
| plant and equipment Gain on disposal of a disposal group classified                     | 出售分類為持有待售                     | 5/0       | 20,634               | (10,412)             |
| as held for sale  | 的處置組收益                        | 5         | (29,127)             | _                    |
| Provision for trade receivables and other   | 應收賬款及                         | e         | 60 500               | 0.500                |
| receivables Write-back of provision for trade receivables                               | 其他應收款項<br>撥回應收賬款及             | 6         | 63,530               | 9,503                |
| and other receivables   | 其他應收款項撥備                      | 6         | (20,740)             | (83,955)             |
| Write-down of inventories to net realisable value                                       | 存貨撇減至可變現淨值                    | 6         | 129,857              | 43,806               |
| Provision for construction in progress  | 在建工程撥備<br>商譽減值                | 6<br>6/19 | 1,712<br>2,253,794   | _                    |
| Impairment of goodwill Government grants related to income                              | 與收入相關的政府補助                    | 0/19      | 2,255,794            | (78,450)             |
| Amortisation of deferred income-assets other  | 遞延收入攤銷-生物資產以                  |           |                      |                      |
| than biological assets  | 外的資產                          |           | (32,667)             | (25,547)             |
| Share of losses/(profits) of associates Loss on deemed disposal of partial interests in | 應佔聯營公司虧損/(利潤)<br>視同出售一間聯營公司部分 |           | 225,477              | (137,669)            |
| an associate  | 權益虧損                          | 6         | -                    | 33,045               |
| Gain on disposal of subsidiaries  | 出售子公司收益                       | 5         | -                    | (60,232)             |
| Fair value gain arising from re-measuring<br>the initial equity interest                | 重新計量最初持有股權<br>產生的公允值收益        | 44        | (9,489)              | _                    |
| Gain on bargain purchase  | 議價購入收益                        | 44        | (9,213)              | _                    |
| Gain arising from changes in  | 或然代價變動產生收益                    | _         |                      |                      |
| contingent considerations  Loss arising from changes in fair value less                 | 乳牛公允值減銷售成本                    | 5         | -                    | (95,022)             |
| cost to sell of dairy cows  | れームル 国                        | 6/24      | 25,696               | 19,323               |
| Foreign exchange losses/(gains), net  | 匯兑虧損/(收益)淨額                   | 5/6       | (134,235)            | 53,754               |
| Net fair value loss on forward currency contracts                                       | 3 遠期外幣合約公允值<br>虧損淨額           | 6         | 2,371                | 12,444               |
| Unrealised fair value gain of commodity   | 商品期貨合約未變現                     | U         | 2,371                | 12,444               |
| futures contracts   | 公允值收益                         |           | (4,850)              | (5,933)              |
| Equity-settled share option arrangements Share award scheme                             | 以股份支付的購股權安排                   | 41<br>42  | 40.020               | (69,359)             |
| Share award scrienie  | 股票獎勵計劃                        | 42        | 40,939               | 91,724               |
|   | # // A = 1 /m -> 1 × 1 -      |           | 3,479,683            | 3,926,961            |
| Increase in other financial assets  – entrusted loans                                   | 其他金融資產增加<br>一委託貸款             |           | (1,207)              | (78,106)             |
| Decrease/(increase) in inventories  | 存貨減少/(増加)                     |           | 1,014,334            | (97,609)             |
| Increase in trade and bills receivables   | 應收賬款及票據增加                     |           | (649,458)            | (392,254)            |
| Decrease/(increase) in pledged deposits   | 保證金存款減少/(增加)<br>預付款、按金及其他應收   |           | 50,272               | (103,703)            |
| Increase in prepayments, deposits and other receivables                                 | 預刊款、按並及其他應收<br>款項增加           |           | (570,760)            | (498,940)            |
| Increase/(decrease) in trade and bills payables   | 應付賬款及票據                       |           |                      |                      |
| Increase in accruals and other navables   | 增加/(減少)<br>預提費用及其他應付款項增加      |           | 498,557<br>1,555,190 | (312,966)<br>420,309 |
| Increase in accruals and other payables   | 识延复用以共他應刊                     |           | 1,555,190            | 420,309              |



### Consolidated Statement of Cash Flows 綜合現金流量表

Year ended 31 December 2016 截至二零一六年十二月三十一日止年度

|   |                       | Notes<br>附註 | <b>2016</b><br>二零一六年<br>RMB'000<br>人民幣千元 | 2015<br>二零一五年<br>RMB'000<br>人民幣千元 |
|---|-----------------------|-------------|--|-----------------------------------|
| Cash generated from operations                      | 經營業務產生的現金             |             | 5,376,611                                | 2,863,692                         |
| Interest paid                                       | 支付利息                  |             | (312,332)                                | (294,526)                         |
| Income taxes paid                                   | 支付所得税                 |             | (551,335)                                | (659,977)                         |
| Net cash flows from operating activities            | 經營業務產生的淨現金流量          |             | 4,512,944                                | 1,909,189                         |
| Cash flows from investing activities                | 投資活動產生的現金流量           |             |  |                                   |
| Proceeds from disposal of items of property, plant  |                       |             |  |                                   |
| and equipment                                       | 所得款項                  |             | 100,226                                  | 102,751                           |
| Proceeds from disposal of investment properties     | 處置投資物業所得款項            | 17          | 1,306                                    | _                                 |
| Proceeds from disposal of land use rights           | 處置土地使用權所得款項           |             | -  | 6,057                             |
| Proceeds from disposal of other intangible assets   | 處置其他無形資產所得款項          |             | -  | 7,577                             |
| Proceeds from disposal of biological assets         | 處置生物資產所得款項            | 24          | 7,653                                    | 6,429                             |
| Proceeds from disposal of a disposal group          | 出售分類為持有待售的            |             |  |                                   |
| classified as held for sale                         | 處置組所得款項               |             | 98,000                                   | _                                 |
| Purchase of items of property,                      | 購置物業、廠房及設備            |             |  |                                   |
| plant and equipment                                 |                       |             | (1,004,187)                              | (553,761)                         |
| Purchase of construction in progress                | 購置在建工程                | 16          | (1,976,081)                              | (2,311,753)                       |
| Purchase of land use rights                         | 購置土地使用權               | 18          | (46,285)                                 | (17,093)                          |
| Purchase of other intangible assets                 | 購置其他無形資產              | 20          | (10,922)                                 | (7,737)                           |
| Purchase of biological assets                       | 購置生物資產                |             | (230,775)                                | (152,484)                         |
| Acquisition of unlisted equity investments          | 購買非上市股本投資             |             | -  | (2,500)                           |
| Disposal of unlisted equity investments             | 出售非上市股本投資             |             | -  | 1,554                             |
| Capital injection to associates                     | 向聯營公司注資               |             | -  | (517)                             |
| Dividends received from associates                  | 收取聯營公司股息              |             | 18,555                                   | 23,460                            |
| Acquisition of subsidiaries                         | 收購子公司                 |             | (1,156,675)                              | 18,925                            |
| Receipt of purchase price adjustments               | 收取購買價調整               |             | 72,437                                   | -                                 |
| Disposal of subsidiaries                            | 出售子公司                 | 45          | -  | 151,593                           |
| Payment of contingent considerations                | 或然代價付款                |             | (10,000)                                 | (10,000)                          |
| Receipt of government grants related to             | 收取購買固定資產及             |             |  |                                   |
| purchase of fixed assets and biological assets      | 生物資產相關的政府補助金          |             | 291,862                                  | 111,515                           |
| Increase of long term time deposits                 | 長期定期存款增加              |             | (25,143)                                 | (415,909)                         |
| Purchase of time deposits with original maturity of |                       |             |  |                                   |
| more than three months                              | 以上的定期存款               |             | (1,657,141)                              | (14,873)                          |
| Purchase of unit trust investments                  | 購置單位信託投資              |             | -  | (170,000)                         |
| Disposal of unit trust investments                  | 出售單位信託投資              |             | 170,000                                  | 327,000                           |
| Purchase of investment deposits                     | 購置投資存款                |             | (4,139,490)                              | (9,346,781)                       |
| Withdrawal of investment deposits                   | 收回投資存款                |             | 5,049,039                                | 12,265,485                        |
| Interest received                                   | 收取利息                  |             | 442,158                                  | 517,706                           |
| Net cash flows from/(used in) investing             | 投資活動產生/(所用)           |             |  |                                   |
| activities  | 沒貝佔斯座主/(M 用)<br>淨現金流量 |             | (4,005,463)                              | 536,644                           |



## Consolidated Statement of Cash Flows 綜合現金流量表

Year ended 31 December 2016 截至二零一六年十二月三十一日止年度

|   |  | Notes<br>附註 | 2016<br>二零一六年<br>RMB'000<br>人民幣千元  | 2015<br>二零一五年<br>RMB'000<br>人民幣千元   |
|---|--|-------------|--|---|
| Cash flows from financing activities Proceeds from interest-bearing bank loans Repayment of interest-bearing bank loans Increase in pledged deposits for bank loans Proceeds from other loans Repayment of long term payables Shares purchases for share award scheme Shares issued under equity-settled share option arrangements Shares repurchased and cancelled Acquisition of non-controlling interests Capital injection from non-controlling interests Dividends paid to owners of the Company Dividends paid to non-controlling interests Deemed disposal of equity interests in a subsidiary without loss of control | 融資活動產生的現金流量計息銀行貸款所得款項<br>償還計息銀行貸款 存款增加<br>其他貸款所得款項<br>償還長期應付款項<br>為股票獎勵計劃購股<br>根據以股份分支的購股機會<br>發行股及註銷<br>收購非控股股東權益<br>非控股及更權益<br>非控股及更權益<br>非控股及更權益<br>支付非控股股東權益<br>支付非控股股東權<br>支付非控股股東權<br>支付非控股股惠<br>提入的股份<br>以沒有失去控制權 | 42<br>41    | 11,002,522<br>(13,972,904)<br>(288,733)<br>8,644<br>(77,013)<br>(16,916)<br>76,464<br>(58,142)<br>(137,724)<br>38,475<br>(552,697)<br>(58,471) | 6,552,196<br>(5,670,507)<br>(363,110)<br>4,000<br>(86,227)<br>(135,535)<br>65,100<br>-<br>(2,510,675)<br>19,926<br>(585,118)<br>(69,599)<br>3,468,594 |
| Net cash flows from/(used in) financing activities  | 融資活動產生/(所用)<br>淨現金流量   |             | (4,036,495)  | 689,045   |
| Net increase/(decrease) in cash and cash equivalents  Cash and cash equivalents at beginning of year  Effect of foreign exchange rate changes, net Cash and bank balances attributable to disposal groups   | 現金及現金等價物<br>增加/(減少)淨額<br>年初現金及現金等價物<br>匯率變動影響(淨額)<br>處置組應佔現金及銀行結存  | 29          | (3,529,014)<br>6,833,608<br>51,062<br>(119)  | 3,134,878<br>3,607,033<br>92,658<br>(961)   |
| Cash and cash equivalents at end of year  | 年終現金及現金等價物   | 29          | 3,355,537  | 6,833,608   |
| Analysis of balances of cash and cash equivalents Cash and bank balances as stated in the consolidated statement of financial position Restricted deposits Time deposits with original maturity   | 現金及現金等價物結餘分析<br>於綜合財務狀況表中列賬的<br>現金及銀行結存<br>受限制存款<br>原到期日為三個月以上的  | 29<br>29    | 6,070,078  | 7,931,237<br>(40,229)   |
| more than three months  Cash and cash equivalents as stated in the consolidated statement of cash flows   | 定期存款<br>於綜合現金流量表中列賬的<br>現金及現金等價物   | 29          | 3,355,537  | (1,057,400)<br>6,833,608  |



# **NOTES TO FINANCIAL STATEMENTS**

# 財務報表附註

#### CORPORATE AND GROUP INFORMATION

The Company was incorporated as an exempted company with limited liability in the Cayman Islands. The registered office of the Company is located at P.O. Box 309, Ugland House, Grand Cayman KY1-1104, Cayman Islands. The Company is an investment holding company and its subsidiaries are engaged in the manufacture and distribution of dairy products mainly in the People's Republic of China (the "PRC").

#### Information about subsidiaries

Particulars of the Company's principal subsidiaries are as follows:

#### 公司及集團資料

本公司為在開曼群島註冊成立的獲豁免有 限公司。本公司的註冊辦事處位於P.O. Box 309, Ugland House, Grand Cayman KY1-1104, Cayman Islands。本公司為一間投資 控股公司,而其子公司主要於中華人民共和 國(「中國」)從事乳製品生產及經銷業務。

#### 有關子公司的資料

本公司主要子公司詳情如下:

| Name<br>名稱  | Place of incorporation/ registration and business 註冊成立/ 註冊及業務地點 | Issued/registered<br>share capital<br>已發行/<br>註冊股本 | Percentage<br>interest att<br>to the Co<br>本公司<br>股權百 | ributable<br>mpany<br>應佔 | Principal activities<br>主要業務                       |
|---|---|--|---|--------------------------|--|
|   |   |  | Direct  | Indirect                 |  |
|   |   |  | 直接  | 間接                       |  |
| China Dairy Holdings (i)  | Cayman Islands<br>開曼群島  | US\$214<br>214美元                                   | 100%  | -                        | Investment holding<br>投資控股                         |
| China Dairy (Mauritius) Limited (i)   | Mauritius<br>毛裡裘斯   | US\$100<br>100美元                                   | -   | 100%                     | Investment holding<br>投資控股                         |
| Start Great Holdings Limited (i)  | British Virgin Islands<br>英屬處女群島                                | US\$16,066,969<br>16,066,969美元                     | 100%  | -                        | Investment holding<br>投資控股                         |
| Colour Vantage Limited (i)  | British Virgin Islands<br>英屬處女群島                                | US\$1<br>1美元                                       | 100%  | -                        | Investment holding<br>投資控股                         |
| Golden Stage Holdings Limited (i)   | British Virgin Islands<br>英屬處女群島                                | US\$1<br>1美元                                       | 100%  | -                        | Investment holding<br>投資控股                         |
| Mengniu (China) Investment Company Limited (i) 蒙牛(中國)投資有限公司 (i)                             | PRC<br>中國   | US\$200,000,000<br>200,000,000美元                   | 100%  | -                        | Investment holding<br>投資控股                         |
| China Mengniu International Co., Ltd. (i)<br>中國蒙牛國際有限公司 (i)                                 | British Virgin Islands<br>英屬處女群島                                | HK\$8,448,802,973<br>8,448,802,973港元               | 99.95%  | -                        | Investment holding<br>投資控股                         |
| Plant Base Limited (i)<br>植樸磨坊有限公司 (i)  | HK<br>香港  | HK\$1<br>1港元                                       | -   | 100%                     | Investment holding<br>投資控股                         |
| Mengniu Hi-tech Dairy Product<br>(Maanshan) Co., Ltd. (i)(iii)<br>蒙牛高科乳製品(馬鞍山)有限公司 (i)(iii) | PRC<br>中國   | RMB100,000,000<br>人民幣100,000,000元                  | -   | 79.98%                   | Manufacture and sale of dairy products<br>生產及出售乳製品 |



# 1. CORPORATE AND GROUP INFORMATION 1. 公司及集團資料(續)

Information about subsidiaries (continued)

有關子公司的資料(續)

| Name<br>名稱  | Place of incorporation/ registration and business 註冊成立/ 註冊及業務地點 | Issued/registered<br>share capital<br>已發行/<br>註冊股本 | Percentage of equity<br>interest attributable<br>to the Company<br>本公司應佔<br>股權百分比 |          | Principal activities<br>主要業務                       |
|---|---|--|---|----------|--|
|   |   |  | Direct  | Indirect |  |
|   |   |  | 直接  | 間接       |  |
| Inner Mongolia Mengniu Danone<br>Dairy Co., Ltd. (i)(iii)<br>內蒙古蒙牛達能乳製品有限公司 (i)(iii)  | PRC<br>中國   | RMB250,000,000<br>人民幣250,000,000元                  | -   | 79.98%   | Manufacture and sale of dairy products<br>生產及出售乳製品 |
| Mengniu Hi-tech Dairy Product<br>(Beijing) Co.,Ltd. (i)(iii)<br>蒙牛高科乳製品(北京)有限責任公司 (i)(iii)                                      | PRC<br>中國   | RMB87,500,000<br>人民幣87,500,000元                    | 21.36%  | 58.63%   | Manufacture and sale of dairy products<br>生產及出售乳製品 |
| Mengniu Dairy (Hengshui) Co., Ltd. (i)(iii) 蒙牛乳業(衡水)有限公司 (i)(iii)   | PRC<br>中國   | RMB150,000,000<br>人民幣150,000,000元                  | 26%   | 73.99%   | Manufacture and sale of dairy products<br>生產及出售乳製品 |
| Inner Mongolia Mengniu Dairy (Group) Company<br>Limited ("Inner Mongolia Mengniu") (iii)<br>內蒙古蒙牛乳業(集團)股份有限公司<br>(「內蒙蒙牛」) (iii) | PRC<br>中國   | RMB1,504,290,870<br>人民幣1,504,290,870元              | 8.97%   | 91.01%   | Manufacture and sale of dairy products<br>生產及出售乳製品 |
| Inner Mongolia Mengniu Dairy Baotou<br>Co., Ltd. (I)(iii)<br>內蒙古蒙牛乳業包頭有限責任公司 (I)(iii)   | PRC<br>中國   | RMB30,000,000<br>人民幣30,000,000元                    | 26.40%  | 73.59%   | Manufacture and sale of dairy products<br>生產及出售乳製品 |
| Mengniu Dairy (Luannan) Co., Ltd. (i)(iii) 蒙牛乳業(灤南)有限責任公司 (i)(iii)  | PRC<br>中國   | RMB56,000,000<br>人民幣56,000,000元                    | 26.06%  | 73.93%   | Manufacture and sale of dairy products<br>生產及出售乳製品 |
| Mengniu Dairy (Tangshan) Co., Ltd. (i)(iii) 蒙牛乳業(唐山)有限責任公司 (i)(iii)   | PRC<br>中國   | RMB70,000,000<br>人民幣70,000,000元                    | 26.05%  | 73.94%   | Manufacture and sale of dairy products<br>生產及出售乳製品 |
| Mengniu Dairy Taian Co., Ltd. (i)(iii)<br>蒙牛乳業泰安有限責任公司 (i)(iii)   | PRC<br>中國   | RMB60,000,000<br>人民幣60,000,000元                    | 26.03%  | 73.96%   | Manufacture and sale of dairy products<br>生產及出售乳製品 |
| Mengniu Dairy (Maanshan) Co., Ltd. (i)(ii)<br>蒙牛乳業(馬鞍山)有限公司 (i)(ii)   | PRC<br>中國   | RMB275,000,000<br>人民幣275,000,000元                  | -   | 99.98%   | Manufacture and sale of dairy products<br>生產及出售乳製品 |



# 1. CORPORATE AND GROUP INFORMATION 1. 公司及集團資料(續)

(continued)

Information about subsidiaries (continued)

有關子公司的資料(續)

| Name<br>名稱  | Place of incorporation/ registration and business 註冊成立/註冊及業務地點 | Issued/registered<br>share capital<br>已發行/<br>註冊股本 | Percentage of equity interest attributable to the Company 本公司應佔 股權百分比 |          | Principal activities<br>主要業務                          |
|---|--|--|---|----------|---|
|   |  |  | Direct  | Indirect |   |
|   |  |  | 直接  | 間接       |   |
| Inner Mongolia Mengniu Hi-tech Dairy<br>Co., Ltd. (i)(ii)<br>內蒙古蒙牛高科乳業有限公司 (i)(ii)              | PRC<br>中國  | RMB150,000,000<br>人民幣150,000,000元                  |   | 99.98%   | Manufacture and sale of<br>dairy products<br>生產及出售乳製品 |
| Mengniu Saibei Dairy Co., Ltd. (I)(iii)<br>蒙牛塞北乳業有限公司 (I)(iii)                                  | PRC<br>中國  | US\$8,994,700<br>8,994,700美元                       | 26%   | 73.99%   | Manufacture and sale of dairy products<br>生產及出售乳製品    |
| Mengniu Dairy (Qiqihaer) Co., Ltd. (i)(iii)<br>蒙牛乳業(齊齊哈爾)有限公司 (i)(iii)                          | PRC<br>中國  | RMB75,000,000<br>人民幣75,000,000元                    | 26%   | 73.99%   | Manufacture and sale of<br>dairy products<br>生產及出售乳製品 |
| Shijiazhuang Junlebao Dairy Co., Ltd. (ii)<br>石家莊君樂寶乳業有限公司 (ii)                                 | PRC<br>中國  | RMB52,351,700<br>人民幣52,351,700元                    | -   | 50.99%   | Manufacture and sale of<br>dairy products<br>生產及出售乳製品 |
| Yashili International Holdings Ltd. ("Yashili")<br>雅士利國際控股有限公司(「雅士利」)                           | Cayman Islands<br>開曼群島   | HK\$1,000,000,000<br>1,000,000,000港元               | -   | 51.01%   | Investment holding<br>投資控股                            |
| Yashili International Group Limited 雅士利國際集團有限公司   | Hong Kong<br>香港  | HK\$1<br>1港元                                       | -   | 51.01%   | Investment holding<br>投資控股                            |
| Yashili International Group Ltd.<br>("Yashili International") (iv)<br>雅士利國際集團有限公司(「雅士利國際」) (iv) | PRC<br>中國  | RMB1,126,105,300<br>人民幣1,126,105,300元              | -   | 51.01%   | Production and sale of<br>dairy products<br>生產及出售乳製品  |
| Yashili New Zealand Dairy Co., Ltd.<br>新西蘭雅士利乳業國際控股有限公司   | New Zealand<br>新西蘭   | NZD287,032,059<br>287,032,059新西蘭元                  | -   | 51.01%   | Production and sale of<br>dairy products<br>生產及出售乳製品  |
| Yashili International Baby Nourishment<br>Co., Ltd. (i)<br>(雅士利國際嬰幼兒營養品有限公司 (i)                 | PRC<br>中國  | RMB531,815,600<br>人民幣531,815,600元                  | -   | 51.01%   | Production and sale of dairy products<br>生產及出售乳製品     |
| Plant Base (China) Limited (iv)<br>植樸磨坊(中國)有限公司 (iv)  | PRC<br>中國  | RMB600,000,000<br>人民幣600,000,000元                  | -   | 51%      | Investment holding<br>投資控股                            |



#### 1. 公司及集團資料(續) 1. CORPORATE AND GROUP INFORMATION

(continued)

Information about subsidiaries (continued)

有關子公司的資料(續)

| Nar<br>名稱 |   | Place of incorporation/ Percentage of equivalent registration and business share capital to the Company 注冊成立/ 已發行/ 本公司應佔 註冊及業務地點 註冊股本 股權百分比 |                                     | ributable<br>mpany<br>應佔   | Principal activities<br>主要業務     |          |  |
|-----------|---|---|-------------------------------------|----------------------------|----------------------------------|----------|--|
|           |   |   |                                     |                            | Direct                           | Indirect |  |
|           |   |   |                                     |                            | 直接                               | 間接       |  |
|           | en Foods (Zhengzhou) Co., Ltd. (i)(ii)<br>磨坊食品(鄭州)有限公司 (i)(ii)  | PRC<br>中國   | RMB550,000,0<br>人民幣550,000,000      |                            | -                                | 51%      | Manufacture, distribution<br>and sale of plant-based<br>beverages<br>生產、分銷及銷售植物性<br>飲料 |
| ("        | nex Baby Food Co., Ltd.<br>Dumex China") (ii)<br>i滋嬰幼兒食品有限公司(「多美滋中國」) (ii)                            | PRC<br>中國   | RMB2,226,000,00<br>人民幣2,226,000,000 |                            | -                                | 51.01%   | Production and sale of dairy products<br>生產及出售乳製品                                      |
| (i)       | i) Not audited by Ernst & Young, Hong Kong or another member firm of the Ernst & Young global network |   |                                     | (i)                        | 未經香港安永會計師事務所或安永全球網<br>絡其他成員公司審計。 |          |  |
| (ii)      | The subsidiaries are registered as companies with limited liability under PRC law.                    |   | (ii)                                | 該等子公司均根據中國法律註冊為有限責<br>任公司。 |                                  |          |  |
| (iii)     | The subsidiaries are registered as Sino-foreign equity joint ventures under PRC law.                  |   |                                     | (iii)                      | 該等子公司均根據中國法律註冊為中外合<br>資公司。       |          |  |
| (iv)      | The subsidiaries are wholly-forestablished in the PRC.  | oreign-owned en   | terprises                           | (iv)                       | 該等子2<br>業。                       | 公司均為於    | 中國註冊的全資外資企   |

During the year, Yashili, a 51.01% indirectly owned subsidiary of the Company, acquired a 100% equity interest in Dumex China from Danone Asia Pacific Holdings Pte. Ltd. ("Danone"). Further details of the acquisition are included in note 44 to the financial statements.

The above table lists the subsidiaries of the Company which, in the opinion of the directors, principally affected the results for the year or formed a substantial portion of the net assets of the Group. To give details of other subsidiaries would, in the opinion of the directors, result in particulars of excessive length.

年內,本公司間接擁有51.01%權益的子公 司雅士利向Danone Asia Pacific Holdings Pte. Ltd.(「Danone」) 收購多美滋中國全部股

權。收購進一步詳情載於財務報表附註44。

董事認為上表載列的本公司子公司主要對本 集團本年度業績構成影響,或構成本集團資 產淨值的重大部分。董事認為提供其他子公 司詳情會導致詳情過於冗長。



#### 2.1 BASIS OF PREPARATION

These financial statements have been prepared in accordance with International Financial Reporting Standards ("IFRSs") issued by the International Accounting Standards Board ("IASB") and the disclosure requirements of the Hong Kong Companies Ordinance. They have been prepared on a historical cost basis except for share options, certain financial assets and derivative financial instruments which have been measured at fair value. Certain biological assets and agricultural produce upon harvest are measured at fair value less costs to sell. Disposal groups classified as held for sale are stated at the lower of their carrying amounts and fair values less costs to sell as further explained in note 2.4. These financial statements are presented in Renminbi ("RMB") and all values are rounded to the nearest thousand except when otherwise indicated.

#### **Basis of consolidation**

The consolidated financial statements comprise the financial statements of the Company and its subsidiaries (collectively referred to as the "Group") for the year ended 31 December 2016. A subsidiary is an entity (including a structured entity), directly or indirectly, controlled by the Company. Control is achieved when the Group is exposed, or has rights, to variable returns from its involvement with the investee and has the ability to affect those returns through its power over the investee (i.e., existing rights that give the Group the current ability to direct the relevant activities of the investee).

When the Company has, directly or indirectly, less than a majority of the voting or similar rights of an investee, the Group considers all relevant facts and circumstances in assessing whether it has power over an investee, including:

- the contractual arrangement with the other vote holders (a) of the investee:
- rights arising from other contractual arrangements; and (b)
- the Group's voting rights and potential voting rights. (C)

#### 2.1 編製基準

此等財務報表按照國際會計準則委員會(「國 際會計準則委員會」)頒佈的國際財務報告準 則(「國際財務報告準則」)及香港公司條例披 露規定編製。財務報表以歷史成本法編製, 惟購股權、若干金融資產及衍生金融工具以 公允值計量。若干生物資產及農產品收成以 公允值減銷售成本計量。分類為持有待售的 處置組乃按其賬面值及公允值減銷售成本後 的餘額孰低列賬,詳情載於附註2.4。財務 報表以人民幣(「人民幣」)呈列,除另有指明 外,所有數值均調整至最接近的千位。

#### 綜合基準

綜合財務報表包括本公司及其子公司(統稱 「本集團」)截至二零一六年十二月三十一日 止年度的財務報表。子公司為本公司直接或 間接控制的實體(包括結構性實體)。當本集 團通過參與被投資方的相關活動而承擔可變 回報的風險或享有可變回報,並且有能力運 用對被投資方的權力(即使本集團目前有能 力主導被投資方的相關活動的現時權利)影 響該等回報時,即取得控制權。

當本公司直接或間接擁有少於被投資方大多 數的表決或類似權利,在評估其是否擁有對 被投資方的權力時,本集團會考慮所有相關 事實及情況,包括:

- 與被投資方其他表決權持有人的合約 安排;
- (b) 其他合約安排產生的權利;及
- (c) 本集團的表決權及潛在表決權。



#### 2.1 BASIS OF PREPARATION (continued)

#### Basis of consolidation (continued)

The financial statements of the subsidiaries are prepared for the same reporting period as the Company, using consistent accounting policies. The results of subsidiaries are consolidated from the date on which the Group obtains control, and continue to be consolidated until the day that such control ceases.

Profit or loss and each component of other comprehensive income are attributed to the owners of the Company and to the non-controlling interests, even if this results in the noncontrolling interests having a deficit balance. All intra-group assets and liabilities, equity, income, expenses and cash flows relating to transactions between members of the Group are eliminated in full on consolidation.

The Group reassesses whether or not it controls an investee if facts and circumstances indicate that there are changes to one or more of the three elements of control described above. A change in the ownership interest of a subsidiary, without a loss of control, is accounted for as an equity transaction.

If the Group loses control over a subsidiary, it derecognises (i) the assets (including goodwill) and liabilities of the subsidiary, (ii) the carrying amount of any non-controlling interest and (iii) the cumulative translation differences recorded in equity; and recognises (i) the fair value of the consideration received, (ii) the fair value of any investment retained and (iii) any resulting surplus or deficit in profit or loss. The Group's share of components previously recognised in other comprehensive income is reclassified to profit or loss or retained profits, as appropriate, on the same basis as would be required if the Group had directly disposed of the related assets or liabilities.

#### 2.1 編製基準(續)

#### 綜合基準(續)

子公司的財務報表按與本公司相同的報告 期,並採用一致的會計政策編製。子公司的 業績由本集團取得控制權當日起直至該等控 制權終止當日為止綜合列賬。

損益及其他全面收益各部分乃歸屬於本公司 擁有人及非控股股東權益,即使此令致非控 股股東權益有虧損結餘。本集團內公司間的 所有資產及負債、權益、收入、開支及本集 團成員公司間交易的相關現金流量於綜合時 悉數對銷。

倘有事實及情況顯示上述三項控制權要素有 一項或多於一項出現變動,本集團會重新評 估其是否對被投資方擁有控制權。子公司的 所有權變動(並無失去控制權)按權益交易入 賬。

倘本集團失去對子公司的控制權,則其終止 確認(i)該子公司的資產(包括商譽)及負債、 (ii)任何非控股股東權益的賬面值及(iii)於權益 內記錄的累計換算差額;及確認(i)所收代價 的公允值、(ii)所保留任何投資的公允值及(iii) 損益中任何因此產生的盈餘或虧損。先前於 其他全面收益內確認的本集團應佔部分重新 歸類為損益或保留利潤(如適用),所按基準 與本集團已直接出售相關的資產或負債所規 定者相同。





#### 2.2 CHANGES IN ACCOUNTING POLICIES AND DISCLOSURES

The Group has adopted the following new and revised IFRSs for the first time for the current year's financial statements.

Amendments to IFRS 10, IFRS 12 and IAS 28

Investment Entities: Applying the Consolidation Exception

Amendments to IFRS 11 IFRS 14

Accounting for Acquisitions of Interests in Joint Operations Regulatory Deferral Accounts

Amendments to IAS 1

Disclosure Initiative

Amendments to IAS 16 and IAS 38 Clarification of Acceptable Methods of Depreciation and Amortisation

Amendments to IAS 16 and IAS 41 Agriculture: Bearer Plants

Amendments to IAS 27 Annual Improvements 2012-2014 Cycle

Equity Method in Separate Financial Statements Amendments to a number of **IFRSs** 

# 2.2 會計政策變動及披露

本集團已於本年度的財務報表首次採納以下 新頒佈及經修訂國際財務報告準則。

國際財務報告準則 第10號、國際財務 報告準則第12號及 國際會計準則第28號

的修訂

國際財務報告準則 第11號的修訂 國際財務報告準則

第14號

國際會計準則 第1號的修訂

國際會計準則第16號 及國際會計準則 第38號的修訂

國際會計準則第16號 及國際會計準則 第41號的修訂

國際會計準則第27號 的修訂 二零一二年至 二零一四年

週期年度改進

投資實體: 應用綜合豁免

收購合營業務 權益的會計處理 監管遞延賬戶

披露動議

釐清折舊與攤銷 的可接受方法

農業: 生產性植物

獨立財務報表中 的權益法 修訂多項國際 財務報告準則



# 2.2 CHANGES IN ACCOUNTING POLICIES AND DISCLOSURES (continued)

Except for the amendments to IFRS 10, IFRS 12 and IAS 28, amendments to IFRS 11, IFRS 14, amendments to IAS 16 and IAS 41, amendments to IAS 27, and certain amendments included in the *Annual Improvements 2012-2014 Cycle*, which are not relevant to the preparation of the Group's financial statements, the nature and the impact of the amendments are described below:

- (a) Amendments to IAS 1 include narrow-focus improvements in respect of the presentation and disclosure in financial statements. The amendments clarify:
  - (i) the materiality requirements in IAS 1;
  - (ii) that specific line items in the statement of profit or loss and the statement of financial position may be disaggregated;
  - (iii) that entities have flexibility as to the order in which they present the notes to financial statements; and
  - (iv) that the share of other comprehensive income of associates and joint ventures accounted for using the equity method must be presented in aggregate as a single line item, and classified between those items that will or will not be subsequently reclassified to profit or loss.

Furthermore, the amendments clarify the requirements that apply when additional subtotals are presented in the statement of financial position and the statement of profit or loss. The amendments have had no significant impact on the Group's financial statements.

#### 2.2 會計政策變動及披露(續)

除與編製本集團財務報表無關的國際財務報告準則第10號、國際財務報告準則第12號及國際會計準則第28號的修訂、國際財務報告準則第14號、國際會計準則第16號及國際會計準則第41號的修訂、國際會計準則第27號的修訂及二零一二年至二零一四年週期年度改進中若干修訂外,修訂性質及影響闡述如下:

- (a) 國際會計準則第1號的修訂載有針對財務報表呈列及披露的改善。修訂釐清:
  - (i) 國際會計準則第1號的重大性要求;
  - (ii) 可分列損益表及財務狀況表中的 特定項目;
  - (iii) 實體可靈活決定呈列財務報表附 註的順序;及
  - (iv) 使用權益法列賬的分佔聯營公司 及合營公司的其他全面收益必須 匯總單獨列賬,並按其後期間能 或不能重新分類至損益分類。

此外,修訂釐清於財務狀況表及損益 表呈列額外小計時所適用的要求。修 訂對本集團的財務報表並無任何重大 影響。



#### 2.2 CHANGES IN ACCOUNTING POLICIES AND DISCLOSURES (continued)

- Amendments to IAS 16 and IAS 38 clarify the principle in IAS 16 and IAS 38 that revenue reflects a pattern of economic benefits that are generated from operating a business (of which the asset is part) rather than the economic benefits that are consumed through the use of the asset. As a result, a revenue-based method cannot be used to depreciate property, plant and equipment and may only be used in very limited circumstances to amortise intangible assets. The amendments are applied prospectively. The amendments have had no impact on the financial position or performance of the Group as the Group has not used a revenue-based method for the calculation of depreciation of its non-current assets.
- Annual Improvements to IFRSs 2012-2014 Cycle issued in September 2014 sets out amendments to a number of IFRSs. Details of the amendments are as follows:
  - IFRS 5 Non-current Assets Held for Sale and Discontinued Operations: Clarifies that changes to a plan of sale or a plan of distribution to owners should not be considered to be a new plan of disposal, rather it is a continuation of the original plan. Accordingly, there is no change in the application of the requirements in IFRS 5. The amendments also clarify that changing the disposal method does not change the date of classification of the non-current assets or disposal group held for sale. The amendments are applied prospectively. The amendments have had no impact on the Group as the Group did not have any change in the plan of sale or disposal method in respect of the disposal group held for sale during the year.

#### 2.2 會計政策變動及披露(續)

- 國際會計準則第16號及國際會計準則 (b) 第38號的修訂釐清國際會計準則第16 號及國際會計準則第38號的原則,即 收入反映自經營業務(資產為其一部 分)產生的經濟利益的模式,而非通過 使用資產消耗的經濟利益的模式。因 此,收入法不得用於折舊物業、廠房 及設備,並且僅於非常有限的情況下 可用於攤銷無形資產。該等修訂獲提 前應用。由於本集團並未使用收入法 計算其非流動資產的折舊,故修訂對 本集團財務狀況或表現並無影響。
- 二零一二年至二零一四年週期年度改 進於二零一四年九月發佈,修訂多項 國際財務報告準則。修訂詳情如下:
  - 國際財務報告準則第5號持有待 售的非流動資產及已終止經營業 務: 釐清向擁有人進行出售或作 出分派的計劃的變動不應被視為 一項新的出售計劃,而應被視為 原計劃的延續。因此,應用國際 財務報告準則第5號的規定並無 變動。該等修訂亦釐清變更處置 方式不會改變持有待售的非流動 資產或處置組的分類日期。該 等修訂獲提前應用。由於本集團 於本年度的持有待售的處置組的 出售計劃或處置方式並無任何變 動,故該等修訂對本集團並無影 響。



#### 2.3 ISSUED BUT NOT YET EFFECTIVE INTERNATIONAL FINANCIAL REPORTING **STANDARDS**

The Group has not applied the following new and revised IFRSs, that have been issued but are not vet effective, in these financial statements.

Amendments to IFRS 2

Classification and Measurement of Share-based Payment

Transactions<sup>2</sup>

Amendments to IFRS 4

Applying IFRS 9 Financial Instruments with IFRS 4 Insurance Contracts<sup>2</sup>

IFRS 9

Financial Instruments<sup>2</sup>

Amendments to IFRS 10 and IAS28 Sale or Contribution of Assets between an Investor and its Associate or Joint Venture4

IFRS 15

Revenue from Contracts with

Customers<sup>2</sup>

Amendments to IFRS 15 IFRS 16

Clarifications to IFRS 15 Revenue from Contracts with Customers<sup>2</sup>

Leases<sup>3</sup>

Amendments to

IAS 7

Amendments to **IAS 12** 

IFRIC 22

Disclosure Initiative<sup>1</sup>

Assets for Unrealised Losses<sup>1</sup> Foreign Currency Transactions and Advance Consideration<sup>2</sup>

Amendments to IAS 40

Transfer of Investment Property<sup>2</sup>

Recognition of Deferred Tax

Annual Improvements 2014-2016 Cycle

Amendments to IFRS 12 Disclosure of Interests in Other Fntities<sup>1</sup>

Amendments to IFRS 1 First-time Adoption of International Financial Reporting

Standards<sup>2</sup> Amendments to IAS 28 Investments in Associates and Joint Ventures<sup>2</sup>

- Effective for annual periods beginning on or after 1 January 2017
- Effective for annual periods beginning on or after 1 January
- Effective for annual periods beginning on or after 1 January
- No mandatory effective date yet determined but available for adoption

## 2.3 已頒佈但尚未生效的國際財務報 告準則

本集團並未於該等財務報表中採納以下已頒 佈但尚未生效的新訂及經修訂國際財務報告 準則。

國際財務報告準則 第2號的修訂

以股份為基礎的支付交易的 分類與計量?

國際財務報告準則 第4號的修訂

險合約一併應用的國際財

國際財務報告準則

第9號 國際財務報告準則

第10號及國際 會計準則第28號 的修訂

國際財務報告準則 第15號

國際財務報告準則 第15號的修訂

國際財務報告準則 第16號

國際會計準則 第7號的修訂

國際會計準則 第12號的修訂

國際財務報告詮釋 委員會詮釋第22號

國際會計準則 第40號的修訂

二零一四年至 二零一六年週期 年度改進

與國際財務報告準則第4號保

務報告準則第9號金融工具2

投資者與其聯營公司或合營

企業之間的資產出售或注

客戶合約收益

金融工具2

釐清國際財務報告準則第15 號來自客戶合約的收益。

租賃3

披露計劃1

就未變現虧損確認遞延稅項

資產1

外幣交易及墊付代價

轉讓投資物業

國際財務報告準則第12號 於其他實體的權益披露的 修訂1

國際財務報告準則第1號 首次採用國際財務報告準 *則*的修訂<sup>2</sup>

國際會計準則第28號 投資聯營公司及合營企業 的修訂<sup>2</sup>

- 於二零一七年一月一日或之後開始的年度 期間生效
- 於二零一八年一月一日或之後開始的年度 期間生效
- 於二零一九年一月一日或之後開始的年度 期間生效
- 尚未確定強制生效日期但可供採納



#### 2.3 ISSUED BUT NOT YET EFFECTIVE INTERNATIONAL FINANCIAL REPORTING STANDARDS (continued)

Further information about those IFRSs that are expected to be applicable to the Group is as follows:

The IASB issued amendments to IFRS 2 in June 2016 that address three main areas: the effects of vesting conditions on the measurement of a cash-settled sharebased payment transaction; the classification of a sharebased payment transaction with net settlement features for withholding a certain amount in order to meet the employee's tax obligation associated with the share-based payment; and the accounting where a modification to the terms and conditions of a share-based payment transaction changes its classification from cash-settled to equity-settled. The amendments clarify that the approach used to account for vesting conditions when measuring equity-settled sharebased payments also applies to cash-settled share-based payments. The amendments introduce an exception so that a share-based payment transaction with net share settlement features for withholding a certain amount in order to meet the employee's tax obligation is classified in its entirety as an equity-settled share-based payment transaction when certain conditions are met. Furthermore, the amendments clarify that if the terms and conditions of a cash-settled sharebased payment transaction are modified, with the result that it becomes an equity-settled share-based payment transaction, the transaction is accounted for as an equity-settled transaction from the date of the modification. The Group expects to adopt the amendments from 1 January 2018. The amendments are not expected to have any significant impact on the Group's financial statements.

In September 2014, the IASB issued the final version of IFRS 9 (the "IFRS 9 (2014)"), bringing together all phases of the financial instruments project to replace IAS 39 and all previous versions of IFRS 9. The standard introduces new requirements for classification and measurement, impairment and hedge accounting. The Group has early adopted IFRS 9 (2009) and IFRS 9 (2013) on 1 January 2014 and 1 July 2014, respectively, while the Group expects to adopt the full text of IFRS 9 (2014) from 1 January 2018.

#### 2.3 已頒佈但尚未生效的國際財務報 告準則(續)

本集團預期應用的國際財務報告準則進一步 資料如下:

國際會計準則理事會於二零一六年六月頒 佈的國際會計準則第2號的修訂闡述三大範 疇:歸屬條件對計量以現金結算以股份為基 礎付款交易的影響;為僱員履行與以股份為 基礎付款的税務責任而預扣若干金額的以股 份為基礎付款交易(附有淨額結算特質)的 分類;以及對以股份為基礎付款交易的條款 及條件作令其分類由現金結算變為權益結算 的修訂時的會計處理方法。修訂釐清計量以 權益結算以股份為基礎付款時歸屬條件的入 賬方法亦適用於以現金結算以股份為基礎付 款。修訂引入一個例外情況,倘符合若干條 件,為僱員履行與以股份為基礎付款的税務 責任而預扣若干金額的以股份為基礎付款交 易(附有淨額結算特質),將整項分類為以股 本結算以股份為基礎付款交易。此外,該等 修訂明確説明,倘以現金結算以股份為基礎 付款交易的條款及條件有所修訂,令其成為 以權益結算以股份為基礎付款交易,該交易 自修訂日期起作為以權益結算的交易入賬。 本集團預期自二零一八年一月一日起採納該 等修訂。該等修訂預期不會對本集團財務報 表產生任何重大影響。

二零一四年九月,國際會計準則委員會頒佈 國際財務報告準則第9號的最終版本(「國際 財務報告準則第9號(二零一四年)」),將金 融工具項目的所有階段結集以取代國際會計 準則第39號及國際財務報告準則第9號的全 部先前版本。該準則引入分類及計量、減值 及對沖會計處理的新規定。早前,本集團分 別於二零一四年一月一日及二零一四年七月 一日採納國際財務報告準則第9號(二零零九 年)及國際財務報告準則9號(二零一三年), 而本集團預期自二零一八年一月一日起採納 國際財務報告準則第9號(二零一四年)全文。



#### 2.3 ISSUED BUT NOT YET EFFECTIVE INTERNATIONAL FINANCIAL REPORTING STANDARDS (continued)

Amendments to IFRS 10 and IAS 28 address an inconsistency between the requirements in IFRS 10 and in IAS 28 in dealing with the sale or contribution of assets between an investor and its associate or joint venture. The amendments require a full recognition of a gain or loss when the sale or contribution of assets between an investor and its associate or joint venture constitutes a business. For a transaction involving assets that do not constitute a business, a gain or loss resulting from the transaction is recognised in the investor's profit or loss only to the extent of the unrelated investor's interest in that associate or joint venture. The amendments are to be applied prospectively. The previous mandatory effective date of amendments to IFRS 10 and IAS 28 was removed by the IASB in December 2015 and a new mandatory effective date will be determined after the completion of a broader review of accounting for associates and joint ventures. However, the amendments are available for application now.

IFRS 15 establishes a new five-step model to account for revenue arising from contracts with customers. Under IFRS 15, revenue is recognised at an amount that reflects the consideration to which an entity expects to be entitled in exchange for transferring goods or services to a customer. The principles in IFRS 15 provide a more structured approach for measuring and recognising revenue. The standard also introduces extensive qualitative and quantitative disclosure requirements, including disaggregation of total revenue, information about performance obligations, changes in contract asset and liability account balances between periods and key judgements and estimates. The standard will supersede all current revenue recognition requirements under IFRSs. In April 2016, the IASB issued amendments to IFRS 15 to address the implementation issues on identifying performance obligations, application guidance on principal versus agent and licences of intellectual property, and transition. The amendments are also intended to help ensure a more consistent application when entities adopt IFRS 15 and decrease the cost and complexity of applying the standard. The Group expects to adopt IFRS 15 on 1 January 2018 and is currently assessing the impact of IFRS 15 upon adoption.

#### 2.3 已頒佈但尚未生效的國際財務報 告準則(續)

國際財務報告準則第10號及國際會計準則第 28號的修訂闡述國際財務報告準則第10號及 國際會計準則第28號之間有關投資者與其聯 營公司或合營企業之間的資產出售或注資兩 者規定不一致。修訂規定,倘投資者與其聯 營公司或合營企業之間的資產出售或注資構 成一項業務時,則須確認全數收益或虧損。 倘交易涉及不構成一項業務的資產時,由該 交易產生的收益或虧損於該投資者的損益內 確認,惟僅以不相關投資者於該聯營公司或 合營企業的權益為限。該等修訂獲提前應 用。國際會計準則理事會於二零一五年十二 月撤銷國際財務報告準則第10號及國際會計 準則第28號早前的強制生效日期,新強制生 效日期將於完成對聯營公司及合營企業的更 多會計審閱後釐定。然而,修訂現時可供採 納。

國際財務報告準則第15號建立了全新五步模 型以對客戶合約收益進行入賬。根據國際財 務報告準則第15號,收益確認的金額反映實 體預期向客戶轉讓貨品或服務而有權換取的 代價。國際財務報告準則第15號提供更有系 統地計量及確認收入的方法。準則亦引入大 量定性及定量披露規定,包括劃分總收入、 有關履行責任的資料、各期間之間的合約資 產及負債賬目結餘變動,以及主要判斷及估 計。該準則將取代國際財務報告準則項下所 有現有收入確認規定。二零一六年四月,國 際會計準則理事會頒佈國際財務報告準則第 15號的修訂,以引入識別表現責任、委託人 與代理的應用指引、知識產權許可及過渡安 排的實施問題。修訂亦旨在協助確保於實體 採納國際財務報告準則第15號時應用一致, 並降低應用準則的成本及複雜程度。本集團 預期於二零一八年一月一日採納國際財務報 告準則第15號,目前正評估採納國際財務報 告準則第15號後的影響。





#### 2.3 ISSUED BUT NOT YET EFFECTIVE INTERNATIONAL FINANCIAL REPORTING STANDARDS (continued)

IFRS 16 replaces IAS 17 Leases, IFRIC-Int 4 Determining whether an Arrangement contains a Lease, SIC-15 Operating Leases - Incentives and SIC-27 Evaluating the Substance of Transactions Involving the Legal Form of a Lease. The standard sets out the principles for the recognition, measurement, presentation and disclosure of leases and requires lessees to recognise assets and liabilities for most leases. The standard includes two recognition exemptions for lessees - leases of low-value assets and short-term leases. At the commencement date of a lease, a lessee will recognise a liability to make lease payments (i.e., the lease liability) and an asset representing the right to use the underlying asset during the lease term (i.e., the right-of-use asset). The right-of-use asset is subsequently measured at cost less accumulated depreciation and any impairment losses unless the right-ofuse asset meets the definition of investment property in IAS 40. The lease liability is subsequently increased to reflect the interest on the lease liability and reduced for the lease payments. Lessees will be required to separately recognise the interest expense on the lease liability and the depreciation expense on the right-of-use asset. Lessees will also be required to remeasure the lease liability upon the occurrence of certain events, such as change in the lease term and change in future lease payments resulting from a change in an index or rate used to determine those payments. Lessees will generally recognise the amount of the remeasurement of the lease liability as an adjustment to the right-of-use asset. Lessor accounting under IFRS 16 is substantially unchanged from the accounting under IAS 17. Lessors will continue to classify all leases using the same classification principle as in IAS 17 and distinguish between operating leases and finance leases. The Group expects to adopt IFRS 16 on 1 January 2019 and is currently assessing the impact of IFRS 16 upon adoption.

Amendments to IAS 7 require an entity to provide disclosures that enable users of financial statements to evaluate changes in liabilities arising from financing activities, including both changes arising from cash flows and non-cash changes. The amendments will result in additional disclosure to be provided in the financial statements. The Group expects to adopt the amendments from 1 January 2017.

#### 2.3 已頒佈但尚未生效的國際財務報 告準則(續)

國際財務報告準則第16號取代國際會計準則 第17號租賃、國際財務報告詮釋委員會詮釋 第4號釐定安排是否包括租賃、常設詮釋委 員會詮釋第15號經營租賃-優惠及常設詮釋 委員會詮釋第27號評估牽涉租賃的法律形式 的交易的內容。該準則載列有關租賃確認、 計量、呈列及披露的原則,並要求承租人須 確認絕大部分租賃資產及負債。準則包括承 租人免於確認的兩項事項:租賃低價值資產 及短期租賃。於租賃開始日期,承租人將確 認負債以作出租賃付款(即租賃負債),而資 產指於租期使用相關資產的權利(即使用權 資產)。使用權資產其後按成本減累計折舊 及任何減值虧損計量,除非使用權資產符合 於國際會計準則第40號中投資物業的定義。 租賃負債將於其後增加以反映有關租賃負債 利息並因支付租賃付款而減少。承租人將須 單獨確認有關租賃負債的利息開支及有關使 用權資產的折舊費。承租人亦將須於發生若 干事件(即租期變動、用於釐定未來租賃付 款的指數或利率變動導致的該等付款變動) 時重新計量租賃負債。承租人將一般確認重 新計量租賃負債金額,作為對使用權資產的 調整。國際財務報告準則第16號項下的出租 人會計與國際會計準則第17號項下的會計相 比並無大幅改變。出租人將繼續使用國際會 計準則第17號中的相同劃分原則劃分所有租 賃及區分經營租賃及融資租賃。本集團預期 於二零一九年一月一日採納國際財務報告準 則第16號,目前正評估採納國際財務報告準 則第16號後的影響。

國際會計準則第7號的修訂要求實體披露以 便財務報表的使用者評估融資活動所產生的 負債變動,包括現金流量產生的變動及非現 金變動。修訂將導致須於財務報表內額外披 露。本集團預期自二零一七年一月一日起採 納該等修訂。



#### 2.3 ISSUED BUT NOT YET EFFECTIVE INTERNATIONAL FINANCIAL REPORTING STANDARDS (continued)

Amendments to IAS 12 were issued with the purpose of addressing the recognition of deferred tax assets for unrealised losses related to debt instruments measured at fair value, although they also have a broader application for other situations. The amendments clarify that an entity, when assessing whether taxable profits will be available against which it can utilise a deductible temporary difference, needs to consider whether tax law restricts the sources of taxable profits against which it may make deductions on the reversal of that deductible temporary difference. Furthermore, the amendments provide guidance on how an entity should determine future taxable profits and explain the circumstances in which taxable profit may include the recovery of some assets for more than their carrying amount. The Group expects to adopt the amendments from 1 January 2017.

#### 2.4 SUMMARY OF SIGNIFICANT **ACCOUNTING POLICIES**

#### Investments in associates and joint ventures

An associate is an entity in which the Group has a long term interest of generally not less than 20% of the equity voting rights and over which it is in a position to exercise significant influence. Significant influence is the power to participate in the financial and operating policy decisions of the investee. but is not control or joint control over those policies.

A joint venture is a type of joint arrangement whereby the parties that have joint control of the arrangement have rights to the net assets of the joint venture. Joint control is the contractually agreed sharing of control of an arrangement, which exists only when decisions about the relevant activities require the unanimous consent of the parties sharing control.

The Group's investments in associates and joint ventures are stated in the consolidated statement of financial position at the Group's share of net assets under the equity method of accounting, less any impairment losses.

Adjustments are made to bring into line any dissimilar accounting policies that may exist.

#### 2.3 已頒佈但尚未生效的國際財務報 告準則(續)

頒佈國際會計準則第12號的修訂旨在處理 就有關按公允值計量的債務工具的未變現虧 損確認遞延税項資產,而修訂亦適合於其他 方面廣泛應用。修訂釐清,評估應課稅溢利 是否將可供其利用可扣減暫時性差異時,實 體需要考慮稅法是否就撥回可扣減暫時性差 異限制實體可作出扣減的應課税溢利來源。 此外,修訂就實體應如何釐定未來應課稅溢 利提供指引,並解釋應課税溢利可包括以高 於資產的賬面值收回部分資產的情況。本集 **国預期自二零一七年一月一日起採納該等修** 計。

### 2.4 重大會計政策概要

#### 投資聯營公司及合營企業

聯營公司指本集團持有其一般不少於20% 投票權的長期權益而對其有重要影響力的公 司。重大影響力為可參與被投資對象的財政 及營運政策決定而非對該等政策施加控制或 共同控制。

合營企業屬共同安排,據此,擁有該安排共 同控制權的訂約方有權享有合營企業的資產 淨值。共同控制權指按照合約協定對一項安 排所共有的控制權,僅在相關活動必須獲得 共同享有控制權的各方一致同意方能決定時 存在。

本集團於聯營公司及合營企業的投資乃採用 權益會計法按本集團所佔資產淨值減任何減 值損失於綜合財務狀況表列賬。

任何可能存在的相異會計政策已相應作出調 整,以使之貫徹一致。



#### 2.4 SUMMARY OF SIGNIFICANT ACCOUNTING POLICIES (continued)

#### Investments in associates and joint ventures (continued)

The Group's share of the post-acquisition results and other comprehensive income of associates and joint ventures is included in profit or loss and other comprehensive income, respectively. In addition, when there has been a change recognised directly in the equity of the associate or joint venture, the Group recognises its share of any changes, when applicable, in the consolidated statement of changes in equity. Unrealised gains and losses resulting from transactions between the Group and its associates or joint ventures are eliminated to the extent of the Group's investments in the associates or joint ventures, except where unrealised losses provide evidence of an impairment of the assets transferred. Goodwill arising from the acquisition of associates or joint ventures is included as part of the Group's investments in associates or joint ventures.

If an investment in an associate becomes an investment in a joint venture or vice versa, the retained interest is not remeasured. Instead, the investment continues to be accounted for under the equity method. In all other cases, upon loss of significant influence over the associate or joint control over the joint venture, the Group measures and recognises any retained investment at its fair value. Any difference between the carrying amount of the associate or joint venture upon loss of significant influence or joint control and the fair value of the retained investment and proceeds from disposal is recognised in profit or loss.

When an investment in an associate or a joint venture is classified as held for sale, it is accounted for in accordance with IFRS 5 Non-current Assets Held for Sale and Discontinued Operation.

#### **Business combinations and goodwill**

Business combinations are accounted for using the acquisition method. The consideration transferred is measured at the acquisition date fair value which is the sum of the acquisition date fair values of assets transferred by the Group, liabilities assumed by the Group to the former owners of the acquiree and the equity interests issued by the Group in exchange for control of the acquiree. For each business combination, the Group elects whether to measure the non-controlling interests in the acquiree that are present ownership interests and entitle their holders to a proportional share of net assets in the event of liquidation at fair value or at the proportionate share of the acquiree's identifiable net assets. All other components of non-controlling interests are measured at fair value. Acquisition-related costs are expensed as incurred.

## 2.4 重大會計政策概要(續)

#### 投資聯營公司及合營企業(續)

本集團所佔聯營公司及合營企業的收購後業 績及其他全面收益分別計入損益及其他全面 收益。此外,若於聯營公司或合營企業的權 益中直接確認變動,本集團會(如適用)於綜 合權益變動表內確認其任何應佔變動。本集 團與其聯營公司或合營企業之間交易所產生 的未變現收益及虧損,均以本集團於聯營公 司或合營企業的投資為限予以抵銷,除非未 變現虧損提供所轉讓資產的減值憑證。收購 聯營公司或合營企業產生的商譽乃作為本集 團於聯營公司或合營企業的投資的一部分入

倘於聯營公司的投資成為於合營企業的投 資,則保留權益不會重新計量,反之亦然。 反而該投資繼續使用權益法入賬。在所有其 他情況,失去聯營公司的重大影響或失去合 營公司的共同控制權後,本集團會按其公允 值計量及確認任何保留投資。失去重大影響 或共同控制權後,聯營公司或合營企業賬面 值與保留投資公允值及出售所得款項之間的 差異於損益確認。

倘對一間聯營公司或合營企業的投資分類為 持有待售,則其乃根據國際財務報告準則第 5號持有待售的非流動資產及已終止經營業 務入賬。

#### 業務合併及商譽

業務合併採用收購法入賬。所轉讓的代價按 收購日期期的公允值計量,乃本集團所轉讓 資產、本集團對被收購方前擁有人所承擔的 負債及本集團所發行以換取被收購方控制權 的股權於收購日期期公允值的總和。於各業 務合併中,本集團選擇是否以公允值或被收 購方可識別資產淨值的應佔比例,計算被賦 予現時擁有人權利並將於清盤時按比例分佔 實體的淨資產的非控股股東權益。非控股股 東權益的一切其他成分乃按公允值計量。收 購相關成本於產生時支銷。



### 2.4 SUMMARY OF SIGNIFICANT **ACCOUNTING POLICIES** (continued)

#### Business combinations and goodwill (continued)

When the Group acquires a business, it assesses the financial assets and liabilities assumed for appropriate classification and designation in accordance with the contractual terms, economic circumstances and pertinent conditions as at the acquisition date. This includes the separation of embedded derivatives in host contracts of the acquiree.

If the business combination is achieved in stages, the previously held equity interest is remeasured at its acquisition date fair value and any resulting gain or loss is recognised in consolidated statement of profit or loss.

Any contingent consideration to be transferred by the acquirer is recognised at fair value at the acquisition date. Contingent consideration classified as an asset or liability is measured at fair value with changes in fair value recognised in consolidated statement of profit or loss. Contingent consideration that is classified as equity is not remeasured and subsequent settlement is accounted for within equity.

Goodwill is initially measured at cost, being the excess of the aggregate of the consideration transferred, the amount recognised for non-controlling interests and any fair value of the Group's previously held equity interests in the acquiree over the identifiable net assets acquired and liabilities assumed. If the sum of this consideration and other items is lower than the fair value of the net assets acquired, the difference is, after reassessment, recognised in consolidated statement of profit or loss as a gain on bargain purchase.

After initial recognition, goodwill is measured at cost less any accumulated impairment losses. Goodwill is tested for impairment annually or more frequently if events or changes in circumstances indicate that the carrying value may be impaired. The Group performs its annual impairment test of goodwill as at 31 December. For the purpose of impairment testing, goodwill acquired in a business combination is, from the acquisition date, allocated to each of the Group's cashgenerating units, or groups of cash-generating units, that are expected to benefit from the synergies of the combination, irrespective of whether other assets or liabilities of the Group are assigned to those units or groups of units.

## 2.4 重大會計政策概要(續)

#### 業務合併及商譽(續)

本集團收購業務時會根據合約條款、經濟情 況及於收購日期的相關條件評估金融資產及 所承擔的負債作適當分類及指定,包括被收 購方區分主合約的嵌入式衍生工具。

倘業務合併分階段完成,以往持有的股權須 按收購日期期公允值重新計量,因此產生的 收益或虧損將於綜合損益表確認。

收購方將轉讓的任何或然代價按收購日期的 公允值確認。分類為資產或負債的或然代價 按公允值計量,而公允值變動將於綜合損益 表確認。分類為權益的或然代價不會重新計 量,其後結算將於權益內入賬。

商譽初步按成本計量,而成本指所轉讓代 價、就非控股股東權益確認的金額及本集團 以往持有被收購方的股權的任何公允值的總 和超出所購入可識別資產及所承擔負債淨額 的差額。倘此代價與其他項目的總和低於所 收購淨資產的公允值,則經重新評估後的差 額於綜合損益表確認為議價購入的收益。

最初確認後,商譽按成本值減任何累計減值 損失計算。商譽每年測試是否有所減值, 倘有事件或情況變化顯示賬面值可能出現減 值,則會更頻密進行測試。本集團於十二月 三十一日進行年度商譽減值測試。就減值測 試而言,業務合併收購的商譽自收購日期期 起分配至本集團各現金產生單位或現金產生 單位組別,預期彼等將從合併的協同效益中 受益,不論本集團其他資產或負債是否分配 至該等單位或單位組別。



#### 2.4 SUMMARY OF SIGNIFICANT ACCOUNTING POLICIES (continued)

#### **Business combinations and goodwill (continued)**

Impairment is determined by assessing the recoverable amount of the cash-generating unit (group of cash-generating units) to which the goodwill relates. Where the recoverable amount of the cash-generating unit (group of cash-generating units) is less than the carrying amount, an impairment loss is recognised. An impairment loss recognised for goodwill is not reversed in a subsequent period.

Where goodwill has been allocated to a cash-generating unit (or group of cash-generating units) and part of the operation within that unit is disposed of, the goodwill associated with the operation disposed of is included in the carrying amount of the operation when determining the gain or loss on the disposal. Goodwill disposed of in these circumstances is measured based on the relative value of the operation disposed of and the portion of the cash-generating unit retained.

#### Fair value measurement

The Group measures its share options, certain financial assets, biological assets and derivative financial instruments at fair value at the end of each reporting period. Fair value is the price that would be received to sell an asset or paid to transfer a liability in an orderly transaction between market participants at the measurement date. The fair value measurement is based on the presumption that the transaction to sell the asset or transfer the liability takes place either in the principal market for the asset or liability, or in the absence of a principal market, in the most advantageous market for the asset or liability. The principal or the most advantageous market must be accessible by the Group. The fair value of an asset or a liability is measured using the assumptions that market participants would use when pricing the asset or liability, assuming that market participants act in their economic best interest.

A fair value measurement of a non-financial asset takes into account a market participant's ability to generate economic benefits by using the asset in its highest and best use or by selling it to another market participant that would use the asset in its highest and best use.

The Group uses valuation techniques that are appropriate in the circumstances and for which sufficient data are available to measure fair value, maximising the use of relevant observable inputs and minimising the use of unobservable inputs.

## 2.4 重大會計政策概要(續)

#### 業務合併及商譽(續)

減值按與商譽有關的現金產生單位或現金產 生單位組別可收回金額評估釐定。倘現金產 生單位或現金產生單位組別的可收回金額低 於賬面值,則確認減值損失。已確認的商譽 減值損失不會在以後期間撥回。

倘商譽獲分配至現金產生單位或現金產生單 位組別,並出售該單位中一部分業務,則於 釐定出售收益或虧損時,與該已出售業務相 關的商譽計入該業務的賬面值。在此情況下 出售的商譽根據所出售業務的相關價值及所 保留現金產生單位的部分計量。

#### 公允值計量

於各報告期末,本集團按公允值計量其購股 權、若干金融資產、生物資產及衍生金融工 具。公允值為於計量日市場參與者於有秩序 交易中出售資產可收取或轉讓負債須支付的 價格。公允值計量乃基於假設出售資產或轉 移負債的交易於資產或負債的主要市場或於 未有主要市場的情況下,則於資產或負債的 最有利市場進行。主要或最有利市場須位於 本集團能到達的地方。資產或負債的公允值 乃基於市場參與者為資產或負債定價所用的 假設計量(假設市場參與者依照彼等的最佳 經濟利益行事)。

以公允值計量非金融資產,應當考慮市場參 與者將該資產用於最佳用途產生經濟利益的 能力,或者將該資產出售予能夠用於最佳用 途的其他市場參與者產生經濟利益的能力。

本集團以公允值計量相關資產或負債,應當 採用在當前情況下適用,並且有足夠可利 用資料的估值技術,以及盡量使用相關可觀 察輸入資料,盡量避免使用不可觀察輸入資 料。



#### 2.4 SUMMARY OF SIGNIFICANT ACCOUNTING POLICIES (continued)

#### Fair value measurement (continued)

All assets and liabilities for which fair value is measured or disclosed in the financial statements are categorised within the fair value hierarchy, described as follows, based on the lowest level input that is significant to the fair value measurement as a whole:

- Level 1 based on quoted prices (unadjusted) in active markets for identical assets or liabilities
- Level 2 based on valuation techniques for which the lowest level input that is significant to the fair value measurement is observable, either directly or indirectly
- Level 3 based on valuation techniques for which the lowest level input that is significant to the fair value measurement is unobservable

For assets and liabilities that are recognised in the financial statements on a recurring basis, the Group determines whether transfers have occurred between levels in the hierarchy by reassessing categorisation (based on the lowest level input that is significant to the fair value measurement as a whole) at the end of each reporting period.

#### Impairment of non-financial assets

Where an indication of impairment exists, or when annual impairment testing for an asset is required (other than inventories, construction contract assets, financial assets, investment properties, goodwill and non-current assets/ a disposal group classified as held for sale), the asset's recoverable amount is estimated. An asset's recoverable amount is the higher of the asset's or cash-generating unit's value in use and its fair value less costs of disposal, and is determined for an individual asset, unless the asset does not generate cash inflows that are largely independent of those from other assets or groups of assets, in which case the recoverable amount is determined for the cash-generating unit to which the asset belongs.

## 2.4 重大會計政策概要(續)

#### 公允值計量(續)

所有以公允值計量或在財務報表中披露的資 產和負債均按如下公允值層級分類,由對公 允值計量具有重要意義的輸入值所屬的最低 層次決定:

- 以於活躍市場中相同資產或 第一級 負債的報價(未經調整)釐定
- 以使用可直接或間接觀察並 第二級 對公允值計量有重要影響的 最低層次輸入資料的估值技 術誊定
- 第三級 以使用對公允值計量有重大 影響且並非可觀察的最低層 次輸入資料的估值技術釐定

財務報表中持續確認的資產及負債,於每一 報告期末本集團重新評估分類(基於對公允 值計量整體具有重要意義的輸入值所屬的最 低層次)以釐定是否有各層次之間的轉換。

# 非金融資產減值

當有跡象顯示出現減值,或當須進行資產年 度減值測試(存貨、建築合約資產、金融資 產、投資物業、商譽及分類為持有待售的非 流動資產/處置組除外),則估計資產的可 收回金額。資產的可收回金額乃選取資產或 現金產生單位的使用價值及其公允值減銷售 成本的較高者,並對個別資產釐定,惟倘資 產並無產生大致獨立於其他資產或資產組別 的現金流入,則可收回金額在該資產所屬的 現金產生單位基礎上確定。



#### 2.4 SUMMARY OF SIGNIFICANT ACCOUNTING POLICIES (continued)

#### Impairment of non-financial assets (continued)

An impairment loss is recognised only if the carrying amount of an asset exceeds its recoverable amount. In assessing value in use, the estimated future cash flows are discounted to their present value using a pre-tax discount rate that reflects current market assessments of the time value of money and the risks specific to the asset. An impairment loss is charged to the consolidated statement of profit or loss in the period in which it arises in those expense categories consistent with the function of the impaired asset.

An assessment is made at the end of each reporting period as to whether there is an indication that previously recognised impairment losses may no longer exist or may have decreased. If such an indication exists, the recoverable amount is estimated. A previously recognised impairment loss of an asset other than goodwill is reversed only if there has been a change in the estimates used to determine the recoverable amount of that asset, but not to an amount higher than the carrying amount that would have been determined (net of any depreciation/amortisation) had no impairment loss been recognised for the asset in prior years. A reversal of such an impairment loss is credited to the consolidated statement of profit or loss in the period in which it arises, unless the asset is carried at a revalued amount, in which case the reversal of the impairment loss is accounted for in accordance with the relevant accounting policy for that revalued asset.

#### **Related parties**

A party is considered to be related to the Group if:

- the party is a person or a close member of that person's family and that person
  - has control or joint control over the Group; (i)
  - (ii) has significant influence over the Group; or
  - is a member of the key management personnel of the Group or of a parent of the Group;

#### 2.4 重大會計政策概要(續)

#### 非金融資產減值(續)

減值損失僅於資產賬面值超出其可收回金額 時確認。評估使用價值時,估計未來現金 流量乃按税前折現率折現至現值。所用税前 折現率反映當前市場對貨幣時值及該資產特 定風險的評估。減值損失於產生期間自綜合 損益表中與減值資產功能一致的支出類別扣 除。

於各報告期末,本集團評估是否有跡象顯示 先前確認的減值損失可能不再存在或已經減 少。如有該等跡象,本集團會估計可收回金 額。僅若用以釐定商譽除外資產的可收回金 額的估計有變動,方會撥回先前確認該資產 的減值損失,惟金額不得超過假使該資產在 過往年度並無確認減值損失時,原應釐定的 賬面值(扣減任何折舊/攤銷後)。減值損失 撥回計入產生期間的綜合損益表中,惟該資 產按重估金額列賬時,則該減值虧損撥回根 據與該重估資產相關的會計政策列賬。

#### 閣聯人士

一方被視為與本集團有關聯,倘:

- 該方為該名人士家族的人士或直系親 屬,而該名人士
  - 控制或共同控制本集團;
  - 對本集團施加重大影響;或 (ii)
  - 為本集團或本集團母公司主要管 理人員的成員;

或



or

# 2.4 SUMMARY OF SIGNIFICANT ACCOUNTING POLICIES (continued)

#### Related parties (continued)

- (b) the party is an entity where any of the following conditions applies:
  - the entity and the Group are members of the same group;
  - one entity is an associate or joint venture of the other entity (or of a parent, subsidiary or fellow subsidiary of the other entity);
  - (iii) the entity and the Group are joint ventures of the same third party;
  - (iv) one entity is a joint venture of a third entity and the other entity is an associate of the third entity;
  - (v) the entity is a post-employment benefit plan for the benefit of employees of either the Group or an entity related to the Group;
  - (vi) the entity is controlled or jointly controlled by a person identified in (a);
  - (vii) a person identified in (a)(i) has significant influence over the entity or is a member of the key management personnel of the entity (or of a parent of the entity); and
  - (viii) the entity, or any member of a group of which it is a part, provides key management personnel services to the Group or to the parent of the Group.

#### Property, plant and equipment and depreciation

Property, plant and equipment, other than construction in progress, are stated at cost less accumulated depreciation and any impairment losses. When an item of property, plant and equipment is classified as held for sale or when it is part of a disposal group classified as held for sale, it is not depreciated and is accounted for in accordance with IFRS 5, as further explained in the accounting policy for "Non-current assets and disposal groups held for sale". The cost of an item of property, plant and equipment comprises its purchase price and any directly attributable costs of bringing the asset to its working condition and location for its intended use.

## 2.4 重大會計政策概要(續)

#### 關聯人士(續)

- (b) 該方為符合下列任何條件的實體:
  - (i) 該實體與本集團屬同一集團的成 員公司;
  - (ii) 一間實體為另一實體的聯營公司 或合營企業(或另一實體的母公 司、子公司或同系子公司的旗 下);
  - (iii) 該實體及本集團均為同一第三方 的合營企業;
  - (iv) 一間實體為第三方實體的合營企業,而另一實體為該第三方實體的聯營公司;
  - (v) 該實體為離職後福利計劃,該計劃的受益人為本集團或與本集團 有關的實體僱員;
  - (vi) 該實體由(a)項所述人士控制或共 同控制;
  - (vii) 於(a)(i)項所述人士對該實體有重大影響或屬該實體(或該實體的 母公司)主要管理人員的成員; 及
  - (viii) 向本集團或本集團母公司提供主要管理人員服務的實體或組成其部分的集團的任何成員。

#### 物業、廠房及設備及折舊

物業、廠房及設備(在建工程除外)為按成本 值減去累計折舊及任何減值損失後列賬。倘 物業、廠房及設備項目分類為持有待售或當 其為分類為持有待售的處置組的一部分時, 其不予折舊並根據國際財務報告準則第5號 入賬,進一步闡釋見會計政策「持有待售的 非流動資產及處置組」。物業、廠房及設備 項目成本包括其購買價及使資產處於擬定用 途的運作狀況及地點而產生的任何直接應佔 成本。



#### 2.4 SUMMARY OF SIGNIFICANT ACCOUNTING POLICIES (continued)

Property, plant and equipment and depreciation

Cost may also include transfers from equity of any gains or losses on qualifying cash flow hedges of foreign currency purchases of property, plant and equipment.

Expenditure incurred after items of property, plant and equipment have been put into operation, such as repairs and maintenance, is normally charged to the consolidated statement of profit or loss in the period in which it is incurred. In situations where the recognition criteria are satisfied, the expenditure for a major inspection is capitalised in the carrying amount of the asset as a replacement. Where significant parts of property, plant and equipment are required to be replaced at intervals, the Group recognises such parts as individual assets with specific useful lives and depreciates them accordingly.

Valuations are performed frequently enough to ensure that the fair value of a revalued asset does not differ materially from its carrying amount. Changes in the values of property, plant and equipment are dealt with as movements in the asset revaluation reserve. If the total of this reserve is insufficient to cover a deficit, on an individual asset basis, the excess of the deficit is charged to the consolidated statement of profit or loss. Any subsequent revaluation surplus is credited to the consolidated statement of profit or loss to the extent of the deficit previously charged. An annual transfer from the asset revaluation reserve to retained profits is made for the difference between the depreciation based on the revalued carrying amount of an asset and the depreciation based on the asset's original cost. On disposal of a revalued asset, the relevant portion of the asset revaluation reserve realised in respect of previous valuations is transferred to retained profits as a movement in reserves.

## 2.4 重大會計政策概要(續)

物業、廠房及設備及折舊(續)

成本亦可包括自權益轉撥以外幣購買物業、 廠房及設備的合資格現金流量對沖所產生的 任何收益或虧損。

物業、廠房及設備項目投入運作後產生的支 出(例如維修及保養),一般於其產生期間於 綜合損益表扣除。而大修支出在符合確認條 件時,計入資產的賬面值作為更換成本。當 物業、廠房及設備的重要部件須定期更換, 本集團將該等部件確認為獨立的資產,並在 特定可使用年期下單獨計提折舊。

本集團經常進行估值以確保重估資產的公允 值與其賬面值不會有重大差異。物業、廠 房及設備的價值變動作資產重估儲備變動處 理。倘按個別資產基準,此儲備的總數不足 以彌補虧絀,則超出虧絀的部分於綜合損益 表扣除。其後任何重估盈餘計入綜合損益 表,惟以過往扣除的虧絀為限。基於資產經 重估賬面值的折舊與基於該項資產原來成本 的折舊的差額部分,每年會由資產重估儲備 轉撥至保留利潤。出售一項重估資產時,就 以往估值實現的資產重估儲備的有關部分乃 轉入保留利潤,作為儲備的變動處理。



# 2.4 SUMMARY OF SIGNIFICANT ACCOUNTING POLICIES (continued)

## Property, plant and equipment and depreciation

Depreciation is calculated on the straight-line basis to write off the cost of each item of property, plant and equipment to its residual value over its estimated useful life. The depreciation rates of property, plant and equipment are as follows:

| Freehold land            | Not depreciated |
|--------------------------|-----------------|
| Buildings and structures | 2% to 7%        |
| Plant and machinery      | 10% to 32%      |
| Office equipment         | 10% to 32%      |
| Motor vehicles           | 10% to 32%      |

Where parts of an item of property, plant and equipment have different useful lives, the cost of that item is allocated on a reasonable basis among the parts and each part is depreciated separately. Residual values, useful lives and the depreciation method are reviewed, and adjusted if appropriate, at least at each financial year end.

An item of property, plant and equipment including any significant part initially recognised is derecognised upon disposal or when no future economic benefits are expected from its use or disposal. Any gain or loss on disposal or retirement recognised in the consolidated statement of profit or loss in the year the asset is derecognised is the difference between the net sales proceeds and the carrying amount of the relevant asset.

## **Construction in progress**

Construction in progress represents plant and property under construction, which are stated at cost less any impairment losses, and are not depreciated. Cost comprises the direct costs of construction and capitalised borrowing costs on related borrowed funds during the period of construction. Construction in progress is reclassified to the appropriate category of property, plant and equipment when completed and ready for use.

# 2.4 重大會計政策概要(續)

## 物業、廠房及設備及折舊(續)

折舊乃按物業、廠房及設備的各個項目於其 估計可使用年期以直線法撇減其成本至剩餘 價值。物業、廠房及設備的折舊率如下:

| 永久業權土地 | 不折舊     |
|--------|---------|
| 房屋及建築物 | 2%至7%   |
| 廠房及機器  | 10%至32% |
| 辦公設備   | 10%至32% |
| 汽車     | 10%至32% |

倘一項物業、廠房及設備的各部分有著不同 可使用年期,則有關項目的成本以合理基準 分配於各部分,而每部分將作獨立折舊。剩 餘價值、可使用年期及折舊方法至少於各財 政年度結算日審閱及調整(如適用)。

物業、廠房及設備項目(包括經初步確認為 資產的任何重要部件)乃於出售時或在預計 未來不可從其使用或出售中獲得經濟利益時 終止確認。於終止確認資產當年的綜合損益 表中確認的出售或廢棄而產生的任何收益或 虧損乃銷售所得款項淨額與相關資產賬面值 之間的差額。

## 在建工程

在建工程是指正在興建的廠房及物業,乃以 成本值減任何減值損失列賬。在建工程不計 提折舊。成本值包括在建期間的直接建築成 本及已借相關資金所屬已撥充資本的借貸費 用。當在建工程竣工、隨時可供使用時,在 建工程重新分類歸入物業、廠房及設備內的 適當類別。



# 2.4 SUMMARY OF SIGNIFICANT ACCOUNTING POLICIES (continued)

## **Investment properties**

Investment properties are interests in buildings held to earn rental income and/or for capital appreciation, rather than for use in the production or supply of goods or services or for administrative purposes; or for sale in the ordinary course of business. Such properties are measured initially at cost, including transaction costs. Subsequent to initial recognition, investment properties are measured at cost less accumulated depreciation and impairment losses.

Depreciation is based on the cost of an asset less its residual value. Depreciation is recognised in profit or loss on a straight-line basis over the estimated useful lives of investment properties. The estimated useful lives range from 27.5 to 50 years. Depreciation methods, useful lives and residual values are reassessed at each reporting date.

Any gains or losses on the retirement or disposal of an investment property are recognised in the statement of profit or loss in the year of the retirement or disposal.

## Non-current assets and disposal groups held for sale

Non-current assets and disposal groups are classified as held for sale if their carrying amounts will be recovered principally through a sales transaction rather than through continuing use. For this to be the case, the asset or disposal group must be available for immediate sale in its present condition subject only to terms that are usual and customary for the sale of such assets or disposal groups and its sale must be highly probable. All assets and liabilities of a subsidiary classified as a disposal group are reclassified as held for sale regardless of whether the Group retains a non-controlling interest in its former subsidiary after the sale.

Non-current assets and disposal groups (other than investment properties and financial assets) classified as held for sale are measured at the lower of their carrying amounts and fair values less costs to sell. Property, plant and equipment and intangible assets classified as held for sale are not depreciated or amortised.

# 2.4 重大會計政策概要(續)

#### 投資物業

投資物業指持作賺取租金收入及/或資本增 值用途,而非用於生產或供應貨品或服務或 作行政用途;或作日常業務過程中出售用途 的樓宇權益。該等物業初步按成本(包括交 易成本)計量。初步確認後,投資物業按成 本減累計折舊及減值虧損計量。

折舊乃按資產之成本減其剩餘價值計量。折 舊按直線法於投資物業之估計可使用年期內 於損益確認。估計可使用年期介乎27.5年至 50年。折舊方法、可使用年期及剩餘價值於 各報告日期重估。

投資物業報廢或出售產生的任何收益或虧損 於其報廢或出售年度於損益表確認。

## 持有待售的非流動資產及處置組

倘非流動資產及處置組的賬面值將主要透過 一項銷售交易而非透過持續使用得以收回, 該等非流動資產及處置組則分類為持有待 售。為此,該資產(或處置組)必須在其當前 情況下僅根據出售此類資產(或處置組)的通 常及慣用的條款即可立即出售,並且出售必 須極可能發生。所有分類為處置組的子公司 資產及負債重新歸類為持有待售,而不論本 集團於出售後有否保留其前子公司的非控股 股東權益。

分類為持有待售的非流動資產及處置組(投 資物業及金融資產除外)乃按其賬面值及公 允值減銷售成本後的餘額孰低計量。分類為 持有待售的物業、廠房及設備及無形資產不 予折舊或攤銷。



# 2.4 SUMMARY OF SIGNIFICANT **ACCOUNTING POLICIES** (continued)

## Intangible assets (other than goodwill)

Intangible assets acquired separately are measured on initial recognition at cost. The cost of intangible assets acquired in a business combination is the fair value at the date of acquisition. The useful lives of intangible assets are assessed to be either finite or indefinite. Intangible assets with finite lives are subsequently amortised over the useful economic life and assessed for impairment whenever there is an indication that the intangible asset may be impaired. The amortisation period and the amortisation method for an intangible asset with a finite useful life are reviewed at least at each financial year end.

Intangible assets with indefinite useful lives are tested for impairment annually either individually or at the cashgenerating unit (or group of cash-generating units) level. Such intangible assets are not amortised. The useful life of an intangible asset with an indefinite life is reviewed annually to determine whether the indefinite life assessment continues to be supportable. If not, the change in the useful life assessment from indefinite to finite is accounted for on a prospective basis.

#### **Patents and licences**

Purchased patents and licences are stated at cost less any impairment losses and are amortised on the straight-line basis over their estimated useful lives of 5 to 20 years.

#### **Trademarks**

Trademarks acquired separately are measured at cost. Trademarks acquired as part of a business combination are valued at fair value based on the royalty relief method.

Trademarks with finite useful lives are amortised on the straight-line basis over their estimated useful lives of 10 vears. Trademarks with indefinite useful lives are tested for impairment annually.

## Computer software

Acquired computer software is capitalised on the basis of the costs incurred to acquire and bring to use the specific software. These costs are amortised on the straight-line basis over its estimated useful life of 3 to 10 years.

# 2.4 重大會計政策概要(續)

## 無形資產(商譽除外)

單獨收購的無形資產於初步確認時按成本計 量。於業務合併時所收購無形資產的成本相 等於收購日期期的公允值。無形資產的可使 用年期可評估為有限或無限。年期有限的無 形資產其後於可使用經濟年期內攤銷,並於 有跡象顯示無形資產可能出現減值時評估減 值。可使用年期有限的無形資產的攤銷年期 及攤銷方法至少於各財政年度結算日複核一 次。

可使用年期無限的無形資產於每年按個別或 現金產生單位或現金產生單位組別作減值測 試,且不予攤銷。對年期無限的無形資產需 每年對其使用年期作複核,以釐定無限可使 用年期的評估是否持續可靠。否則,可使用 年期評估按預期法自此由無限年期更改為有 限年期。

#### 專利及特許權

所購買專利及特許權乃按成本減任何減值損 失列賬,且按估計可使用年期5至20年以直 線法攤銷。

#### 商標

所收購商標按成本單獨計量。作為業務合併 一部分所收購的商標根據特許權費減免法按 公允值進行估值。

可使用年期有限的商標按估計可使用年期10 年以直線法攤銷。可使用年期無限的商標每 年測試減值。

#### 電腦軟件

購入的電腦軟件根據購買及使用該特定軟件 所引起的成本進行資本化。有關成本按其估 計可使用年期3至10年以直線法攤銷。



# 2.4 SUMMARY OF SIGNIFICANT **ACCOUNTING POLICIES** (continued)

Intangible assets (other than goodwill) (continued)

## Research and development costs

All research costs are charged to the consolidated statement of profit or loss as incurred.

Expenditure incurred on projects to develop new products is capitalised and deferred only when the Group can demonstrate the technical feasibility of completing the intangible asset so that it will be available for use or sale, its intention to complete and its ability to use or sell the asset, how the asset will generate future economic benefits, the availability of resources to complete the project and the ability to measure reliably the expenditure during the development. Product development expenditure which does not meet these criteria is expensed when incurred.

Deferred development costs are stated at cost less any impairment losses and are amortised using the straight-line basis over the commercial lives of the underlying products, commencing from the date when the products are put into commercial production.

#### Leases

Leases that transfer substantially all the rewards and risks of ownership of assets to the Group, other than legal title, are accounted for as finance leases. At the inception of a finance lease, the cost of the leased asset is capitalised at the present value of the minimum lease payments and recorded together with the obligation, excluding the interest element, to reflect the purchase and financing. Assets held under capitalised finance leases, including prepaid land lease payments under finance leases, are included in property, plant and equipment, and depreciated over the shorter of the lease terms and the estimated useful lives of the assets. The finance costs of such leases are charged to the consolidated statement of profit or loss so as to provide a constant periodic rate of charge over the lease terms.

Assets acquired through hire purchase contracts of a financing nature are accounted for as finance leases, but are depreciated over their estimated useful lives.

# 2.4 重大會計政策概要(續)

無形資產(商譽除外)(續)

#### 研究開發費用

所有研究費用在產生時於綜合損益表支銷。

開發新產品的項目產生的支出,僅當本集團 可顯示下列各項,方予資本化及遞延:完成 該項無形資產使其可供使用或出售在技術上 的可行性、其完成意向,及使用或出售該資 產的能力、該資產日後如何產生經濟利益、 是否有資源可以完成該項目,以及在開發過 程中是否可以可靠地計量該項支出。不符合 該等條件的產品開發支出在產生時支銷。

遞延開發費用按成本值減任何減值損失列賬 並以直線法按相關產品自其投產日期起計的 商業年期攤銷。

# 租賃

凡資產擁有權絕大部分回報及風險(不包括 法定所有權)轉歸本集團所有的租約,均列 作融資租約。於融資租約開始時,租賃資產 的成本乃按最低租約付款的現值撥充資本, 並連同債務(不包括利息部分)一併入賬,藉 以反映購買與融資情況。根據已資本化的融 資租約持有的資產(包括經營租賃下的土地 租賃預付款)計入物業、廠房及設備,並按 租期或資產的估計可使用年期兩者中的較短 者折舊。有關租約的財務成本乃於綜合損益 表中扣除,以反映租期內的固定週期支出比 率。

透過具融資性質的租購合約收購的資產乃列 作融資租約,惟有關資產乃按估計可使用年 期予以折舊。



# 2.4 SUMMARY OF SIGNIFICANT ACCOUNTING POLICIES (continued)

#### Leases (continued)

Leases where substantially all the rewards and risks of ownership of assets remain with the lessor are accounted for as operating leases. Where the Group is the lessor, assets leased by the Group under operating leases are included in non-current assets, and rentals receivable under the operating leases are credited to the consolidated statement of profit or loss on the straight-line basis over the lease terms. Where the Group is the lessee, rentals payable under operating leases net of any incentives received from the lessor are charged to the consolidated statement of profit or loss on the straightline basis over the lease terms.

Prepaid land lease payments under operating lease are initially stated at cost and subsequently recognised as an expense in the consolidated statement of profit or loss on the straightline basis over the lease terms from 30 to 70 years.

When the lease payments cannot be allocated reliably between the land and buildings elements, the entire lease payments are included in the cost of the land and buildings as a finance lease in property, plant and equipment.

#### Investments and other financial assets

#### Initial recognition and measurement

The Group initially recognises financial assets at which the Group becomes a party to the contractual provisions of the instruments.

Regular way purchases and sales of financial assets are recognised on the trade-date, the date on which the Group commits to purchase or sell the asset.

Financial assets are classified, at initial recognition, as debt instruments at amortised cost, debt instruments, derivatives and equity instruments at fair value through profit or loss and equity instruments designated at fair value through other comprehensive income (with gains and losses remaining in other comprehensive income, without recycling).

# 2.4 重大會計政策概要(續)

#### 和賃(續)

若出租者保留資產所有權的絕大部分回報及 風險,則有關租賃歸類為經營租賃。當本集 團為出租者時,本集團根據經營租賃出租的 資產計入非流動資產, 而經營租賃下的應收 租金按租賃期以直線法計入綜合損益表。當 本集團為承租人時,經營租賃下的應付租金 扣除從出租者收取的任何獎勵按租賃期以直 線法自綜合損益表扣除。

經營租賃下的土地租賃預付款最初按成本值 列賬,其後按介平30至70年的租賃期以直線 法在綜合損益表確認為支出。

倘不能可靠地於土地及樓宇項目之間分配租 賃付款,全部租賃付款將列入物業、廠房及 設備下的融資租約的土地及樓宇成本。

## 投資及其他金融資產

#### 初始確認及計量

本集團成為工具合約條文的訂約方時,初始 確認金融資產。

金融資產的定期購買及出售均於交易日(即 本集團承諾購買或出售該資產當日)確認。

金融資產於初始確認時分類為按攤銷成本計 量的債務工具、債務工具、以公允值計量且 其變動計入損益的衍生工具及權益工具,以 及指定為以公允值計量且其變動計入其他全 面收益的權益工具(連同仍於其他全面收益 列賬且並未重新使用的收益及虧損)。



# 2.4 SUMMARY OF SIGNIFICANT ACCOUNTING POLICIES (continued)

## Investments and other financial assets (continued)

This classification depends on whether the financial asset is a debt or equity investment.

A financial asset is classified as debt instruments at amortised cost. if:

- the asset is held within a business model whose (a) objective is to hold assets in order to collect contractual cash flows: and
- (b) the contractual terms of the financial asset give rise, on specified dates, to cash flows that are solely payments of principal and interest.

All other financial assets are measured at fair value through profit or loss, except for investments in equity instruments that are not held for trading where, the Group may elect at initial recognition to present gains and losses in other comprehensive income.

At initial recognition, the Group measures a financial asset at its fair value plus, in the case of a financial asset not at fair value through profit or loss, transaction costs that are directly attributable to the acquisition of the financial asset. Transaction costs of financial assets carried at fair value though profit or loss are expensed in the consolidated statement of profit or loss.

#### Subsequent measurement

The subsequent measurement of financial assets depends on their classification as follows:

#### Debt instruments at amortised cost

A gain or loss on a debt investment that is subsequently measured at amortised cost and is not part of a hedging relationship is recognised in profit or loss when the financial asset is derecognised or impaired and through the amortisation process using the effective interest rate method.

# 2.4 重大會計政策概要(續)

## 投資及其他金融資產(續)

此分類視乎金融資產是債務或股權投資而 定。

倘出現下列情況,則將金融資產分類為按攤 銷成本計量的債務工具:

- 持有資產之業務模式旨在持有資產以 (a) 收取合約現金流量;及
- 金融資產的合約條款於指定日期產生 僅屬本金及利息付款的現金流量。

所有其他金融資產以公允值計量且其變動計 入損益,惟就本集團於並非持作買賣的權益 工具的投資而言,本集團可於初始確認時選 擇於其他全面收益呈列收益及虧損。

於初始確認時,本集團以公允值計量金融資 產,另倘金融資產並非以公允值計量且其變 動計入損益,則加入因收購金融資產而直接 應佔的交易成本。以公允值計量且其變動計 入損益的金融資產的交易成本乃於綜合損益 表內支銷。

#### 後續計量

金融資產的後續計量取決於以下分類:

#### 按攤銷成本計量的債務工具

其後按攤銷成本計量且並非對沖關係一部分 的債務投資的收益或虧損,於金融資產取消 確認或減值時在損益中確認,並利用實際利 率法攤銷。



# 2.4 SUMMARY OF SIGNIFICANT ACCOUNTING POLICIES (continued)

#### Investments and other financial assets (continued)

## Debt instruments, derivatives and equity instruments at fair value through profit or loss

A gain or loss on a debt investment, derivatives and equity instruments that are subsequently measured at fair value and is not part of a hedging relationship is recognised in profit or loss and presented in the consolidated statement of profit or loss in the period in which they arise.

## Equity instruments designated at fair value through other comprehensive income

The Group subsequently measures all equity investments at fair value. Where the Group's management has elected to present unrealised and realised fair value gains and losses on equity investments in other comprehensive income, there is no subsequent recycling of fair value gains and losses to profit or loss. Dividends from such investments continue to be recognised in profit or loss as long as they represent a return on investment.

The Group is required to reclassify all affected debt investments when and only when its business model for managing those assets changes.

#### **Derecognition of financial assets**

A financial asset (or, where applicable, a part of a financial asset or part of a group of similar financial assets) is primarily derecognised (i.e., removed from the Group's consolidated statement of financial position) when:

- the rights to receive cash flows from the asset have expired; or
- the Group has transferred its rights to receive cash flows from the asset or has assumed an obligation to pay the received cash flows in full without material delay to a third party under a "pass-through" arrangement; and either (a) the Group has transferred substantially all the risks and rewards of the asset, or (b) the Group has neither transferred nor retained substantially all the risks and rewards of the asset, but has transferred control of the asset.

# 2.4 重大會計政策概要(續)

## 投資及其他金融資產(續)

## 以公允值計量而變動計入損益的債務工具、 衍生工具及權益工具

其後按公允值計量且並非對沖關係一部分的 **債務投資、衍生工具及權益工具的收益或虧** 損於損益中確認並於其產生期間於綜合損益 表中呈列。

## 指定為以公允值計量而變動計入其他全面收 益的權益工具

本集團按公允值後續計量所有股本投資。倘 本集團管理層選擇在其他全面收益中呈列未 變現和已變現公允值收益及虧損,則公允值 收益及虧損後續將不會轉回至損益。此等投 資的股息只要仍代表投資回報,則繼續於損 益確認。

僅於本集團管理此等資產的業務模式出現變 動時,方須重新分類所有受影響的債務投 資。

## 終止確認金融資產

金融資產(或,如適用,一項金融資產的一 部分或一組類似金融資產的一部分)主要於 下列情況下將終止確認(即從本集團綜合財 務狀況表移除):

- 收取該項資產所得現金流量的權利經 已屆滿;或
- 本集團已轉讓其收取該項資產所得現 金流量的權利,或根據「轉手」安排承 擔在無重大延誤下向第三方全數支付 已收取現金流量的責任;及(a)本集團 已轉讓資產絕大部分風險及回報,或 (b)本集團並無轉讓或保留資產的絕大 部分風險及回報,但已轉讓資產控制 權。





# 2.4 SUMMARY OF SIGNIFICANT ACCOUNTING POLICIES (continued)

## **Derecognition of financial assets** (continued)

When the Group has transferred its rights to receive cash flows from an asset or has entered into a pass-through arrangement, it evaluates if and to what extent it has retained the risk and rewards of ownership of the asset. When it has neither transferred nor retained substantially all the risks and rewards of the asset nor transferred control of the asset, the Group continues to recognise the transferred asset to the extent of the Group's continuing involvement. In that case, the Group also recognises an associated liability. The transferred asset and the associated liability are measured on a basis that reflects the rights and obligations that the Group has retained.

Continuing involvement that takes the form of a guarantee over the transferred asset is measured at the lower of the original carrying amount of the asset and the maximum amount of consideration that the Group could be required to repay.

## Impairment of financial assets

The Group assesses at the end of each reporting period whether there is objective evidence that a financial asset or a group of financial assets is impaired. An impairment exists if one or more events that occurred after the initial recognition of the asset have an impact on the estimated future cash flows of the financial asset or the group of financial assets that can be reliably estimated. Evidence of impairment may include indications that a debtor or a group of debtors is experiencing significant financial difficulty, default or delinquency in interest or principal payments, the probability that they will enter bankruptcy or other financial reorganisation and observable data indicating that there is a measurable decrease in the estimated future cash flows, such as changes in arrears or economic conditions that correlate with defaults.

# 2.4 重大會計政策概要(續)

## 終止確認金融資產(續)

倘本集團已轉讓從資產收取現金流量的權利 或已訂立轉手安排,則將評估其是否已保留 資產所有權的風險及回報並其程度。倘並無 轉讓或保留資產絕大部分風險及回報,亦無 轉讓資產的控制權,則按本集團持續參與程 度持續確認該等轉讓資產。在此情況下,本 集團亦將確認相應的負債。已轉移資產及相 關負債以本集團保留的權利與義務為基礎進 行計量。

以經轉讓資產擔保方式的持續參與按資產原 始賬面值與本集團可能被要求償還的對價的 最高金額之間的較低者計量。

## 金融資產減值

本集團會於各報告期末評估是否有客觀證據 顯示某項金融資產或一組金融資產出現減 值。倘初步確認資產後發生一項或以上事件 而對金融資產或一組金融資產的估計未來現 金流量產生能可靠估計的影響,則出現減 值。發生減值的證據可包括債務人或一組債 務人出現重大財政困難,違約或拖欠利息或 本金支付,有面臨破產或進行其他財務重組 的可能,以及有公開資料表明其估計未來現 金流量確已減少且可計量,如欠款數目變動<br/> 或出現與違約相關的經濟狀況。



# 2.4 SUMMARY OF SIGNIFICANT ACCOUNTING POLICIES (continued)

#### Impairment of financial assets (continued)

## Financial assets carried at amortised cost

For financial assets carried at amortised cost, the Group first assesses whether impairment exists individually for financial assets that are individually significant, or collectively for financial assets that are not individually significant. If the Group determines that no objective evidence of impairment exists for an individually assessed financial asset, whether significant or not, it includes the asset in a group of financial assets with similar credit risk characteristics and collectively assesses them for impairment. Assets that are individually assessed for impairment and for which an impairment loss is, or continues to be, recognised are not included in a collective assessment of impairment.

The amount of any impairment loss identified is measured as the difference between the asset's carrying amount and the present value of estimated future cash flows (excluding future credit losses that have not yet been incurred). The present value of the estimated future cash flows is discounted at the financial asset's original effective interest rate (i.e., the effective interest rate computed at initial recognition).

The carrying amount of the asset is reduced through the use of an allowance account and the loss is recognised in the consolidated statement of profit or loss. Interest income continues to be accrued on the reduced carrying amount using the rate of interest used to discount the future cash flows for the purpose of measuring the impairment loss. Loans and receivables together with any associated allowance are written off when there is no realistic prospect of future recovery and all collateral has been realised or has been transferred to the Group.

If, in a subsequent period, the amount of the estimated impairment loss increases or decreases because of an event occurring after the impairment was recognised, the previously recognised impairment loss is increased or reduced by adjusting the allowance account. If a write-off is later recovered, the recovery is credited to other expenses in the consolidated statement of profit or loss.

# 2.4 重大會計政策概要(續)

## 金融資產減值(續)

## 按攤銷成本列賬的金融資產

對於按攤銷成本列賬的金融資產,本集團首 先單獨評估單項金額重大的金融資產是否存 在減值,或對單項金額不重大的金融資產按 組合評估是否存在減值客觀證據。對本集團 釐定為不存在減值客觀證據的單獨評估金融 資產,無論其金額是否重大,其應當包括在 具有類似信用風險特性的金融資產組合內並 按組合進行減值測試。已單獨進行減值測試 及已確認減值損失或繼續確認減值損失的資 產,不應包括在組合中進行減值測試。

任何被識別的減值損失的虧損金額按該資產 的賬面值與估計未來現金流量的現值兩者 的差額計量(不包括尚未發生的未來信貸虧 損)。估計未來現金流量的現值按該金融資 產的原實際利率(即初始確認時使用的實際 利率)折現。

該資產的賬面值可通過使用備抵賬目方式抵 減,虧損則於綜合損益表確認。利息收入就 削減賬面值持續累算,並按計量減值損失時 對未來現金流進行折現時使用的利率累算。 倘並無合理前景於未來收回款項,並且所有 抵押品已變現或已轉讓至本集團時,貸款及 應收款項連同任何相關備抵可予撇銷。

倘於後續期間,於減值確認後發生致使估計 減值損失的金額增加或減少的事件,則會調 整備抵賬目以增加或減少先前確認的減值損 失。倘其後收回撇銷,則收回金額計入綜合 損益表的其他費用。





# 2.4 SUMMARY OF SIGNIFICANT **ACCOUNTING POLICIES** (continued)

#### Financial liabilities

## Initial recognition and measurement

Financial liabilities are classified, at initial recognition, as financial liabilities at fair value through profit or loss, loans and borrowings, or as derivatives designated as hedging instruments in an effective hedge, as appropriate.

All financial liabilities are recognised initially at fair value and, in the case of loans and borrowings, net of directly attributable transaction costs.

The Group's financial liabilities include trade and bills payables, other payables, interest-bearing bank loans, other loans, bonds payables and other financial liabilities.

#### Subsequent measurement

The subsequent measurement of financial liabilities depends on their classification as follows:

#### Financial liabilities at fair value through profit or loss

Financial liabilities at fair value through profit or loss include financial liabilities held for trading and financial liabilities designated upon initial recognition as at fair value through profit or loss.

Financial liabilities are classified as held for trading if they are acquired for the purpose of repurchasing in the near term. This category includes derivative financial instruments entered into by the Group that are not designated as hedging instruments in hedge relationships as defined by IFRS 9. Separated embedded derivatives are also classified as held for trading unless they are designated as effective hedging instruments. Gains or losses on liabilities held for trading are recognised in the consolidated statement of profit or loss. The net fair value gain or loss recognised in the consolidated statement of profit or loss does not include any interest charged on these financial liabilities.

Financial liabilities designated upon initial recognition as at fair value through profit or loss are designated at the date of initial recognition and only if the criteria in IFRS 9 are satisfied. No financial liabilities have been designated at fair value through profit or loss by the Group.

# 2.4 重大會計政策概要(續)

# 金融負債

#### 初始確認及計量

金融負債於初始確認時分類為以公允值計量 且其變動計入損益的金融負債,貸款及借 貸,或指定為有效對沖的對沖工具的衍生工 具(如適用)。

所有金融負債初始時均按公允值確認,而貸 款及借貸則須在此基礎上扣除直接應佔交易 成本。

本集團的金融負債包括應付賬款及票據、其 他應付款項、計息銀行貸款、其他貸款、應 付債券及其他金融負債。

#### 後續計量

金融負債的後續計量取決於其分類如下:

#### 以公允值計量且其變動計入損益的金融負債

以公允值計量且其變動計入損益的金融負債 包括持作買賣的金融負債及於首次確認時指 定為以公允值計量且其變動計入損益的金融 負債。

倘收購金融負債旨在於短期內購回,則該等 負債分類為持作買賣。該分類包括由本集團 訂立的衍生金融工具,惟該等衍生金融工具 於對沖關係(定義見國際財務報告準則第9 號)中並無指定為對沖工具。個別嵌入式衍 生工具亦分類為持作買賣,惟彼等被指定為 有效對沖工具除外。持作買賣的負債的收益 或虧損於綜合損益表中確認。於綜合損益表 中確認的公允值淨額收益或虧損不包括有關 該等金融負債的任何利息。

於首次確認時指定為以公允值計量且其變動 計入損益的金融負債於首次確認日期及僅於 符合國際財務報告準則第9號的準則時予以 指定。本集團並無指定任何以公允值計量且 其變動計入損益的金融負債。



# 2.4 SUMMARY OF SIGNIFICANT ACCOUNTING POLICIES (continued)

Financial liabilities (continued)

#### Loans and borrowings

After initial recognition, interest-bearing loans and borrowings are subsequently measured at amortised cost, using the effective interest rate method unless the effect of discounting would be immaterial, in which case they are stated at cost. Gains and losses are recognised in the consolidated statement of profit or loss when the liabilities are derecognised as well as through the effective interest rate amortisation process.

Amortised cost is calculated by taking into account any discount or premium on acquisition and fees or costs that are an integral part of the effective interest rate. The effective interest rate amortisation is included in finance costs in the consolidated statement of profit or loss.

#### Financial guarantee contracts

Financial guarantee contracts issued by the Group are those contracts that require a payment to be made to reimburse the holder for a loss it incurs because the specified debtor fails to make a payment when due in accordance with the terms of a debt instrument. A financial guarantee contract is recognised initially as a liability at its fair value, adjusted for transaction costs that are directly attributable to the issuance of the guarantee. Subsequent to initial recognition, the Group measures the financial guarantee contract at the higher of: (i) the amount of the best estimate of the expenditure required to settle the present obligation at the end of the reporting period; and (ii) the amount initially recognised less, when appropriate, cumulative amortisation.

# 2.4 重大會計政策概要(續)

## 金融負債(續)

#### 貸款及借貸

於初始確認後,計息貸款及借貸其後採用實 際利率法以攤銷成本計量,除非折現影響非 屬重大,在此情況下,則按成本列賬。當負 **債終止確認並透過以實際利率法攤銷時,收** 益及虧損於綜合損益表確認。

攤銷成本乃經考慮收購的任何折價或溢價及 屬實際利率組成部分的費用或成本後計算。 實際利率攤銷金額列入綜合損益表的融資成 本中。

#### 財務擔保合約

本集團發行的財務擔保合約乃因特定債務人 不能根據債務工具所述條款支付到期款項而 應向持有人支付款項以彌補其由此招致的損 失的合約。財務擔保合約首次按公允值並對 發行擔保的直接應佔交易成本進行調整後確 認為負債。於首次確認後,本集團按下列兩 者的較高者計量財務擔保合約:(i)於報告期 末須履行現時責任的最佳估計開支金額;及 (ii)首次確認金額減累計攤銷金額(如適用)。





# 2.4 SUMMARY OF SIGNIFICANT ACCOUNTING POLICIES (continued)

## **Derecognition of financial liabilities**

A financial liability is derecognised when the obligation under the liability is discharged or cancelled, or expires.

When an existing financial liability is replaced by another from the same lender on substantially different terms, or the terms of an existing liability are substantially modified, such an exchange or modification is treated as a derecognition of the original liability and a recognition of a new liability, and the difference between the respective carrying amounts is recognised in the consolidated statement of profit or loss.

## Offsetting of financial instruments

Financial assets and financial liabilities are offset and the net amount is reported in the statement of financial position if there is a currently enforceable legal right to offset the recognised amounts and there is an intention to settle on a net basis, or to realise the assets and settle the liabilities simultaneously.

## **Derivative financial instruments**

## Initial recognition and subsequent measurement

The Group uses derivative financial instruments, such as forward currency contracts and interest rate swaps, to hedge its foreign currency risk and interest rate risk, respectively. Such derivative financial instruments are initially recognised at fair value on the date on which a derivative contract is entered into and are subsequently remeasured at fair value. Derivatives are carried as assets when the fair value is positive and as liabilities when the fair value is negative.

Any gains or losses arising from changes in fair value of derivatives are taken directly to the consolidated statement of profit or loss, except for the effective portion of cash flow hedges, which is recognised in other comprehensive income and later reclassified to profit or loss when the hedged item affects profit or loss.

# 2.4 重大會計政策概要(續)

#### 終止確認金融負債

當負債項下的責任解除、註銷或屆滿,即終 止確認金融負債。

倘現有的金融負債被另一項從同一貸款人按 相當不同的條款訂定的金融負債取代,或現 有負債的條款有相當修改,該項交換或修改 乃被視作終止確認原負債並確認新負債,而 各賬面值的差額乃於綜合損益表中確認。

## 抵銷金融工具

僅倘目前有強制執行的法律權力抵銷已確認 的金額,且有意按照淨額結清,或同時有意 變現資產及結清負債,則可抵銷金融資產及 金融負債及按淨值列報於財務狀況表中。

## 衍生金融工具

## 初始確認及其後計量

本集團利用衍生金融工具,如外幣合約及利 率掉期,以分別對沖其外幣風險及利率風 險。該等衍生金融工具乃按訂立衍生工具合 約當日的公允值初步確認,其後按公允值重 新計量。當公允值為正數時,該等衍生工具 入賬列為資產,當公允值為負數時,則列為 負債。

衍生工具公允值變動所產生的任何收益或虧 損,直接列入綜合損益表內,惟現金流量對 沖的有效部分則於其他全面收益內確認,且 於之後該對沖項目影響損益時重新分類至損



# 2.4 SUMMARY OF SIGNIFICANT **ACCOUNTING POLICIES** (continued)

**Derivative financial instruments** (continued)

Initial recognition and subsequent measurement (continued) A hedging relationship qualifies for hedge accounting only if all of the following criteria are met:

- the hedging relationship consists only of eligible hedging instruments and eligible hedged items.
- At the inception of the hedging relationship there is formal designation and documentation of the hedging relationship and the entity's risk management objective and strategy for undertaking the hedge. That documentation shall include identification of the hedging instrument, the hedged item, the nature of the risk being hedged and how the entity will assess whether the hedging relationship meets the hedge effectiveness requirements (including its analysis of the sources of hedge ineffectiveness and how it determines the hedge ratio).
- the hedging relationship meets all of the following hedge effectiveness requirements: there is an economic relationship between the hedged item and the hedging instrument; the effect of credit risk does not dominate the value changes that result from that economic relationship; and the hedge ratio of the hedging relationship is the same as that resulting from the quantity of the hedged item that the entity actually hedges and the quantity of the hedging instrument that the entity actually uses to hedge that quantity of hedged item. However, that designation shall not reflect an imbalance between the weightings of the hedged item and the hedging instrument that would create hedge ineffectiveness (irrespective of whether recognised or not) that could result in an accounting outcome that would be inconsistent with the purpose of hedge accounting.

# 2.4 重大會計政策概要(續)

## 衍生金融工具(續)

#### 初始確認及其後計量(續)

對沖關係僅於達成以下全部條件時,方可合 資格採用對沖會計處理:

- 對沖關係僅包括合資格對沖工具及合 資格對沖項目。
- 對沖關係開始時,實體對對沖關係及 進行對沖的風險管理目標及策略有正 式的指定及記錄文件。記錄文件應包 含對沖工具、對沖項目的識別、被對 沖風險的性質及實體如何評估對沖關 係是否滿足對沖有效性規定(包括其對 對沖無效性來源的分析及其如何釐定 對沖比率)。
- 對沖關係滿足以下所有對沖有效性規 定:對沖項目與對沖工具間的經濟關 係;信貸風險的影響不會影響經濟關 係引致的價值變動;及對沖關係的對 沖比率與實體實際對沖對沖項目的數 量及實體實際使用以對沖對沖項目數 量的對沖項目數量所引致者相同。然 而,該項指定不會反映將導致對沖失 效(無論確認與否)的對沖項目與對沖 工具間的比重失衡,從而導致會計處 理結果與對沖會計處理目的不一致。





# 2.4 SUMMARY OF SIGNIFICANT **ACCOUNTING POLICIES** (continued)

**Derivative financial instruments** (continued)

Initial recognition and subsequent measurement (continued) For the purpose of hedge accounting, hedges are classified as:

- fair value hedges when hedging the exposure to changes in the fair value of a recognised asset or liability or an unrecognised firm commitment; or
- cash flow hedges when hedging the exposure to variability in cash flows that is either attributable to a particular risk associated with a recognised asset or liability or a highly probable forecast transaction, or a foreign currency risk in an unrecognised firm commitment: or
- hedges of a net investment in a foreign operation.

#### Fair value hedges

The gain or loss on the hedging instrument shall be recognised in profit or loss (or other comprehensive income, if the hedging instrument hedges an equity instrument for which an entity has elected to present changes in fair value in other comprehensive income).

For fair value hedges relating to items carried at amortised cost, the adjustment to carrying value is amortised through the consolidated statement of profit or loss over the remaining term of the hedge using the effective interest rate method. Effective interest rate amortisation may begin as soon as an adjustment exists and shall begin no later than when the hedged item ceases to be adjusted for changes in its fair value attributable to the risk being hedged. If the hedged item is derecognised, the unamortised fair value is recognised immediately in the consolidated statement of profit or loss.

The hedging gain or loss on the hedged item shall adjust the carrying amount of the hedged item (if applicable) and be recognised in profit or loss. If the hedged item is a financial asset (or a component thereof) that is measured at fair value through profit or loss, the hedging gain or loss on the hedged item shall be recognised in profit or loss. However, if the hedged item is an equity instrument for which an entity has elected to present changes in fair value in other comprehensive income, those amounts shall remain in other comprehensive income.

# 2.4 重大會計政策概要(續)

衍生金融工具(續)

初始確認及其後計量(續)

就對沖會計而言,對沖分為:

- 公允值對沖,即對沖某項已確認資產 或負債的公允值變動風險或某項未確 認已承諾承擔;或
- 現金流量對沖,即對沖現金流量變動 風險,該風險屬某項已確認資產或負 債或某項很可能發生的預計交易相關 特定風險,或未確認的已承諾承擔的 外匯風險;或
- 對沖於海外業務的投資淨額。

#### 公允值對沖

對沖工具的收益或虧損將於損益(或其他全 面收益,倘對沖工具對沖實體選取以於其他 全面收益呈列公允值變動的權益工具)確認。

就與按攤銷成本列賬的項目相關的公允值對 沖而言, 賬面值調整會透過綜合損益表在剩 餘期間以有效利率法攤銷。有效利率攤銷可 能於調整出現時立即開始,且不得遲於對沖 項目不再調整與對沖風險相關的公允值變動 時。倘對沖項目獲解除確認,未攤銷公允值 會即時於綜合損益表確認。

對沖項目的對沖收益或虧損將調整對沖項目 的賬面值(如適用),並於損益確認。倘對沖 項目為以公允值計量而其變動於損益確認的 金融資產(或其組成部分),則對沖項目的對 沖收益或虧損於損益確認。然而,倘對沖項 目為實體選取以於其他全面收益呈列公允值 變動的權益工具,則該等金額將仍於其他全 面收益內確認。



# 2.4 SUMMARY OF SIGNIFICANT **ACCOUNTING POLICIES** (continued)

**Derivative financial instruments** (continued)

## Fair value hedges (continued)

When a hedged item is an unrecognised firm commitment (or a component thereof), the cumulative change in the fair value of the hedged item subsequent to its designation is recognised as an asset or a liability with a corresponding gain or loss recognised in profit or loss.

#### Cash flow hedges

The separate component of equity associated with the hedged item (cash flow hedge reserve) is adjusted to the lower of the following (in absolute amounts): (i) the cumulative gain or loss on the hedging instrument from inception of the hedge: and (ii) the cumulative change in fair value (present value) of the hedged item (i.e. the present value of the cumulative change in the hedged expected future cash flows) from inception of the hedge.

The portion of the gain or loss on the hedging instrument that is determined to be an effective hedge (i.e. the portion that is offset by the change in the cash flow hedge reserve calculated in accordance with above mentioned shall be recognised in other comprehensive income.

Amounts recognised in other comprehensive income are transferred to the consolidated statement of profit or loss when the hedged transaction affects profit or loss, such as when hedged financial income or financial expense is recognised or when a forecast sale occurs. Where the hedged item is the cost of a non-financial asset or non-financial liability, the amounts recognised in other comprehensive income are transferred to the initial carrying amount of the non-financial asset or non-financial liability.

Where the hedged item is the cost of a non-financial asset or non-financial liability, the amounts recognised in other comprehensive income are transferred to the consolidated statement of profit or loss in the same period or periods during which the asset acquired or liability assumed affects the consolidated statement of profit or loss.

# 2.4 重大會計政策概要(續)

## 衍生金融工具(續)

#### 公允值對沖(續)

當對沖項目為未確認已承諾承擔(或其組成 部分),對沖項目於指定後的公允值累計變 動確認為資產或負債,而相關收益或虧損於 損益確認。

#### 現金流量對沖

有關對沖項目(現金流量對沖儲備)的權益的 獨立部分為下列兩項的絕對額中較低者:(i) 對沖工具對沖期開始的累計收益或虧損;及 (ii)對沖期項目自對沖期開始的公允值(現值) 累計變動(即對沖預期未來現金流量累計變 動的現值)。

確定為有效對沖的對沖工具的收益或虧損部 分(即被按上述計算的現金流量對沖儲備變 動所抵銷的部分)須於其他全面收益內確認。

倘對沖交易影響損益,例如當對沖財務收入 或財務開支獲確認時或當預期銷售發生時, 於其他全面收益確認的金額會轉撥至綜合損 益賬。倘對沖項目為非金融資產或非金融負 债的成本,於其他全面收益確認的金額會轉 撥至非金融資產或非金融負債的初步賬面 值。

倘對沖項目為非金融資產或非金融負債的成 本,則於同期或所收購資產或所承擔負債影 響綜合損益的期間內,於其他全面收益確認 的金額則轉撥至綜合損益賬。





# 2.4 SUMMARY OF SIGNIFICANT **ACCOUNTING POLICIES** (continued)

#### **Derivative financial instruments** (continued)

## Cash flow hedges (continued)

If the hedging instrument expires or is sold, terminated or exercised without replacement or rollover (as part of the hedging strategy), or when the hedge no longer meets the criteria for hedge accounting, the amounts previously recognised in other comprehensive income remain in hedging reserve until the forecast transaction occurs or the foreign currency firm commitment is met.

## Current versus non-current classification

Derivative instruments that are not designated as effective hedging instruments are classified as current or non-current or separated into current and non-current portions based on an assessment of the facts and circumstances (i.e., the underlying contracted cash flows).

- Where the Group expects to hold a derivative as an economic hedge (and does not apply hedge accounting) for a period beyond 12 months after the end of the reporting period, the derivative is classified as noncurrent (or separated into current and non-current portions) consistently with the classification of the underlying item.
- Embedded derivatives that are not closely related to the host contract are classified consistently with the cash flows of the host contract.
- Derivative instruments that are designated as, and are effective hedging instruments, are classified consistently with the classification of the underlying hedged item. The derivative instruments are separated into current portions and non-current portions only if a reliable allocation can be made.

# **Treasury shares**

Own equity instruments which are reacquired and held by the Company or the Group (treasury shares) are recognised directly in equity at cost. No gain or loss is recognised in the consolidated statement of profit or loss on the purchase, sale, issue or cancellation of the Group's own equity instruments.

# 2.4 重大會計政策概要(續)

## 衍生金融工具(續)

#### 現金流量對沖(續)

倘對沖工具屆滿或被出售、終止或行使而 未被取代或作出再投資(作為對沖策略的一 部分),或當對沖不再滿足對沖會計法基準 時,先前於其他全面收益確認的金額仍於對 沖儲備內保留, 直至出現預期交易或滿足外 幣已承諾承擔時為止。

## 流動與非流動分類

並無指定為有效對沖工具的衍生工具乃根據 對事實及情況的評估(即相關合約現金流量) 分類為流動或非流動,或單獨列為流動及非 流動部分。

- 當本集團預期持有衍生工具作為經濟 對沖(而並無應用對沖會計處理方法) 至超過報告期結束後十二個月期間, 該衍生工具乃與相關項目的分類一致 分類為非流動(或拆分列為流動及非流 動部分)。
- 與主合約並非密切聯繫的嵌入式衍生 工具乃與主合約的現金流量一致分類。
- 指定為及為有效對沖工具的衍生工具 乃與相關對沖項目的分類一致分類。 衍生工具僅於可作出可靠分配時拆分 列為流動部分及非流動部分。

## 庫存股份

重新購入並由本公司或本集團持有的本身股 本工具(庫存股份)按成本直接在權益中確 認。概無就購買、銷售、發行或註銷本集團 本身股本工具而於綜合損益表內確認收益或 虧損。



# 2.4 SUMMARY OF SIGNIFICANT ACCOUNTING POLICIES (continued)

## **Biological assets**

## **Dairy cows**

Dairy cows, including milkable cows, heifers and calves, are measured on initial recognition and at the end of the reporting period at their fair value less costs to sell, with any resultant gain or loss recognised in the consolidated statement of profit or loss for the year in which it arises. Costs to sell are the incremental costs directly attributable to the disposal of an asset, mainly transportation cost and excluding finance costs and income taxes. The fair value of dairy cows is determined based on their present location and condition and is determined independently by a professional valuer.

The feeding costs and other related costs including the depreciation charge, utilities cost and consumables incurred for the raising of heifers and calves are capitalised, until such time as the heifers and calves begin to produce milk.

## Agricultural produce

#### Milk

Agricultural produce represents milk. Milk is recognised at the point of harvest at its fair value less costs to sell. The fair value of milk is determined based on market prices in the local area.

#### **Inventories**

Inventories are stated at the lower of cost and net realisable value.

Costs incurred in bringing each product to its present location and conditions are accounted for as follows:

Raw cost on a weighted average basis; materials

Finished cost of direct materials and labour and a goods proportion of manufacturing overheads based on the normal operating capacity on a weighted average basis.

Net realisable value is the estimated selling price less any estimated costs to be incurred to completion and disposal.

# 2.4 重大會計政策概要(續)

## 生物資產

#### 乳牛

乳牛(包括奶牛、小母牛及小牛)於初步確認 時及報告期末按公允值減銷售成本計量,所 得收益或虧損於產生年度在綜合損益表內確 認。銷售成本為出售資產直接應佔的增量成 本(主要為運輸成本,融資成本及所得稅除 外)。乳牛的公允值由專業估值師按其目前 所處位置及狀況獨立釐定。

飼養成本及其他相關成本(包括飼養小母牛 及小牛所產生的折舊開支、水電成本及消耗 品)乃撥充資本,直至小母牛及小牛開始產 奶為止。

#### 農產品

#### 牛奶

農產品指牛奶。牛奶於出產時按公允值減銷 售成本確認。牛奶的公允值按當地市價釐 定。

## 存貨

存貨以其成本值與可變現淨值兩者中的較低 數額列賬。

將各產品運至現址並達致現狀產生的成本的 會計處理方法如下:

原材料 成本(按加權平均法計算);

成品 直接材料及直接人工成本, 以及根據正常運作量比例計 算的生產經常費用(按加權 平均法計算)。

可變現淨值按估計售價減去完工及銷售所需 的任何估計成本釐定。





# 2.4 SUMMARY OF SIGNIFICANT **ACCOUNTING POLICIES** (continued)

## Cash and cash equivalents

For the purpose of the consolidated statement of cash flows, cash and cash equivalents comprise cash on hand and demand deposits, and short term highly liquid investments that are readily convertible into known amounts of cash, are subject to an insignificant risk of changes in value, and have a short maturity of generally within three months when acquired, less bank overdrafts which are repayable on demand and form an integral part of the Group's cash management.

For the purpose of the consolidated statement of financial position, cash and cash equivalents comprise cash on hand and at banks, including term deposits, and assets similar in nature to cash, which are not restricted as to use.

#### **Provisions**

A provision is recognised when a present obligation (legal or constructive) has arisen as a result of a past event and it is probable that a future outflow of resources will be required to settle the obligation, provided that a reliable estimate can be made of the amount of the obligation.

When the effect of discounting is material, the amount recognised for a provision is the present value at the end of the reporting period of the future expenditures expected to be required to settle the obligation. The increase in the discounted present value amount arising from the passage of time is included in finance costs in the consolidated statement of profit or loss.

A contingent liability recognised in a business combination is initially measured at its fair value. Subsequently, it is measured at the higher of (i) the amount that would be recognised in accordance with the general guidance for provisions above; and (ii) the amount initially recognised less, when appropriate, cumulative amortisation recognised in accordance with the guidance for revenue recognition.

# 2.4 重大會計政策概要(續)

## 現金及現金等價物

就綜合現金流量表而言,現金及現金等價物 包括手頭現金及活期存款以及可隨時轉換為 已知數額現金、價值變動風險極微及一般自 購入後三個月內到期的短期高流動性投資, 扣減須應要求償還及構成本集團現金管理不 可分割部分的銀行诱支。

就綜合財務狀況表而言,現金及現金等價物 包括用途不受限制的手頭現金及銀行存款 (包括定期存款)及與現金性質相似的資產。

#### 撥備

若因過往事項而現時有法定或推定債務,而 且可能需要有資源外流以償付這些債務, 且惟能對債務數額作出可靠估計,便確認撥

倘折現影響重大,則確認的撥備額為預期需 用作償還債務的未來支出於報告期末的現 值。因時間流逝而增加的折現現值,列作融 資成本計入綜合損益表。

於業務合併中確認的或然負債按其公允值初 步計量。其後以(i)根據上述計提準備的一般 原則確認的金額;及(ii)初始確認金額扣減按 照收入確認原則確認的累計攤銷金額(如適 用)中較高者計量。



# 2.4 SUMMARY OF SIGNIFICANT ACCOUNTING POLICIES (continued)

#### Income tax

Income tax comprises current and deferred tax. Income tax relating to items recognised outside profit or loss is recognised outside profit or loss, either in other comprehensive income or directly in equity.

#### **Current income tax**

Current tax assets and liabilities are measured at the amount expected to be recovered from or paid to the taxation authorities, based on tax rates (and tax laws) that have been enacted or substantively enacted by the end of the reporting period, taking into consideration interpretations and practices prevailing in the countries in which the Group operates.

#### Deferred income tax

Deferred tax is provided, using the liability method, on all temporary differences at the end of the reporting period between the tax bases of assets and liabilities and their carrying amounts for financial reporting purposes.

Deferred tax liabilities are recognised for all taxable temporary differences, except:

- when the deferred tax liability arises from the initial recognition of goodwill or an asset or liability in a transaction that is not a business combination and, at the time of the transaction, affects neither the accounting profit nor taxable profit or loss; and
- in respect of taxable temporary differences associated with investments in subsidiaries, associates and joint ventures, when the timing of the reversal of the temporary differences can be controlled and it is probable that the temporary differences will not reverse in the foreseeable future.

# 2.4 重大會計政策概要(續)

#### 所得税

所得税包括即期及遞延税項。損益賬外確認 的相關所得税項目,計入損益賬外的其他全 面收益或直接計入權益。

## 即期所得税

即期税項資產及負債乃根據於報告期末已頒 佈或實質上已頒佈的税率(及税法)按預期 可收回的數額或支付予稅務機關數額計算, 並考慮本集團經營所在國家的現行詮釋及慣 例。

## 遞延所得税

於報告期末的資產及負債的税基與其就財務 報告而言的賬面值之間的所有暫時性差異, 須按債務法計提遞延税項撥備。

所有應課税暫時性差異均會確認遞延税項負 債,惟下列各項除外:

- 倘遞延税項負債產生自於商譽或非業 務合併交易中資產或負債的初始確 認,且於交易時對會計利潤或應課稅 利潤或虧損均無影響;及
- 對於涉及子公司、聯營公司及合營企 業的投資的應課税暫時性差異,倘可 以控制撥回暫時性差異的時間,且該 暫時性差異在可預見的將來很可能不 會撥回。





# 2.4 SUMMARY OF SIGNIFICANT ACCOUNTING POLICIES (continued)

Income tax (continued)

## Deferred income tax (continued)

Deferred tax assets are recognised for all deductible temporary differences, the carryforward of unused tax credits and any unused tax losses. Deferred tax assets are recognised to the extent that it is probable that taxable profit will be available against which the deductible temporary differences, the carryforward of unused tax credits and unused tax losses can be utilised, except:

- when the deferred tax asset relating to the deductible temporary differences arises from the initial recognition of an asset or liability in a transaction that is not a business combination and, at the time of the transaction, affects neither the accounting profit nor taxable profit or loss; and
- in respect of deductible temporary differences associated with investments in subsidiaries, associates and joint ventures, deferred tax assets are only recognised to the extent that it is probable that the temporary differences will reverse in the foreseeable future and taxable profit will be available against which the temporary differences can be utilised.

The carrying amount of deferred tax assets is reviewed at the end of each reporting period and reduced to the extent that it is no longer probable that sufficient taxable profit will be available to allow all or part of the deferred tax asset to be utilised. Unrecognised deferred tax assets are reassessed at the end of each reporting period and are recognised to the extent that it has become probable that sufficient taxable profit will be available to allow all or part of the deferred tax asset to be recovered.

Deferred tax assets and liabilities are measured at the tax rates that are expected to apply to the period when the asset is realised or the liability is settled, based on tax rates (and tax laws) that have been enacted or substantively enacted by the end of the reporting period.

Deferred tax assets and deferred tax liabilities are offset if a legally enforceable right exists to set off current tax assets against current tax liabilities and the deferred taxes relate to the same taxable entity and the same taxation authority.

# 2.4 重大會計政策概要(續)

## 所得税(續)

#### 遞延所得税(續)

對於所有可扣減暫時性差異及結轉的未用稅 項抵免及未用税項虧損,若日後有可能出現 應課税利潤,可用以抵扣該等可扣減暫時性 差異、結轉的未用税項抵免及未用税項虧損 的,則遞延税項資產一律確認入賬,惟下列 各項除外:

- 倘若有關可扣減暫時性差異的遞延税 項資產的起因,是產生於非業務合併 交易中資產或負債的初始確認,而且 在交易時,對會計利潤或應課稅利潤 或虧損均無影響;及
- 對於涉及子公司、聯營公司及合營企 業的投資的可扣減暫時性差異,只 有在暫時性差異有可能在可預見將來 撥回,而且日後有可能出現應課税利 潤,可用以抵扣該等暫時性差異時, 方會確認遞延税項資產。

遞延税項資產的賬面值,在各自報告期末予 以審閱。若不再可能有足夠應課税利潤用以 抵扣遞延税項資產的全部或部分金額,則扣 減遞延税項資產賬面值。並無確認的遞延税 項資產,在各自報告期末重新評估,若可能 有足夠應課税利潤可供收回全部或部分遞延 税項資產,則予確認。

變現資產或清償負債的期間預期適用的稅 率,會用作計量遞延税項資產及負債,並以 報告期末已經頒佈或實質上已經頒佈的税率 (及税法)為基準。

倘存在法律上可強制執行的權利,藉以用即 期税項資產抵銷即期税項負債,而遞延税項 與同一應課税實體及同一税務當局相關,則 遞延税項資產及遞延税項負債相互抵銷。



# 2.4 SUMMARY OF SIGNIFICANT ACCOUNTING POLICIES (continued)

## **Government grants**

#### Grants relating to biological assets

An unconditional government grant related to a biological asset measured at its fair value less costs to sell is recognised in the consolidated statement of profit or loss when, and only when, the government grant becomes receivable. If a government grant related to a biological asset measured at its fair value less costs to sell is conditional, the Group recognises the government grant in the consolidated statement of profit or loss when, and only when, the conditions attaching to the government grant are met.

## Other grants

Government grants are recognised at their fair value where there is reasonable assurance that the grant will be received and all attaching conditions will be complied with. When the grant relates to an expense item, it is recognised as income on a systematic basis over the periods that the costs, which it is intended to compensate, are expensed.

Where the grant relates to an asset, the fair value is credited to a deferred income account and is released to the consolidated statement of profit or loss over the expected useful life of the relevant asset by equal annual instalments or deducted from the carrying amount of the asset and released to the consolidated statement of profit or loss by way of a reduced depreciation charge.

Where the Group receives grants of non-monetary assets, the grants are recorded at the fair value of the non-monetary assets and released to the consolidated statement of profit or loss over the expected useful lives of the relevant assets by equal annual instalments.

# 2.4 重大會計政策概要(續)

## 政府補助金

## 與生物資產有關的補助金

與按公允值減銷售成本計量的生物資產有關 的無條件政府補助金於(及只會於)預期可收 到時在綜合損益表確認。倘與按公允值減銷 售成本計量的生物資產有關的政府補助金為 有條件,本集團則於(及只會於)符合該政府 補助金的附帶條件時在綜合損益表確認該政 府補助金。

#### 其他補助金

倘有相當把握將會收到補助金及將符合所有 附帶條件時,政府補助金即按公允值確認入 賬。若補助金與支出項目有關,即於所擬補 償的成本的支銷期間內有系統地確認為收 入。

倘補助金與資產有關,即將其公允值計入遞 延收益賬戶,並於有關資產的預計可使用年 期內,以等額年金調撥往綜合損益表或從資 產賬面值中扣減並以經扣減折舊開支調撥往 綜合損益表。

倘本集**国**收取非貨幣資產補助,此補助按非 貨幣資產的公允值入賬,並於有關資產的預 計可使用年期內,以等額年金調撥往綜合損 益表。





# 2.4 SUMMARY OF SIGNIFICANT ACCOUNTING POLICIES (continued)

Government grants (continued)

## Other grants (continued)

Where the Group receives government loans granted with no or at a below-market rate of interest for the construction of a qualifying asset, the initial carrying amount of the government loans is determined using the effective interest rate method, as further explained in the accounting policy for "Financial liabilities" above. The benefit of the government loans granted with no or at a below-market rate of interest, which is the difference between the initial carrying value of the loans and the proceeds received, is treated as a government grant and released to the consolidated statement of profit or loss over the expected useful life of the relevant asset by equal annual instalments.

## Revenue recognition

Revenue is recognised when it is probable that the economic benefits will flow to the Group and when the revenue can be measured reliably, on the following bases:

## Sale of goods

Revenue is recognised when the significant risks and rewards of ownership of the goods have been transferred to the buyer, provided that the Group maintains neither managerial involvement to the degree usually associated with ownership, nor effective control over the goods sold.

#### Rental income

Revenue is recognised on a time proportion basis over the lease terms.

#### Interest income

Revenue is recognised as interest accrues using the effective interest method by applying the rate that exactly discounts estimated future cash receipts over the expected life of the financial instrument or a shorter period, when appropriate, to the net carrying amount of the financial asset.

# 2.4 重大會計政策概要(續)

## 政府補助金(續)

#### 其他補助金(續)

當本集團因興建合資格資產而收取無息或低 於市場利率的政府貸款,則政府貸款的初步 賬面值採用實際利率法釐定(上文有關「金融 負債」的會計政策中有進一步解釋)。所授出 無息或低於市場利率的政府貸款的利益(即 貸款的初步賬面值與所收取款項的差額)視 為政府補助金並於有關資產的預計可使用年 期內,以等額年金調撥往綜合損益表。

#### 收入確認

收入於經濟利益很可能流入本集團及能夠可 靠地計量時按下列準則確認入賬:

## 貨品銷售

當貨品所有權附帶的重大風險及回報轉給買 家,且本集團不再對所售貨品具有通常與所 有權有關的管理權,亦無實際控制權時即確 認收入。

## 租金收入

收入按租期時間比例確認。

# 利息收入

在利息產生時確認利息收入,採用實際利率 法計算,該比率為將金融工具估計未來收回 現金按金融工具的估計年期或更短期間(如 適用)折現至金融資產賬面淨值的折現率。



# 2.4 SUMMARY OF SIGNIFICANT ACCOUNTING POLICIES (continued)

Revenue recognition (continued)

#### **Dividends**

Revenue is recognised when the shareholders' right to receive the payment has been established.

## **Employee benefits**

#### **Retirement benefits**

The Group's subsidiaries operating in the People's Republic of China except for Hong Kong and Macau ("Mainland China") participate in a central defined contribution retirement benefit plan managed by the local municipal government in the locations in which they operate. Contributions are made based on a percentage of the companies' payroll costs and are charged to the consolidated statement of profit or loss as they become payable in accordance with the rules of the central defined contribution retirement benefit plan.

The Company also participates in the defined contribution Mandatory Provident Fund retirement benefit scheme (the "MPF Scheme") in Hong Kong under the Mandatory Provident Fund Schemes Ordinance for its employees. Contributions are made based on a percentage of the employees' basic salaries and are charged to the consolidated statement of profit or loss as they become payable in accordance with the rules of the MPF Scheme. The assets of the MPF Scheme are held separately from those of the Group in an independently administered fund. The Group's employer contributions vest fully with the employees when contributed into the MPF Scheme.

## **Share-based payments**

The Company operates a share option scheme and share award scheme for the purpose of providing incentives and rewards to eligible participants who contribute to the success of the Group's operations. Employees (including directors) of the Group receive remuneration in the form of share-based payments, whereby employees render services as consideration for equity instruments ("equity-settled transactions").

# 2.4 重大會計政策概要(續)

## 收入確認(續)

#### 股息

股東收取款項的權利得以確立時確認收入。

#### 僱員福利

## 退休福利

本集團在中華人民共和國(香港及澳門除外) (「中國大陸」)營運的子公司,參與其營業所 在地的地方政府管理的中央界定供款退休福 利計劃,有關供款乃根據公司薪金費用的某 百分比計算,並根據中央界定供款退休福利 計劃的規則,應付時在綜合損益表內支銷。

本公司亦根據強制性公積金計劃條例就其僱 員參與香港一項界定供款強制性公積金退休 福利計劃(「強積金計劃」)。供款乃根據僱員 基本薪金的某個百分比計算,並根據強積金 計劃的規則,應付時在綜合損益表內支銷。 強積金計劃的資產乃以獨立於本集團的一項 獨立管理的基金持有。本集團就強積金計劃 作出僱主供款時,供款全數歸屬僱員。

#### 以股份為基礎的支付

本公司採納一項購股權計劃及股票獎勵計 劃,藉此對本集團業務有貢獻的合資格參與 者作出鼓勵及獎賞。本集團僱員(包括董事) 會收取以股份為基礎的支付形式的酬金,而 僱員會提供服務作為換取股本工具的代價 (「股權結算交易 |)。





# 2.4 SUMMARY OF SIGNIFICANT ACCOUNTING POLICIES (continued)

**Employee benefits** (continued)

#### Share-based payments (continued)

The cost of equity-settled transactions with employees is measured by reference to the fair value at the date on which they are granted. The fair value is determined by an external valuer using a binomial model, further details of which are given in notes 41 and 42 to the financial statements.

The cost of equity-settled transactions is recognised in employee benefit expense, together with a corresponding increase in equity, over the period in which the performance and service conditions are fulfilled. The cumulative expense recognised for equity-settled transactions at the end of each reporting period until the vesting date reflects the extent to which the vesting period has expired and the Group's best estimate of the number of equity instruments that will ultimately vest. The charge or credit to the consolidated statement of profit or loss for a period represents the movement in the cumulative expense recognised as at the beginning and end of that period.

Service and non-market performance conditions are not taken into account when determining the grant date fair value of awards, but the likelihood of the conditions being met is assessed as part of the Group's best estimate of the number of equity instruments that will ultimately vest. Market performance conditions are reflected within the grant date fair value. Any other conditions attached to an award, but without an associated service requirement, are considered to be nonvesting conditions. Non-vesting conditions are reflected in the fair value of an award and lead to an immediate expensing of an award unless there are also service and/or performance conditions.

For awards that do not ultimately vest because non-market performance and/or service conditions have not been met. no expense is recognised. Where awards include a market or non-vesting condition, the transactions are treated as vesting irrespective of whether the market or non-vesting condition is satisfied, provided that all other performance and/or service conditions are satisfied.

# 2.4 重大會計政策概要(續)

## 僱員福利(續)

## 以股份為基礎的支付(續)

與僱員進行的股權結算交易乃參考授出權利 當日的公允值計算成本。公允值乃由外聘估 值師按二項式計價模式釐定(詳情見財務報 表附註41及42)。

股權結算交易的成本連同權益的相應增加會 於業績及服務條件達到的期間內於僱員福利 費用內確認。歸屬日之前的各報告期末就股 權結算交易確認的累計支出反映歸屬期屆滿 的部分以及本集團對最終將歸屬的股本工具 數目的最佳估計。期間內於綜合損益表扣除 或計入的數額指於該期間初及終已確認累計 支出的變動。

釐定獎勵的授出日期公允值時並不計及服務 和非市況表現條件,但將評估條件獲達成的 機會率,作為本集團對最終將歸屬的股權工 具數目的最佳估計一部分。市況表現條件在 授出日期公允值內反映。在一項獎勵上附加 但不設相關服務要求的任何其他條件被視為 非歸屬條件。非歸屬條件在一項獎勵的公允 值內反映,並導致一項獎勵的即時支銷,除 非同時有其他服務及/或表現條件。

對因非市場表現及/或服務條件未達成而最 終未有歸屬的獎勵而言,將不會確認開支。 如獎勵附帶市況或非歸屬條件,則該情況下 不論是否達到該市況或非歸屬條件,該交易 均會視作歸屬處理,惟其他所有業績及/或 服務條件必須達成。



# 2.4 SUMMARY OF SIGNIFICANT ACCOUNTING POLICIES (continued)

## **Employee benefits** (continued)

#### Share-based payments (continued)

Where the terms of an equity-settled award are modified, as a minimum an expense is recognised as if the terms had not been modified, if the original terms of the award are met. In addition, an expense is recognised for any modification that increases the total fair value of the share-based payments, or is otherwise beneficial to the employee as measured at the date of modification.

Where an equity-settled award is cancelled, it is treated as if it had vested on the date of cancellation, and any expense not yet recognised for the award is recognised immediately. This includes any award where non-vesting conditions within the control of either the Group or the employee are not met. However, if a new award is substituted for the cancelled award, and is designated as a replacement award on the date that it is granted, the cancelled and new awards are treated as if they were a modification of the original award, as described in the previous paragraph.

The dilutive effect of outstanding options is reflected as additional share dilution in the computation of earnings per share.

## **Borrowing costs**

Borrowing costs directly attributable to the acquisition, construction or production of qualifying assets, i.e., assets that necessarily take a substantial period of time to get ready for their intended use or sale, are capitalised as part of the cost of those assets. The capitalisation of such borrowing costs ceases when the assets are substantially ready for their intended use or sale. Investment income earned on the temporary investment of specific borrowings pending their expenditure on qualifying assets is deducted from the borrowing costs capitalised. All other borrowing costs are expensed in the period in which they are incurred. Borrowing costs consist of interest and other costs that an entity incurs in connection with the borrowing of funds.

Where funds have been borrowed generally, and used for the purpose of obtaining qualifying assets, a capitalisation rate has been applied to the expenditure on the individual assets.

# 2.4 重大會計政策概要(續)

## 僱員福利(續)

## 以股份為基礎的支付(續)

股權結算報酬條款修訂時,倘報酬的原條款 達到,需按條款並無進行修訂的情形確認最 少的支出。此外,倘任何修訂導致於修訂日 期所計量的以股份為基礎的支付的總公允值 增加或以其他方式令僱員受惠,則所產生的 任何額外支出予以確認。

股權結算報酬註銷時,視作報酬於註銷當日 已經歸屬,而報酬尚未確認的任何支出會即 時確認。此包括本集團或僱員並未達致其可 控制的非歸屬條件的任何報酬。然而,倘註 銷的報酬有任何替代的新報酬,並指定為授 出當日的替代報酬,則該項註銷及新報酬會 如上段所述被視為對原有報酬的修訂處理。

尚未行使購股權的攤薄影響應通過計算每股 盈利時的額外股份攤薄反映。

# 借貸成本

若借貸成本直接屬於購買、興建或生產合資 格資產(即需要相當長時間才可擬定用途或 出售的資產),即撥充資本作為該等資產成 本的一部分,而當相關資產大致達到擬定用 徐或出售時,即不再把該等借貸成本撥充資 本。用以支付合資格資產的特定借款的臨時 投資所賺取的投資收益從撥充資本的借貸成 本中扣除。所有其他借貸成本皆於產生期間 支銷。借貸成本包括利息及實體因資金借貸 而產生的其他成本。

倘資金屬一般借貸並用於取得合資格資產, 則個別資產開支將按比率撥作資本。





# 2.4 SUMMARY OF SIGNIFICANT ACCOUNTING POLICIES (continued)

#### **Dividends**

Final dividends are recognised as a liability when they are approved by the shareholders in a general meeting.

Interim dividends are simultaneously proposed and declared, because the Company's memorandum and articles of association grant the directors the authority to declare interim dividends. Consequently, interim dividends are recognised immediately as a liability when they are proposed and declared.

## Foreign currencies

Each entity in the Group determines its own functional currency based on the assessment of its specific facts and circumstances. The Company, established in the Cayman Islands, uses the Hong Kong dollar as its functional currency. As the Group mainly operates in Mainland China, RMB is used as the presentation currency of the Group. Foreign currency transactions recorded by the entities in the Group are initially recorded using their respective functional currency rates prevailing at the dates of the transactions. Monetary assets and liabilities denominated in foreign currencies are translated at the functional currency rates of exchange ruling at the end of the reporting period. Differences arising on settlement or translation of monetary items are recognised in the consolidated statement of profit or loss.

Differences arising on settlement or translation of monetary items are recognised in the consolidated statement of profit or loss with the exception of monetary items that are designated as part of the hedge of the Group's net investment of a foreign operation. These are recognised in other comprehensive income until the net investment is disposed of, at which time the cumulative amount is reclassified to the consolidated statement of profit or loss. Tax charges and credits attributable to exchange differences on those monetary items are also recorded in other comprehensive income.

# 2.4 重大會計政策概要(續)

期末股息於獲股東於股東大會上批准後確認 為負債。

由於本公司的組織章程大綱及細則授權董事 宣派中期股息,故中期股息同時建議及宣 派。因此,中期股息在建議及宣派時即時確 認為負債。

#### 外幣

本集團各實體按其特定事實及情況釐定其功 能貨幣。本公司於開曼群島成立,功能貨幣 為港元。由於本集團主要於中國大陸營業, 故使用人民幣為本集團的呈列貨幣。由本集 團實體記錄的外幣交易最初以交易當日各通 行功能貨幣匯率記錄入賬。以外幣列值的貨 幣性資產及負債,則按報告期末的適用功能 貨幣匯率換算。結算或換算貨幣項目產生的 差額於綜合損益表確認。

貨幣項目結算或換算產生的差額於綜合損益 表確認,惟指定對沖本集團海外業務投資 淨額一部分的貨幣項目除外。該等貨幣項目 於其他全面收益表確認,直至投資淨額獲出 售,屆時累計金額重新分類至綜合損益表。 就該等貨幣項目匯兑差額應佔税項支出及抵 免亦計入其他全面收益。



# 2.4 SUMMARY OF SIGNIFICANT ACCOUNTING POLICIES (continued)

## Foreign currencies (continued)

Non-monetary items that are measured in terms of historical cost in a foreign currency are translated using the exchange rates at the dates of the initial transactions. Non-monetary items measured at fair value in a foreign currency are translated using the exchange rates at the date when the fair value was measured. The gain or loss arising on translation of a non-monetary item measured at fair value is treated in line with the recognition of the gain or loss on change in fair value of the item (i.e., translation difference on the item whose fair value gain or loss is recognised in other comprehensive income or profit or loss is also recognised in other comprehensive income or profit or loss, respectively).

The functional currencies of certain entities comprising the Group are currencies other than RMB. As at the reporting date, the assets and liabilities of companies whose functional currency differs from the presentation currency are translated into RMB at the rates of exchange prevailing at the end of the reporting period and their statements of profit or loss are translated at the weighted average exchange rates for the reporting period.

The resulting exchange differences are recognised in other comprehensive income and accumulated in a separate component of equity. On disposal of a foreign operation, the component of other comprehensive income relating to that particular foreign operation is recognised in the consolidated statement of profit or loss.

For the purpose of the consolidated statement of cash flows, the cash flows of overseas subsidiaries are translated into RMB at the exchange rates ruling at the dates of the cash flows. Frequently recurring cash flows of overseas subsidiaries which arise throughout the year are translated into RMB at the weighted average exchange rates for the year.

# 2.4 重大會計政策概要(續)

#### 外幣(續)

以外幣列值及按歷史成本計量的非貨幣項 目,乃按最初進行交易當日的匯率換算。以 外幣列值及按公允值計量的非貨幣項目,須 按計量公允值當日的匯率換算。換算按公允 值計量的非貨幣項目而產生的收益或虧損, 按確認該項目的公允值變動的收益或虧損一 致的方法處理(即其他全面收益或損益表已 確認的項目的公允值收益或虧損,其換算差 額亦分別於其他全面收益或損益表確認)。

本集團旗下若干實體的功能貨幣為人民幣以 外的貨幣。於報告日期,倘公司的功能貨幣 與呈列貨幣不同,其資產及負債乃按報告期 末通行的匯率換算為人民幣,而損益表則按 該報告期間的加權平均匯率換算。

因此產生的匯兑差額乃於其他全面收益內確 認並於權益的一個獨立組成部分內累計。 出售外國業務時,與該特定外國業務有關的 其他全面收益的組成部分於綜合損益表內確 認。

就綜合現金流量表而言,海外子公司的現金 流量按產生現金流量當日的適用匯率換算為 人民幣。海外子公司全年經常產生的現金流 量則按當年的加權平均匯率換算為人民幣。





# SIGNIFICANT ACCOUNTING **JUDGEMENTS AND ESTIMATES**

The preparation of the Group's financial statements requires management to make judgements, estimates and assumptions that affect the reported amounts of revenues, expenses, assets and liabilities, and their accompanying disclosures, and the disclosure of contingent liabilities. Uncertainty about these assumptions and estimates could result in outcomes that could require a material adjustment to the carrying amounts of the assets or liabilities affected in the future.

#### **Judgements**

In the process of applying the Group's accounting policies, management has made the following judgements, apart from those involving estimations, which have the most significant effect on the amounts recognised in the financial statements:

## Withholding tax arising from the distribution of dividends

The Group's determination as to whether to accrue for withholding taxes arising from the distributions of dividends from certain subsidiaries according to the relevant tax jurisdictions is subject to judgement on the timing of the payment of the dividends or on whether certain companies of the Group is determined to be a Chinese resident enterprise by the PRC governing tax authorities in the future. Management considered that it is not probable that the Group's subsidiaries in PRC will distribute profits earned from 1 January 2008 to 31 December 2016 in the foreseeable future, and accordingly no provision for withholding tax was made in 2016. Where the final outcome of these matters is different from the amounts originally determined, the difference will impact the deferred tax provision in the period in which the differences realise.

# 重大會計判斷及估計

管理層於編製本集團的財務報表時,須對收 入、開支、資產及負債及其隨附披露事項, 以及或然負債的披露作出判斷、估計及假 設。由於該等假設及估計具有不確定性,可 能導致資產或負債的賬面值須於未來作出重 大調整。

#### 判斷

應用本集團的會計政策的過程中,管理層已 作出以下判斷(除涉及估值的項目外),乃對 財務報表內已確認金額構成最重大影響:

#### 分派股息產生的預扣税

本集團根據相關稅務機關的規定計提從若干 子公司分配股息所產生的預扣税,是否計提 取決於股息支付的時間或本集團的某些公司 在未來期間是否被中國政府稅務當局認定為 中國居民企業納税人。管理層認為在可預見 的未來,本集團的中國子公司不大可能分派 於二零零八年一月一日至二零一六年十二月 三十一日所賺取的利潤,因此二零一六年並 無計提額外預扣稅。倘該事件的最終結果與 當初釐定者不一樣,差異所產生的遞延税項 將在差異變現的當期計提。



# SIGNIFICANT ACCOUNTING JUDGEMENTS AND ESTIMATES (continued)

Judgements (continued)

## Operating lease commitments - Group as lessee

The Group has entered into commercial leases on certain machinery. The Group has determined, based on an evaluation of the terms and conditions of the arrangements, that it does not bear all the significant risks and rewards of ownership of these machinery and accounts for the contracts as operating leases.

#### **Estimation uncertainty**

The key assumptions concerning the future and other key sources of estimation uncertainty at the end of the reporting period, that have a significant risk of causing a material adjustment to the carrying amounts of assets and liabilities within the next financial year, are described below.

## Impairment of goodwill and trademarks with indefinite useful lives

The Group determines whether goodwill and trademarks with indefinite useful lives are impaired at least on an annual basis. This requires an estimation of the value in use of the cashgenerating unit (or group of cash-generating units) to which the goodwill and trademarks with indefinite useful lives are allocated. Estimating the value in use requires the Group to make an estimate of the expected future cash flows from the cash-generating unit (or group of cash-generating units) and also to choose a suitable discount rate in order to calculate the present value of those cash flows. Details of goodwill and trademarks with indefinite useful lives are given in note 21 to the financial statements.

# 3. 重大會計判斷及估計(續)

#### 判斷(續)

## 經營租賃承擔-本集團作為承租人

本集團已就若干機器訂立商業租約。本集團 根據對該等安排的條款及條件進行評估,已 決定不會承擔此等機器所有權的所有重大風 險及回報,並將合約歸類為經營租賃

#### 估計的不確定性

對未來事項的主要假設及於報告期末估計的 不確定性的其他主要來源(存有重大風險可 能導致資產及負債賬面值須於下一財政年度 內作出重大調整者)於下文論述。

## 商譽及無限年期商標減值

本集團每年最少一次釐定商譽及無限年期商 標是否減值。釐定商譽及無限年期商標是 否減值須估計獲分派商譽及無限年期商標的 現金產生單位或現金產生單位組別的使用價 值。估計使用價值時,本集團須估計預期來 自現金產生單位或現金產生單位組別之日後 現金流量,並挑選合適的折現率以計算該等 現金流量的現值。商譽及無限年期商標詳情 請參閱財務報表附註21。



# SIGNIFICANT ACCOUNTING JUDGEMENTS AND ESTIMATES (continued)

Estimation uncertainty (continued)

## Impairment of non-financial assets (other than goodwill and trademarks with indefinite useful lives)

The Group assesses whether there are any indicators of impairment for all non-financial assets at the end of each reporting period. Non-financial assets are tested for impairment when there are indicators that the carrying amounts may not be recoverable. An impairment exists when the carrying value of an asset or a cash-generating unit exceeds its recoverable amount, which is the higher of its fair value less costs of disposal and its value in use. The calculation of the fair value less costs of disposal is based on available data from binding sales transactions in an arm's length transaction of similar assets or observable market prices less incremental costs for disposing of the asset. When value in use calculations are undertaken, management must estimate the expected future cash flows from the asset or cash-generating unit and choose a suitable discount rate in order to calculate the present value of those cash flows.

## Business combinations and goodwill

When the Group completes a business combination, the identifiable assets acquired and the liabilities assumed are recognised at their fair value. Management estimation is required to determine the fair values of the assets acquired. the liabilities assumed, and the purchase consideration, and on the allocation of the purchase consideration to the identifiable assets and liabilities. The fair values of the identifiable assets acquired and the liabilities assumed are determined using valuation techniques including the discounted cash flow model. The inputs to these models are taken from observable market where possible, but where this is not feasible, a degree of judgement and estimation is required in establishing fair values. Management must estimate the expected future cash flows and discount rate in order to calculate the fair values.

# 重大會計判斷及估計(續)

估計的不確定性(續)

## 非金融資產(商譽及無限年期商標除外)減值

於每個報告期末,本集團評估所有非金融資 產是否存在任何減值跡象。倘跡象顯示非金 融資產的賬面值可能無法收回時,將對該等 資產進行減值測試。減值存在於當某一資產 或某一現金產生單位的賬面值超過其可收回 金額時,即其公允值減其銷售成本與其使用 價值的較高者。公允值減銷售成本的計算基 於在相似資產公平交易中,可獲得的具約束 性銷售交易信息或可觀察市場價格減處置該 資產的增量成本。計算使用價值時,管理層 須估計來自資產或現金產生單位的預期未來 現金流量, 並選擇合適的折現率, 以計算現 金流量的現值。

#### 業務合併及商譽

倘本集團完成業務合併,則所收購的可識別 資產及所承擔的負債按其公允值確認。釐定 所收購資產、所承擔負債、購買代價的公允 值,以及分配可識別資產及負債的購買代價 時須運用管理層估計。所收購的可識別資產 及所承擔的負債的公允值運用估值技術(包 括貼現現金流模式)釐定。此等模式所用數 據在可能情況下從可觀察市場取得,惟在不 可行情況下,則須作出判斷及估計以釐定公 允值。管理層須估計未來現金流量及折現率 以計算公允值。



# SIGNIFICANT ACCOUNTING JUDGEMENTS AND ESTIMATES (continued)

**Estimation uncertainty** (continued)

#### **Deferred tax assets**

Deferred tax assets are recognised for all deductible temporary differences and all unused tax losses to the extent that it is probable that taxable profit will be available against which the deductible temporary differences and the unused tax losses can be utilised. Significant management judgement is required to determine the amount of deferred tax assets that can be recognised, based upon the likely timing and level of future taxable profits, which affects the probability of utilisation and the tax rate to be used in the calculations. Details of deferred tax assets are contained in note 23 to the financial statements.

## Impairment of trade and other receivables

The Group determines the provision for impairment of trade and other receivables based on an assessment of the recoverability of the receivables. This assessment is based on the credit history of its customers and other debtors and the current market condition. Management reassesses the provisions at the end of each reporting period.

## **Share-based payments**

The Group measures the cost of equity-settled transactions with employees by reference to the fair value of the equity instruments at the date at which they are granted. Estimating fair value requires determining the most appropriate valuation model for a grant of equity instruments, which is dependent on the terms and conditions of the grant. This also requires determining the most appropriate inputs to the valuation model including the expected life of the option, volatility and dividend yield and making assumptions about them. Details of share-based payments are contained in notes 41 and 42 to the financial statements.

## Fair value of dairy cows

The Group's dairy cows are valued at fair value less costs to sell. The fair value of dairy cows is determined based on either the market-determined prices as at the end of the reporting period adjusted with reference to the species, age, growing condition, costs incurred and expected yield of the milk to reflect differences in characteristics and/or stages of growth of the dairy cows; or the present value of expected net cash flows from the dairy cows discounted at a current market-determined rate, when market-determined prices are unavailable; or the cost when appropriate. Any change in the estimates may affect the fair value of the dairy cows significantly. The independent qualified professional valuer and management review the assumptions and estimates periodically to identify any significant change in the fair value of dairy cows. Details of assumptions used are disclosed in note 24.

# 重大會計判斷及估計(續)

估計的不確定性(續)

#### 搋延税項資產

遞延税項資產就所有可扣減暫時性差異及所 有未用税項虧損加以確認,惟僅限於日後有 可能出現應課税利潤,可用以抵扣該等可扣 減暫時性差異及未用税項虧損的情況。釐定 可予確認的遞延税項資產金額時,須就會影 響可用作扣減的可能性及用於計算的税率的 日後應税利潤的大致時間及水平,作出重要 的管理層判斷。遞延税項資產的詳情請參閱 財務報表附註23。

## 應收賬款及其他應收款項減值

本集團按應收款項可收回程度的評估就應收 賬款及其他應收款項釐定減值撥備。該等 評估乃基於客戶及其他債務人的信貸紀錄及 現時市況。管理層於各報告期末重新評估撥 備。

## 以股份為基礎的支付

本集團計量與僱員的股權結算交易的成本時 乃參考權益工具授出當日的公允值。估算 公允值須釐定授出權益工具(視乎授出的條 款及條件)的最合適估值模式,亦須釐定估 值模式最適合的輸入數據,包括購股權的預 計年期、波動率及股息率,以及就此作出假 設。以股份為基礎的支付的詳情列於財務報 表附註41及42。

## 乳牛的公允值

本集團的乳牛乃按公允值減銷售成本後估 值。乳牛的公允值乃按報告期末的市場定價 釐定,並參考品種、年齡、生長狀況、所招 致成本及預期產奶量作出調整,以反映乳牛 的不同特點及/或生長階段;或如沒有市場 定價,則以來自乳牛的按現行市場利率貼現 的預期現金流量淨額的現值;或在適當情況 下按成本釐定。任何估計變動均可能顯著影 響乳牛的公允值。獨立合資格專業估值師及 管理層定期複核各項假設及估計,以識別乳 牛公允值的任何重大變動。所用假設詳情披 露於附註24。



## 4. OPERATING SEGMENT INFORMATION

For management purposes, the Group is organised into business units based on their products and services and has four reportable operating segments as follows:

- Liquid milk products segment manufacture and distribution of ultra-high temperature milk ("UHT milk"), milk beverages and yogurt;
- Ice cream products segment manufacture and distribution of ice cream:
- Milk powder products segment manufacture and distribution of milk powder; and
- Others segment principally the Group's cheese, plantbased nutrition product and trading business.

Management monitors the results of the Group's operating segments separately for the purpose of making decisions about resources allocation and performance assessment. Segment performance is evaluated based on reportable segment profit/(loss), which is a measure of adjusted profit/(loss) before tax from continuing operations. The adjusted profit/(loss) before tax from continuing operations is measured consistently with the Group's profit/(loss) before tax from continuing operations except that interest income, finance costs, share of profits of associates, income tax expense, as well as head office and corporate expenses are excluded from such measurement.

Segment assets exclude equity investments and other unallocated head office and corporate assets as these assets are managed on a group basis.

Segment liabilities exclude other unallocated head office and corporate liabilities as these liabilities are managed on a group basis.

Intersegment sales and transfers are transacted with reference to the selling prices used for sales made to third parties at the then prevailing market prices.

## 4. 經營分部資料

出於管理需要,本集團按產品及服務構組業 務單元,共有下列四個可報告經營分部:

- 液態奶產品分部-生產及經銷超高溫 滅菌奶(「UHT奶」)、乳飲料及酸奶;
- 冰淇淋產品分部-生產及經銷冰淇淋;
- 奶粉產品分部-生產及經銷奶粉;及
- 其他分部一主要為本集團奶酪、植物 基營養品及貿易業務。

管理層獨立監察本集團各經營分部的業績,以作出有關資源分配及表現評估的決策。分部表現乃根據可報告分部利潤/(虧損)(其為對來自持續經營業務的經調整稅前利潤/(虧損)的一種計量)予以評估。來自持續經營業務的經調整稅前利潤/(虧損)與本集團來自持續經營業務的稅前利潤/(虧損)計量方式一致,惟利息收入、融資成本、應佔聯營公司利潤、所得稅支出及總部及公司支出不包含於該計量內。

分部資產並不包括股本投資,以及其他不分 部的總部及公司資產,因為此等資產按集團 層面管理。

分部負債並不包括其他不分部的總部及公司 負債,因為此等負債按集團層面管理。

分部間銷售及轉讓乃參考以當時市價向第三 者銷售所採用的售價進行交易。



# 4. OPERATING SEGMENT INFORMATION

# 4. 經營分部資料(續)

Year ended 31 December 2016

截至二零一六年十二月三十一日止年度

|   |  | Liquid milk<br>products<br>液態奶產品<br>RMB'000<br>人民幣千元 | Ice cream<br>products<br>冰淇淋產品<br>RMB'000<br>人民幣千元 | Milk powder<br>products<br>奶粉產品<br>RMB'000<br>人民幣千元 | Others<br>其他<br>RMB'000<br>人民幣千元 | Total<br>總計<br>RMB'000<br>人民幣千元                            |
|---|--|--|--|---|----------------------------------|--|
| Segment revenue:<br>Sales to external customers<br>Intersegment sales   | <b>分部收入:</b><br>銷售予外部客戶<br>分部間銷售                           | 48,102,872<br>536,786                                | 2,179,940<br>128,143                               | 3,150,895<br>-                                      | 345,632<br>274,220               | 53,779,339<br>939,149                                      |
|   |  | 48,639,658   | 2,308,083  | 3,150,895   | 619,852                          | 54,718,488   |
| Reconciliation: Elimination of intersegment sales   | 調整:<br>對銷分部間銷售   |  |  |   |                                  | (939,149)  |
| Revenue from continuing operations  | 來自持續經營業務的收入  |  |  |   |                                  | 53,779,339   |
| Segment results Reconciliation: Interest income Finance costs Share of losses of associates Corporate and other unallocated expenses            | 分部業績<br>調整:<br>利息收入<br>融資成本<br>應佔聯營公司利潤<br>公司及其他<br>不分部支出  | 2,708,266  | (258,975)  | (2,724,266)   | (132,689)                        | (407,664)<br>477,844<br>(293,700)<br>(225,477)<br>(12,389) |
| Loss before tax from continuing operations Income tax expense   | 來自持續經營業務之<br>税前虧損<br>所得税支出                                 |  |  |   |                                  | (461,386)<br>(351,379)                                     |
| Loss for the year from continuing operations  | 來自持續經營業務之<br>本年虧損  |  |  |   |                                  | (812,765)  |
| Segment assets Reconciliation: Elimination of intersegment receivables Corporate and other unallocated assets Assets related to disposal groups | 分部資產<br>調整:<br>對銷分部間<br>應收款項<br>公司及其他<br>不分部資產<br>涉及處置組的資產 | 28,933,430   | 2,309,669  | 12,829,812  | 632,420                          | 44,705,331<br>(8,691,755)<br>12,895,713<br>215,138         |
| Total assets  | 總資產  |  |  |   |                                  | 49,124,427   |



# 4. OPERATING SEGMENT INFORMATION

# 4. 經營分部資料(續)

Year ended 31 December 2016

截至二零一六年十二月三十一日止年度

|   |   | Liquid milk<br>products<br>液態奶產品<br>RMB'000<br>人民幣千元 | Ice cream<br>products<br>冰淇淋產品<br>RMB'000<br>人民幣千元 | Milk powder<br>products<br>奶粉產品<br>RMB'000<br>人民幣千元 | Others<br>其他<br>RMB'000<br>人民幣千元 | Total<br>總計<br>RMB'000<br>人民幣千元 |
|---|---|--|--|---|----------------------------------|---------------------------------|
| Segment liabilities Reconciliation: Elimination of intersegment payables                                | <b>分部負債</b><br><i>調整</i> :<br>對銷分部間<br>應付款項 | 14,579,687   | 2,183,081  | 3,010,372   | 903,729                          | 20,676,869 (8,691,755)          |
| Corporate and other<br>unallocated liabilities<br>Liabilities related to<br>disposal groups             | 公司及其他不分部<br>負債<br>涉及處置組的<br>負債              |  |  |   |                                  | 11,627,733<br>7,852             |
| Total liabilities   | 總負債   |  |  |   |                                  | 23,620,699                      |
| Other segment information: Depreciation and amortisation Unallocated amounts                            | <b>其他分部資料</b> :<br>折舊及攤銷<br>不分部款項           | 1,178,533  | 130,095  | 195,193   | 34,671                           | 1,538,492<br>63,032             |
| Total depreciation and amortisation   | 折舊及攤銷總額                                     |  |  |   |                                  | 1,601,524                       |
| Capital expenditure Unallocated amounts   | 資本開支<br>不分部款項                               | 2,422,710  | 304,224  | 1,453,539   | 4,352                            | 4,184,825<br>167,663            |
| Total capital expenditure*  | 資本開支總額*                                     |  |  |   |                                  | 4,352,488                       |
| Impairment losses recognised in the consolidated statement of profit or loss Impairment losses reversed | 於綜合損益表確認的<br>減值虧損<br>於綜合損益表撥回的              | 102,113  | 5,801  | 2,338,850   | 2,129                            | 2,448,893                       |
| in the consolidated statement of profit or loss   | 減值虧損  | (14,125)   | (6,210)  | (216)   | (189)                            | (20,740)                        |
| Impairment losses recognised/<br>(reversed) in the consolidated<br>statement of profit or loss          | 於綜合損益表確認/(撥回)的減值虧損                          | 87,988   | (409)  | 2,338,634   | 1,940                            | 2,428,153                       |
| Unallocated amounts relating to share option scheme and share award scheme                              | 涉及購股權計劃及<br>股票獎勵計劃的<br>未分配款項                |  |  |   |                                  | 40,939                          |
| Total non-cash expenses relating to share option scheme and share award scheme                          | 涉及購股權計劃及<br>股票獎勵計劃的<br>非現金支出總額              |  |  |   |                                  | 40,939                          |



# 4. OPERATING SEGMENT INFORMATION

# 4. 經營分部資料(續)

Year ended 31 December 2015

截至二零一五年十二月三十一日止年度

|   |   | Liquid milk<br>products<br>液態奶產品<br>RMB'000<br>人民幣千元 | Ice cream<br>products<br>冰淇淋產品<br>RMB'000<br>人民幣千元 | Milk powder products 奶粉產品 RMB'000 人民幣千元 | Others<br>其他<br>RMB'000<br>人民幣千元 | Total<br>總計<br>RMB'000<br>人民幣千元                        |
|---|---|--|--|---|----------------------------------|--|
| Segment revenue: Sales to external customers Intersegment sales   | <b>分部收入</b> :<br>銷售予外部客戶<br>分部間銷售                         | 43,326,642<br>417,043                                | 2,141,192<br>188,830                               | 3,228,800<br>50,378                     | 329,882<br>236,331               | 49,026,516<br>892,582                                  |
|   |   | 43,743,685   | 2,330,022  | 3,279,178                               | 566,213                          | 49,919,098   |
| Reconciliation: Elimination of intersegment sales   | 調整:<br>對銷分部間銷售  |  |  |   |                                  | (892,582)  |
| Revenue from continuing operations  | 來自持續經營業務的收入   |  |  |   |                                  | 49,026,516   |
| Segment results Reconciliation: Interest income Finance costs Share of profits of associates Corporate and other unallocated expenses | 分部業績<br>調整:<br>利息收入<br>融資成本<br>應佔聯營公司利潤<br>公司及其他不分部<br>支出 | 3,166,684  | (235,084)  | (67,127)                                | (244,527)                        | 2,619,946<br>563,273<br>(318,634)<br>137,669<br>27,916 |
| Profit before tax from continuing operations Income tax expense   | 來自持續經營業務之<br>税前利潤<br>所得税支出                                |  |  |   |                                  | 3,030,170<br>(510,038)                                 |
| Profit for the year from continuing operations  | 來自持續經營業務之<br>本年利潤   |  |  |   |                                  | 2,520,132  |
| Segment assets Reconciliation:  | 分部資產<br><i>調整:</i>  | 26,601,192   | 1,896,127  | 14,331,373                              | 1,324,122                        | 44,152,814   |
| Elimination of intersegment receivables   | 對銷分部間<br>應收款項<br>公司及其他不分部                                 |  |  |   |                                  | (9,681,088)  |
| Corporate and other<br>unallocated assets<br>Assets related to disposal groups  | 公可及其他个分部<br>資產<br>涉及處置組的資產                                |  |  |   |                                  | 15,796,462<br>384,353                                  |
| Total assets  | 總資產   |  |  |   |                                  | 50,652,541   |



# 4. OPERATING SEGMENT INFORMATION

# 4. 經營分部資料(續)

Year ended 31 December 2015

截至二零一五年十二月三十一日止年度

|  |   | Liquid milk<br>products<br>液態奶產品<br>RMB'000<br>人民幣千元 | Ice cream<br>products<br>冰淇淋產品<br>RMB'000<br>人民幣千元 | Milk powder<br>products<br>奶粉產品<br>RMB'000<br>人民幣千元 | Others<br>其他<br>RMB'000<br>人民幣千元 | Total<br>總計<br>RMB'000<br>人民幣千元 |
|--|---|--|--|---|----------------------------------|---------------------------------|
| Segment liabilities Reconciliation: Elimination of intersegment payables   | <b>分部負債</b> <i>調整:</i> 對鉛分或問應付款面                                    | 14,552,301   | 1,483,008  | 2,058,501   | 1,464,801                        | 19,558,611 (9,681,088)          |
| Corporate and other unallocated liabilities Liabilities related to disposal groups   | 公司及其他不分部負債涉及處置組的負債  |  |  |   |                                  | 14,144,156<br>15,708            |
| Total liabilities  | 總負債   |  |  |   |                                  | 24,037,387                      |
| Other segment information: Depreciation and amortisation Unallocated amounts   | <b>其他分部資料</b> :<br>折舊及攤銷<br>不分部款項                                   | 1,096,485  | 92,171   | 162,242   | 35,416                           | 1,386,314<br>57,974             |
| Total depreciation and amortisation  | 折舊及攤銷總額   |  |  |   |                                  | 1,444,288                       |
| Capital expenditure Unallocated amounts  | 資本開支<br>不分部款項   | 2,100,021  | 211,880  | 456,555   | 8,489                            | 2,776,945<br>249,975            |
| Total capital expenditure*   | 資本開支總額*   |  |  |   |                                  | 3,026,920                       |
| Impairment losses recognised in the consolidated statement of profit or loss Impairment losses reversed  | 於綜合損益表確認的<br>減值虧損<br>於綜合損益表撥回的                                      | 45,044   | 4,893  | 2,182   | 1,190                            | 53,309                          |
| in the consolidated statement of profit or loss  | 減值虧損  | (81,442)   | (2,313)  | (200)   | -                                | (83,955)                        |
| Impairment losses recognised/<br>(reversed) in the consolidated<br>statement of profit or loss   | 於綜合損益表確認/ (撥回)的減值虧損   | (36,398)   | 2,580  | 1,982   | 1,190                            | (30,646)                        |
| Net amortised/(reversal of) fair value relating to share option scheme and share award scheme Unallocated amounts relating to share option scheme and share award scheme | 沙及購股權計劃及股票<br>獎勵計劃的公允值<br>攤銷/(撥回)淨額<br>涉及購股權計劃及<br>股票獎勵計劃的<br>不分部款項 | 12,640   | (6,118)  | 5,726   | -                                | 12,248<br>10,117                |
| Total non-cash expenses relating to share option scheme and share award scheme   | 涉及購股權計劃及股票<br>獎勵計劃的非現金<br>支出總額                                      |  |  |   |                                  | 22,365                          |



#### **OPERATING SEGMENT INFORMATION**

#### (continued)

Capital expenditure consists of cash paid for the purchase of property, plant and equipment, construction in progress, intangible assets, land use rights, biological assets, equity interests in subsidiaries, associates and other equity investments.

#### **Geographical information**

#### Revenue from external customers

Over 90% of the revenue is contributed by customers in Mainland China.

#### Non-current assets

Over 90% of the Group's non-current assets are located in Mainland China.

#### Information about major customers

There was no sales to a single customer which amounted for 10% or more of the Group's revenue for the year ended 31 December 2016 and 2015.

#### 經營分部資料(續)

資本開支包括添置物業、廠房及設備、在 建工程、無形資產、土地使用權、生物資 產、子公司、聯營公司及其他股本投資的 股權所支付的現金。

#### 地區資料

#### 來自外部客戶的收入

90%以上的收入來自位於中國大陸的 客戶。

#### 非流動資產

本集團90%以上的非流動資產位於中 國大陸。

#### 主要客戶資料

截至二零一六年及二零一五年十二月三十一 日止年度,並無向單一客戶的銷售佔本集團 收入10%或以上。



## **REVENUE, OTHER INCOME AND GAINS**

Revenue represents the net invoiced value of goods sold, after allowances for goods returns and trade discounts, and after eliminations of all significant intra-group transactions.

An analysis of the Group's revenue, other income and gains from continuing operations is as follows:

## 收入、其他收入及收益

收入指已售出商品的發票淨值,經扣除退貨 及貿易折扣,以及抵銷集團內所有公司間重 大交易後所得的數額。

本集團來自持續經營業務的收入、其他收入 及收益的分析如下:

|   |                                 | <b>2016</b><br>二零一六年<br>RMB'000<br>人民幣千元 | 2015<br>二零一五年<br>RMB'000<br>人民幣千元 |
|---|---------------------------------|--|-----------------------------------|
| Revenue:  | 收入:                             |  |                                   |
| Sale of goods   | 商品銷售                            | 53,779,339                               | 49,026,516                        |
| Other income and gains: Government grants related to - Recognition of deferred income | 其他收入及收益:<br>政府補助金<br>一與確認遞延收入有關 |  |                                   |
| (note 36)  - Income and biological assets (note a)                                    | (附註36)<br>-與收入及生物資產             | 37,494                                   | 32,939                            |
|   | 有關(附註a)                         | 183,308                                  | 228,475                           |
| Gain on disposal of subsidiaries  | 出售子公司收益                         | -  | 60,232                            |
| Gain on disposal of a disposal group classified as held for sale                      | 出售分類為持有待售的<br>處置組收益             | 29,127                                   | _                                 |
| Gain arising from changes in contingent   | 或然代價變動產生收益                      |  |                                   |
| considerations (note b)   | (附註b)                           | -  | 95,022                            |
| Gain on disposal of items of property, plant and equipment                            | 出售物業、廠房及<br>設備收益                |  | 10 410                            |
| Promotion service income (note c)   | 政備収益<br>宣傳服務收入(附註c)             | 134,090                                  | 10,412                            |
| Gross rental income   | 租金總收入                           | 47,468                                   | 47,357                            |
| Foreign exchange gains, net   | <b>匯兑收益淨額</b>                   | 134,235                                  | -                                 |
| Others  | 其他                              | 136,062                                  | 46,831                            |
|   |                                 |  |                                   |
|   |                                 | 701,784                                  | 521,268                           |
|   |                                 |  | _                                 |
|   |                                 | 54,481,123                               | 49,547,784                        |



#### REVENUE. OTHER INCOME AND GAINS

Notes:

- (a) The government grants in the form of cash donations have been received for the Group's contribution to the development of the local dairy industry. There are no unfulfilled conditions or contingencies attaching to these grants.
- (b) On 10 January 2013, the Group acquired a 49% Oushi Mengniu (Inner Mongolia) Dairy Products Co., Ltd. ("Oushi Mengniu") with a cash consideration of RMB60,000,000 paid at the acquisition date, an aggregate of RMB40,000,000 paid equally in the first, second, third and fourth anniversaries of the acquisition date, together with a contingent consideration of RMB150,000,000. The above contingent consideration would only be paid when the Group's milk powder business meets certain performance targets.

On 31 December 2015, Inner Mongolia Mengniu and Arla Foods Amba ("Arla") entered into an agreement according to which, Arla waived its right of receiving an amount of RMB100,000,000 out of the contingent consideration of RMB150,000,000, in order to receive the remaining amount of RMB50,000,000 immediately although the Group still had not met the before mentioned performance targets.

As a result, Inner Mongolia Mengniu derecognised the present value of the contingent consideration of RMB100,000,000, which was RMB95,022,000 and recognised a gain in the consolidated statement of profit or loss during 2015.

(c) This represented promotion service income from Danone and Arla during 2016.

#### 收入、其他收入及收益(續)

附註:

- 本集團因對當地乳業發展有所貢獻,故獲 (a) 現金捐獻形式的政府補助金。該等補助金 並無附帶任何未達成的條件或或然事項。
- 二零一三年一月十日,本集團收購內蒙 (b) 古歐世蒙牛乳製品有限責任公司(「歐 世蒙牛」)49%股權,現金代價人民幣 60,000,000元於收購日期支付,收購日期 第一、二、三及四個週年將等額支付合共 人民幣40,000,000元及或然代價人民幣 150.000.000元。上述或然代價僅於本集團 的奶粉業務達到若干收購日期後達到若干 業績目標時支付。

二零一五年十二月三十一日,內蒙蒙牛及 Arla Foods Amba(「Arla」)訂立一項協議, 據此, Arla放棄其從該人民幣150,000,000 元或然代價中收取人民幣100,000,000元的 權利,以即時收取餘額人民幣50,000,000 元,儘管本集團仍未達至上述表現目標。

故此,內蒙蒙牛取消確認該人民幣 100,000,000元的或然代價的現值,即人民 幣95,022,000元,並於二零一五年於綜合 損益表確認收益。

此處指二零一六年內來自Danone及Arla的 (c) 宣傳服務收入。



#### 6. OTHER EXPENSES

### 6. 其他費用

|  |  | <b>2016</b><br>二零一六年<br>RMB'000<br>人民幣千元 | 2015<br>二零一五年<br>RMB'000<br>人民幣千元 |
|--|--|--|-----------------------------------|
| Donations  | +□ niú + 111                               | 40,000                                   | 10.000                            |
|  | 捐贈支出<br>生物資產公允值變動                          | 13,209                                   | 12,362                            |
| Fair value change of biological assets (note 24) | 生物負售公元恒變動<br>(附註24)                        | 25,696                                   | 19,323                            |
| Loss on disposal of items of property,           | 家置物業、廠房及                                   | 23,030                                   | 19,020                            |
| plant and equipment                              | 設備虧損                                       | 20,634                                   | _                                 |
| Impairment of goodwill (note 21)                 | 商譽減值(附註21)                                 | 2,253,794                                | _                                 |
| Provision for construction in progress           | 在建工程撥備                                     | _,,                                      |                                   |
| (note 16)  | (附註16)                                     | 1,712                                    | _                                 |
| Write-down of inventories to                     | 存貨撇減至可變現淨值                                 |  |                                   |
| net realisable value (note 26)                   | (附註26)                                     | 129,857                                  | 43,806                            |
| Provision for trade receivables and              | 應收賬款及其他                                    |  |                                   |
| other receivables                                | 應收款項撥備                                     | 63,530                                   | 9,503                             |
| Write-back of provision for trade                | 撥回應收賬款及                                    |  |                                   |
| receivables and other receivables                | 其他應收款項                                     | (20,740)                                 | (83,955)                          |
| Educational surcharges and                       | 教育費附加和城市維護                                 |  |                                   |
| city construction tax                            | 建設税  | 235,761                                  | 235,546                           |
| Foreign exchange losses, net                     | 匯兑虧損淨額                                     | -  | 53,754                            |
| Net fair value loss on forward                   | 遠期外幣合約公允值虧損                                |  |                                   |
| currency contracts (note 34(a))                  | 淨額(附註34(a))                                | 2,371                                    | 12,444                            |
| Loss on deemed disposal of                       | 視同出售一間聯營公司部分                               |  | 00.045                            |
| partial interests in an associate (note a)       | 權益虧損(附註a)                                  | -  | 33,045                            |
| Others   | 其他<br>———————————————————————————————————— | 124,844                                  | 56,763                            |
|  |  |  |                                   |
|  |  | 2,850,668                                | 392,591                           |

Note:

(a) On 20 July 2015, China Modern Dairy Holdings Ltd. ("China Modern Dairy") issued additional shares to new shareholders, which resulted in the dilution of Group's interest in China Modern Dairy from 27.9% to 25.4%.

附註:

(a) 二零一五年七月二十日,中國現代牧業控股有限公司(「中國現代牧業」)向新股東發出額外股份,以致本集團於中國現代牧業的權益由27.9%攤薄至25.4%。



## 7. PROFIT/(LOSS) BEFORE TAX

### The Group's profit/(loss) before tax from continuing operations is arrived at after charging/(crediting):

## 7. 税前利潤/(虧損)

本集團來自持續經營業務的稅前利潤/(虧 損)乃經扣除/(計入)下列各項後計算所得:

|  |  | <b>2016</b><br>二零一六年<br><b>RMB'000</b><br>人民幣千元 | 2015<br>二零一五年<br>RMB'000<br>人民幣千元 |
|--|--|---|-----------------------------------|
| Cost of inventories sold Realised and unrealised fair value gains of commodity futures contracts,  | 銷售存貨成本<br>變現及未變現商品期貨<br>合約公允值收益淨額                  | 36,157,504                                      | 33,663,028                        |
| net (note 34(b))   | (附註34(b))  | (13,567)  | (11,986)                          |
| Cost of sales  | 銷售成本   | 36,143,937                                      | 33,651,042                        |
| Employee benefit expense (including directors' and chief executive's remuneration as disclosed in note 9)  – Wages, salaries, housing benefits and | 僱員福利費用(包括附註9<br>披露的董事及主要<br>行政人員薪酬)<br>一工資、薪金、住房福利 |   |                                   |
| other allowances  - Retirement benefit contributions   | 及其他津貼<br>一退休福利供款                                   | 4,051,872<br>386,663                            | 3,095,035<br>321,522              |
| <ul><li>Share option scheme expense<br/>(note 41)</li><li>Share award scheme expense</li></ul>   | 一購股權計劃開支<br>(附註41)<br>一股票獎勵計劃開支                    | -   | (69,359)                          |
| (note 42)  | (附註42)   | 40,939  | 91,724                            |
|  |  | 4,479,474                                       | 3,438,922                         |
| Depreciation of items of property, plant and equipment (note 15) Depreciation of investment properties   | 物業、廠房及設備折舊<br>(附註15)<br>投資物業折舊(附註17)               | 1,536,404                                       | 1,391,302                         |
| (note 17)  |  | 2,457   | 3,030                             |
| Amortisation of land use rights (note 18)  Amortisation of other intangible assets   | 土地使用權攤銷(附註18) 其他無形資產攤銷                             | 24,760  | 26,005                            |
| (note 20)<br>Research and development  | (附註20)<br>本年研究開發費用                                 | 37,903  | 23,951                            |
| costs – current year expenditure   |  | 108,141   | 81,900                            |
| Outsourcing expense (note a)  Minimum lease payments under operating leases  | 外包費用(附註a)<br>經營租賃最低租金                              | 256,752<br>230,752                              | 483,914<br>196,825                |
| Display space leasing fees   | 陳列空間租賃費  | 949,638   | 789,301                           |
| Auditor's remuneration (note b)  | 核數師酬金(附註b)   | 7,695   | 7,510                             |



# 7. PROFIT/(LOSS) BEFORE TAX (continued) Notes:

- (a) For the purpose of promoting operation efficiency, the Group outsourced the production of certain products. The amounts represent the total amount paid by the Group for purchasing outsourcing services.
- (b) In addition to the above fees paid or payable to the auditors, Yashili, a subsidiary of the Company listed on the Main Board of Hong Kong Exchanges and Clearing Limited, had an amount of RMB3,190,000 (2015: RMB2,930,000) paid/payable as auditors' remuneration during the year.

#### 8. FINANCE COSTS

An analysis of finance costs from continuing operations is as follows:

#### **7.** 税前利潤/(虧損)(續) 附註:

- (a) 為提升營運效率,本集團外包若干產品生產。該金額指本集團就購買該等外包服務支付的總額。
- (b) 除上述已付或應付核數師費用外,本公司 於香港交易及結算所有限公司主板上市的 子公司雅士利本年已付/應付核數師酬金 人民幣3,190,000元(二零一五年:人民幣 2,930,000元)。

#### 8. 融資成本

來自持續經營業務的融資成本分析如下:

|  |                                   | 2016<br>二零一六年<br>RMB'000<br>人民幣千元 | 2015<br>二零一五年<br>RMB'000<br>人民幣千元 |
|--|-----------------------------------|-----------------------------------|-----------------------------------|
| Interest on bank loans   | 銀行貸款利息                            | 186,731                           | 188,110                           |
| Interest on US\$500,000,000 3.50% bond due 2018                  | 息率3.50%於二零一八年到<br>期之500,000,000美元 |                                   |                                   |
|  | 債券之利息                             | 125,914                           | 114,423                           |
| Interest on long term payables                                   | 長期應付款項利息                          | 6,744                             | 6,502                             |
| Increase in discounted amounts of                                | 因時間流逝而增加或然                        |                                   |                                   |
| contingent considerations arising                                | 代價的折現現值                           | 549                               | 0.010                             |
| from the passage of time  Net fair value loss/(gain) on interest | 利率遠期合約的公允值                        | 549                               | 8,918                             |
| rate forward contracts (note 34(a))                              | 虧損/(收益)淨額                         |                                   |                                   |
| · · · · · //   | (附註34(a))                         | (26,238)                          | 681                               |
|  |                                   |                                   |                                   |
|  |                                   | 293,700                           | 318,634                           |



#### 9. DIRECTORS' AND CHIEF EXECUTIVE'S REMUNERATION

Directors' and chief executive's remuneration for the year, disclosed pursuant to the Rules Governing the Listing of Securities on The Stock Exchange of Hong Kong Limited (the "Listing Rules"), section 383(1)(a), (b), (c) and (f) of the Hong Kong Companies Ordinance and Part 2 of the Companies (Disclosure of Information about Benefits of Directors) Regulation, is as follows:

#### 9. 董事及主要行政人員薪酬

根據香港聯合交易所有限公司證券上市規則 (「上市規則」)、香港公司條例第383(1)(a)、 (b)、(c)及(f)條,以及公司(披露董事利益資 料)規例第2部分披露的本年度董事及主要行 政人員薪酬如下:

|   |                                  | <b>2016</b><br>二零一六年<br><b>RMB'000</b><br>人民幣千元 | 2015<br>二零一五年<br>RMB'000<br>人民幣千元 |
|---|----------------------------------|---|-----------------------------------|
| Fees  | 袍金                               | 1,585   | 1,692                             |
| Other emoluments  - Basic salaries, housing benefits, other allowances and benefits in kind | 其他酬金<br>一基本薪金、住房福利、<br>其他津貼及實物利益 |   |                                   |
| (note (e))  – Retirement benefit contributions (note (e))                                   | (附註(e))<br>-退休福利供款(附註(e))        | 9,995<br>280                                    | 11,941<br>197                     |
|   |                                  | 11,860  | 13,830                            |



# 9. DIRECTORS' AND CHIEF EXECUTIVE'S REMUNERATION (continued)

## 9. 董事及主要行政人員薪酬(續)

|  |   | Notes<br>附註                                    | Fees<br>袍金<br>RMB'000<br>人民幣千元                                   | Basic salaries, housing benefits, other allowances and benefits in kind 基本福利、 其他津贴及 實物7000 人民幣千元 | Retirement<br>benefit<br>contributions<br>退休福利供款<br>RMB'000<br>人民幣千元 | Total<br>remuneration<br>總薪酬<br>RMB'000<br>人民幣千元                             |
|--|---|--|--|--|--|--|
| 2016   | 二零一六年   |  |  |  |  |  |
| Executive directors  - Mr. Jeffrey, Minfang Lu  - Ms. Sun Yiping  - Mr. Bai Ying  - Ms. Wu Wenting  Non-executive directors  - Mr. Ning Gaoning  - Mr. Ma Jianping  - Mr. Yu Xubo  - Mr. Niu Gensheng  - Ms. Liu Ding  - Mr. Finn S. Hansen  - Mr. Christine Neu  - Mr. Tim Ørting Jørgensen | 執行董事  一盧敏放先生  一孫伊萍女士  一白瑛先生  一吳文婷女士  非執行董事  一寧高寧先生  一馬建平先生  一月旭波先生  一十根生先生  一柳丁女士  一Finn S. Hansen先生  一Christine Neu先生  一Tim Ørting Jørgensen先生 | (a)/(e) (a) (a) (a) (a) (a) (a) (a) (a) (a) (a | 9<br>21<br>30<br>9<br>25<br>125<br>106<br>150<br>106<br>37<br>37 | 2,069 2,380 4,629 557  360   | 18<br>75<br>107<br>18<br>-<br>-<br>-<br>62<br>-<br>-<br>-            | 2,096<br>2,476<br>4,766<br>584<br>25<br>125<br>106<br>572<br>106<br>37<br>37 |
| <ul> <li>Mr. Filip Kegels</li> <li>Independent</li> <li>non-executive directors</li> <li>Mr. Jiao Shuge</li> <li>Mr. Julian Juul Wolhardt</li> <li>Mr. Zhang Xiaoya</li> <li>Mr. Wu Kwok Keung Andrew</li> <li>Mr. Liao Jianwen</li> <li>Mr. Yau Ka Chi</li> </ul>                           | ーFilip Kegels先生<br>獨立非執行董事<br>ー焦樹閣先生<br>ーJulian Juul Wolhardt先生<br>一張曉亞先生<br>ー胡國強先生<br>ー廖建文先生<br>ー邱家賜先生   | (a)<br>(b)<br>(b)<br>(a)<br>(a)<br>(a)         | 113<br>-<br>-<br>260<br>195<br>184<br>65                         | -<br>-<br>-<br>-<br>-  | -<br>-<br>-<br>-<br>-  | 113<br>-<br>-<br>260<br>195<br>184<br>65                                     |
|  |   |  | 1,585  | 9,995  | 280  | 11,860   |



### 9. DIRECTORS' AND CHIEF EXECUTIVE'S REMUNERATION (continued)

## 9. 董事及主要行政人員薪酬(續)

|                                       |                         |       |         | Basic        |               |              |
|---------------------------------------|-------------------------|-------|---------|--------------|---------------|--------------|
|                                       |                         |       |         | salaries,    |               |              |
|                                       |                         |       |         | housing      |               |              |
|                                       |                         |       |         | benefits,    |               |              |
|                                       |                         |       |         | other        |               |              |
|                                       |                         |       |         | allowances   | Retirement    |              |
|                                       |                         |       |         | and benefits | benefit       | Total        |
|                                       |                         |       | Fees    | in kind      | contributions | remuneration |
|                                       |                         |       |         | 基本薪金、        |               |              |
|                                       |                         |       |         | 住房福利、        |               |              |
|                                       |                         |       |         | 其他津貼及        |               |              |
|                                       |                         |       | 袍金      | 實物利益         | 退休福利供款        | 總薪酬          |
|                                       |                         | Notes | RMB'000 | RMB'000      | RMB'000       | RMB'000      |
|                                       |                         | 附註    | 人民幣千元   | 人民幣千元        | 人民幣千元         | 人民幣千元        |
| 2015                                  | 二零一五年                   |       |         |              |               |              |
| 2010                                  | <b>一</b> 令 五十           |       |         |              |               |              |
| Executive directors                   | 執行董事                    |       |         |              |               |              |
| <ul><li>– Ms. Sun Yiping</li></ul>    | - 孫伊萍女士                 | (a)   | 30      | 8,347        | 98            | 8,475        |
| – Mr. Bai Ying                        | 一白瑛先生                   |       | 30      | 3,234        | 99            | 3,363        |
| Non-executive directors               | 非執行董事                   |       |         |              |               |              |
| <ul> <li>Mr. Ning Gaoning</li> </ul>  | <b>-寧高寧先生</b>           | (a)   | 150     | _            | _             | 150          |
| – Mr. Yu Xubo                         | 一于旭波先生                  | (a)   | 150     | _            | _             | 150          |
| <ul> <li>Mr. Niu Gensheng</li> </ul>  | 一牛根生先生                  |       | 150     | 360          | _             | 510          |
| - Ms. Liu Ding                        | -柳丁女士                   | (a)   | 150     | -            | _             | 150          |
| - Mr. Finn S. Hansen                  | -Finn S. Hansen先生       | (a)   | 150     | -            | _             | 150          |
| <ul> <li>Mr. Christine Neu</li> </ul> | -Christine Neu先生        | (a)   | 150     | -            | _             | 150          |
| Independent non-executive             | 獨立非執行董事                 |       |         |              |               |              |
| directors                             |                         |       |         |              |               |              |
| - Mr. Jiao Shuge                      | 一焦樹閣先生                  | (b)   | -       | -            | -             | _            |
| - Mr. Julian Juul Wolhardt            | -Julian Juul Wolhardt先生 | (b)   | -       | -            | -             | _            |
| - Mr. Zhang Xiaoya                    | - 張曉亞先生                 |       | 244     | _            | _             | 244          |
| - Mr. Wu Kwok Keung Andrew            | 一胡國強先生                  | (a)   | 244     | _            | _             | 244          |
| - Mr. Liao Jianwen                    | 一廖建文先生                  | (a)   | 244     | _            |               | 244          |
|                                       |                         |       | 1,692   | 11,941       | 197           | 13,830       |



#### **DIRECTORS' AND CHIEF EXECUTIVE'S** REMUNERATION (continued)

Notes:

- Mr. Ning Gaoning resigned as a director on 19 February 2016. Mr. Finn S. Hansen and Mr. Christine Neu resigned as directors on 1 April 2016, Ms. Sun Yiping, Mr. Yu Xubo, Ms. Liu Ding and Mr. Liao Jianwen resigned as directors on 15 September 2016. Mr. Wu Kwok Keung Andrew resigned as a director on 1 October 2016. Mr. Ma Jianping was appointed as a director on 19 February 2016. Mr. Tim Ørting Jørgensen and Mr. Filip Kegels were appointed as directors on 1 April 2016. Mr. Jeffrey, Minfang Lu and Ms. Wu Wenting were appointed as directors on 15 September 2016. Mr. Yau Ka Chi was appointed as a director on 1 October 2016.
- During 2016, the two directors agreed to waive their entitlements to directors' fees totalling RMB520,000 (2015: RMB488,000) for the year. Other than the aforementioned, there was no arrangement under which a director waived or agreed to waive any remuneration during the year.
- As of 31 December 2016, certain directors were granted share options in respect of their services to the Group under the share option scheme of the Company, further details of which are set out in note 41 to the financial statements. In accordance with IFRS 2, share option benefits represent the fair value at the grant date of the share options issued under the share option scheme of the Company amortised to the consolidated statement of profit or loss during the year disregarding whether the options have been vested/exercised or not. During 2015, there was a reversal of share-based payment expenses relating to the share option lapsed due to the unfulfilment of vesting conditions under the share option scheme. The reversed share option benefits relating to the share options granted to Mr. Bai Ying was approximately RMB6,122,000.

#### 董事及主要行政人員薪酬(續)

附註:

- 寧高寧先生於二零一六年二月十九日辭任 董事一職, Finn S. Hansen先生及Christine Neu先生於二零一六年四月一日辭任董事 一職,孫伊萍女士、于旭波先生、柳丁女 士及廖建文先生於二零一六年九月十五日 辭任董事一職,胡國強先生於二零一六年 十月一日辭任董事一職。馬建平先生於二 零一六年二月十九日獲委任為董事,Tim Ørting Jørgensen 先生及Filip Kegels 先生 於二零一六年四月一日獲委任為董事,盧 敏放先生及吳文婷女士於二零一六年九月 十五日獲委任為董事,邱家賜先生於二零 一六年十月一日獲委任為董事。
- h. 二零一六年度,兩位董事同意放棄其董事 袍金,金額合共人民幣520,000元(二零 一五年:人民幣488,000元)。除前述者 外,本年度並無任何有關董事放棄或同意 放棄任何酬金的安排。
- 截至二零一六年十二月三十一日,若干董 事就其向本集團提供的服務獲本公司根據 購股權計劃授予購股權,詳情載於財務報 表附註41。根據國際財務報告準則第2號, 購股權福利指按本公司購股權計劃所發行 的購股權於授出日期的公允值,年內已於 綜合損益表內予以攤銷,而不論該等購股 權是否已歸屬/行使。二零一五年內,撥 回已失效購股權涉及的以股份為基礎的支 付,乃由於購股權計劃項下的歸屬條件未 獲達成。授予白瑛先生的購股權涉及的撥 回購股權福利約人民幣6,122,000元。



#### **DIRECTORS' AND CHIEF EXECUTIVE'S** REMUNERATION (continued)

Notes: (continued)

- As of 31 December 2016, Ms. Sun Yiping and Mr. Bai Ying were granted shares in respect of their services to the Group under the share award scheme of the Company, further details of which are set out in note 42 to the financial statements. In accordance with IFRS 2, share-based payments benefits represent the fair value at the grant date of the shares amortised to the consolidated statement of profit or loss during the year disregarding whether the shares have been vested/ exercised or not. During the year, due to the unfulfilment of vesting conditions under the Share Award Scheme, there was a reversal of the share-based payments expenses relating to the shares granted to Ms. Sun Yiping of RMB48,122,000 (2015: recognised an expense RMB6,660,000). The share-based payments expenses relating to the shares granted to Mr. Bai Ying was RMB4.480.000 (2015; RMB15.806.000).
- In addition to the above remuneration paid or payable to Mr. Jeffrey, Minfang Lu, Yashili had an amount of RMB2,243,000 paid/payable to him as its executive director and chief executive officer during the year.

#### 10. FIVE HIGHEST PAID EMPLOYEES

Two (2015: two) of the five highest paid employees were directors whose emoluments have been shown above. Details of emoluments paid to the remaining three (2015: three) nondirector, highest paid employees, who are neither a director nor chief executive of the Company are as follows:

### 董事及主要行政人員薪酬(續)

附註:(續)

- 截至二零一六年十二月三十一日,孫伊萍 女士及白瑛先生就其對本集團提供的服務 獲本公司根據股票獎勵計劃獲授出股份, 詳情載於財務報表附註42。根據國際財務 報告準則第2號,以股份為基礎的支付福利 指股份於授出日期的公允值,年內已於綜 合損益表內予以攤銷,而不論該等股份是 否已歸屬/行使。年內,由於股票獎勵計 劃下的歸屬條件未能實現,有關授予孫伊 萍女士的股份以股份為基礎的付款費用撥 回人民幣48,122,000元(二零一五年:確 認費用人民幣6.660,000元)。有關授予白 瑛先生的股份以股份為基礎的付款費用為 人民幣4,480,000元(二零一五年:人民幣 15,806,000元)。
- 除上述已付或應付盧敏放先生的酬金外, 雅士利就盧敏放先生於年內作為其執行董 事及總裁已付/應付人民幣2,243,000元。

#### 10. 五位最高薪僱員

五位最高薪僱員包括兩位(二零一五年:兩 位)董事,有關彼等的酬金資料已於上文披 露。本年度支付予本公司其餘三位(二零 -五年:三位)非董事、最高薪僱員(非董事 或總裁)的酬金如下:

|   | <b>2016</b><br>二零一六年<br><b>RMB'000</b><br>人民幣千元 | 2015<br>二零一五年<br>RMB'000<br>人民幣千元 |
|---|---|-----------------------------------|
| Basic salaries, housing benefits, other allowances and benefits in kind 其他津貼及Retirement scheme contributions 退休福利計畫 | <b>10,939</b>                                   | 6,626<br>294                      |
|   | 11,167  | 6,920                             |





#### 10. FIVE HIGHEST PAID EMPLOYEES (continued)

The number of non-director, highest paid employees whose remuneration fell within the following bands is as follows:

#### 10. 五位最高薪僱員(續)

酬金列入以下組別的最高薪非董事僱員的數 目如下:

#### **Number of employees** 僱員數目

|                                |                         | <b>2016</b><br>二零一六年 | 2015<br>二零一五年 |
|--------------------------------|-------------------------|----------------------|---------------|
|                                | 0.000.004)#=70.500.000  |                      |               |
| HK\$2,000,001 to HK\$2,500,000 | 2,000,001港元至2,500,000港元 | -                    | 1             |
| HK\$2,500,001 to HK\$3,000,000 | 2,500,001港元至3,000,000港元 | -                    | 1             |
| HK\$3,000,001 to HK\$3,500,000 | 3,000,001港元至3,500,000港元 | 1                    | 1             |
| HK\$3,500,001 to HK\$4,000,000 | 3,500,001港元至4,000,000港元 | -                    | _             |
| HK\$4,000,001 to HK\$4,500,000 | 4,000,001港元至4,500,000港元 | _                    | _             |
| HK\$4,500,001 to HK\$5,000,000 | 4,500,001港元至5,000,000港元 | 2                    | _             |
|                                |                         |                      |               |
|                                |                         | 3                    | 3             |

During 2015, share options were granted to one non-director, highest paid employee in respect of his services to the Group. further details of which are set out in note 41 to the financial statements. During 2015, the reversed share option benefits relating to the share options granted to the non-director, highest paid employee were approximately RMB8,034,000 in aggregate. The share option benefits relating to the share options granted to this non-director, highest paid employee are not included in the above analysis.

During the year, shares were granted to three (2015: three) non-director, highest paid employees in respect of their services under the share award scheme of the Company, further details of which are set out in note 42 to the financial statements. During the year, the share-based payments relating to the shares granted to non-director, highest paid employees were approximately RMB3,720,000 (2015: RMB7,323,000) in aggregate. The share-based payments relating to the shares granted to these non-director, highest paid employees are not included in the above analysis.

二零一五年內,一名最高薪非董事僱員就其 對本集團的服務獲授購股權(有關詳情在財 務報表附註41中披露)。二零一五年內,有 關向該名最高薪非董事僱員授出購股權的 撥回購股權福利合共約為人民幣8,034,000 元。上述分析並無包括有關向該名最高薪非 董事僱員授出購股權的購股權福利。

年內,三名(二零一五年:三名)最高薪非 董事僱員就其服務根據本公司的股票獎勵計 劃獲授股份(有關詳情在財務報表附註42中 披露)。年內,有關向該等最高薪非董事僱 員授出股份的以股份為基礎的支付合共約 人民幣3,720,000元(二零一五年:人民幣 7,323,000元)。上述分析並無包括有關向該 等最高薪非董事僱員授出股份的以股份為基 礎的支付。



#### 11. INCOME TAX EXPENSE

Under the Law of the People's Republic of China on Corporate Income Tax ("PRC CIT Law"), except for certain preferential tax treatment available to certain subsidiaries of the Group, the entities within the Group are subject to PRC corporate income tax ("CIT") at a rate of 25% (2015: 25%) on the taxable income as reported in their statutory accounts which are prepared in accordance with the PRC accounting standards and financial regulations.

#### 11. 所得税支出

根據中華人民共和國企業所得稅法(「中國企 業所得税法」),除本集團若干子公司獲授若 干税務優惠外,本集團旗下的企業應就其法 定賬目所呈報應課税利潤按25%(二零一五 年:25%)之税率交納中國企業所得税(「企 業所得税」),法定賬目乃按照中國會計準則 及財務法規編製。

|  |             | <b>2016</b><br>二零一六年<br>RMB'000<br>人民幣千元 | 2015<br>二零一五年<br>RMB'000<br>人民幣千元 |
|--|-------------|--|-----------------------------------|
| Current income tax                     | 即地配伯科       |  |                                   |
|  | 即期所得税       | E4E 040                                  | 444.040                           |
| Current charge for the year            | 本年即期支出      | 515,010                                  | 444,910                           |
| Adjustments recognised in the year for | 年內就往年當期所得税  |  |                                   |
| current tax of prior years             | 確認的調整       | 28,200                                   | 13,196                            |
| <b>Deferred income tax</b> (note 23)   | 遞延所得税(附註23) | (191,831)                                | 51,932                            |
|  |             |  |                                   |
|  |             | 351,379                                  | 510,038                           |



#### 11. INCOME TAX EXPENSE (continued)

A reconciliation of the income tax expense applicable to profit/(loss) before tax at the statutory income tax rate to the income tax expense at the Group's effective income tax rate for the year is as follows:

#### **11.** 所得税支出(續)

在年度內,就税前利潤/(虧損)按法定所得 税税率計算的所得税支出,與按照本集團實 際所得税税率計算的所得税支出調節如下:

|  |   | Notes<br>附註       | 2016<br>二零一六年<br>RMB'000<br>人民幣千元  | 2015<br>二零一五年<br>RMB'000<br>人民幣千元   |
|--|---|-------------------|--|---|
| Profit/(loss) before tax from continuing operations  | 來自持續經營業務之<br>税前利潤/(虧損)  |                   | (461,386)  | 3,030,170   |
| At CIT rate of 25% (2015: 25%)   | 按25%(二零一五年:<br>25%)企業所得税<br>税率計算  |                   | (115,347)  | 757,543   |
| Non-deductible items and others, net  Adjustment recognised in the year for current tax of prior years  Effect of lower tax rates  Effect of tax exemptions  Losses/(profits) attributable to associates  Tax losses utilised from previous periods  Tax losses not recognised | 不可抵扣的項目及<br>其他(淨額)<br>年內就往年當期所得税<br>確認的調整<br>低税率的影響<br>税務豁免的影響<br>税務豁免可貢獻虧損/<br>(利潤)<br>使用以往期間税務虧損<br>未確認税務虧損 | (a)<br>(b)<br>(b) | 553,309<br>28,200<br>(132,385)<br>(191,709)<br>56,369<br>(83,056)<br>235,998 | (4,896)<br>13,196<br>(94,433)<br>(201,942)<br>(25,912)<br>(38,357)<br>104,839 |
| At the effective income tax rate of (76.16%) (2015: 16.83%)  | 按(76.16%)(二零一五年:<br>16.83%)實際所得税税<br>率計算  |                   | 351,379  | 510,038   |

#### Notes:

- Included in the non-deductible items was an item relating to the impairment provision of goodwill related to the milk powder product CGU Group amounting to RMB563,449,000 in 2016 (2015: Nil).
- Thirteen (2015: fifteen) subsidiaries were granted lower tax rates by the state tax bureau in accordance with the PRC CIT law and the corresponding transitional tax concession policy and "The notice of tax policies relating to the implementation of the western China development strategy."

Twenty-eight (2015: twenty-two) subsidiaries were granted tax exemptions in accordance with the policy of "The notice of preferential tax policy for preliminary processing of agriculture products".

The total taxable profits of the subsidiaries that are subject to tax concessions amounted to approximately RMB1,635,273,000 (2015: RMB1,102,545,000) in aggregate.

(c) The share of tax attributable to associates amounting to approximately RMB7,491,000 (2015: RMB3,641,000) is included in the share of profits of associates on the face of the consolidated statement of profit or loss.

#### 附註:

- 計入不可抵扣的項目中包括二零一六年就 奶粉產品現金產生單位組別提撥商譽減值 撥備人民幣563,449,000元(二零一五年:
- 十三間(二零一五年:十五間)子公司獲國 家税務局根據中國企業所得税法、有關税 收優惠過渡政策及《關於深入實施西部大開 發戰略有關税收政策問題的通知》授予低税 率優惠。

二十八間(二零一五年:二十二間)子公司 獲根據《關於發佈享受企業所得稅優惠政策 的農產品初加工範圍(試行)的通知》的政策 豁免税務。

獲授稅務優惠的子公司的應課稅利潤總額 合共約人民幣1,635,273,000元(二零一五 年:人民幣1,102,545,000元)。

聯營公司應佔税項約人民幣7,491,000元 (C) (二零一五年:人民幣3,641,000元),已計 入綜合損益表的應佔聯營公司利潤內。



#### 12. DISPOSAL GROUPS CLASSIFIED AS **HELD FOR SALE**

On 29 August 2013, Inner Mongolia Mengniu Founding Industry Management Co., Ltd. ("Founding") acquired an additional 64% equity interest in Chengdu Mengniu Dairy Sales Co., Ltd. ("Chengdu Sales") exclusively with a view to subsequent disposal within one year. Prior to the acquisition, Chengdu Sales was a 36% associate of Founding. The purchase consideration for the acquisition was in the form of cash of RMB5.763.000 paid on the acquisition date. Chenadu Sales engages in the dairy products trading business. The subsidiary was acquired for the purpose of the Group's distributorship reorganisation. As at 31 December 2013 and 2014, Chengdu Sales was in the process of liquidation. On 15 December 2015, the liquidation procedures had been concluded. As such the net assets of Chengdu Sales had been classified as a disposal group in the consolidated statement of financial position as at 31 December 2013 and 2014, and the operating results of Chengdu Sales for the years ended 31 December of 2013, 2014 and 2015 had been disclosed as a discontinued operation in the consolidated statement of profit or loss.

As at 31 December 2015, Yashili planned to dispose, in the next 12 months, of Scient (China) Baby Nourishment Co., Ltd. ("Scient China") and Heilongjiang Yashilli Dairy Co., Ltd. ("Yashili Heilongjiang"), which no longer operated as at 31 December 2015. Scient China and Yashili Heilongjiang were principally engaged in the production and sale of paediatric milk formula products and base powders, respectively. The proposed disposal is pursued in view of the key strategic deployment of Yashili in the next five years, with an aim to provide a highly efficient and modern production layout through attaining an optimised and reasonable production capacity. As at 31 December 2016, the negotiation for the sale of Scient China was still in progress and expected to be completed in the next 12 months, while the disposal effort of Yashili Heilongjiang was temporarily ceased. As such, the net assets of Scient China were classified as a disposal group held for sale as at 31 December 2015 and 2016, while the net assets of Yashili Heilongjiang were classified as a disposal group held for sale as at 31 December 2015 and were ceased to be classified as a disposal group held for sale as at 31 December 2016.

In addition, Danone Dairy (Shanghai) Co., Ltd. ("Danone Shanghai"), an indirectly owned subsidiary of the Group, intends to dispose, in the next 12 months, of a dairy processing plant it no longer utilises as at 31 December 2015, which includes a parcel of land use rights, certain production lines and related buildings. As at 31 December 2015, final negotiation for the sale was in progress. As such the related assets of Danone Shanghai had been classified as a disposal group held for sale as at 31 December 2015. As at 31 December 2016, the transaction had been concluded.

#### 12. 分類為持有待售的處置組

二零一三年八月二十九日,內蒙古蒙牛方鼎 產業管理有限責任公司(「方鼎」)增購成都 蒙牛乳業銷售有限責任公司(「成都銷售」) 64%股權,其純粹旨在隨後於一年內出售該 等股權。收購前,成都銷售為方鼎佔36% 的聯營公司。收購的購買代價以現金人民幣 5.763.000元於收購日期支付。成都銷售從 事乳製品交易事務。收購該子公司旨在配合 本集團重組經銷商架構。於二零一三年及二 零一四年十二月三十一日,成都銷售仍處於 註銷過程中。二零一五年十二月十五日,該 公司註銷過程完成。故成都銷售於二零一三 年及二零一四年十二月三十一日的資產淨值 於綜合財務狀況表分類為處置組,而成都銷 售截至二零一三年、二零一四年及二零一五 年十二月三十一日止年度的經營業績於綜合 損益表內披露為一項已終止經營業務。

二零一五年十二月三十一日,雅士利計劃 於未來12個月出售其於二零一五年十二月 三十一日不再經營的施恩(中國)嬰幼兒營養 品有限公司(「施恩中國」)及黑龍江雅士利乳 業有限公司(「雅士利(黑龍江)」)。施恩中國 及雅士利(黑龍江)分別主要從事製造及銷售 嬰幼兒配方奶粉及基粉。進行建議出售旨在 達成雅士利未來五年的策略性發展,旨在透 過達致最佳及合理產能提供一個高效率的現 代化生產佈局。二零一六年十二月三十一日 仍就出售施恩中國磋商,預期於未來12個 月完成,而出售雅士利(黑龍江)的工作則暫 停。故此,施恩中國的淨資產於二零一五年 及二零一六年十二月三十一日分類為持有待 售的處置組,而雅士利(黑龍江)的淨資產於 二零一五年十二月三十一日分類為持有待售 的處置組,並於二零一六年十二月三十一日 不再分類為持有待售的處置組。

此外,本集團間接子公司達能乳業(上海)有 限公司(「達能上海」)擬於未來十二個月出售 其於二零一五年十二月三十一日不再使用的 乳品加工廠,包括一幅土地的土地使用權、 若干生產線及相關樓宇。二零一五年十二月 三十一日正就出售進行最後階段磋商,故 此,達能上海的相關資產於二零一五年十二 月三十一日分類為持有待售的處置組。於二 零一六年十二月三十一日,該交易已完成。



### 12. DISPOSAL GROUPS CLASSIFIED AS HELD FOR SALE (continued)

#### The major classes of assets and liabilities of disposal groups classified as held for sale as at 31 December are as follows:

## 12. 分類為持有待售的處置組(續)

於十二月三十一日分類為持有待售的處置組 的主要資產及負債類別如下:

|  |                      | <b>2016</b><br>二零一六年<br>RMB'000<br>人民幣千元 | 2015<br>二零一五年<br>RMB'000<br>人民幣千元 |
|--|----------------------|--|-----------------------------------|
| Assets                                 | 資產                   |  |                                   |
| Property, plant and equipment          | 物業、廠房及設備             | 134,453                                  | 242,645                           |
| Construction in progress               | 在建工程                 | _  | 378                               |
| Investment properties                  | 投資物業                 | 44,774                                   | 44,538                            |
| Land use rights                        | 土地使用權                | 31,079                                   | 50,110                            |
| Other intangible assets                | 其他無形資產               | 645                                      | 144                               |
| Deferred tax assets                    | 遞延税項資產               | _  | 8,575                             |
| Inventories                            | 存貨                   | _  | 31,229                            |
| Trade and bills receivables            | 應收賬款及票據              | 39                                       | 144,094                           |
| Prepayments, deposits and              | 預付款、按金及              |  |                                   |
| other receivables                      | 其他應收款項               | 10,589                                   | 6,370                             |
| Cash and bank balances                 | 現金及銀行結存              | 1,080                                    | 961                               |
|  |                      |  |                                   |
|  |                      | 222,659                                  | 529,044                           |
| Less: Intra-group receivables          | 減:集團內公司間應收款項         | (7,521)                                  | (144,691)                         |
|  |                      |  |                                   |
| Assets classified as held for sale     | 分類為持有待售的資產           | 215,138                                  | 384,353                           |
| Liabilities                            | <b>名</b>             |  |                                   |
| Trade and bills payables               | <b>負債</b><br>應付賬款及票據 | 201                                      | 33,454                            |
| Other payables and accruals            | 其他應付款項及預提費用          | 6,440                                    | 78,152                            |
| Deferred tax liabilities               |                      | 2,864                                    | 5,414                             |
| Deferred tax ilabilities               | <u> </u>             | 2,004                                    |                                   |
|  |                      | 0.505                                    | 4.47.000                          |
| Land Jakon more or contains            | 24、传闻表众与眼底从数点        | 9,505                                    | 117,020                           |
| Less: Intra-group payables             | 減:集團內公司間應付款項         | (1,653)                                  | (101,312)                         |
|  |                      |  |                                   |
| Liabilities directly associated with   | 與分類為持有待售的資產          |  |                                   |
| the assets classified as held for sale | 直接相關的負債              | 7,852                                    | 15,708                            |
|  |                      |  |                                   |
| Net assets directly associated with    | 與處置組直接相關的            |  |                                   |
| disposal groups                        | 淨資產                  | 207,286                                  | 368,645                           |



#### 13. DIVIDENDS

### 13. 股息

|   |  | Notes<br>附註 | 2016<br>二零一六年<br>RMB'000<br>人民幣千元 | 2015<br>二零一五年<br>RMB'000<br>人民幣千元 |
|---|--|-------------|-----------------------------------|-----------------------------------|
| Declared and paid during the year   | 本年度宣派及支付   |             |                                   |                                   |
| Equity dividends on ordinary shares   | 普通股股息  |             | 552,697                           | 546,923                           |
| Proposed for approval at the AGM  | 提呈於股東週年大會批准  |             |                                   |                                   |
| Equity dividends on ordinary shares:<br>Proposed final – RMB0.089 (2015:<br>RMB0.14) per ordinary share | 普通股股息:<br>擬派末期股息<br>一每股普通股<br>人民幣0.089元<br>(二零一五年: | 4.14        |                                   |                                   |
|   | 人民幣0.14元)  | (a)/(b)     | 349,327                           | 549,357                           |

#### Notes:

- (a) The proposed final dividend for the year is subject to the approval of the Company's shareholders at the forthcoming Annual General Meeting (the "AGM").
- (b) This dividend was not recognised as a liability in the consolidated financial statements as at 31 December 2016 but will be reflected as an appropriation of share premium account for the year ending 31 December 2017.

#### 附註:

- (a) 擬派年度期末股息須由本公司股東在應屆 股東週年大會(「股東週年大會」)批准。
- (b) 該等股息並未於二零一六年十二月三十一日的綜合財務報表確認為負債,但將反映為截至二零一七年十二月三十一日止年度的股份溢價分配。



#### 14. EARNINGS/(LOSS) PER SHARE ATTRIBUTABLE TO ORDINARY EQUITY **HOLDERS OF THE COMPANY**

#### (a) Basic earnings/(loss) per share

The basic earnings/(loss) per share for the year is calculated by dividing the profit/(loss) for the year attributable to ordinary equity holders of the Company by the weighted average number of ordinary shares outstanding during the year.

A reconciliation of the weighted average number of shares used in calculating the basic earnings/(loss) per share amount is as follows:

## 14. 本公司普通股擁有人應佔每股盈 利/(虧損)

#### (a) 每股基本盈利/(虧損)

本年度每股基本盈利/(虧損)乃根據 年內本公司普通股擁有人應佔利潤/ (虧損)除以年內已發行普通股的加權 平均數計算。

計算每股基本盈利/(虧損)時所用加 權平均股份數目調節如下:

|                                       |             | 2016      | 2015      |
|---------------------------------------|-------------|-----------|-----------|
|                                       |             | 二零一六年     | 二零一五年     |
|                                       |             | Number of | Number of |
|                                       |             | shares    | shares    |
|                                       |             | 股份數目      | 股份數目      |
|                                       |             | '000      | '000      |
|                                       |             | 千股        | 千股        |
|                                       |             |           |           |
| Issued ordinary shares at 1 January   | 於一月一日已發行普通股 | 3,923,977 | 1,958,591 |
| Effect of shares repurchase           | 股份購回及註銷的影響  |           |           |
| and cancellation                      |             | (5,052)   | _         |
| Effect of bonus shares                | 紅股的影響       | -         | 1,961,292 |
| Effect of share options exercised     | 已行使購股權的影響   | 2,550     | 2,391     |
| Effect of shares purchased            | 根據股票獎勵計劃    |           |           |
| under share award scheme              | 回購股份的影響     | (35,300)  | (33,073)  |
|                                       |             |           |           |
| Weighted average number of ordinary   | 計算每股基本盈利/   |           |           |
| shares for the purpose of the basic   | (虧損)所用的普通股  |           |           |
| earnings/(loss) per share calculation | 加權平均數       | 3,886,175 | 3,889,201 |



#### 14. EARNINGS/(LOSS) PER SHARE ATTRIBUTABLE TO ORDINARY EQUITY HOLDERS OF THE COMPANY (continued)

#### (b) Diluted earnings/(loss) per share

The diluted earnings/(loss) per share is calculated by dividing the profit/(loss) for the year attributable to ordinary equity holders of the Company by the weighted average number of ordinary shares in issue during the year, as used in the basic earnings/(loss) per share calculation, and the weighted average number of ordinary shares assumed to have been issued at no consideration on the deemed exercise or conversion of all dilutive potential ordinary shares into ordinary shares.

No adjustment has been made to the basic loss per share amount presented for the year ended 31 December 2016 in respect of a dilution because the impact of the share options and shares under share award scheme outstanding had an anti-dilutive effect on the basic loss per share amount presented.

For the year ended 31 December 2015, the reconciliation of the weighted average number of shares used in calculating the diluted earnings per share amount is as follows:

#### 14. 本公司普通股擁有人應佔每股盈 利/(虧損)(續)

#### (b) 每股攤薄盈利/(虧損)

每股攤薄盈利/(虧損)乃根據年內本 公司普通股擁有人應佔利潤/(虧損) 除以用作計算每股基本盈利/(虧損) 所採用的年內已發行普通股加權平均 數,並假設年內所有具攤薄結果的普 通股按無代價發行或轉換為普通股的 普通股加權平均數計算。

由於尚未行使的購股權及有關股票獎 勵計劃的股份對截至二零一六年十二 月三十一日止年度所呈列的每股基本 虧損金額具有反攤薄影響,故該年度 所呈列的每股基本虧損金額概無就攤 薄作出調整。

截至二零一五年十二月三十一日止年 度,計算每股攤薄盈利時所用加權平 均股份數目調節如下:

> 2015 二零一五年 Number of shares 股份數目 '000 千股

Weighted average number of ordinary shares for the purpose of the basic earnings per share calculation

計算每股基本盈利所用的 普通股加權平均數

3,889,201

Weighted average number of ordinary shares, assuming issued at no consideration on the deemed exercise of all share options during the vear

假設年內所有購股權 獲行使並按無代價 發行之普通股加權平均數

3,281

Adjustments for share award scheme

就股票獎勵計劃作出調整

4,761

Weighted average number of ordinary shares for the purpose of the diluted earnings per share calculation

計算每股攤薄盈利所用的 普通股加權平均數

3,897,243



## 15. PROPERTY, PLANT AND EQUIPMENT 15. 物業、廠房及設備

|  |  | Freehold<br>land<br>永久業權土地<br>RMB'000<br>人民幣千元               | Buildings<br>and<br>structures<br>房屋及建築物<br>RMB'000<br>人民幣千元   | Plant<br>and<br>machinery<br>廠房及機器<br>RMB'000<br>人民幣千元  | Office<br>equipment<br>辦公設備<br>RMB'000<br>人民幣千元   | Motor<br>vehicles<br>汽車<br>RMB'000<br>人民幣千元                                   | Total<br>總計<br>RMB'000<br>人民幣千元  |
|--|--|--|--|---|---|---|--|
| At 1 January 2016 Cost Accumulated depreciation and impairment   | <b>於二零一六年一月一日</b><br>成本<br>累計折舊及減值   | 37,095<br>-  | 6,011,772<br>(1,558,484)   | 13,362,562 (6,674,526)  | 776,500<br>(363,713)  | 159,473<br>(112,702)  | 20,347,402 (8,709,425)   |
| Net carrying amount  | 賬面淨值   | 37,095   | 4,453,288  | 6,688,036   | 412,787   | 46,771  | 11,637,977   |
| At 1 January 2016, net of accumulated depreciation and impairment Additions Transfers from construction in progress (note 16) Transfers to construction in progress (note 16) Transfers to investment properties (note 17) Acquisition of subsidiaries Disposals Transfers from assets of a disposal group classified as held for sale Depreciation provided during the year (note 7) Exchange realignment | 於二零一六年一月一日,<br>扣減累計折舊及減值<br>添置<br>轉撥自在建工程<br>(附註16)<br>轉撥至在建工程<br>(附註16)<br>轉撥至投註17)<br>收購子公司<br>出售<br>轉撥 圖置組資產<br>年內折舊撥<br>(附註7)<br>應 光調整 | 37,095<br>-<br>13,625<br>-<br>-<br>-<br>-<br>-<br>-<br>3,793 | 4,453,288<br>198,320<br>587,802<br>(361)<br>(50,621)<br>59,622<br>(111,372)<br>20,013<br>(307,768)<br>18,299 | 6,688,036<br>431,449<br>1,150,239<br>(74,124)<br>-<br>10,479<br>(63,451)<br>15,840<br>(1,065,040)<br>75,121 | 412,787<br>247,510<br>47,936<br>-<br>-<br>9,372<br>(7,345)<br>2,009<br>(146,875)<br>289 | 46,771<br>9,459<br>4,332<br>-<br>1,704<br>(4,038)<br>1,061<br>(16,721)<br>378 | 11,637,977<br>886,199<br>1,803,934<br>(74,485)<br>(50,621)<br>81,177<br>(186,206)<br>38,923<br>(1,536,404)<br>97,880 |
| At 31 December 2016, net of accumulated depreciation and impairment  | 於二零一六年<br>十二月三十一日,<br>扣滅累計折舊及減值  | 54,513   | 4,866,683  | 7,168,549   | 565,683   | 42,946  | 12,698,374   |
| At 31 December 2016  Cost  Accumulated depreciation and impairment   | 於二零一六年<br>十二月三十一日<br>成本<br>累計折舊及減值   | 54,513<br>-  | 6,671,726<br>(1,805,043)   | 14,699,828<br>(7,531,279)   | 1,017,738<br>(452,055)  | 158,146<br>(115,200)  | 22,601,951<br>(9,903,577)  |
| Net carrying amount  | 賬面淨值   | 54,513   | 4,866,683  | 7,168,549   | 565,683   | 42,946  | 12,698,374   |



## 15. PROPERTY, PLANT AND EQUIPMENT 15. 物業、廠房及設備(續)

(continued)

|   |                              | Freehold<br>land<br>永久業權土地<br>RMB'000<br>人民幣千元 | Buildings<br>and<br>structures<br>房屋及建築物<br>RMB'000<br>人民幣千元 | Plant<br>and<br>machinery<br>廠房及機器<br>RMB'000<br>人民幣千元 | Office<br>equipment<br>辦公設備<br>RMB'000<br>人民幣千元 | Motor<br>vehicles<br>汽車<br>RMB'000<br>人民幣千元 | Total<br>總計<br>RMB'000<br>人民幣千元 |
|---|------------------------------|--|--|--|---|---|---------------------------------|
| At 1 January 2015 Cost Accumulated depreciation                             | 於二零一五年一月一日<br>成本<br>累計折舊及減值  | 40,103   | 5,334,002  | 11,392,719   | 628,299   | 182,384                                     | 17,577,507                      |
| and impairment  | 系山川 皆 <i>以顺</i> ,但           | _  | (1,443,198)  | (6,055,361)  | (299,519)                                       | (112,121)                                   | (7,910,199)                     |
| Net carrying amount   | 賬面淨值                         | 40,103   | 3,890,804  | 5,337,358  | 328,780   | 70,263                                      | 9,667,308                       |
| At 1 January 2015, net of accumulated depreciation                          | 於二零一五年一月一日,<br>扣減累計折舊及減值     |  |  |  |   |   |                                 |
| and impairment Additions  | 添置                           | 40,103<br>-                                    | 3,890,804<br>40,459  | 5,337,358<br>522,561                                   | 328,780<br>222,815                              | 70,263<br>13,146                            | 9,667,308<br>798,981            |
| Transfers from construction in progress (note 16) Transfers from investment | 轉撥自在建工程<br>(附註16)<br>轉撥自投資物業 | -  | 975,415  | 1,927,393  | 14,977  | 2,859                                       | 2,920,644                       |
| properties (note 17)  Acquisition of a subsidiary                           | (附註17)<br>收購子公司              | -  | 36,168   | -  | -<br>241  | -   | 36,168<br>241                   |
| Disposals Disposal of subsidiaries (note 45)                                | 出售<br>出售子公司(附註45)            | -  | (61,959)<br>(229)  | (81,537)<br>(6,117)                                    | (5,875)<br>(13,314)                             | (3,339)<br>(535)                            | (152,710)<br>(20,195)           |
| Assets of disposal groups classified as held                                | 分類為持有待售的<br>處置組資產            |  |  |  |   |   |                                 |
| for sale (note 12)  Depreciation provided                                   | (附註12)<br>年內折舊撥備             | -  | (176,230)  | (59,039)   | (4,483)   | (2,893)                                     | (242,645)                       |
| during the year (note 7) Exchange realignment                               | (附註7)<br>匯兑調整                | (3,008)  | (259,238)<br>8,098   | (969,211)<br>16,628                                    | (130,190)<br>(164)                              | (32,663)                                    | (1,391,302)<br>21,487           |
| At 31 December 2015, net of accumulated                                     | 於二零一五年<br>十二月三十一日,           |  |  |  |   |   |                                 |
| depreciation and impairment   | 1                            | 37,095   | 4,453,288  | 6,688,036  | 412,787   | 46,771                                      | 11,637,977                      |
| At 31 December 2015   | 於二零一五年<br>十二月三十一日            |  |  |  |   |   |                                 |
| Cost Accumulated depreciation   | 成本<br>累計折舊及減值                | 37,095   | 6,011,772  | 13,362,562   | 776,500   | 159,473                                     | 20,347,402                      |
| and impairment  |                              | _  | (1,558,484)  | (6,674,526)  | (363,713)                                       | (112,702)                                   | (8,709,425)                     |
| Net carrying amount   | 賬面淨值                         | 37,095   | 4,453,288  | 6,688,036  | 412,787   | 46,771                                      | 11,637,977                      |



#### 15. PROPERTY. PLANT AND EQUIPMENT

#### (continued)

- Certain property, plant and equipment of the Group with net book values of approximately RMB184,937,000 (2015: RMB217,460,000), RMB117,245,000 (2015: RMB65,877,000) and RMB211,681,000 (2015: RMB42,674,000) as at 31 December 2016 have been pledged to secure the long term payables (note 35), short term bank loans (note 32) and long term bank loans (note 32), respectively.
- (b) The Group leases its ranch facilities included in property, plant and equipment with a net book value of approximately RMB7,564,000 (2015: RMB127,011,000) to independent third parties under operating lease arrangements, with lease terms ranging from five to eight years (note 48(a)).

#### 16. CONSTRUCTION IN PROGRESS

Movements of construction in progress are as follows:

### 15. 物業、廠房及設備(續)

- (a) 本集團若干於二零一六年十二 月三十一日賬面淨值約人民幣 184,937,000元(二零一五年:人民幣 217,460,000元)、人民幣117,245,000 元(二零一五年:人民幣65.877.000 元)及人民幣211,681,000元(二零一五 年:人民幣42,674,000元)的物業、廠 房及設備已經分別用作本集團獲得長 期應付款項(附計35)、短期銀行貸款 (附註32)及長期銀行貸款(附註32)的 抵押品。
- 本集團根據經營租賃安排向若干獨 立第三方租賃其列入物業、廠房及 設備的牧場設施的賬面淨值約人民幣 7,564,000元(二零一五年:人民幣 127,011,000元),租賃為期五年至八 年(附註48(a))。

#### 16. 在建工程

本集團的在建工程變動如下:

|  |                | <b>2016</b><br>二零一六年 | 2015<br>二零一五年 |
|--|----------------|----------------------|---------------|
|  |                | RMB'000              | RMB'000       |
|  |                | 人民幣千元                | 人民幣千元         |
|  | ,              |                      |               |
| Carrying amount at beginning of year   | 年初賬面值          | 900,939              | 2,030,097     |
| Acquisition of subsidiaries            | 收購子公司          | 130,627              | _             |
| Additions during the year              | 年內添置           | 1,976,081            | 2,311,753     |
| Assets of disposal groups classified   | 分類為持有待售的處置     |                      |               |
| as held for sale (note 12)             | 組資產(附註12)      | -                    | (378)         |
| Transfers from assets of disposal      | 轉撥自分類為持有待售的    |                      |               |
| groups classified as held for sale     | 處置組資產          | 41                   | _             |
| Transfers from property,               | 轉撥自物業、廠房及      |                      |               |
| plant and equipment (note 15)          | 設備(附註15)       | 74,485               | _             |
| Disposal of subsidiaries (note 45)     | 出售子公司(附註45)    | -                    | (267,693)     |
| Transfers to property,                 | 轉撥至物業、廠房及      |                      |               |
| plant and equipment (note 15)          | 設備(附註15)       | (1,803,934)          | (2,920,644)   |
| Transfers to other intangible assets   | 轉撥至其他無形資產      |                      |               |
| (note 20)                              | (附註20)         | (5,010)              | (133,518)     |
| Transfers to land use rights (note 18) | 轉撥至土地使用權(附註18) | -                    | (41,807)      |
| Impairment (note 6)                    | 減值(附註6)        | (1,712)              | _             |
| Exchange realignment                   | 匯兑調整           | 327                  | (76,871)      |
|  |                |                      |               |
| Carrying amount at end of year         | 年終賬面值          | 1,271,844            | 900,939       |



#### 17. INVESTMENT PROPERTIES

### 17. 投資物業

|                                      |  | 2016<br>二零一六年<br>RMB'000<br>人民幣千元 | 2015<br>二零一五年<br>RMB'000<br>人民幣千元 |
|--------------------------------------|--|-----------------------------------|-----------------------------------|
| At 1 January, net of accumulated     | 於一月一日,扣減累計折舊                                   |                                   |                                   |
| depreciation                         | 於 力 日:1H/K(系目1)[                               | 20,078                            | 103,814                           |
| Additions during the year            | 年內添置   | 550                               | -                                 |
| Transfers from property,             | 轉撥自物業、廠房及                                      |                                   |                                   |
| plant and equipment (note 15)        | 設備(附註15)                                       | 50,621                            | _                                 |
| Transfers to property,               | 轉撥至物業、廠房及                                      |                                   |                                   |
| plant and equipment (note 15)        | 設備(附註15)                                       | -                                 | (36,168)                          |
| Assets of disposal groups classified | 分類為持有待售的處置組                                    |                                   |                                   |
| as held for sale                     | 資產   |                                   | (44,538)                          |
| Disposals                            | 出售   | (1,306)                           | _                                 |
| Depreciation provided                | 年內折舊撥備(附註7)                                    | (0.457)                           | (0,000)                           |
| during the year (note 7)             |  | (2,457)                           | (3,030)                           |
| N. 0.4 D                             | 24   |                                   |                                   |
| At 31 December, net of               | 於十二月三十一日,                                      | 07.400                            | 00.070                            |
| accumulated depreciation             | 扣減累計折舊<br>———————————————————————————————————— | 67,486                            | 20,078                            |
|                                      |  |                                   |                                   |
| At 31 December                       | 於十二月三十一日                                       |                                   |                                   |
| Cost                                 | 成本   | 75,032                            | 23,894                            |
| Accumulated depreciation             | 累計折舊<br>                                       | (7,546)                           | (3,816)                           |
|                                      |  |                                   |                                   |
| Net carrying amount                  | 賬面淨值   | 67,486                            | 20,078                            |

The fair value of the investment properties, as determined by the directors of the Company, based on the market approach with reference to market transaction prices of similar properties, taking into account other factors, i.e., characteristics of the properties and locations, was estimated to be approximately RMB94,566,000 as at 31 December 2016 (2015: RMB28,547,000).

投資物業公允值於二零一六年十二月三十一日估計約為人民幣94,566,000元(二零一五年:人民幣28,547,000元),該公允值由本公司董事根據市場法及參考類似物業的市場交易價格釐定,並已計及其他因素,即物業特質及地點等。



## 17. INVESTMENT PROPERTIES (continued)

#### Fair value hierarchy

Fair value measurement for:

Commercial properties

The following table illustrates the fair value measurement hierarchy of the Group's investment properties:

### 17. 投資物業(續)

公允值層級

下表載列有關本集團投資物業的公允值計量

| Fair value measurements as at 31 December 2016 using |            |              |         |  |  |  |  |  |  |  |  |  |
|--|------------|--------------|---------|--|--|--|--|--|--|--|--|--|
| 於二零一六年十二月三十一日使用的公允值計量                                |            |              |         |  |  |  |  |  |  |  |  |  |
| Quoted prices  |            | Significant  |         |  |  |  |  |  |  |  |  |  |
| in active  | observable | unobservable |         |  |  |  |  |  |  |  |  |  |
| markets  | inputs     | inputs       |         |  |  |  |  |  |  |  |  |  |
| (Level 1)  | (Level 2)  | (Level 3)    | Total   |  |  |  |  |  |  |  |  |  |
| 活躍市場的  | 重大可觀察      | 重大不可觀察       |         |  |  |  |  |  |  |  |  |  |
| 報價   | 輸入數據       | 輸入數據         |         |  |  |  |  |  |  |  |  |  |
| (第一級)  | (第二級)      | (第三級)        | 總計      |  |  |  |  |  |  |  |  |  |
| RMB'000  | RMB'000    | RMB'000      | RMB'000 |  |  |  |  |  |  |  |  |  |
| 人民幣千元  | 人民幣千元      | 人民幣千元        | 人民幣千元   |  |  |  |  |  |  |  |  |  |
|  |            |              |         |  |  |  |  |  |  |  |  |  |
|  |            |              |         |  |  |  |  |  |  |  |  |  |
| -  | -          | 94,566       | 94,566  |  |  |  |  |  |  |  |  |  |

Fair value measurements as at 31 December 2015 using

於-零-五年十一月三十一日使用的公允值計量

|        |    | 日区川町ム川       | ユー ー ニノニ    | \\/. — ₹      |
|--------|----|--------------|-------------|---------------|
|        |    | Significant  | Significant | Quoted prices |
|        |    | unobservable | observable  | in active     |
|        |    | inputs       | inputs      | markets       |
| Total  |    | (Level 3)    | (Level 2)   | (Level 1)     |
|        |    | 重大不可觀察       | 重大可觀察       | 活躍市場的         |
|        |    | 輸入數據         | 輸入數據        | 報價            |
| 總計     |    | (第三級)        | (第二級)       | (第一級)         |
| MB'000 | R  | RMB'000      | RMB'000     | RMB'000       |
| 2幣千元   | 人目 | 人民幣千元        | 人民幣千元       | 人民幣千元         |

Fair value measurement for: 就下列各項的

公允值計量:

就下列各項的 公允值計量:

商用物業

Commercial properties 商用物業 28,547 28,547

During the year, there were no transfers into or out of Level 3 (2015: Nil).

年內,概無轉入第三級或自第三級轉出(二 零一五年:無)。



#### 18. LAND USE RIGHTS

### 18. 土地使用權

|  |              | <b>2016</b><br>二零一六年<br><b>RMB'000</b><br>人民幣千元 | 2015<br>二零一五年<br>RMB'000<br>人民幣千元 |
|--|--------------|---|-----------------------------------|
| Carrying amount at beginning of year           | 年初賬面值        | 908,368   | 1,073,291                         |
| Transfers from construction                    | 轉撥自在建工程      | 900,300   | 1,073,291                         |
| in progress (note 16)                          | (附註16)       | _   | 41,807                            |
| Additions during the year                      | 年內添置         | 46,285  | 17,093                            |
| Acquisition of subsidiaries                    | <b>收購子公司</b> | 76,555  | -                                 |
| Transfers from assets of disposal              | 轉撥自持有待售的     |   |                                   |
| groups classified as held for sale             | 處置組資產        | 2,578   | _                                 |
| Disposal of a subsidiary (note 45)             | 出售子公司(附註45)  | _   | (141,651)                         |
| Disposal                                       | 出售           | (3,716)   | (6,057)                           |
| Assets of disposal groups classified           | 分類為持有待售的處置組  |   | , ,                               |
| as held for sale                               | 資產           | _   | (50,110)                          |
| Amortisation provided during the year (note 7) | 年內計提攤銷(附註7)  | (24,760)  | (26,005)                          |
|  |              |   |                                   |
| Carrying amount at end of year                 | 年終賬面值        | 1,005,310                                       | 908,368                           |
|  |              |   |                                   |
| Current portion included in prepayments,       | 計入流動資產中預付款、  |   |                                   |
| deposits and other receivables under           | 按金及其他應收款項的   |   |                                   |
| current assets (note 28)                       | 即期部分(附註28)   | 21,516  | 19,688                            |
| Non-current portion                            | 非即期部分        | 983,794   | 888,680                           |
|  |              |   |                                   |
|  |              | 1,005,310                                       | 908,368                           |

Certain land use rights of the Group with net book values of approximately RMB21,867,000 (2015: RMB9,485,000) and RMB93,215,000 (2015: RMB23,454,000) have been pledged to secure the short term bank loans and long term bank loans of the Group, details of which are set out in note 32 to the financial statements.

本集團賬面淨值約人民幣21,867,000元 (二零一五年:人民幣9,485,000元)及人 民幣93,215,000元(二零一五年:人民幣 23,454,000元)的若干土地使用權已作為 本集團短期銀行貸款及長期銀行貸款的抵 押,有關詳情載於財務報表附註32。



#### 19. GOODWILL

#### 19. 商譽

|   |                                  | <b>2016</b><br>二零一六年<br><b>RMB'000</b><br>人民幣千元 | 2015<br>二零一五年<br>RMB'000<br>人民幣千元 |
|---|----------------------------------|---|-----------------------------------|
| Carrying amount at 1 January Acquisition of subsidiaries Impairment during the year (note 21) | 於一月一日的賬面值<br>收購子公司<br>年內減值(附註21) | 5,850,599<br>930,713<br>(2,253,794)             | 5,837,501<br>13,098<br>–          |
| Carrying amount at 31 December  | 於十二月三十一日的賬面值                     | 4,527,518                                       | 5,850,599                         |

During 2016, Yashili, a 51.01% indirectly owned subsidiary of the Company, acquired a 100% equity interest in Dumex China. The business acquisition gave rise to goodwill of RMB718,476,000. Further details of the acquisition are included in note 44 to the financial statements.

During 2016, Linxia Yiqing Muslim Food Co., Ltd. ("Linxia Yiging"), a 70% indirectly owned subsidiary of the Company, acquired a 70% equity interest in Inner Mongolia Yiqing Food Co., Ltd. ("Inner Mongolia Yiqing") from Inner Mongolia Fuyuan Farming Co., Ltd. ("Fuyuan"), an associate of the Group, and acquired a 30% equity interest in Inner Mongolia Yiqing from independent third parties. The business acquisition gave rise to goodwill of RMB48,452,000. Further details of the acquisition are included in note 44 to the financial statement.

During 2016, the Group acquired an additional 87% equity interest in Shanghai Mengniu Dairy Co., Ltd. ("Shanghai Mengniu"), in which the Group originally had an equity interest of 13%. The business acquisition gave rise to goodwill of RMB125,212,000. Further details of the acquisition are included in note 44 to the financial statements.

During 2016, the Group acquired nine other subsidiaries from third parties. These subsidiaries are mainly engaged in the sale of dairy products. The total purchase consideration for these acquisitions were in the form of cash of RMB40,638,000 paid at acquisition date. These business acquisitions gave rise to goodwill of RMB38,573,000 in total.

During 2015, the Group acquired an additional 72% equity interest in Wuhan Mengniu Dairy Co., Ltd. ("Wuhan Mengniu"), in which the Group originally had an equity interest of 28%, from an independent third party. Wuhan Mengniu is mainly engaged in the sale of dairy products. The purchase consideration for the acquisition was in the form of cash of RMB40,103,000 paid at the acquisition date. This business acquisition gave rise to goodwill of RMB13,098,000.

As at 31 December 2016 and 2015, the goodwill was tested for impairment (note 21).

二零一六年內,本公司間接擁有51.01% 權益的子公司雅士利收購多美滋中國全 部股權。是項業務收購產生商譽人民幣 718,476,000元。收購進一步詳情載於財務 報表附註44。

二零一六年內,本公司間接擁有70%股權的 子公司臨夏壹清清真食品有限公司(「臨夏壹 清」)向本集團聯營公司內蒙古富源牧業有限 責任公司(「富源」) 收購內蒙古壹清食品有限 公司(「內蒙壹清」)70%股權,並向獨立第三 方收購內蒙壹清30%股權。是項業務收購產 生商譽人民幣48,452,000元。收購進一步詳 情載於財務報表附註44。

二零一六年內,本集團收購上海蒙牛乳業有 限公司(「上海蒙牛」)額外87%股權(本集團 原於該公司持有13%股權)。是項業務收購 產生商譽人民幣125,212,000元。收購進一 步詳情載於財務報表附註44。

二零一六年內,本集團向第三方收購其他九 間子公司。此等子公司主要從事銷售乳製 品。此等收購的總收購代價以現金形式支 付,於收購日期支付人民幣40,638,000元。 此等業務收購產生商譽共人民幣38,573,000 元。

二零一五年,本集團向一名獨立第三方收 購武漢蒙牛乳業有限公司(「武漢蒙牛」)額 外72%股權(本集團原於該公司持有28% 股權)。武漢蒙牛主要從事銷售乳製品。收 購代價以現金人民幣40,103,000元於收購 日期支付。是項業務收購產生商譽人民幣 13.098.000元。

於二零一六年及二零一五年十二月三十一 日,商譽已進行減值測試(附註21)。



### 20. OTHER INTANGIBLE ASSETS

#### Movements of other intangible assets are as follows:

## 20. 其他無形資產 其他無形資產變動如下:

|  |  | Patents and<br>licences<br>專利及特許權<br>RMB'000<br>人民幣千元 | Trademarks<br>商標<br>RMB'000<br>人民幣千元<br>Note a<br>附註a | Computer<br>software<br>電腦軟件<br>RMB'000<br>人民幣千元 | Others<br>其他<br>RMB'000<br>人民幣千元<br>Note b<br>附註b | Total<br>總計<br>RMB'000<br>人民幣千元         |
|--|--|---|---|--|---|---|
| Cost at 1 January 2016, net of accumulated amortisation Acquisition of subsidiaries Additions Transfer from construction in progress (note 16) | 於二零一六年一月一日,<br>按成本值,扣減累計攤銷<br>收購子公司<br>添置<br>轉撥自在建工程<br>(附註16) | 1,803<br>-<br>-                                       | 1,542,259<br>301,155<br>-                             | 175,296<br>93<br>10,922<br>5,010                 | 11,660<br>75,952<br>-                             | 1,731,018<br>377,200<br>10,922<br>5,010 |
| Amortisation provided during the year (note 7)   | 年內計提攤銷<br>(附註7)  | (644)   | (1,560)   | (34,161)   | (1,538)   | (37,903)                                |
| At 31 December 2016  | 於二零一六年十二月三十一日  | 1,159   | 1,841,854   | 157,160  | 86,074  | 2,086,247                               |
| At 31 December 2016<br>Cost<br>Accumulated amortisation  | 於二零一六年十二月三十一日<br>成本<br>累計攤銷                                    | 5,313<br>(4,154)                                      | 1,857,064<br>(15,210)                                 | 247,014<br>(89,854)                              | 91,142<br>(5,068)                                 | 2,200,533<br>(114,286)                  |
| Net carrying amount  | 賬面淨值   | 1,159   | 1,841,854   | 157,160  | 86,074  | 2,086,247                               |
| Cost at 1 January 2015, net of accumulated amortisation Additions Transfer from construction in progress (note 16)                             | 於二零一五年一月一日,<br>按成本值,扣減累計攤銷<br>添置<br>轉撥自在建工程<br>(附註16)          | 9,605   | 1,543,819<br>-  | 53,757<br>7,737<br>133,518                       | 13,194  | 1,620,375<br>7,737<br>133,518           |
| Disposal Assets of disposal groups classified  | 出售<br>分類為持有待售的   | (3,333)   | -   | (3,184)  | -   | (6,517)                                 |
| as held for sale (note 12)  Amortisation provided  during the year (note 7)  | 處置組資產(附註12)<br>年內計提攤銷<br>(附註7)                                 | (4,469)   | (1,560)   | (144)  | (1,534)   | (144)<br>(23,951)                       |
| At 31 December 2015  | 於二零一五年十二月三十一日  | 1,803   | 1,542,259   | 175,296  | 11,660  | 1,731,018                               |
| At 31 December 2015<br>Cost<br>Accumulated amortisation  | 於二零一五年十二月三十一日<br>成本<br>累計攤銷                                    | 5,336<br>(3,533)                                      | 1,555,909<br>(13,650)                                 | 232,599<br>(57,303)                              | 15,195<br>(3,535)                                 | 1,809,039<br>(78,021)                   |
| Net carrying amount  | 賬面淨值   | 1,803   | 1,542,259   | 175,296  | 11,660  | 1,731,018                               |



## 20. OTHER INTANGIBLE ASSETS (continued)

- (a) There were five trademarks: a trademark acquired in 2007 at a cost of RMB15,690,000, which was stated at cost less any impairment losses and was amortised on the straightline basis over its estimated useful life of 10 years; four trademarks acquired as part of business combination in 2010 at RMB174,219,000, in 2013 at RMB1,366,000,000, in 2016 at RMB283.047.000 and RMB18.108.000 respectively, which were regarded as having indefinite useful lives because the trademarked products are expected to generate net cash inflows indefinitely. As at 31 December 2016 and 2015, the four trademarks with indefinite useful lives were tested for impairment (note 21).
- Others represented the exclusive right of distribution channels (b) of RMB78,147,000 acquired as part of business combinations, and the customer relationships with an amount of RMB13,000,000 acquired as part of a business combination in 2014. They were stated at cost less any impairment losses and were amortised on the straight-line basis over their estimated useful lives ranging from 10 to 15 years.

#### 21. IMPAIRMENT TESTING OF GOODWILL AND TRADEMARKS WITH INDEFINITE **USEFUL LIVES**

Goodwill and trademarks with indefinite useful lives acquired through business combinations have been allocated to the following cash-generating units (the "CGUs") or groups of cash-generating units (the "CGU Groups") for impairment testing:

- liquid milk products CGU Group excluding Shijiazhuang Junlebao Dairy Co., Ltd. ("Junlebao") CGU Group;
- ice cream products CGU Group excluding Yiging CGU;
- milk powder products CGU Group;
- low temperature products CGU Group;
- Junlebao CGU Group; and
- Yiqing CGU.

## 20. 其他無形資產附註:(續)

- 商標共有五個:一個於二零零十年按成 本人民幣15,690,000元收購,已按成本 值減去任何減值損失列賬及以直線法按 其估計可使用年期十年攤銷; 四個則為 業務合併一部分,分別於二零一零年及 二零一三年以人民幣174.219.000元及人 民幣1.366.000.000元收購,以及於二零 一六年以人民幣283,047,000元及人民幣 18,108,000元收購,並因商標產品預期可 以無限期產生淨現金流入而被視為擁有無 限可使用年期。於二零一六年及二零一五 年十二月三十一日,上述四個無限年期的 商標已進行減值測試(附註21)。
- 其他指作為業務合併的一部分,以人民幣 78.147.000元收購的分銷渠道專營權,以 及作為業務合併一部分,於二零一四年以 人民幣13,000,000元收購的客戶關係。彼 等按成本減任何減值虧損列賬並就彼等介 乎10至15年的估計可使用年期按直綫基準 攤銷。

#### 21. 商譽及無限年期商標的減值測試

透過業務合併取得的商譽及無限年期商標已 分配至下列現金產生單位(「現金產生單位」) 或現金產生單位組別(「現金產生單位組別」) 作減值測試:

- 液態奶產品現金產生單位組別(石家莊 君樂寶乳業有限公司(「君樂寶」)現金 產生單位組別除外);
- 冰淇淋產品現金產生單位組別(壹清現 金產生單位除外);
- 奶粉產品現金產生單位組別;
- 低溫產品現金產生單位組別;
- 君樂寶現金產生單位組別;及
- 壹清現金產生單位。



#### 21. IMPAIRMENT TESTING OF GOODWILL AND TRADEMARKS WITH INDEFINITE USEFUL LIVES (continued)

Goodwill and trademarks with indefinite useful lives before impairment provision allocated to each of the CGUs or CGU Groups are as follows:

#### 21. 商譽及無限年期商標的減值測試 (續)

分配至各現金產生單位或現金產生單位組別 的減值撥備前商譽及無限可使用年期商標的 總額如下:

| Liquid milk products<br>液態奶產品 |                                | Ice cream<br>products<br>冰淇淋產品  |   | proc   | lucts                | prod   | ucts   |  |  |  | •  |   |  | To<br>總  |  |
|-------------------------------|--------------------------------|---|---|--|----------------------|--|--|--|--|--|--|---|--|--|--|
| 2016                          | 2015                           | 2016  | 2015  |  | 2015                 |  | 2015   |  | 2015   |  | 2015   |   | 2015   | 2016   | 2015   |
| 二零一六年<br>RMB'000              | 二苓一五年<br>RMB'000               | 二零一六年<br>RMB'000  | 二零一五年<br>RMB'000  | 二零一六年<br>RMB'000   | 二苓一五年<br>RMB'000     | 二零一六年<br>RMB'000   | 二苓一五年<br>RMB'000   | 二零一六年<br>RMB'000   | 二苓一五年<br>RMB'000   | 二零一六年<br>RMB'000   | 二零一五年<br>RMB'000   | 二零一六年<br>RMB'000  | 二苓一五年<br>RMB'000   | 二零一六年<br>RMB'000   | 二零一五年<br>RMB'000   |
| 人民幣千元                         | 人民幣千元                          | 人民幣千元   | 人民幣千元   | 人民幣千元  | 人民幣千元                | 人民幣千元  | 人民幣千元  | 人民幣千元  | 人民幣千元  | 人民幣千元  | 人民幣千元  | 人民幣千元   | 人民幣千元  | 人民幣千元  | 人民幣千元  |
| 2// 246                       | 167 /00                        | 22 065  | 22025   | £ 020 022  | 5 220 247            | 1//0 560   | 1/0 560  | 202 202  | 000 000  |  | 12 000   | 49 AEO  |  | 6 701 212  | 5,850,599  |
| -                             | -                              | 20,000  | 20,000  | 1,649,047  | 1,366,000            | -  | 142,000  | 174,219  | 174,219  | -  | -  | 18,108  | -  | 1,841,374  | 1,540,219  |
| 344 316                       | 167 433                        | 23 865  | 23.865  | 7 587 870  | 6 586 347            | 142 563  | 1/12 563   | 457 519  | 457 519  |  | 13 008   | 66 560  |  | 8 622 686  | 7,390,818  |
|                               | 液態<br>2016<br>二零一六年<br>RMB'000 | 液態別産品 2016 2015 二零一六年 二零一五年 RMB'000 RMB'000 人民幣千元 人民幣千元 344,316 167,433 | Liquid milk products 液態奶産品     prod 水淇)       2016     2015     2016       二零一六年     二零一六年     二零一六年       RMB'000     RMB'000     RMB'000       人民幣千元     人民幣千元       344,316     167,433     23,865       -     - | Liquid milk products<br>液態粉產品         products<br>冰淇淋產品           2016         2015         2016         2015           二零一六年         二零一五年         二零一五年         二零一五年         八层十五           RMB'000         RMB'000         RMB'000         RMB'000         RMB'000           人民幣千元         人民幣千元         人民幣千元         人民幣千元           344,316         167,433         23,865         23,865           -         -         -         - | Liquid milk products | Liquid milk products<br>液態奶産品         products<br>冰淇淋産品         products<br>奶粉産品           2016         2015         2016         2015         2016         2015           二零一六年         二零一六年         二零一五年         二零一五年         二零一五年         二零一五年         二零一五年         二零一五年         二零一五年         八零一五年         月MB'000         RMB'000         RMB'000 | Liquid milk products<br>液態奶產品         products<br>冰淇淋產品         products<br>奶粉產品         products<br>低溫           2016         2015         2016         2015         2016 | Liquid milk products<br>液態奶産品         products<br>冰淇淋産品         products<br>奶粉産品         products<br>低温産品           2016         2015         2016         2016         2016         2016         2016         2016         2016         2016         2016         2016         2016         2016         2016         2016         2016         2016         2016 | Liquid milk products<br>液態奶産品         products<br>冰淇淋産品         products<br>奶粉産品         products<br>低温産品         Juni<br>君師           2016         2015         2016         2016         2015         2016         2015         2016 | Liquid milk products<br>液態奶産品         products<br>水淇淋産品         products<br>奶粉産品         products<br>低温産品         Junlebao<br>君業實           2016         2015         2016         2016         2015         2016         2016         2016         2016         2016         2016         2016         2016         2016         2016         2016         2016         2016         2016         2016 <th>Liquid milk products<br/>液態奶産品         products         products         products         Juniebao         Wuhan I           2016         2015         2016         2015         2016         2015         2016         2015         2016         2015         2016         2015         2016         2015         2016         2015         2016         2015         2016         2016         2015         2016         2015         2016         201</th> <th>Liquid milk products         products         products         Junlebao         Wuhan Mengniu*           液態奶産品         水淇淋産品         奶粉産品         低温產品         君典實         配減薬牛*           2016         2015         2016</th> <th>Liquid milk products         products         products         products         products         Junlebao         Wuhan Mengniu¹         Yic           液態奶產品         冰淇淋產品         奶粉產品         低温產品         君樂寶         武漢蒙牛*         重           2016         2015         2016         2016</th> <th>Liquid milk products 液態奶産品         products         products         products         Juniebao         Wuhan Mengniu<sup>1</sup> (Wing 武漢章十<sup>4</sup> (重清)           2016         2015         2016         2016         2015         2016         2015         2016         2016         2015         2016         2016         &lt;</th> <th>Liquid milk products         products         products         products         June base         Wuhan Mengniu*         Yiqing         To           凍機奶産品         冰淇淋産品         奶粉產品         低温產品         君樂實         之016         2015         2016         2016         2015         2016         2015         2016         2015         2016         2015         2016         2015         2016         2015         2016         2015         2016         2015         2016         2015         2016         2015         2016         2015         2016         2015         2016         2015         2016         2015         2016         2015         2016         2015         2016         2015         2016         2</th> | Liquid milk products<br>液態奶産品         products         products         products         Juniebao         Wuhan I           2016         2015         2016         2015         2016         2015         2016         2015         2016         2015         2016         2015         2016         2015         2016         2015         2016         2015         2016         2016         2015         2016         2015         2016         201 | Liquid milk products         products         products         Junlebao         Wuhan Mengniu*           液態奶産品         水淇淋産品         奶粉産品         低温產品         君典實         配減薬牛*           2016         2015         2016 | Liquid milk products         products         products         products         products         Junlebao         Wuhan Mengniu¹         Yic           液態奶產品         冰淇淋產品         奶粉產品         低温產品         君樂寶         武漢蒙牛*         重           2016         2015         2016         2016 | Liquid milk products 液態奶産品         products         products         products         Juniebao         Wuhan Mengniu <sup>1</sup> (Wing 武漢章十 <sup>4</sup> (重清)           2016         2015         2016         2016         2015         2016         2015         2016         2016         2015         2016         2016         < | Liquid milk products         products         products         products         June base         Wuhan Mengniu*         Yiqing         To           凍機奶産品         冰淇淋産品         奶粉產品         低温產品         君樂實         之016         2015         2016         2016         2015         2016         2015         2016         2015         2016         2015         2016         2015         2016         2015         2016         2015         2016         2015         2016         2015         2016         2015         2016         2015         2016         2015         2016         2015         2016         2015         2016         2015         2016         2015         2016         2015         2016         2 |

The goodwill allocated to Wuhan Mengniu CGU in 2015 was reallocated to liquid milk products CGU Group due to the Group's reorganisation.

The recoverable amount of each CGU or CGU Group has been determined based on a value in use calculation using cash flow projections based on financial budgets or forecasts approved by senior management covering a five-year period.

Assumptions were used in the value in use calculation of each CGU or CGU Group for 31 December 2016 and 2015. The following describes each key assumption on which management has based its cash flow projections to undertake impairment testing of goodwill:

- Budgeted gross margins The basis used to determine the value assigned to the budgeted gross margins is the average gross margin achieved in the three years immediately before the budget year, adjusted for expected efficiency improvements and expected increase in production costs.
- Raw materials price fluctuation Reference is made to b) the actual data of the past year of countries from where raw materials are sourced.

基於本集團重組,二零一五年分配予 武漢蒙牛現金產生單位的商譽重新分 配予液態奶產品現金產生單位組別。

各現金產生單位或現金產生單位組別的可收 回金額以經高級管理人員批准的五年財政預 算或預測為基準,採用現金流量預測計算所 得的使用價值予以釐定。

計算二零一六年及二零一五年十二月三十一 日各現金產生單位或現金產生單位組別的使 用價值時採用若干假設。管理層按現金流量 預測進行商譽減值測試所依據的各項主要假 設詳述如下:

- 預算毛利率-用於釐定預算毛利率價 值的基準乃緊接預算年度前三年達致 的平均毛利率,並因應預計效能提升 及預期生產成本增加而予以調整。
- 原材料價格變動一參考原料採購國家 往年實際數據。



## 21. IMPAIRMENT TESTING OF GOODWILL AND TRADEMARKS WITH INDEFINITE

#### LIVES (continued)

- Discount rates The discount rates used are before tax and reflect specific risks relating to the relevant CGUs or CGU Groups.
- Growth rates The growth rates used to extrapolate the cash flows beyond the five-year period are based on the estimated growth rate of each unit taking into account the industry growth rate, past experience and the medium or long term growth target of each CGU or CGU Group.

The discount rates applied to cash flow projections and the growth rates used to extrapolate cash flows beyond the fiveyear period are as follows:

### 21. 商譽及無限年期商標的減值測試 (續)

- 折現率一所用折現率乃税前並反映有 關現金產生單位或現金產生單位組別 的特定風險。
- d) 增長率-用於推算五年期以後現金流 量的增長率,乃以各單位的估計增長 率為基準,並考慮行業增長率、過往 經驗及各現金產生單位或現金產生單 位組別的中長期增長目標計算所得。

用於現金流量預測的折現率及用於五年期以 後現金流量推斷的增長率如下:

|                                    |               | Discou<br>折羽         | int rate<br>見率 | Growth rate<br>增長率   |               |  |
|------------------------------------|---------------|----------------------|----------------|----------------------|---------------|--|
|                                    |               | <b>2016</b><br>二零一六年 | 2015<br>二零一五年  | <b>2016</b><br>二零一六年 | 2015<br>二零一五年 |  |
|                                    |               |                      |                |                      |               |  |
| Liquid milk products CGU Group     | 液態奶產品現金產生單位組別 | 11.40%               | 10.36%         | 4.0%                 | 4.0%          |  |
| Ice cream products CGU Group       | 冰淇淋產品現金產生單位組別 | 11.27%               | 10.53%         | 3.0%                 | 3.0%          |  |
| Milk powder products CGU Group     | 奶粉產品現金產生單位組別  | 12.16%               | 11.85%         | 3.0%                 | 3.0%          |  |
| Low temperature products CGU Group | 低溫產品現金產生單位組別  | 16.75%               | 16.19%         | 3.0%                 | 3.0%          |  |
| Junlebao CGU Group                 | 君樂寶現金產生單位組別   | 14.71%               | 14.53%         | 4.0%                 | 4.0%          |  |
| Wuhan Mengniu CGU                  | 武漢蒙牛現金產生單位    | n/a                  | 12.67%         | n/a                  | 3.0%          |  |
|                                    |               | 不適用                  |                | 不適用                  |               |  |
| Yiqing CGU                         | 壹清現金產生單位      | 13.63%               | n/a            | 3.0%                 | n/a           |  |
|                                    | ,             |                      | 不適用            |                      | 不適用           |  |



## 21. IMPAIRMENT TESTING OF GOODWILL AND TRADEMARKS WITH INDEFINITE

LIVES (continued)

The values assigned to key assumptions are consistent with external information sources.

During 2016, due to the deterioration of the performance of the milk powder product CGU Group, the directors have consequently determined to recognise an impairment loss of the goodwill directly related to the milk powder product CGU Group amounting to RMB2,253,794,000 (note 6). The recoverable amount of the milk powder product CGU Group amounted to RMB7,544,021,000 as at 31 December 2016.

The sensitivity analysis for the milk powder product CGU Group on the key assumptions used in the calculation of value in use, taken individually, gives the following results:

### 21. 商譽及無限年期商標的減值測試 (續)

主要假設的價值與外部數據來源一致。

二零一六年內,奶粉產品現金產生單位組別 表現倒退,董事其後確認直接有關奶粉產 品現金產生單位組別的商譽減值虧損人民幣 2,253,794,000元(附註6)。於二零一六年 十二月三十一日,奶粉產品現金產生單位組 別的可收回金額為人民幣7.544.021.000元。

計算使用價值時所用的主要假設各自進行的 奶粉產品現金產生單位組別敏感度分析結果 如下:

|                              | Reasonably possible change<br>合理可能變動 | Additional impairment<br>額外減值<br>RMB'000<br>人民幣千元 |  |  |
|------------------------------|--------------------------------------|---|--|--|
| Revenue growth rate<br>收入增長率 | Decrease 2%<br>減少2%                  | 642,919   |  |  |
| Gross margin rate<br>毛利率     | Decrease 1%<br>減少1%                  | 639,273   |  |  |
| Discount rate<br>折現率         | Increase 1%<br>增加1%                  | 1,044,822   |  |  |

Except for the milk powder product CGU Group, in the opinion of the Company's directors, any reasonably possible change in the key assumptions on which the recoverable amount is based would not cause the CGU's or CGU Group's carrying amount to exceed its recoverable amount.

董事認為,除奶粉產品現金產生單位組別 外,釐定可收回金額時所用主要假設的任何 合理可能變動不會導致現金產生單位或現金 產生單位組別賬面值超逾其可收回金額。



#### 22. INVESTMENTS IN ASSOCIATES

## 22. 於聯營公司的投資

|  |                  | 2016<br>二零一六年<br>RMB'000<br>人民幣千元 | 2015<br>二零一五年<br>RMB'000<br>人民幣千元 |
|--|------------------|-----------------------------------|-----------------------------------|
| Share of net assets<br>Goodwill on acquisition | 應佔淨資產<br>收購獲得的商譽 | 3,042,538<br>1,089,561            | 3,096,322<br>1,089,561            |
|  |                  | 4,132,099                         | 4,185,883                         |

The Group's trade receivable and payable balances with associates are disclosed in note 50 to the financial statements.

本集團與聯營公司之間的應收賬款及應付賬 款結餘於財務報表附註50中披露。

Particulars of the material associate are as follows:

重要聯營公司詳情如下:

| Name<br>名稱                          | Particulars of issued shares held 持有已發行股份詳情 |                | Percentag<br>interest att<br>the Group<br>本集團應<br>百分比 | ributable to<br>(indirect)<br>佔的股權<br>(間接) | Principal activities<br>主要業務 |
|-------------------------------------|---|----------------|---|--|------------------------------|
| China Modern Dairy Holdings Ltd.(i) | Ordinary shares of                          | Cayman Islands | 二零一六年<br><b>25.4</b> %                                | 二零一五年<br>25.4%                             | Production and sale of milk  |
| 中國現代牧業控股有限公司(i)                     | HK\$0.1 each<br>每股面值0.1港元的<br>普通股           | 開曼群島           | 25.4%   | 25.4%                                      | 生產及出售牛奶                      |

- Not audited by Ernst & Young, Hong Kong or another member firm of the Ernst & Young global network
- 未經香港安永會計師事務所或安永全球網 絡的其他成員公司審核。



#### 22. INVESTMENTS IN ASSOCIATES (continued)

China Modern Dairy, which is considered a material associate of the Group, is a strategic partner of the Group mainly engaged in the manufacture and distribution of raw milk and is accounted for using the equity method.

The following table illustrates the summarised financial information of China Modern Dairy extracted from its financial statements, adjusted base on the fair value valuation of its assets and liabilities at the acquisition date, reconciled to the carrying amount in the consolidated financial statements:

#### 22. 於聯營公司的投資(續)

中國現代牧業被視為本集團重要聯營公司, 為本集團主要從事原奶生產及經銷業務的策 略伙伴,並以權益法入賬。

下表列示中國現代牧業的財務資料概要(摘 錄自其財務報表,並根據於收購日期其資產 及負債的公允值估值調整)及與綜合財務報 表賬面值的對賬:

|                                 |           | <b>2016</b><br>二零一六年<br>RMB'000<br>人民幣千元 | 2015<br>二零一五年<br>RMB'000<br>人民幣千元 |
|---------------------------------|-----------|--|-----------------------------------|
| Current assets                  | 流動資產      | 3,552,655                                | 2,952,869                         |
| Non-current assets              | 非流動資產     | 14,027,737                               | 14,351,989                        |
| Current liabilities             | 流動負債      | 7,825,119                                | 7,238,778                         |
| Non-current liabilities         | 非流動負債     | 2,860,689                                | 2,319,026                         |
|                                 |           |  |                                   |
| Net assets                      | 淨資產       | 6,894,584                                | 7,747,054                         |
| Less: Non-controlling interests | 減:非控股股東權益 | (101,383)                                | (168,135)                         |
| Attributable to owners of       | 中國現代牧業    |  |                                   |
| China Modern Dairy              | 擁有人應佔     | 6,793,201                                | 7,578,919                         |



## 22. INVESTMENTS IN ASSOCIATES (continued)

#### Reconciliation to the Group's interest in the associate:

## 22. 於聯營公司的投資(續)

本集團於聯營公司的權益調整如下:

|   |  | <b>2016</b><br>二零一六年<br>RMB'000<br>人民幣千元 | 2015<br>二零一五年<br>RMB'000<br>人民幣千元 |
|---|--|--|-----------------------------------|
| Proportion of the Group's ownership         | 本集團擁有權所佔比例                                   | 25.4%                                    | 25.4%                             |
| Group's share of net assets attributable to | 本集團分佔聯營公司                                    |  |                                   |
| owners of the associate, excluding goodwill | 擁有人應佔資產淨值,<br>不包括商譽                          | 1,726,152                                | 1,925,803                         |
| Group's share of net assets of an unlisted  | 本集團分佔聯營公司國內                                  | .,,                                      | .,0_0,000                         |
| domestic subsidiary of the associate,       | 一間非上市子公司的                                    | 00 507                                   | 110.070                           |
| excluding goodwill                          | 資產淨值,不包括商譽                                   | 90,507                                   | 110,879                           |
| Goodwill on acquisition                     | 收購獲得的商譽<br>(第1)                              | 1,048,421                                | 1,048,421                         |
| Exchange realignment                        | 匯兑調整<br>———————————————————————————————————— | 301,224                                  | 107,560                           |
|   |  |  |                                   |
| Carrying amount of the investment           | 投資賬面值  | 3,166,304                                | 3,192,663                         |
|   |  |  |                                   |
| Revenue                                     | 收入   | 4,862,311                                | 4,826,341                         |
| Profit/(loss) for the year                  | 本年利潤/(虧損)                                    | (785,495)                                | 343,718                           |
| Total comprehensive income/(loss)           | 年度全面收益總額/(虧損)                                |  |                                   |
| for the year                                |  | (785,495)                                | 343,718                           |
| Dividend received                           | 已收股息   | -  | 13,843                            |
|   |  |  |                                   |
| Fair value of the Group's investment        | 本集團投資公允值                                     | 2,302,911                                | 2,269,785                         |

The following table illustrates the aggregate financial information of the Group's associates that are not individually material extracted from their unaudited management accounts:

下表顯示本集團聯營公司(個別而言並不重 大)的財務資料總述(摘錄自其未經審核管理 賬目):

|  |  | <b>2016</b><br>二零一六年<br><b>RMB'000</b><br>人民幣千元 | 2015<br>二零一五年<br>RMB'000<br>人民幣千元 |
|--|--|---|-----------------------------------|
| Aggregate carrying amount of the Group's investments in the associates   | 本集團於聯營公司投資的<br>賬面值總額   | 965,795   | 993,220                           |
| Share of the associates' revenues and profits/(losses): Revenues Profit/(loss) for the year Total comprehensive income/(loss) for the year | 分佔聯營公司的溢利及<br>利潤/(虧損):<br>收入<br>本年利潤/(虧損)<br>年度全面收益/(虧損)<br>總額 | 1,001,752<br>(10,093)<br>(10,093)               | 1,696,500<br>43,760<br>43,760     |



#### 22. INVESTMENTS IN ASSOCIATES (continued)

All the above associates have been accounted for using the equity method in these financial statements. The Group has discontinued the recognition of its share of losses of certain associates because the share of losses of the associates exceeded the Group's interests in these associates. The amounts of the Group's unrecognised share of losses of these associates for the current year and cumulatively were RMB47,752,000 (2015: RMB31,377,000) and RMB117,447,000 (2015: RMB100,888,000), respectively.

#### 23. DEFERRED TAX

The movements in the deferred tax assets during the year are as follows:

Deferred tax assets:

#### 22. 於聯營公司的投資(續)

上述所有聯營公司已採用權益法於財務報 表內處理。本集團已終止確認其所佔若干 聯營公司的虧損,因為應佔聯營公司的虧 損超過本集團於聯營公司的權益。於本年 度,本集團未確認應佔該等聯營公司的虧 損及累計虧損分別為人民幣47,752,000元 (二零一五年:人民幣31,377,000元)及人 民幣117,447,000元(二零一五年:人民幣 100,888,000元)。

#### 23. 搋延税項

年內遞延税項資產變動如下:

遞延所得税資產:

|   |                           | Tax losses<br>available for<br>offsetting<br>future<br>taxable | Write-<br>down of<br>inventories<br>to net<br>realisable            | Provision<br>for trade<br>receivables<br>and others | Impairment of property, plant and  | Un-<br>invoiced                    | Deferred                 | Share<br>award                 |                        |                        |
|---|---------------------------|--|---|---|------------------------------------|------------------------------------|--------------------------|--------------------------------|------------------------|------------------------|
| Deferred tax arising from:                    |                           | profits  | value   | receivable  | equipment                          | accruals                           | income                   | scheme                         | Others                 | Total                  |
| 遞延稅項來自:                                       |                           | 可抵銷日後<br>應課税利潤的<br>税項虧損<br>RMB'000<br>人民幣千元                    | <ul><li>撤減存貨至</li><li>可變現淨值</li><li>RMB'000</li><li>人民幣千元</li></ul> | 應收賬款及<br>其他應收<br>款項撥備<br>RMB'000<br>人民幣千元           | 物業、廠房<br>及設備減值<br>RMB'000<br>人民幣千元 | 未獲得發票<br>的預提費用<br>RMB'000<br>人民幣千元 | 遞延收入<br>RMB'000<br>人民幣千元 | 股票獎勵<br>計劃<br>RMB'000<br>人民幣千元 | 其他<br>RMB'000<br>人民幣千元 | 總計<br>RMB'000<br>人民幣千元 |
| At 1 January 2016 Acquisition of subsidiaries | 於二零一六年一月一日<br>收購子公司(附註44) | 141,435  | 5,970   | 523   | 724                                | 104,304                            | 38,302                   | 3,228                          | 13,048                 | 307,534                |
| (note 44)                                     |                           | 33,323   | -   | -   | -                                  | -                                  | -                        | -                              | -                      | 33,323                 |
| Exchange alignment                            | 匯兑調整                      | 1,720  | -   | -   | -                                  | -                                  | -                        | -                              | -                      | 1,720                  |
| Credited/(charged) to profit or loss          | 損益內記賬/(支賬)                | 58,744   | 3,516   | 12,312  | 439                                | 38,236                             | 50,627                   | 14,747                         | 7,925                  | 186,546                |
| At 31 December 2016                           | 於二零一六年十二月三十一日             | 235,222  | 9,486   | 12,835  | 1,163                              | 142,540                            | 88,929                   | 17,975                         | 20,973                 | 529,123                |



### 23. DEFERRED TAX (continued)

The movements in the deferred tax assets during the year are as follows: (continued)

Deferred tax assets: (continued)

### 23. 遞延税項(續)

年內遞延税項資產變動如下:(續)

遞延所得税資產:(續)

|                           |             | Tax losses    | Write-      |             |              |           |          |          |             |         |          |
|---------------------------|-------------|---------------|-------------|-------------|--------------|-----------|----------|----------|-------------|---------|----------|
|                           |             | available for | down of     | Provision   |              |           |          |          |             |         |          |
|                           |             | offsetting    | inventories | for trade   | Impairment   |           |          |          |             |         |          |
|                           |             | future        | to net      | receivables | of property, | Un-       |          | Share    | Derivative  |         |          |
|                           |             | taxable       | realisable  | and others  | plant and    | invoiced  | Deferred | award    | financial   |         |          |
| Deferred tax arising from | :           | profits       | value       | receivable  | equipment    | accruals  | income   | scheme   | instruments | Others  | Total    |
|                           |             | 可抵銷日後         |             | 應收賬款及       |              |           |          |          |             |         |          |
|                           |             | 應課税利潤的        | 撇減存貨至       | 其他應收        | 物業、廠房        | 未獲得發票     |          | 股票       | 衍生金融        |         |          |
| 遞延税項來自:                   |             | 税項虧損          | 可變現淨值       | 款項撥備        | 及設備減值        | 的預提費用     | 遞延收入     | 獎勵計劃     | 工具          | 其他      | 總計       |
|                           |             | RMB'000       | RMB'000     | RMB'000     | RMB'000      | RMB'000   | RMB'000  | RMB'000  | RMB'000     | RMB'000 | RMB'000  |
|                           |             | 人民幣千元         | 人民幣千元       | 人民幣千元       | 人民幣千元        | 人民幣千元     | 人民幣千元    | 人民幣千元    | 人民幣千元       | 人民幣千元   | 人民幣千元    |
|                           |             |               |             |             |              |           |          |          |             |         |          |
| At 1 January 2015         | 於二零一五年一月一日  | 22,211        | 48,555      | 8,058       | 1,333        | 227,134   | 34,216   | 18,739   | 1,257       | 18,407  | 379,910  |
| Assets of disposal        | 分類為持有待售的    | ,             | ,           | ,           | ,            | ,         | ,        | ,        | ,           | ,       | ,        |
| groups classified as      | 處置組資產(附註12) |               |             |             |              |           |          |          |             |         |          |
| held for sale (note 12)   |             | (7,851)       | (471)       | (253)       | -            | -         | -        | -        | _           | -       | (8,575)  |
| Charged to other          | 其他全面收益內支賬   | , , ,         | , ,         | , ,         |              |           |          |          |             |         | , ,      |
| comprehensive incom       | е           | -             | -           | -           | -            | -         | -        | -        | (1,257)     | -       | (1,257)  |
| Credited/(charged) to     | 損益內記賬/(支賬)  |               |             |             |              |           |          |          |             |         |          |
| profit or loss            |             | 127,075       | (42,114)    | (7,282)     | (609)        | (122,830) | 4,086    | (15,511) | -           | (5,359) | (62,544) |
|                           |             |               |             |             |              |           |          |          |             |         |          |
| At 31 December 2015       | 於二零一五年      |               |             |             |              |           |          |          |             |         |          |
|                           | 十二月三十一日     | 141,435       | 5,970       | 523         | 724          | 104,304   | 38,302   | 3,228    | -           | 13,048  | 307,534  |

Management expects it is probable that taxable profits will be available against which the above tax losses and deductible temporary differences can be utilised in the coming years.

管理層預期未來年度有可能出現應課税利 潤,可用以抵扣上述税項虧損及可扣減暫時 性差異。



# 23. DEFERRED TAX (continued)

# 23. 遞延税項(續)

Deferred tax assets have not been recognised in respect of the following items:

遞延税項資產並未就下列項目確認:

|   |                             | <b>2016</b><br>二零一六年<br>RMB'000<br>人民幣千元 | 2015<br>二零一五年<br>RMB'000<br>人民幣千元 |
|---|-----------------------------|--|-----------------------------------|
| Tax losses arising in Mainland China (i) Deductible temporary differences | 於中國大陸產生的税項虧損(i)<br>可扣減暫時性差異 | 1,362,175<br>223,678                     | 751,934<br>770,507                |
|   |                             | 1,585,853                                | 1,522,441                         |

The above tax losses are available for a maximum of five years for offsetting against future taxable profits of the companies in which the losses arose.

上述税項虧損可用以抵銷公司產生虧損日 後應課税利潤最多五年。

Deferred tax assets have not been recognised in respect of the above items as it is not considered probable that tax profits will be available against which the above items can be utilised. The approval of tax authorities would also be required to utilise the above deductible temporary differences by the Group.

遞延税項資產並無就上述各項而予以確認, 因認為可能沒有可供上述各項動用的税項利 潤。本集團動用上述可扣減暫時性差異時, 亦需取得税務機關的批准。

The movements in the deferred tax liabilities during the year are as follows:

年內遞延所得税負債變動如下:

|   |                          | Fair value<br>adjustments<br>arising from<br>acquisition of | Fair value<br>adjustments<br>of financial |                               |                        |
|---|--------------------------|---|---|-------------------------------|------------------------|
| Deferred liabilities arising from:                        |                          | subsidiaries<br>收購子公司                                       | instruments                               | Others                        | Total                  |
| 遞延負債來自:   |                          | 司產生的公允值<br>調整<br>RMB'000<br>人民幣千元                           | 金融工具的<br>公允值調整<br>RMB'000<br>人民幣千元        | 其他<br><b>RMB'000</b><br>人民幣千元 | 總計<br>RMB'000<br>人民幣千元 |
| At 1 January 2016<br>Charged/(credited) to profit or loss | 於二零一六年一月一日<br>損益內支賬/(記賬) | 72,213<br>(17,537)  | 3,059<br>4,455                            | 778<br>(778)                  | 76,050<br>(13,860)     |
| At 31 December 2016                                       | 於二零一六年十二月三十一日            | 54,676  | 7,514                                     | -                             | 62,190                 |



#### 23. DEFERRED TAX (continued)

## 23. 搋延税項(續)

|   |                                       | Fair value<br>adjustments<br>arising from<br>acquisition of | Fair value<br>adjustments<br>of financial |         |          |
|---|---------------------------------------|---|---|---------|----------|
| Deferred liabilities arising from:                                      |                                       | subsidiaries<br>收購子公司                                       | instruments                               | Others  | Total    |
|   |                                       | 司產生的公允值   | 金融工具的                                     |         |          |
| 遞延負債來自:   |                                       | 調整  | 公允值調整                                     | 其他      | 總計       |
|   |                                       | RMB'000   | RMB'000                                   | RMB'000 | RMB'000  |
|   |                                       | 人民幣千元   | 人民幣千元                                     | 人民幣千元   | 人民幣千元    |
| At 1 January 2015 Assets of disposal groups classified as held for sale | 於二零一五年一月一日<br>分類為持有待售的<br>處置組資產(附註12) | 84,240  | 7,804                                     | 32      | 92,076   |
| (note 12)   | )CII,=)(/I (II)                       | (5,414)   | _   | _       | (5,414)  |
| Charged/(credited) to   | 損益內支賬/(記賬)                            |   |   |         |          |
| profit or loss  |                                       | (6,613)   | (4,745)                                   | 746     | (10,612) |
| At 31 December 2015   | 於二零一五年                                |   |   |         |          |
|   | 十二月三十一日                               | 72,213  | 3,059                                     | 778     | 76,050   |

Pursuant to the PRC CIT Law, a 10% withholding tax is levied on dividends declared to foreign investors from the foreign investment enterprises established in Mainland China. The requirement is effective from 1 January 2008 and applies to earnings after 31 December 2007. A lower withholding tax rate may be applied if there is a tax treaty between China and the jurisdiction of the foreign investors. For the Group, the applicable rate is 5% or 10%. The Group is therefore liable for withholding taxes on dividends distributed by those subsidiaries established in Mainland China in respect of earnings generated from 1 January 2008.

At 31 December 2016, no deferred tax liabilities have been recognised for withholding taxes that would be payable on the unremitted earnings that are subject to withholding taxes of the Group's other subsidiaries located in Mainland China. In the opinion of the directors, it is not probable that these subsidiaries will distribute such earnings in the foreseeable future. The aggregate amount of temporary differences associated with investments in subsidiaries in Mainland China for which deferred tax liabilities have not been recognised totalled approximately RMB12,591,481,000 at 31 December 2016 (2015: RMB11,038,475,000).

There are no income tax consequences attaching to the payment of dividends by the Company to its shareholders.

根據中國企業所得税法,於中國大陸成立的 外資企業向外國投資者宣派的股息須徵收 10%預扣税。有關規定自二零零八年一月 一日起生效,並適用於二零零七年十二月 三十一日後所產生的盈利。倘中國與外國投 資者所屬司法權區之間訂有税務協定,則可 按較低預扣税率徵收。本集團的適用税率為 5%或10%。因此,本集團須就該等於中國 大陸成立的子公司就二零零八年一月一日起 產生的盈利所分派的股息計繳預扣稅。

二零一六年十二月三十一日,並未就本集團 位於中國大陸的其他子公司的未匯出盈利 而應付的預扣税確認其他遞延税項負債。董 事認為,該等子公司於可見將來分派盈利的 可能性很低。二零一六年十二月三十一日, 尚未就與於中國大陸子公司的投資相關的臨 時性差異總額確認遞延税項負債合共約人民 幣12,591,481,000元(二零一五年:人民幣 11,038,475,000元)。

概無因本公司向其股東支付股息而附帶的所 得税後果。



#### 24. BIOLOGICAL ASSETS

#### (A) Nature of activities

Certain subsidiaries of the Company are milk production companies that principally engaged in the production and sale of milk. Dairy cows are primarily held to produce milk. The quantity of dairy cows owned by the Group and the output of milk at the end of the reporting period and during the year are shown below.

#### 24. 生物資產

#### (A) 業務性質

本公司若干子公司為牛奶生產企業, 主要從事牛奶產銷。乳牛主要乃持有 作產奶之用。本集團於報告期末及年 內擁有的乳牛數量及產奶量如下。

|                                     |              | 2016<br>二零一六年<br>Head of<br>dairy cows<br>乳牛(頭) | 2015<br>二零一五年<br>Head of<br>dairy cows<br>乳牛(頭) |
|-------------------------------------|--------------|---|---|
| Milkable cows<br>Heifers and calves | 奶牛<br>小母牛及小牛 | 10,172<br>14,602                                | 3,989<br>10,284                                 |
| Total dairy cows                    | 乳牛總數         | 24,774  | 14,273  |

Milkable cows are those dairy cows that are held for milk production. Heifers and calves are those dairy cows that have not reached the age that can produce milk.

In general, the heifers are inseminated with semen when the heifers reached approximately 14 months of age. After approximately a nine month pregnancy term, a calf is born and the dairy cow begins to produce raw milk and the lactation period begins. A milkable cow is typically milked for approximately 305 days before a dry period of approximately 60 days.

When a heifer begins to produce milk, it would be transferred to the category of milkable cows based on the estimated fair value on the date of transfer. The sale of dairy cows is not one of the Group's principal activities and is not included as revenue. The sales of dairy cows are determined based on the actual selling prices.

奶牛為持作產奶用途的乳牛。小母牛 及小牛為尚未到產奶年齡的乳牛。

一般情况下,小母牛於長至約十四個 月大時配種。約九個月孕期過後,小 牛出生,乳牛開始出產原奶,哺乳期 開始。奶牛通常會擠奶約305天,之後 進入約60天乾乳期。

小母牛開始產奶時,將按轉撥日期的 估計公允值轉撥至奶牛類別。乳牛銷 售並非本集團的主要業務之一,亦不 計入收入。乳牛銷售乃根據實際售價 而定。



# 24. BIOLOGICAL ASSETS (continued)

# (A) Nature of activities (continued)

# 24. 生物資產(續)

# (A) 業務性質(續)

|                                  |       | 2016<br>二零一六年<br>Tonne<br>噸 | 2015<br>二零一五年<br>Tonne<br>噸 |
|----------------------------------|-------|-----------------------------|-----------------------------|
| Volume of sales of milk produced | 所產奶銷量 | 59,808                      | 26,128                      |

The Group is exposed to fair value risks arising from changes in price of the dairy products. The Group does not anticipate that the price of the dairy products will decline significantly in the foreseeable future and the directors of the Company are of the view that there is no available derivative or other contracts which the Group can enter into to manage the risk of a decline in the price of the dairy products.

本集團承受乳製品價格變動所產生的 公允值風險。本集團預計於可見將來 乳製品價格不會大幅下跌。本公司董 事認為,並無可用的衍生工具或本集 團可以訂立的其他合約可用以控制乳 製品價格下跌的風險。

# (B) Value of dairy cows

The value of dairy cows at the end of the reporting period was:

# (B) 乳牛價值 報告期末的乳牛價值:

|  | Heifers<br>and calves<br>小母牛及小牛<br>RMB'000<br>人民幣千元 | Milkable<br>cows<br>奶牛<br>RMB'000<br>人民幣千元 | Total<br>總計<br>RMB'000<br>人民幣千元 |
|--|---|--|---------------------------------|
| At 1 January 2016  | 100 /00   | 107,335                                    | 289,823                         |
| At 1 January 2016 於二零一六年一月一日 Increases due to purchase 因收購增加 | 182,488<br>69,737                                   | 107,335                                    | 69,737                          |
|  | 09,737  | _  | 09,737                          |
|  | 150 175   |  | 150 175                         |
| (Feeding cost and others) 其他)增加                              | 153,175   | 400 507                                    | 153,175                         |
| Transfer轉出   | (193,507)   | 193,507                                    | -                               |
| Decrease due to sales 因出售減少                                  | (848)   | (6,805)                                    | (7,653)                         |
| Gain/(loss) arising from changes 乳牛公允值減銷售成本                  |   |  |                                 |
| in fair value less costs to sell 變動產生的收益/                    |   |  |                                 |
| of dairy cows (note 6) (虧損)(附註6)                             | 31,033  | (56,729)                                   | (25,696)                        |
| W = V =  |   |  |                                 |
| At 31 December 2016 於二零一六年                                   |   |  |                                 |
| 十二月三十一日  | 242,078   | 237,308                                    | 479,386                         |



# 24. BIOLOGICAL ASSETS (continued)

(B) Value of dairy cows (continued)

# 24. 生物資產(續)

(B) 乳牛價值(續)

|                                  |            | Heifers<br>and calves<br>小母牛及小牛<br>RMB'000<br>人民幣千元 | Milkable<br>cows<br>奶牛<br>RMB'000<br>人民幣千元 | Total<br>總計<br>RMB'000<br>人民幣千元 |
|----------------------------------|------------|---|--|---------------------------------|
| At 1 January 2015                | 於二零一五年一月一日 | 108,571   | 51,700                                     | 160,271                         |
| Increases due to purchase        | 因收購增加      | 74,606  | 1,886                                      | 76,492                          |
| Increase due to raising          | 因養殖(飼養成本及  | 7 4,000   | 1,000                                      | 10,402                          |
| (Feeding cost and others)        | 其他)增加      | 78,812  | _  | 78,812                          |
| Transfer                         | 轉出         | (63,415)  | 63,415                                     |                                 |
| Decrease due to sales            | 因出售減少      | (3,004)   | (3,425)                                    | (6,429)                         |
| Loss arising from changes in     | 乳牛公允值減銷售成本 | (-,,  | (-, -,                                     | (-, -,                          |
| fair value less costs to sell of | 變動產生的虧損    |   |  |                                 |
| dairy cows (note 6)              | (附註6)      | (13,082)  | (6,241)                                    | (19,323)                        |
|                                  |            |   |  |                                 |
| At 31 December 2015              | 於二零一五年     |   |  |                                 |
|                                  | 十二月三十一日    | 182,488   | 107,335                                    | 289,823                         |

The Group's dairy cows in Mainland China were valued by an independent qualified professional valuer. The fair values less cost to sell of the heifers and calves are determined with reference to the market-determined prices of items with similar age, breed and genetic merit, if the market-determined prices are available. Due to the fact that the market-determined prices of milkable cows are not available, the valuer has applied the net present value approach to calculate the fair values less cost to sell of these items.

Certain dairy cows of the Group with fair values less cost to sell of approximately RMB51,810,000 (2015: Nil) as at 31 December 2016 have been pledged to secure the long term bank loans of the Group, details of which are set out in note 32 to the financial statements.

本集團於中國大陸的乳牛由獨立合資 格專業估值師估值。倘可取得市場定 價,小母牛及小牛的公允值減出售成 本乃經參考年齡、品種及遺傳優點相 近的項目的市場定價釐定。由於無法 獲得奶牛的市場定價,估值師已應用 淨現值法,以計算該等項目的公允值 減出售成本。

於二零一六年十二月三十一日,本集 團若干乳牛的公允值減出售成本約 人民幣51,810,000元(二零一五年: 無),該款項已抵押擔保本集團的長期 銀行貸款。詳情載於財務報表附註32。



# 24. BIOLOGICAL ASSETS (continued)

#### (B) Value of dairy cows (continued)

The principal valuation assumptions adopted in applying the net present value approach are as follows:

- The quantities of the existing dairy cows at the end of the reporting period will reduce at a certain culling rate due to the natural or unnatural factors;
- The culling rates adopted are based on the current available breeding data of the Group and future operating plans;
- The quantities of cows will increase as calves are born;
- The expected average prices of milk during the six projected lactation periods are estimated after taking into account certain percentage growth, future demand and inflation in the PRC for each projected year;
- The cash flows for financing the assets and taxation are not included as required by IAS 41 Agriculture;
- Costs are average costs based on historical cost information; and
- The discount rate used was 12.52% as at 31 December 2016 (2015: 12.83%).

# 24. 生物資產(續)

# (B) 乳牛價值(續)

應用淨現值法時採納的主要估值假設 列載如下:

- 於報告期末的現有奶牛數量將因 為自然及非自然因素而按某個淘 汰率扣減;
- 所採納淘汰率乃基於本集團目前 可取得的養殖資料及未來營運計 劃;
- 小牛出生將增加牛隻數量;
- 考慮每個預測年度若干增長百分 比、未來需求及中國通脹來估計 牛奶於六個哺乳期預測期間的預 期平均價格;
- 並無根據國際會計準則第41號農 業計入資產及税項提供資金的現 金流;
- 成本基於過往成本資料的平均成 本;及
- 於二零一六年十二月三十一日 所用折現率為12.52%(二零一五 年:12.83%)。



# 25. OTHER FINANCIAL ASSETS

# 25. 其他金融資產

|  |   | Notes<br>附註 | 2016<br>二零一六年<br>RMB'000<br>人民幣千元 | 2015<br>二零一五年<br>RMB'000<br>人民幣千元 |
|--|---|-------------|-----------------------------------|-----------------------------------|
| At fair value through other comprehensive income:                                      | 以公允值計量且其變動 計入其他全面收益:                    |             |                                   |                                   |
| Hong Kong listed equity investments in YuanShengTai Hong Kong listed equity            | 投入原生態的香港<br>上市股本投資<br>投入中國聖牧的香港         | (a)         | 78,592                            | 89,484                            |
| investments in China Shengmu   | 上市股本投資                                  | (b)         | 519,003                           | 413,740                           |
| At fair value through profit or loss:  | 以公允值計量且其變動                              |             | 597,595                           | 503,224                           |
| Unlisted equity investments Short term unit trust investments Long term unit trust due | 計入損益:<br>非上市股本投資<br>短期單位信託投資<br>於一年內到期的 | (C)         | 38,529<br>-                       | 42,012<br>70,000                  |
| within one year Short term investment deposits   | 長期單位信託投資 短期投資存款                         | (c)<br>(d)  | -<br>4,139,490                    | 100,000<br>5,049,039              |
|  | IN IIIA ALI IN I                        |             | 4,178,019                         | 5,261,051                         |
| At amortised cost:  Long term entrusted loans  Long term entrusted loans               | 按攤銷成本:<br>長期委託貸款<br>於一年內到期的             | (e)         | 101,930                           | 120,736                           |
| due within one year Long term receivables  | 長期委託貸款 長期應收款項                           | (e)<br>(f)  | 56,247<br>123,689                 | 36,234<br>53,149                  |
| Long term time deposits  | 長期定期存款                                  | (g)         | 1,633,938                         | 1,608,795                         |
|  |   |             | 1,915,804                         | 1,818,914                         |
| Total other financial assets   | 其他金融資產總額                                |             | 6,691,418                         | 7,583,189                         |
| Current<br>Non-current   | 流動<br>非流動                               |             | 4,195,737<br>2,495,681            | 5,255,273<br>2,327,916            |
|  |   |             | 6,691,418                         | 7,583,189                         |



## 25. OTHER FINANCIAL ASSETS (continued)

Notes:

- (a) On 25 November 2013, the Company acquired 172,275,000 shares, representing a 4.41% equity interest, in YuanShengTai Dairy Farm Limited, a Hong Kong listed dairy company, with approximately HK\$469,831,000, equivalent to RMB369,396,000. Management designated the equity investment as a financial asset at fair value through other comprehensive income upon initial application of IFRS 9 (2009) on 1 January 2014, as management considered it a strategic investment for the purpose of securing high quality raw milk in the long run. The fair value of the listed equity securities was determined by reference to published quotations. A decrease in fair value for the year ended 31 December 2016 and an accumulated decrease in fair value as of 31 December 2016 with amounts of RMB10,892,000 (2015: RMB13,802,000) and RMB290,804,000 (2015: RMB279,912,000), respectively, had been recognised in other comprehensive income.
- On 25 May 2011, the Company acquired a 5.81% equity interest in an unlisted dairy company with approximately HK\$125,322,000, equivalent to RMB98,531,000. Management designated the equity investment as a financial asset at fair value through other comprehensive income upon initial application of IFRS 9 (2009) on 1 January 2014, as management considered it a strategic investment for the purpose of securing high quality raw milk in the long run. The equity investment was subsequently converted into 269,865,600 shares in China Shengmu Organic Milk Limited ("China Shengmu") upon China Shengmu's initial public offering on the Main Board of The Stock Exchange of Hong Kong Limited on 15 July 2014, representing around a 4.25% equity interest in China Shengmu. The fair value of the listed equity securities was determined by reference to published quotations. An increase in fair value for the year ended 31 December 2016 and an accumulated increase in fair value as of 31 December 2016 with amounts of RMB105,263,000 (2015: a decrease of RMB103,248,000) and RMB420,472,000 (2015: RMB315,209,000), respectively, had been recognised in other comprehensive income.

## 25. 其他金融資產(續)

- 二零一三年十一月二十五日,本公司 以約469,831,000港元(相等於人民幣 369,396,000元),收購一間香港上市乳 業公司原生態牧業有限公司172.275.000 股股份,佔其4.41%股權。於二零一四年 一月一日首次應用國際財務報告準則第9 號(二零零九年)時,管理層將該項股本 投資指定為以公允值計量且其變動計入其 他全面收益的金融資產,此乃由於管理層 認為其屬於一項策略投資,旨在確保優 質原奶的長遠供應。該等上市股本證券 的公允值乃經參考所公佈報價釐定。截 至二零一六年十二月三十一日止年度公 允值減少人民幣10,892,000元(二零一五 年:人民幣13,802,000元)及於二零一六 年十二月三十一日公允值累計減少人民 幣 290,804,000元(二零一五年:人民幣 279,912,000元),已於其他全面收益確認。
- 二零一一年五月二十五日,本集團以 (b) 約 125,322,000 港元(相等於人民幣 98,531,000元) 收購一間非上市乳業公司 5.81%股權。於二零一四年一月一日首次 應用國際財務報告準則第9號(二零零九 年) 時,管理層將該項股本投資指定為以 公允值計量且其變動計入其他全面收益的 金融資產,此乃由於管理層認為其屬於 一項策略投資,旨在確保優質原奶的長 遠供應。於中國聖牧有機奶業有限公司 (「中國聖牧」)於二零一四年七月十五日 在香港聯合交易所有限公司主板首次公開 發售後,該項股本投資其後轉換為中國 聖牧269,865,600股股份,佔中國聖牧約 4.25%股權。該等上市股本證券的公允值 乃經參考所公佈報價而釐定。截至二零 一六年十二月三十一日止年度公允值增加 人民幣105,263,000元(二零一五年:減少 人民幣103,248,000元),以及截至二零 一六年十二月三十一日公允值累計增加人 民幣420,472,000元(二零一五年:人民幣 315,209,000元),已於其他全面收益確認。



#### 25. OTHER FINANCIAL ASSETS (continued)

Notes: (continued)

The Group from time to time purchases various unit trust investments for treasury management purpose. As at 31 December 2015, the Group held unit trust investments of RMB170,000,000, with no guaranteed return amount. The unit trust investments as at 31 December 2015 had been settled when due during 2016.

Included in the above balances, an amount of RMB170.000.000 was invested in trust units set up and managed by an affiliate of a substantial shareholder of the Company as at 31 December 2015.

The Group from time to time purchases various investment (d) deposits from commercial banks for treasury management purpose. As at 31 December 2016, the Group held investment deposits of RMB3,839,490,000 (31 December 2015: RMB4,749,039,000) with guaranteed return amounts and short term investment deposits of RMB300,000,000 (2015: RMB300,000,000) with no guaranteed return.

As at 31 December 2015, investment deposits amounting to RMB100,000,000 were pledged for the Group's issuance of letters of credit.

- Entrusted loans represent the Group's loans to certain dairy farmers via banks. The above entrusted loans are unsecured, with annual interest rates ranging from 4.75% to 8.96% (2015: 5.58% to 6.90%). As at 31 December 2016, these entrusted loans were neither past due nor impaired and had no recent history of default.
- Long term receivables represent the receivables arising (f) from disposal of certain property, plant and equipment to independent third parties. As at 31 December 2016, those long term receivables were neither past due nor impaired.
- The effective interest rates on long term time deposits as at 31 December 2016 varied from 2.94% to 5.23% (2015: 4.25% to 5.60%) per annum and would mature in two to five years.

# 25. 其他金融資產(續)

附註:(續)

本集團不時為庫務管理目的購入多項單位 信託投資。於二零一五年十二月三十一 日,本集團持有不設保證回報金額的單位 信託投資人民幣170.000.000元。於二零 -五年十二月三十一日的單位信託投資已 於二零一六年到期時結算。

> 上述結餘中,其中人民幣170,000,000元已 於二零一五年十二月三十一日投資於由本 公司主要股東的聯屬公司設立及管理的信 託單位。

(d) 本集團不時為庫務管理目的向商業銀行 購入多項投資存款。於二零一六年十二 月三十一日,本集團持有設有保證回報 金額的投資存款人民幣3.839.490.000元 (二零一五年十二月三十一日:人民幣 4,749,039,000元),以及不設保證回報金 額的短期投資存款人民幣300,000,000元 (二零一五年:人民幣300,000,000元)。

> 於二零一五年十二月三十一日,投資存款 人民幣100,000,000元已抵押以為本集團發 出的信用證作擔保。

- 委託貸款指本集團通過銀行向若干奶農提 供的貸款。以上委託貸款屬無抵押,年利 率介乎4.75%至8.96%(二零一五年:5.58% 至6.90%)。於二零一六年十二月三十一 日,該等委託貸款尚未逾期亦無減值,近 期亦無拖欠記錄。
- 長期應收款項指因出售若干物業、廠房及 設備予獨立第三方而產生的應收款項。於 二零一六年十二月三十一日,該等長期應 收款項並無逾期亦無減值。
- 於二零一六年十二月三十一日,長期定期 存款的實際年利率介乎2.94%至5.23%(二 零一五年:4.25%至5.60%),並將於兩至 五年內到期。



# **26. INVENTORIES**

# 26. 存貨

|   |                          | <b>2016</b><br>二零一六年<br><b>RMB'000</b><br>人民幣千元 | 2015<br>二零一五年<br>RMB'000<br>人民幣千元 |
|---|--------------------------|---|-----------------------------------|
| Raw materials<br>Finished goods                                 | 原材料<br>產成品               | 2,007,684<br>1,306,598                          | 3,464,868<br>874,638              |
| Total inventories at the lower of cost and net realisable value | 按成本與可變現淨值的<br>較低者計價的存貨總額 | 3,314,282                                       | 4,339,506                         |

The amount of write-down of inventories recognised as an expense was RMB129,857,000 (2015: RMB43,806,000), which was recognised in other expenses (note 6).

確認為開支的存貨撇減金額為人民幣 129,857,000元(二零一五年:人民幣 43,806,000元),並於其他費用(附註6)中確 認。

# 27. TRADE AND BILLS RECEIVABLES

# 27. 應收賬款及票據

|   |                    | <b>2016</b><br>二零一六年<br><b>RMB'000</b><br>人民幣千元 | 2015<br>二零一五年<br>RMB'000<br>人民幣千元 |
|---|--------------------|---|-----------------------------------|
| Bills receivable<br>Trade receivables<br>Impairment | 應收票據<br>應收賬款<br>減值 | 212,780<br>2,198,968<br>(71,649)                | 191,462<br>1,500,562<br>(74,267)  |
|   |                    | 2,340,099                                       | 1,617,757                         |



#### 27. TRADE AND BILLS RECEIVABLES (continued)

The Group normally allows a credit limit to its customers which is adjustable in certain circumstances. The Group closely monitors overdue balances. In view of the aforementioned and the fact that the Group's trade receivables relate to a large number of diversified customers, there is no significant concentration of credit risk. The Group does not hold any collateral or other credit enhancements over its trade receivables. The trade receivables are non-interest-bearing.

An aging analysis of the trade and bills receivables as at the end of the reporting period, based on the invoice date and net of provision, is as follows:

# 27. 應收賬款及票據(續)

本集團通常給予客戶特定信貸額度,並可在 特定情況下調整。本集團密切留意逾期未償 還結餘。鑒於上文所述及本集團的應收賬款 與大量不同類別的客戶有關,故並無重大信 貸集中風險。本集團並無就其應收賬款持有 任何抵押品或其他信貸提升。應收賬款並無 附帶利息。

於報告期末,經扣除撥備的應收賬款及票據 按發票日期的賬齡分析如下:

|                                   |                            | 2016<br>二零一六年<br>RMB'000<br>人民幣千元        | 2015<br>二零一五年<br>RMB'000<br>人民幣千元       |
|-----------------------------------|----------------------------|--|---|
| 4 to 6 months 四<br>7 to 12 months | 個月內<br>至六個月<br>至十二個月<br>一年 | 2,041,533<br>224,670<br>63,584<br>10,312 | 1,389,573<br>94,581<br>50,881<br>82,722 |
|                                   |                            | 2,340,099                                | 1,617,757                               |

The movements in the provision for impairment of trade receivables are as follows:

應收賬款減值撥備變動如下:

|   |  | <b>2016</b><br>二零一六年<br>RMB'000<br>人民幣千元      | 2015<br>二零一五年<br>RMB'000<br>人民幣千元                |
|---|--|---|--|
| At 1 January Impairment losses recognised Amount written off as uncollectible Assets classified as held for sale Impairment losses reversed | 於一月一日<br>已確認減值虧損<br>列為不可收回而撇銷的金額<br>分類為持有待售的資產<br>減值虧損撥回 | 74,267<br>51,292<br>(33,253)<br>–<br>(20,657) | 159,826<br>7,235<br>(7,933)<br>(906)<br>(83,955) |
| At 31 December  | 於十二月三十一日   | 71,649  | 74,267   |



#### 27. TRADE AND BILLS RECEIVABLES (continued)

Included in the above provision for impairment of trade receivables is a provision for individually impaired trade receivables of RMB67,314,000 (2015: RMB68,598,000) with an aggregate carrying amount before provision of RMB215,617,000 (2015: RMB148,148,000).

The individually impaired trade receivables relate to customers those were in financial difficulties or were in default and only a portion of the receivables is expected to be recovered.

The aging analysis of the trade and bills receivables that are not individually nor collectively considered to be impaired is as follows:

## 27. 應收賬款及票據(續)

上述應收賬款減值撥備中包括一項個別減 值應收賬款的撥備人民幣67,314,000元 (二零一五年:人民幣68,598,000元),該 項應收賬款未計撥備前的賬面總額為人民 幣 215,617,000 元 ( 二零 一 五 年 : 人 民 幣 148.148.000元)。

個別減值應收賬款與陷入財務困境或已出現 拖欠的客戶有關,預期該等應收款項中只可 收回部分。

個別或總體均不存在減值問題的應收賬款及 應收票據的賬齡分析如下:

|   |                     | 2016<br>二零一六年<br>RMB'000<br>人民幣千元 | 2015<br>二零一五年<br>RMB'000<br>人民幣千元 |
|---|---------------------|-----------------------------------|-----------------------------------|
| Neither past due nor impaired Past due but not impaired         | 既未過期亦無減值<br>已過期但無減值 | 2,132,649                         | 1,468,323                         |
| <ul><li>Within three months</li><li>Over three months</li></ul> | 一三個月內<br>一三個月以上     | 23,365<br>5,453                   | 64<br>1,149                       |
|   |                     | 2,161,467                         | 1,469,536                         |

Trade and bills receivables that were neither past due nor impaired relate to a large number of diversified customers for whom there was no recent history of default.

Trade and bills receivables that were past due but not impaired relate to a number of independent customers that have a good track record with the Group. Based on past experience, the directors of the Company are of the opinion that no provision for impairment is necessary in respect of these balances as there has not been a significant change in credit quality and the balances are still considered fully recoverable.

As at 31 December 2016, none of bills receivable were endorsed by the Group (2015: Nil).

既未過期亦無減值的應收賬款及票據與大量 不同類別的客戶有關,彼等於近期並無拖欠 款項記錄。

到期未付但並無減值的應收賬款及票據與數 個獨立客戶有關,該等客戶於本集團內有良 好往績記錄。根據過往經驗,本公司董事認 為無需就該等結餘計提減值撥備,皆因信貸 質量並無太大的轉變而結餘被認為依然可以 全數收回。

於二零一六年十二月三十一日,本集團概無 背書任何應收票據(二零一五年:無)。



# 28. PREPAYMENTS, DEPOSITS AND OTHER **RECEIVABLES**

# 28. 預付款、按金及其他應收款項

|   |             | <b>2016</b><br>二零一六年<br>RMB'000<br>人民幣千元 | 2015<br>二零一五年<br>RMB'000<br>人民幣千元 |
|---|-------------|--|-----------------------------------|
| Deposits                                  | 按金          | 47,601                                   | 90,882                            |
| Prepayments                               | 預付款         | 1,257,546                                | 955,110                           |
| Value-added tax recoverable               | 可抵扣增值税      | 346,978                                  | 343,993                           |
| Other receivables                         | 其他應收款項      | 919,953                                  | 591,654                           |
| Corporate income tax recoverable          | 可退企業所得税     | 37,624                                   | 53,797                            |
| Land use rights – current portion         | 土地使用權-即期部分  |  |                                   |
| (note 18)                                 | (附註18)      | 21,516                                   | 19,688                            |
| Long term prepayments (note a)            | 長期預付款(附註a)  | 88,959                                   | 195,498                           |
|   |             |  |                                   |
| Total prepayments, deposits and other     | 預付款、按金及     |  |                                   |
| receivables                               | 其他應收款項總額    | 2,720,177                                | 2,250,622                         |
| Less: Long term prepayments – non-current | 減:長期預付款-非即期 |  |                                   |
| portion (note a)                          | 部分(附註a)     | (15,566)                                 | (91,738)                          |
|   |             |  |                                   |
|   |             | 2,704,611                                | 2,158,884                         |

Note:

The Group had entered into long term raw milk supply contracts with certain milking cow raising companies. In accordance with these contracts, the Group prepaid for raw milk supplies for the next two to five years.

# 附註:

(a) 本集團與若干飼養乳牛公司訂立長期原料 鮮奶供貨合約。根據該等合約,本集團就 未來兩至五年原料鮮奶供貨預付款項。



### 29. CASH AND BANK BALANCES AND OTHER DEPOSITS

# 29. 現金及銀行結存及其他存款

|  |  | Notes<br>附註 | 2016<br>二零一六年<br>RMB'000<br>人民幣千元      | 2015<br>二零一五年<br>RMB'000<br>人民幣千元           |
|--|--|-------------|--|---|
| Cash and cash equivalents as stated in the consolidated statement of cash flows Pledged deposits Restricted deposits Time deposits | 列於綜合現金流量表<br>的現金及現金等價物<br>保證金存款<br>受限制存款<br>定期存款 | (a)<br>(b)  | 3,355,537<br>960,863<br>-<br>4,348,479 | 6,833,608<br>722,402<br>40,229<br>2,666,195 |
| Less: Short term pledged deposits for banking facilities Less: Long term time deposits   | 減:銀行融資的短期<br>保證金存款<br>減:長期定期存款                   | 30/32<br>25 | 8,664,879<br>(960,863)<br>(1,633,938)  | 10,262,434<br>(722,402)<br>(1,608,795)      |
| Cash and bank balances as stated in the consolidated statement of financial position   | 列於綜合財務狀況表<br>的現金及銀行結存                            |             | 6,070,078                              | 7,931,237                                   |

# Notes:

附註:

As at 31 December 2016, the Group's pledged deposits were for the following bank facilities:

於二零一六年十二月三十一日,本集團的 已抵押存款就以下銀行融資作出:

|  |   | <b>2016</b><br>二零一六年<br>RMB'000<br>人民幣千元 | 2015<br>二零一五年<br>RMB'000<br>人民幣千元 |
|--|---|--|-----------------------------------|
| Pledged to secure bills payable (note 30) Pledged to secure interest-bearing bank and other borrowings (note 32) Pledged to secure letters of credit | 抵押以獲得應付票據(附註30)<br>抵押以獲得計息銀行及<br>其他借貸(附註32)<br>抵押以獲得信用證 | 137,136<br>811,271<br>12,456             | 107,089<br>522,538<br>92,775      |
|  |   | 960,863                                  | 722,402                           |

- As at 31 December 2015, the Group held a prepayment amounting to RMB40,229,000 from a potential buyer intending to acquire certain property, plant and equipment and land use rights of Danone Shanghai (note 12). The amount was deposited in a restricted bank account and would only be released upon the conclusion of the translation.
- (b) 於二零一五年十二月三十一日,本集團持 有由一名擬收購達能上海的若干物業、廠 房及設備以及土地使用權的潛在買家支付 的預付款為數人民幣40,229,000元(附註 12)。該等款項已存入一個受限制的銀行賬 戶,並將只會於匯兑完成時獲解除。



# 29. CASH AND BANK BALANCES AND OTHER DEPOSITS (continued)

At the end of the reporting period, cash and bank balances of the Group denominated in RMB amounted to approximately RMB5,196,478,000 (2015: RMB5,986,347,000). The RMB is not freely convertible into other currencies. However, under Mainland China's Foreign Exchange Control Regulations and Administration of Settlement, Sale and Payment of Foreign Exchange Regulations, the Group is permitted to exchange RMB for other currencies through banks authorised to conduct foreign exchange business.

Cash at banks earns interest at the prevailing market interest rates. Time deposits are made for varying periods of between one day and five years depending on the immediate cash requirements of the Group and earn interest at the respective time deposit rates. The bank balances and pledged deposits are deposited with creditworthy banks with no recent history of default.

#### 30. TRADE AND BILLS PAYABLES

An aged analysis of the trade and bills payables of the Group, based on the invoice date, is as follows:

# 29. 現金及銀行結存及其他存款(續)

於報告期末,本集團的現金及銀行結存以人 民幣為單位的金額約人民幣5,196,478,000 元(二零一五年:人民幣5,986,347,000 元)。人民幣並非可自由兑換為其他貨幣。 然而,根據中國大陸的外匯管理條例及結 匯、售匯及付匯管理規定,本集團獲准透過 獲授權進行外匯業務的銀行,將人民幣匯兑 為其他貨幣。

銀行存款根據市場利率計息。定期存款乃視 乎本集團的即時現金需求而按介乎一日至五 年的不同存款期存放,以及根據定期存款利 率計息。銀行結存及保證金存款乃存放於信 譽良好且無近期拖欠記錄的銀行。

# 30. 應付賬款及票據

本集團應付賬款及票據按發票日期的賬齡分 析如下:

|  |                                | <b>2016</b><br>二零一六年<br><b>RMB'000</b><br>人民幣千元 | 2015<br>二零一五年<br>RMB'000<br>人民幣千元       |
|--|--------------------------------|---|---|
| Within 3 months 4 to 6 months 7 to 12 months Over 1 year | 三個月內<br>四至六個月<br>七至十二個月<br>逾一年 | 4,733,321<br>638,773<br>23,768<br>9,758         | 4,005,836<br>602,214<br>29,781<br>6,467 |
|  |                                | 5,405,620                                       | 4,644,298                               |

The Group's trade payables are unsecured, non-interestbearing and payable on demand.

本集團的應付賬款為無抵押及免息及須應要 求隨時償還。



#### 30. TRADE AND BILLS PAYABLES (continued)

Included in the above balances, bills payable with an aggregate balance of approximately RMB345,704,000 (2015: RMB325,446,000) were secured by the pledge of certain of the Group's deposits amounting to approximately RMB137,136,000 (2015: RMB107,089,000) (note 29). Except for the above, bills payable were unsecured, non-interestbearing and payable when due ranging from 3 to 6 months.

# 31. OTHER PAYABLES AND ACCRUALS

# 30. 應付賬款及票據(續)

在上述金額中,結餘總額約人民幣345,704,000元(二零一五年:人民幣 325,446,000元)的應付票據以本集團若干存 款為數約人民幣137,136,000元(二零一五 年:人民幣107,089,000元)(附註29)作抵 押。除上述者外,應付票據為無抵押及免 息,並將於三至六個月內到期。

# 31. 其他應付款項及預提費用

|  |                              | 2016<br>二零一六年<br>RMB'000<br>人民幣千元 | 2015<br>二零一五年<br>RMB'000<br>人民幣千元 |
|--|------------------------------|-----------------------------------|-----------------------------------|
| Advances from customers Salary and welfare payables Other payables | 來自客戶墊款<br>應付薪金及福利費<br>其他應付款項 | 1,717,628<br>911,725<br>3,881,533 | 1,106,731<br>653,617<br>3,229,176 |
|  |                              | 6,510,886                         | 4,989,524                         |

The Group's other payables are non-interest-bearing and payable on demand.

本集團的其他應付款項為免息及須應要求隨 時償還。

# 32. INTEREST-BEARING BANK AND OTHER **BORROWINGS**

# 32. 計息銀行及其他借貸

|   |                    | <b>Maturity</b><br>到期日 | 2016<br>二零一六年<br>Fixed rate<br>固定利率<br>RMB'000<br>人民幣千元 | Floating rate<br>浮動利率<br>RMB'000<br>人民幣千元 | Maturity<br>到期日 | 2015<br>二零一五年<br>Fixed rate<br>固定利率<br>RMB'000<br>人民幣千元 | Floating rate<br>浮動利率<br>RMB'000<br>人民幣千元 |
|---|--------------------|------------------------|---|---|-----------------|---|---|
| Current   | 即期                 |                        |   |   |                 |   |   |
| Short term bank loans, secured                      | 短期銀行貸款,<br>有抵押     | 2017<br>二零一七年          | 135,000   | 768,091                                   | 2016<br>二零一六年   | 501,696   | -   |
| Short term bank loans, unsecured                    | 短期銀行貸款,<br>無抵押     | 2017<br>二零一七年          | 1,558,061   | 444,000                                   | 2016<br>二零一六年   | 5,397,321   | 150,000                                   |
| Current portion of long term bank loans – secured   | 長期銀行貸款即期部分<br>一有抵押 | <b>2017</b><br>二零一七年   | 7,566   | 32,400                                    | 2016<br>二零一六年   | -   | 19,000                                    |
| Current portion of long term bank loans – unsecured | 長期銀行貸款即期部分<br>一無抵押 | <b>2017</b><br>二零一七年   | -   | 100,299                                   | 2016<br>二零一六年   | -   | 12,734                                    |



#### 32. 計息銀行及其他借貸(續) 32. INTEREST-BEARING BANK AND OTHER BORROWINGS (continued)

|   |  | <b>Maturity</b><br>到期日  | 2016<br>二零一六年<br>Fixed rate<br>固定利率<br>RMB'000<br>人民幣千元 | Floating rate<br>浮動利率<br>RMB'000<br>人民幣千元 | Maturity<br>到期日        | 2015<br>二零一五年<br>Fixed rate<br>固定利率<br>RMB'000<br>人民幣千元 | Floating rate<br>浮動利率<br>RMB'000<br>人民幣千元 |
|---|--|-------------------------|---|---|------------------------|---|---|
| Non-current                               | 非即期                                      |                         |   |   |                        |   |   |
| Long term bank loans, secured             | 長期銀行貸款,有抵押                               | 2019<br>二零一九年           | 14,018  | 40,000                                    | 2019<br>二零一九年          | -   | 60,000                                    |
| Long term bank loans, secured             | 長期銀行貸款,有抵押                               | 2021                    | -   | 117,600                                   | - 2 701                | -   | -   |
| Long term bank loans, unsecured           | 長期銀行貸款,無抵押                               | 2030 二零三零年              | 68,000  | -   | 2030<br>二零三零年          | 68,000  | -   |
| Long term bank loans, unsecured           | 長期銀行貸款,無抵押                               | ーマーマー<br>2023<br>二零二三年  | -   | 179,650                                   | 2023<br>二零二三年          | -   | 196,500                                   |
| Long term bank loans, unsecured           | 長期銀行貸款,無抵押                               | 2020 二零二零年              | -   | 130,000                                   | 2020 二零二零年             | -   | 60,000                                    |
| Long term bank loans, unsecured           | 長期銀行貸款,無抵押                               | 2019 二零一九年              | -   | 1,390,903                                 | 2019 二零一九年             | -   | 21,701                                    |
| Long term bank loans, unsecured           | 長期銀行貸款,無抵押                               | 2018 二零一八年              | 150,000   | -   | _令 八十                  | -   | -   |
| Long term bank loans, unsecured           | 長期銀行貸款,無抵押                               | —令 <sup>─</sup> 八十<br>= | -   | -   | 2017                   | -   | 1,340,034                                 |
| US\$500,000,000 3.5% bonds issued in 2013 | 於二零一三年發行的<br>500,000,000美元<br>票息率3.5%的債券 | <b>2018</b><br>二零一八年    | 3,451,992   | -   | 二零一七年<br>2018<br>二零一八年 | 3,223,276   | -   |
|   |  |                         | 5,384,637   | 3,202,943                                 |                        | 9,190,293   | 1,859,969                                 |



# 32. INTEREST-BEARING BANK AND OTHER BORROWINGS (continued)

# 32. 計息銀行及其他借貸(續)

The repayment schedule of the interest-bearing bank and other borrowings is as follows:

計息銀行及其他借貸的還款期如下:

|   |   | <b>2016</b><br>二零一六年<br>RMB'000<br>人民幣千元       | 2015<br>二零一五年<br>RMB'000<br>人民幣千元   |
|---|---|--|-------------------------------------|
| Within 1 year 1 to 2 years 2 to 5 years Over 5 years  | 一年內<br>一至兩年<br>兩至五年<br>五年以上             | 3,045,417<br>3,601,992<br>1,692,521<br>247,650 | 6,080,751<br>1,340,034<br>3,629,477 |
| Total interest-bearing bank and other borrowings Less: Amount due within one year included in current liabilities | 計息銀行及<br>其他借貸總額<br>減:計入流動負債的<br>一年內到期款項 | 8,587,580<br>(3,045,417)                       | 11,050,262 (6,080,751)              |
|   |   | 5,542,163                                      | 4,969,511                           |

Notes:

附註:

- As at 31 December 2016 and 2015, the Group's interestbearing bank and other borrowings were secured as follows:
- (a) 於二零一六年及二零一五年十二月三十一 日,本集團的計息銀行及其他借貸抵押情 況如下:

|  |   | 2016<br>二零一六年<br>RMB'000<br>人民幣千元 | 2015<br>二零一五年<br>RMB'000<br>人民幣千元 |
|--|---|-----------------------------------|-----------------------------------|
| Secured by pledged deposits Secured by dairy cows, land use rights and property, plant and equipment Unsecured | 以保證金存款抵押<br>以乳牛、土地使用權及<br>物業、廠房及設備抵押<br>無抵押 | 699,317<br>415,358<br>7,472,905   | 461,696<br>119,000<br>10,469,566  |
|  |   | 8,587,580                         | 11,050,262                        |



#### 32. INTEREST-BEARING BANK AND OTHER BORROWINGS (continued)

Notes: (continued)

(b) The carrying amounts of the Group's interest-bearing bank and other borrowings were denominated in the following currencies:

# 32. 計息銀行及其他借貸(續)

附註:(續)

本集團以下列貨幣計值的計息銀行及其他 借貸的賬面值如下:

|   |                       | <b>2016</b><br>二零一六年<br><b>RMB'000</b><br>人民幣千元 | 2015<br>二零一五年<br>RMB'000<br>人民幣千元           |
|---|-----------------------|---|---|
| Hong Kong dollars<br>United States dollars<br>Euro<br>RMB | 港元<br>美元<br>歐元<br>人民幣 | 69,325<br>5,605,820<br>14,899<br>2,897,536      | 901,452<br>6,897,340<br>28,934<br>3,222,536 |
|   |                       | 8,587,580                                       | 11,050,262                                  |

The floating annual interest rates of the short term bank loans (C) and long term bank loans varied from 1.50% to 7.18% (2015: from 1.81% to 9.47%), which were determined based on the interest rates announced by the People's Bank of China, Hong Kong Interbank Offered Rate and the London Interbank Offered Rate.

The fixed annual interest rates of the short term bank loans varied from 1.15% to 6.63% (2015: from 1.20% to 6.90%). The fixed annual interest rates of the long term bank loans varied from 1.20% to 7.93% (2015: from 1.20% to 6.72%).

(d) On 27 November 2013, the Company issued five-year bonds due 2018 with an aggregate principal amount of USD500,000,000 at 99.456% of the face value. The bond bears interest from and including 27 November 2013 at the rate of 3.5% per annum, payable semi-annually in arrears on 27 May and 27 November each year.

短期銀行貸款及長期銀行貸款的浮動年利 (C) 率按中國人民銀行公佈的利率、香港銀行 同業拆息及倫敦銀行同業拆息釐定為介乎 1.50% 至 7.18% ( 二零 一 五年 : 1.81% 至 9.47%) •

> 短期銀行貸款的固定年利率介乎1.15%至 6.63%(二零一五年:1.20%至6.90%)。 長期銀行貸款的固定年利率介乎1.20%至 7.93%(二零一五年:1.20%至6.72%)。

於二零一三年十一月二十七日,本公司發 行二零一八年到期的五年債券,本金總額 為99.456%面值的500,000,000美元。債 券將由二零一三年十一月二十七日(包括當 日)起按年利率3.5%計息,於五月二十七日 及十一月二十七日每半年派息一次。

#### 33. OTHER LOANS

# 33. 其他貸款

|                  |      | <b>2016</b><br>二零一六年<br>RMB'000<br>人民幣千元 | 2015<br>二零一五年<br>RMB'000<br>人民幣千元 |
|------------------|------|--|-----------------------------------|
| Short term loans | 短期貸款 | 52,559                                   | 43,915                            |

Other loans are unsecured and interest-free. There were no repayment terms for the Group's other loans.

Other loans were all granted by local government authorities in the PRC for the purpose of supporting the Group's establishment of production plants in various locations in the PRC.

其他貸款為無抵押及免息。本集團其他貸款 並無還款期。

其他貸款全部由中國地方政府當局為支持本 集團在中國多個地方設置生產廠房而授出。



#### 34. DERIVATIVE FINANCIAL INSTRUMENTS

## 34. 衍生金融工具

|  |                            |                   | <b>2016</b><br>二零一六年             |                                     | 20<br>二零-                        |                                     |
|--|----------------------------|-------------------|----------------------------------|-------------------------------------|----------------------------------|-------------------------------------|
|  |                            | Notes<br>附註       | Assets<br>資產<br>RMB'000<br>人民幣千元 | Liability<br>負債<br>RMB'000<br>人民幣千元 | Assets<br>資產<br>RMB'000<br>人民幣千元 | Liability<br>負債<br>RMB'000<br>人民幣千元 |
| Forward currency contracts<br>Interest rate forward contracts<br>Commodity futures contracts | 遠期外幣合約<br>利率遠期合約<br>商品期貨合約 | (a)<br>(a)<br>(b) | 2,640<br>23,078<br>10,783        | -<br>-<br>-                         | 5,011<br>-<br>5,933              | -<br>3,160<br>-                     |
|  |                            |                   | 36,501                           | -                                   | 10,944                           | 3,160                               |

#### Notes:

- (a) The Group has entered into various forward currency contracts and interest rate forward contracts to manage its exchange rate and floating interest rate exposures. These forward contracts are not designated for hedging purposes and are measured at fair value through profit or loss. Net fair value loss on forward currency contracts of RMB2,371,000 (2015: RMB12,444,000) was recognised in other expenses during the year (note 6). Net fair value gain on interest rate forward contracts of RMB26,238,000 (2015: net fair value loss RMB681,000) was recognised in finance costs during the year (note 8).
- (b) To manage its price exposure to future purchase of commodities as raw materials, such as white sugar, palm oil and raw milk powder, the Group entered into various commodity futures contracts. The Group accounted for these commodity futures contracts at fair value with changes recognised in profit or loss. During the year, a net fair value gain of RMB13,567,000 (2015: RMB11,986,000) was credited to cost of sales (note 7).

#### 附註:

- (a) 本集團已訂立多項遠期外幣合約及利率遠期合約以管理其匯率及浮動利率風險。該等遠期合約並非指定作對沖用途,乃按公允值計入損益計量。遠期外幣合約公允值虧損淨額人民幣2,371,000元(二零一五年:人民幣12,444,000元)於年內確認為其他費用(附註6)。利率遠期合約公允值收益淨額人民幣26,238,000元(二零一五年:公允值虧損淨額人民幣681,000元)於年內確認為融資成本(附註8)。
- (b) 為管理未來購置商品作為原材料(例如白糖、棕櫚油及原料奶粉)的價格風險,本集團訂立多項商品期貨合約。本集團將此等商品期貨合約按公允值列賬,而公允值的變動則於損益內確認。年內,公允值收益淨額人民幣13,567,000元(二零一五年:人民幣11,986,000元)已計入銷售成本(附註7)。



#### 35. LONG TERM PAYABLES

The Group's long term payables represent the amortised costs of the outstanding instalments payable for the purchase of production equipment. The effective interest rate used for the amortisation is the prevailing market interest rate. The balances are repayable as follows:

# 35. 長期應付款項

本集團的長期應付款項指須就購置生產設備 分期支付款項的攤銷成本。攤銷所使用的 實際利率為市場利率。有關結餘的還款期如 下:

|   |                    | <b>2016</b><br>二零一六年<br>RMB'000<br>人民幣千元 | 2015<br>二零一五年<br>RMB'000<br>人民幣千元 |
|---|--------------------|--|-----------------------------------|
| Within 1 year   | 一年內                | 57,111                                   | 70,622                            |
| 1 to 2 years  | 一至兩年               | 25,773                                   | 45,312                            |
| 2 to 5 years  | 兩至五年               | 11,141                                   | 23,087                            |
| Total long term payables Less: Amount due within one year | 長期應付款項總額減:計入流動負債中  | 94,025                                   | 139,021                           |
| included in current liabilities under other payables      | 其他應付款項的<br>一年內到期款項 | (57,111)                                 | (70,622)                          |
|   |                    | 36,914                                   | 68,399                            |

Long term payables are secured by the Group's property, plant and equipment (note 15(a)).

長期應付款項以本集團的物業、廠房及設備 作抵押(附註15(a))。





#### 36. DEFERRED INCOME

Various local government authorities have granted certain property, plant and equipment to the Group for nil consideration, have provided finance to the Group for the purchase of certain property, plant and equipment, and/ or have financed the Group by way of a cash donation with certain conditions attaching to these cash donations. Both the property, plant and equipment and grants are recorded initially at fair value. These grants are initially recorded as deferred income. The grants relate to certain property, plant and equipment are amortised to match the depreciation charge of the property, plant and equipment granted or purchased in accordance with their estimated useful lives. The cash donations with unfulfilled conditions or contingencies are only recognised in profit or loss when the Group satisfied the attached conditions. Movements of the balances during the year are as follows:

## 36. 搋延收入

多個地方政府當局無償向本集團授予若干物 業、廠房及設備,為購買若干物業、廠房及 設備向本集團提供資金及/或以現金捐獻方 式向本集團提供融資,讓本集團透過現金捐 款方式(此等現金捐獻附帶若干條件)向本 集團提供融資。物業、廠房及設備及補助金 最初均以公允值列賬。此等補助金初步記錄 為遞延收入。與若干物業、廠房及設備有關 的補助金按配合獲授或購入的物業、廠房及 設備的折舊計提的方式,根據其估計可使用 年期攤銷。未能達到所附帶的條件或或然事 件的現金捐獻將只會於本集團達到所附帶的 條件時在損益內確認。年內該結餘的變動如 下:

|  |  | <b>2016</b><br>二零一六年<br>RMB'000<br>人民幣千元 | 2015<br>二零一五年<br>RMB'000<br>人民幣千元          |
|--|--|--|--|
| At beginning of year Received during the year Disposal of a subsidiary (note 45) Amortisation during the year (note 5) | 年初<br>年內收取<br>出售子公司(附註45)<br>年內攤銷(附註5) | 348,768<br>357,204<br>-<br>(37,494)      | 294,014<br>137,693<br>(50,000)<br>(32,939) |
| At end of year   | 年終                                     | 668,478                                  | 348,768                                    |
| Current portion Non-current portion  | 即期部分非即期部分                              | 135,093<br>533,385                       | 45,652<br>303,116                          |
|  |  | 668,478                                  | 348,768                                    |



## 37. OTHER NON-CURRENT FINANCIAL LIABILITIES

# 37. 其他非流動金融負債

|  |  | Notes<br>附註    | <b>2016</b><br>二零一六年<br><b>RMB'000</b><br>人民幣千元 | 2015<br>二零一五年<br>RMB'000<br>人民幣千元 |
|--|--|----------------|---|-----------------------------------|
| Present value of considerations arising from business combinations to be paid beyond one year Present value of redemption amount for potential acquisition of puttable non-controlling interests | 將於一年後支付因<br>業務合併產生的<br>代價現值<br>可能收購可沽售<br>非控股股東權益的<br>贖回金額現值 | (a)<br>(b)/(c) | -<br>2,143,378                                  | 9,451<br>2,634,485                |
|  |  |                | 2,143,378                                       | 2,643,936                         |

#### Notes:

- As at 31 December 2015, the fair value of the considerations with the contract amount of RMB10,000,000 to be paid beyond one year arising from the Group's acquisition of Oushi Mengniu at the acquisition date was remeasured to RMB9.451.000. The amount was settled during 2016.
- (b) According to the equity purchase agreement entered into among the Group, Junlebao and the non-controlling shareholders of Junlebao, the Group granted a put option to the non-controlling shareholders under which the noncontrolling shareholders have the right to sell, and the Group has an obligation to buy the 49% equity interest in Junlebao in the years ended 31 December 2016, 2017 and 2018. During 2016, the non-controlling shareholders of Junlebao did not exercise its right of selling the 16.33% equity interest in Junlebao. At 31 December 2016, the Group derecognised the carrying amount of the non-controlling interests of RMB186,425,000 (2015: RMB478,814,000) and recognised the present value of the amount payable upon exercise of the option of RMB312,705,000 (2015: RMB683,147,000) as a financial liability and accounted for the difference in equity.
- Under the equity joint venture contract entered into between Inner Mongolia Mengniu and Danone Asia Pte Ltd. ("Danone Asia Pte") dated 9 August 2013, an option was granted to Danone Asia Pte to terminate the equity joint venture contract and sell the entire Danone Asia Pte's Stake to Inner Mongolia Mengniu at the exercise price within a 15-day period at the beginning of each biennial (2-year) period from the seventh (7th) anniversary of the relevant closing date under the amended and restated framework agreement, subject to compliance with the then applicable laws and regulations (including the Listing Rules) by the Company, including the then relevant Listing Rules in connection with connected transactions. As at 31 December 2016, the Group derecognised a non-controlling interest of RMB581,912,000 (2015: RMB550,112,000) and recognised a present value of the amount payable upon exercise of the option of RMB1.830.673.000 (2015: RMB1,951,338,000) as a financial liability and accounted for the difference in equity.

#### 附註:

- 於二零一五年十二月三十一日,因本集團 收購歐世蒙牛而須於一年後支付的合約金 額人民幣10,000,000元之代價於收購日期 公允值重新計量為人民幣9,451,000元。金 額已於二零一六年內清償。
- 根據本集團、君樂寶及君樂寶的非控股 (b) 股東訂立的股權購買協議,本集團向非 控股股東授出認沽權。據此,截至二零 一六年、二零一七年及二零一八年十二月 三十一日止年度,非控股股東有權出售且 本集團有責任購買君樂寶49%股權。二零 一六年內,君樂寶的非控股股東尚未行使 其出售君樂寶16.33%股權的權利。於二零 一六年十二月三十一日,本集團終止確認 非控股股東權益賬面值人民幣186,425,000 元(二零一五年:人民幣478,814,000 元),並確認按行使認沽權時應付的金融 負債現值人民幣312,705,000元(二零一五 年:人民幣683,147,000元),並將差額計 入權益。
- (c) 根據內蒙蒙牛與Danone Asia Pte Ltd. (「Danone Asia Pte」) 訂立日期為二零 -三年八月九日的合資經營合同, Danone Asia Pte獲授一項選擇權,可自經修訂及 重訂的框架協議相關交割日滿七(7)週年 起,每兩(2)年期間開始後15天內終止合 資經營合同,並按行使價向內蒙蒙牛出售 Danone Asia Pte全部股權,惟本公司必須 遵守當時的適用法例及法規(包括上市規 則)的規定,包括當時上市規則關於關連 交易的規定。於二零一六年十二月三十-日,本集團終止確認非控股股東權益人民 幣581,912,000元(二零一五年:人民幣 550,112,000元), 並確認按行使選擇權時 應付的金融負債現值人民幣1,830,673,000 元(二零一五年:人民幣1,951,338,000 元),並將差額計入權益。



# 38. SHARE CAPITAL

# 38. 股本

|   |   |             | <b>2016</b><br>二零一六年<br>RMB'000<br>人民幣千元            | 2015<br>二零一五年<br>RMB'000<br>人民幣千元 |
|---|---|-------------|---|-----------------------------------|
| Authorised: Ordinary shares of HK\$0.1 each   | 法定:<br>每股面值0.1港元的   | 的普通股        | 565,022   | 565,022                           |
|   |   | Notes<br>附註 | Number of<br>ordinary shares<br>普通股數目<br>'000<br>千股 | RMB'000<br>人民幣千元                  |
| Issued and fully paid: At 1 January 2016 Shares issued under the equity- settled share option scheme Shares repurchased and cancelled | 已發行及繳足:<br>於二零一六年一月一日<br>根據以股份支付的<br>購股權計劃發行股份<br>股份購回及註銷 | (a)<br>(b)  | 3,923,977<br>7,166<br>(6,116)                       | 357,262<br>635<br>(523)           |
| At 31 December 2016   | 於二零一六年<br>十二月三十一日   |             | 3,925,027   | 357,374                           |
|   |   | Notes<br>附註 | Number of<br>ordinary shares<br>普通股數目<br>'000<br>千股 | RMB'000<br>人民幣千元                  |
| Issued and fully paid: At 1 January 2015 Shares issued under the equity- settled share option scheme Bonus issue                      | 已發行及繳足:<br>於二零一五年一月一日<br>根據以股份支付的<br>購股權計劃發行股份<br>發行紅股    | (a)<br>(c)  | 1,958,591<br>4,094<br>1,961,292                     | 196,246<br>329<br>160,687         |
| At 31 December 2015   | 於二零一五年<br>十二月三十一日   |             | 3,923,977   | 357,262                           |



#### 38. SHARE CAPITAL (continued)

Notes:

- (a) Details of the Company's share option scheme and the share options issued under the scheme are included in note 41 to the financial statements.
- During the year, an aggregate of 6,116,000 shares were repurchased and cancelled by the Company, resulting in the decrease in share capital of RMB523.000 and share premium of RMB57,619,000.
- On 30 October 2015, an aggregate of 1,961,292,388 bonus (c) shares were issued by the Company on the basis of one share for every one existing share held as of 19 October 2015.

#### 39. OTHER RESERVES

The movements of the Group's reserves and the movements therein for the current and prior years are presented in the consolidated statement of changes in equity on pages 117 to 118 of the financial statements.

During October 2014, Yashili, China Mengniu International Company Limited. ("Mengniu International") and Danone Asia Baby Nutrition Pte. Ltd. ("Danone Asia") entered into a subscription agreement pursuant to which, among other things, Danone Asia had conditionally agreed to subscribe for and Yashili had conditionally agreed to allot and issue 1,186,390,074 subscription shares (representing approximately 25% of the entire issued share capital of Yashili as enlarged by the allotment) at the subscription price of HK\$3.70 per subscription share. On 12 February 2015, the conditions precedents of the subscription agreement were fulfilled and the allotment had completed. As a result, the interests of the Company in Yashili (through its shareholding interests in Mengniu International) were diluted from approximately 68.02% to approximately 51.01% without loss of control. The deemed disposal was accounted for as an equity transaction, and as a consequence the difference of RMB961,804,000 between the amount by which the non-controlling interests were adjusted and the fair value of the consideration received was recognised directly in equity as a reserve.

#### 38. 股本(續)

附註:

- 本公司購股權計劃及根據該計劃發行的購 股權的詳情載列於財務報表附註41。
- 年內,本公司購回及註銷合共6,116,000股 (b) 股份, 導致減少股本人民幣523.000元及股 份溢價人民幣57.619.000元。
- 於二零一五年十月三十日,本公司按於 (C) 二零一五年十月十九日每持有一股現有 股份發行一股股份的基準,合共發行 1,961,292,388股紅股。

### 39. 其他儲備

本集團的儲備及本年度及過往年度的儲備變 動,載於財務報表第117至第118頁的綜合 權益變動表內。

(a) 於二零一四年十月,雅士利、中國 蒙牛國際有限公司(「蒙牛國際」)與 Danone Asia Baby Nutrition Pte. Ltd. (「Danone Asia」)訂立認購協議,據 此(其中包括)Danone Asia有條件同意 認購及雅士利有條件同意配發及發行 1.186.390.074股認購股份(相當於經 配發擴大後的雅士利全部已發行股本 約25%),認購價為每股認購股份3.70 港元。於二零一五年二月十二日,認 購協議的先決條件已達成,且配發完 成。故此,本公司(诱過其於蒙牛國際 的股權)於雅士利的權益由約68.02% 攤薄至約51.01%,惟並無失去控制 權。該視同出售計為股權交易,故 此,經調整非控股股東權益與已收代 價的公允值差額人民幣961,804,000元 已直接於權益確認為儲備。



# 39. OTHER RESERVES (continued)

(b) On 31 December 2014, China Dairy (Mauritius) Limited, a wholly-owned subsidiary of the Company, entered into an equity interest transfer agreement to acquire an approximately 6.6862% equity interest in Inner Mongolia Mengniu from the sellers at an aggregate consideration of approximately RMB2,505,732,000 in form of cash within 10 business days of the obtaining of the approval of the Ministry of Commerce of the PRC. On 26 January 2015, the transaction was completed and the interest of the Company in Inner Mongolia Mengniu was increased to approximately 99.9775%. This acquisition was accounted for as an equity transaction, and as a consequence the difference of RMB1,890,606,000, representing the amount of the fair value of the consideration over the amount by which the noncontrolling interests were adjusted, was charged directly in equity.

Junlebao, an indirectly-owned subsidiary of the Company, entered into an equity interest transfer agreement to acquire an approximately 48.7784% equity interest in Baoding Junlebao Dairy Co., Ltd. ("Baoding Junlebao") from an independent third party. On 13 January 2015, the transaction was completed, which resulted in the increase of Junlebao's interest in Baoding Junlebao from 50.92% to 99.70%. This acquisition was accounted for as an equity transaction, and as a consequence the difference of RMB5,187,000, representing the amount of non-controlling interests adjusted, over the fair value of the consideration paid, was credited directly in equity.

Inner Mongolia Mengniu, an indirectly-owned subsidiary of the Company, entered into an equity interest transfer agreement to acquire a 48% equity interest in Beijing Mengniu Hongda Dairy Co., Ltd. ("Beijing Hongda") from an independent third party at an aggregate consideration of RMB264,000,000 in form of cash. On 26 December 2016, the transaction was completed, which resulted in the increase of Inner Mongolia Mengniu's interest in Beijing Hongda from 52% to 100%. This acquisition was accounted for as an equity transaction, and as a consequence the difference of RMB185,494,000, representing the amount of the fair value of the consideration over the amount by which the non-controlling interests were adjusted, was charged directly in equity.

## 39. 其他儲備(續)

(b) 於二零一四年十二月三十一日,本公 司全資子公司China Dairy (Mauritius) Limited訂立股權轉讓協議,以向賣方 收購內蒙蒙牛約6.6862%股權,現金 代價合共約為人民幣2,505,732,000 元,有關代價應於取得中國商務部批 文後十個營業日內支付。於二零一五 年一月二十六日,交易完成,本公司 於內蒙蒙牛的股權增至約99.9775%。 有關收購以股權交易入賬,故此,差 額人民幣1,890,606,000元(為代價的 公允值超出經非控股股東權益調整的 金額)已直接從權益中扣除。

> 本公司間接擁有的子公司君樂寶訂立 一項股權轉讓協議,向獨立第三方收 購保定君樂寶乳業有限公司(「保定君 樂寶|)約48.7784%股權。二零一五 年一月十三日,交易完成,君樂寶 於保定君樂寶的權益由50.92%增至 99.70%。此項收購入賬為一項股權交 易,因此,差額人民幣5,187,000元 (為經非控股股東權益調整的金額超出 已付代價的公允值差額)已直接計入權 益中。

> 本公司間接擁有的子公司內蒙蒙牛訂 立股權轉讓協議,向獨立第三方收購 北京蒙牛宏達乳制品有限責任公司 (「北京宏達」)48%股權,代價總額 為人民幣264,000,000元,以現金支 付。二零一六年十二月二十六日,交 易完成,內蒙蒙牛於北京宏達的權益 由52%增至100%。此項收購入賬為 一項股權交易,因此,差額人民幣 185,494,000元(為代價的公允值超出 非控股股東權益經調整的金額)已直接 從權益中扣除。



#### 39. OTHER RESERVES (continued)

- (c) On 16 November 2015, Inner Mongolia Mengniu disposed of a 100% equity interest in Oushi Mengniu to Yashili International. The disposal was a common control business combination and was accounted for as an equity transaction. As the interests of the Company in Yashili International and Inner Mongolia Mengniu were 51.01% and 99.9775%, respectively, the disposal resulted in the Company's equity interest in Oushi Mengniu decreasing from 99.9775% to 51.01% without loss of control. As a consequence, the difference of RMB307,558,000 between the amount by which the non-controlling interests were adjusted and the fair value of the consideration was recognised directly in equity as a reserve.
- (d) The balance of the contributed surplus of the Group represents the difference between the nominal value of the share capital of the subsidiaries acquired pursuant to the group reorganisation scheme on 14 May 2004 to rationalise the structure of the Group in preparation for the public listing of the Company's shares on the Hong Kong Stock Exchange and the nominal value of the shares of the Company issued in exchange therefor. An amount of RMB27,343,000 previously recognised in contributed surplus, representing the excess of the amount of capital injected by the non-controlling shareholder over its additional interest in the subsidiary's net assets attributable to the Company's owners, was reclassified to equity transaction reserve during 2015.
- (e) In accordance with the relevant PRC laws and regulations, the PRC domestic companies are required to transfer 10% of their profit after income tax, as determined under the PRC accounting standards and financial regulations, to the statutory common reserve. Subject to certain restrictions as set out in the relevant PRC laws and regulations, the statutory common reserve may be used to offset against the accumulated losses, if any.

#### 39. 其他儲備(續)

- (c) 於二零一五年十一月十六日,內蒙蒙 牛向雅士利國際出售於歐世蒙牛的全 部股權。該項出售為一項共同控制業 務合併,並入賬為一項股權交易。由 於本公司於雅士利國際及內蒙蒙牛的 權益分別為51.01%及99.9775%,故 該項出售導致本公司於歐世蒙牛的股 權由99.9775%降至51.01%,惟並無 失去控制權。因此,經非控股股東權 益調整的金額與代價公允值之間人民 幣307,558,000元的差額已直接於權益 內確認為儲備。
- (d) 本集團的實繳盈餘的結餘指根據為籌 備本公司股份於香港聯交所公開上市 以精簡本集團架構的集團重組而於二 零零四年五月十四日收購子公司的股 本面值與本公司交換所發行股份的面 值兩者之間的差額。過往於實繳盈餘 確認的人民幣27,343,000元,即該非 控股股東權益所注入的資本金額超過 本公司擁有人應佔該子公司資產淨值 的額外權益的數額,已於2015年內重 新分類至權益交易儲備。
- (e) 根據中國有關法律及法規的規定,中 國國內公司須將除所得稅後利潤的 10%(根據中國會計準則及財政法規 釐定)轉撥至法定公積金。根據中國有 關法律及法規所載若干限制的規定, 法定公積金可被用作抵銷累計虧損(如 有)。





#### 40. MAJOR NON-CASH TRANSACTIONS

During 2016, the Group purchased property, plant and equipment by means of long term payables with a total contractual amount and a total amortised cost of approximately RMB30,697,000 (2015: RMB83,902,000) and RMB29,338,000 (2015: RMB87,835,000), respectively.

#### 41. SHARE OPTION SCHEME

The Company operates a share option scheme (the "Share Option Scheme") for the purpose of providing incentives and rewards to eligible participants who contribute to the success of the Group's operations. Eligible participants of the Share Option Scheme include the Company's directors, including independent non-executive directors, other employees of the Group, suppliers of goods or services to the Group, customers and any person or entity that provides research, development or technological support to the Group. The Share Option Scheme became effective on 28 June 2005 and, unless otherwise cancelled or amended, will remain in force for 10 years from that date.

The maximum number of shares in respect of share options currently permitted to be granted under the Share Option Scheme is an amount equivalent, upon their exercise, to 10% of the total number of shares of the Company in issue as at the date of approval and adoption of the Share Option Scheme provided that the Group may at any time seek approval from its shareholders to refresh the limit to 10% of the shares in issue as at the date of approval by the shareholders in a general meeting where such limit is refreshed. The maximum number of shares issuable under share options to each eligible participant in the Share Option Scheme within any 12-month period is limited to 1% of the total shares of the Company in issue at any time. Any further grant of share options in excess of these limits is subject to shareholders' approval in a general meeting.

#### 40. 重大非現金交易

二零一六年內,本集團誘過長期應付款項, 即合約款項總額及攤銷成本總額分別約人 民幣30,697,000元(二零一五年:人民幣 83,902,000元)及人民幣29,338,000元(二零 一五年:人民幣87,835,000元)的方式購買 物業、廠房及設備。

# 41. 購股權計劃

本公司設立的購股權計劃(「購股權計劃」), 目的為激勵對本集團業務成功作出貢獻的合 資格參與者,並為彼等作出獎賞。購股權計 劃的合資格計劃參與者包括本公司董事(包 括獨立非執行董事)、本集團之其他僱員、 本集團之貨品或服務供應商、客戶以及向本 集團提供研究、開發或技術支援的任何人 士或實體。購股權計劃於二零零五年六月 二十八日生效,除另作取消或修訂外,否則 於該日起十年內有效。

現時根據購股權計劃准予授出的購股權經行 使後可予發行的股份數目最多相等於本公司 在批准及採納購股權計劃當日已發行股份總 數10%,惟本集團可隨時徵求股東批准將上 限重新釐定為股東於有關上限獲更新的股東 大會上授出有關批准當日已發行股份10%。 於任何十二個月期間內,根據購股權可發行 予購股權計劃內每位合資格參與者的股份數 目最多為於任何時間本公司已發行股份總數 1%。凡再授出任何超出此上限的購股權, 必須經股東於股東大會上批准。



#### 41. SHARE OPTION SCHEME (continued)

Share options granted to a director, chief executive or substantial shareholder of the Company, or to any of their associates, are subject to approval in advance by the independent non-executive directors. In addition, any share options granted to a substantial shareholder or an independent non-executive director of the Company, or to any of their associates, in excess of 0.1% of the shares of the Company in issue at any time or with an aggregate value (based on the closing price of the Company's shares at the date of grant) in excess of HK\$5,000,000, within any 12-month period, are subject to shareholders' approval in advance in a general meeting.

The offer of a grant of share options may be accepted within 20 business days from the date of offer, upon payment of a consideration of HK\$1 in total by the grantee. The exercise period of the share options granted is determinable by the directors, and commences after a certain vesting period and ends on a date which is not later than seven years from the date of offer of the share options or the expiry date of the Share Option Scheme, if earlier.

The exercise price of share options is determinable by the directors, but may not be less than the highest of (i) The Stock Exchange of Hong Kong Limited (the "Stock Exchange") closing price of the Company's shares on the offer date of the share options; (ii) the average Stock Exchange closing price of the Company's shares for the five business days immediately preceding the offer date; and (iii) the nominal value of the shares.

Share options do not confer rights on the holders to dividends or to vote at shareholders' meetings.

#### 41. 購股權計劃(續)

向本公司董事、主要行政人員或主要股東或 彼等任何聯繫人授出的購股權必須經獨立非 執行董事事先批准。此外,於任何十二個月 期間內,凡向本公司主要股東或獨立非執行 董事或彼等之任何聯繫人授出的任何購股權 超出於任何時間本公司已發行股份0.1%或 總值(按授出日期本公司股份的收市價計算) 超出5,000,000港元,必須經股東於股東大 會上事先批准。

承授人可於授出購股權建議日起20個營業 日內以支付象徵性代價合共1港元接納此建 議。授出購股權的行使期由董事會決定,行 使期由某一歸屬期後起計及在不遲過授出購 股權建議日七年之日或購股權計劃到期日 (以較早者為準)終止。

購股權行使價由董事釐定,惟不可低於(i)本 公司股份於授出購股權建議之日在香港聯合 交易所有限公司(「聯交所」)所報的收市價; (ii)本公司股份於緊接建議授出日期前五個營 業日在聯交所所報的平均收市價;及(iii)股份 面值最高者。

購股權持有人無權獲派股息或於股東大會上 投票。



# 41. SHARE OPTION SCHEME (continued)

Particulars of outstanding share options

# 41. 購股權計劃(續)

尚未行使購股權詳情

| Date of grant<br>授出日期            | Exercise period of share options (both dates inclusive) 購股權的行使期間 (包括首尾兩日)                             | Exercis<br>per share op<br>每份購<br>行使價(<br>(HK\$)<br>(港元)<br>Before<br>bonus issue<br>發行紅股前 | tion (note e)<br>股權的 | Weighted aver<br>per shar<br>每份購<br>加權平型<br>(HK\$)<br>(港元)<br>Before<br>bonus issue<br>發行紅股前 | e option<br>股權的 |
|----------------------------------|---|--|----------------------|--|-----------------|
| 23 November 2009<br>二零零九年十一月二十三日 | 23 November 2011 to<br>22 November 2015<br>(note a)<br>二零一一年<br>十一月二十三日至<br>二零一五年<br>十一月二十二日<br>(附註a) | 24.40  | 12.20                | 8.50   | 4.25            |
| 6 December 2010<br>二零一零年十二月六日    | 6 December 2012 to<br>5 December 2016<br>(note b)<br>二零一二年<br>十二月六日至<br>二零一六年<br>十二月五日<br>(附註b)       | 22.80  | 11.40                | 7.25   | 3.63            |
| 10 October 2011<br>二零一一年十月十日     | 10 October 2015 to<br>9 October 2018<br>(note c)<br>二零一五年<br>十月十日至<br>二零一八年<br>十月九日<br>(附註c)          | 24.10  | 12.05                | 8.37   | 4.19            |



#### 41. SHARE OPTION SCHEME (continued)

Particulars of outstanding share options (continued) Notes:

(a) The share options will be vested in three batches with 20%, 40% and 40% of the share options vesting on, respectively, the second, third and fourth anniversaries of the date of the grant. In addition, the share options will only be vested if and when the pre-set performance targets of the Group, the division of the grantee and the grantee are achieved. Unless all of these targets are met, the share options will lapse.

Out of the 89,025,000 share options granted in aggregate, 20,116,500 share options were granted in exchange for and replacement of the outstanding share options previously granted on 9 November 2007 to better achieve the objectives of the Share Option Scheme.

- The share options will be vested in three batches with 20%. 40% and 40% of the share options granted vesting on, respectively, the second, third and fourth anniversaries of the date of the grant. In addition, the share options will only be vested if and when the pre-set performance targets of the Group, the division of the grantee and the grantee are achieved. Unless all of these targets are met, the share options will lapse.
- The share options will be vested in two equal batches with 50% of the share options granted vesting on the fourth and fifth anniversaries of the date of grant. In addition, the share options will only be vested if and when the pre-set performance targets of the Group, the division of the grantee and the grantee are achieved. Unless all of these targets are met, the share options will lapse.
- The exercise price per share option was the average closing share price for the five business days immediately preceding the grant date or the closing price of the shares on the grant date.

As at 30 October 2015, bonus shares were issued by the Company on the basis of one share for every one existing share held as of 19 October 2015. As a result, the exercise price per share option was adjusted.

Except for the options granted on 10 October 2011, which (e) have a contractual life of seven years, the contractual life of the above options granted is six years.

All the above options granted have no cash alternatives.

## 41. 購股權計劃(續)

尚未行使購股權詳情(續) 附註:

購股權將歸屬分為三份,20%、40%及 (a) 40% 購股權分別於由授出日期起第二、 三及四個週年歸屬。此外,倘若達到本集 團、承授人所屬部門及承授人的預定表現 目標,則有關購股權方獲歸屬。倘未能達 致上述全部目標,則有關購股權將失效。

> 於合共授出的89.025.000份購股權中,其 中20,116,500份購股權乃就替代先前於二 零零七年十一月九日所授出的未行使購股 權而授出,以更好達致購股權計劃的目標。

- (b) 購股權將歸屬分為三份,20%、40%及 40% 購股權分別於由授出日期起第二、 三及四個週年歸屬。此外,倘若達到本集 團、承授人所屬部門及承授人的預定表現 目標,則有關購股權方獲歸屬。倘未能達 致上述全部目標,則有關購股權將失效。
- 購股權將歸屬分為兩等份,50%及50%購 (c) 股權分別於由授出日期起第四及五個週年 歸屬。此外,倘若達到本集團、承授人所 屬部門及承授人的預定表現目標,則有關 購股權方獲歸屬。倘未能達致上述全部目 標,則有關購股權將失效。
- 每份購股權的行使價乃緊接授出日期前五 個營業日的平均股份收市價或授出日期的 股份收市價。

於二零一五年十月三十日,本公司按於二 零一五年十月十九日每持有一股現有股份 發行一股股份的基準發行紅股。因此,每 股購股權的行使價已作調整。

除了於二零一一年十月十日授出的購股權 合約年期為七年外,上述所授出購股權的 合約年期為六年。

上述所有授出的購股權均並無現金替代品。



# 41. SHARE OPTION SCHEME (continued)

# **Movements of outstanding share options**

# 41. 購股權計劃(續)

尚未行使購股權變動

| Date of grant  | 授出日期                                    |  | As at<br>1 January<br>2016<br>於二零一六年<br>一月一日 | Granted<br>during<br>the year<br>年內授出 | Exercised<br>during<br>the year<br>年內行使 | Forfeited<br>during<br>the year<br>年內沒收 | Lapsed/<br>expired<br>during<br>the year<br>年內<br>失效/屆滿 | As at<br>31 December<br>2016<br>於二零一六年<br>十二月<br>三十一日 | Exercisable<br>at<br>31 December<br>2016<br>於二零一六年<br>十二月<br>三十一日<br>可行使 |
|--|---|--|--|---------------------------------------|---|---|---|---|--|
| 23 November 2009<br>6 December 2010<br>10 October 2011 | 二零零九年十一月二十三日<br>二零一零年十二月六日<br>二零一一年十月十日 | 3  | -<br>-<br>41,199,682                         | -<br>-<br>-                           | -<br>-<br>(7,165,736)                   | -<br>-<br>-                             | -<br>-<br>(31,700,000)                                  | -<br>-<br>2,333,946                                   | -<br>-<br>2,333,946  |
| Total  | <b>恼</b> 計                              |  | 41,199,682                                   | -                                     | (7,165,736)                             | -                                       | (31,700,000)  | 2,333,946   | 2,333,946  |
| Date of grant  | 授出日期                                    | As at<br>1 January<br>2015<br>於二零一五年<br>一月一日 | Granted<br>during<br>the year<br>年內授出        | Bonus<br>issue<br>發行紅股                | Exercised during the year 年內行使          | Forfeited during the year 年內沒收          | Lapsed/<br>expired<br>during<br>the year<br>年內<br>失效/屆滿 | As at 31 December 2015<br>於二零一五年<br>十二月<br>三十一日       | Exercisable<br>at<br>31 December<br>2015<br>於二零一五年<br>十二月<br>三十一日<br>可行使 |
| 23 November 2009                                       |   |  |  |                                       |   |   |   |   |  |
| 6 December 2010<br>10 October 2011                     |   | 2,302,524<br>828,000<br>38,600,000           | -<br>-<br>-                                  | 401,227<br>28,000<br>20,867,859       | (2,701,935)<br>(856,000)<br>(536,036)   | -<br>-<br>-                             | (1,816)<br>-<br>(17,732,141)                            | -<br>41,199,682                                       | 9,499,682  |
| Total  | 總計                                      | 41,730,524                                   | _  | 21,297,086                            | (4,093,971)                             | _                                       | (17,733,957)  | 41,199,682  | 9,499,682  |



#### 41. SHARE OPTION SCHEME (continued)

#### Movements of outstanding share options (continued)

Subsequent to the end of the reporting period of 2015, out of the total outstanding share options of 41,199,682 as at 31 December 2015, 31,700,000 share options had lapsed due to the unfulfilment of vesting conditions.

The Group reversed an expense of RMB69,359,000 relating to the share options lapsed due to the unfulfilment of vesting conditions under the Share Option Scheme in 2015 (note 7 and note 9).

The 7,165,736 share options (2015: 4,093,971) exercised during the year resulted in the issue of 7,165,736 (2015: 4,093,971) ordinary shares of the Company and new share capital of RMB635,000 (2015: RMB329,000) and share premium of RMB75,829,000 (2015: RMB64,771,000), as further detailed in note 38 to the financial statements. The weighted average share price at the date of exercise of these options was HK\$14.58 (2015: HK\$18.44).

At the end of the reporting period, the Company had 2,333,946 (2015: 9,499,682) vested share options outstanding under the Share Option Scheme. The exercise in full of the remaining share options would, under the present capital structure of the Company, result in the issue of 2,333,946 (2015: 9,499,682) additional ordinary shares of the Company and additional share capital of RMB209,000 (2015: RMB796,000) and share premium of RMB24,948,000 (2015: RMB95,106,000) (before issue expenses).

#### 41. 購股權計劃(續)

尚未行使購股權變動(續)

於二零一五年十二月三十一日尚未行使的 購股權共41,199,682份購股權單位中, 31.700.000份因未達到歸屬條件而於二零 一五年報告期末後失效。

二零一五年,本集團撥回有關購股權因未能 履行於購股權計劃項下的歸屬條件而失效的 開支人民幣69,359,000元(附註7及9)。

7,165,736份(二零一五年:4,093,971份) 購股權於年內行使,因而已發行7,165,736 股(二零一五年:4,093,971股)本公司普通 股,產生新股本為人民幣635,000元(二零 一五年:人民幣329,000元),股份溢價人 民幣75,829,000元(二零一五年:人民幣 64,771,000元), 詳情載於財務報表附註 38。此等購股權行使日的加權平均股價為 14.58港元(二零一五年:18.44港元)。

於報告期末,本公司共有2.333.946份(二 零一五年:9,499,682份)購股權計劃項下 的已歸屬未行使購股權。按本公司現時之股 本結構,全面行使尚餘之購股權將引致額外 發行2,333,946股(二零一五年:9,499,682 股)本公司普通股及人民幣209,000元(二 零一五年:人民幣796,000元)額外股本及 人民幣24,948,000元(二零一五年:人民幣 95,106,000元)股份溢價(扣除發行費用前)。



# 42. SHARE AWARD SCHEME

The share award scheme of the Company was adopted by the board on 26 March 2013 (the "Adoption Date"). The purpose of the share award scheme is to provide an incentive to encourage the participants for the continual operation and development of the Group.

Subject to the terms of the share award scheme and the Listing Rules, the board may at any time make an offer to any eligible person it may in its absolute discretion select to accept the grant of an award over such a number of shares as it may determine (the "Participants"). Existing shares of the Company will be purchased by an independent trustee (the "Trustee") of the share award scheme from the market out of cash contributed by the Group and be held in trust for the relevant Participants until such shares are vested with the relevant Participants in accordance with the provisions of the share award scheme. The shares of the Company granted and held by the trustee until vesting are referred to as the treasury shares and each treasury share shall represent one ordinary share of the Company.

No shares shall be purchased pursuant to the share award scheme, nor any amounts paid to the Trustee for the purpose of making such a purchase, if as a result of such purchase, the number of shares administered under the share award scheme shall exceed 5% of the issued capital of the Company. The maximum number of shares which may be granted to a Participant at any one time or in aggregate may not exceed 0.5% of the issued capital of the Company at the Adoption Date.

Subject to any early termination as may be determined by the board, the share award scheme shall be valid and effective for a period of 5 years commencing on the Adoption Date.

#### 42. 股票獎勵計劃

本公司股票獎勵計劃於二零一三年三月 二十六日(「採納日期」)獲董事會採納。股票 獎勵計劃旨在獎勵參與者繼續為本集團的經 營及發展作出貢獻。

根據股票獎勵計劃條款及上市規則,董事會 可隨時向任何合資格人士作出要約,由合資 格人士酌情選擇接納董事會決定授出的有關 股份數目之獎勵(「參與者」)。股票獎勵計劃 的獨立受託人(「受託人」)以本集團出資的 現金於市場上購買本公司現有股份,及以信 託形式代相關參與者持有,直至該等股份根 據股票獎勵計劃的條文歸屬於相關參與者為 止。已授出及由受託人持有直至歸屬的本公 司股份稱為庫存股份,而各庫存股份應指本 公司一股普通股。

概無股份根據本股票獎勵計劃獲購買,亦無 向受託人支付任何款項以作出有關購買, 倘因有關購買,致使本股票獎勵計劃管理的 股份數目超過本公司已發行股本5%,於任 何時間可能授予單一參與者的股票數目上限 或總數不得超過採納日期本公司已發行股本 0.5% °

受限於董事會可能釐定的任何提早終止,股 票獎勵計劃將於採納日期起計五年期間內一 直有效及生效。



# 42. SHARE AWARD SCHEME (continued)

# Particulars and movements of share award scheme

# 42. 股票獎勵計劃(續)

股票獎勵計劃詳情及變動

| Date of grant   | 授出日期   |                   | Notes<br>附註  |   | e per share  公允值 (HK\$) (港元) After bonus issue 發行紅股後 | As at<br>1 January<br>2016<br>於<br>二零一六年<br>一月一日 | Granted<br>during<br>the year<br>年內授出 | Vesting<br>during<br>the year<br>年內歸屬 | Forfeited<br>during<br>the year<br>年內沒收                   | As at<br>31 December<br>2016<br>於<br>二零一六年<br>十二月<br>三十一日 |
|---|--|-------------------|--|---|--|--|---------------------------------------|---------------------------------------|---|---|
| 26 April 2013<br>2 April 2015<br>11 April 2016<br>21 September 2016 | 二零一三年四月二<br>二零一五年四月二<br>二零一六年四月十<br>二零一六年九月二 | ∃<br>-8           | (a)<br>(c)<br>(d)<br>(e)                                   | 21.65<br>40.10<br>12.42<br>13.96                          | 10.83<br>20.05<br>n/a<br>n/a                         | 9,345,600<br>3,738,210<br>-<br>-                 | -<br>14,492,753<br>10,653,825         | -<br>-<br>(5,104,602)<br>-            | (9,345,600)<br>(1,606,388)<br>(1,731,248)<br>(10,653,825) | -<br>2,131,822<br>7,656,903<br>-                          |
|   |  |                   |  |   |  | 13,083,810                                       | 25,146,578                            | (5,104,602)                           | (23,337,061)  | 9,788,725   |
|   |  | Notes             | Fair value   | per share   | As at<br>1 January<br>2015                           | Granted<br>during<br>the year                    | Vesting<br>during<br>the year         | Bonus<br>issue                        | Forfeited during the year                                 | As at<br>31 December<br>2015<br>於<br>二零一五年                |
| Date of grant   | 授出日期   | 附註                | 每股?<br>(HK\$)<br>(港元)<br>Before<br>bonus<br>issue<br>發行紅股前 | 公允值<br>(HK\$)<br>(港元)<br>After<br>bonus<br>issue<br>發行紅股前 | 二零一五年一月一日  | 年內授出   | 年內歸屬                                  | 發行紅股                                  | 年內沒收  | +=A<br>=+-B   |
| 26 April 2013<br>17 April 2014<br>2 April 2015                      | 二零一三年四月二十六日<br>二零一四年四月十七日<br>二零一五年四月二日       | (a)<br>(b)<br>(c) | 21.65<br>40.95<br>40.10                                    | 10.83<br>20.48<br>20.05                                   | 7,409,800<br>6,055,000                               | -<br>-<br>8,725,000                              | (1,228,000)<br>(6,055,000)            | 6,181,800<br>-<br>8,725,000           | (3,018,000)<br>-<br>(13,711,790)                          | 9,345,600<br>-<br>3,738,210                               |
|   |  |                   |  |   | 13,464,800   | 8,725,000  | (7,283,000)                           | 14,906,800                            | (16,729,790)  | 13,083,810  |





#### 42. SHARE AWARD SCHEME (continued)

Particulars and movements of share award scheme

(continued)

Notes:

- On 26 April 2013, a total number of 17,569,400 shares, (a) representing 0.99% of the issued capital of the Company as at the Adoption Date, were granted to the Participants. Out of the total shares granted, 8,425,800 shares were granted to the Chief Executive Officer, who is also an executive Director of the Company (resigned as the Chief Executive Officer and executive Directors on 15 September 2016), which would vest in five tranches each on the first, second, third, fourth and fifth anniversaries of the Grant Date in accordance with certain vesting conditions (including the Group's performance targets), subject to the publication of the full-year results of the Company for the financial years ended/ending 31 December 2013, 2014, 2015, 2016 and 2017. The grant of the shares to other directors, senior management, heads of departments and other employees of the Group would vest in full on 31 March 2014 in accordance with the vesting conditions (including the Group's performance targets), subject to the publication of the full-year results of the Company for the financial year ended 31 December 2013.
- On 17 April 2014, the Company further granted 6,055,000 shares under share award scheme to the Participants, representing approximately 0.34% of the issued share capital of the Company as at the Adoption Date. This batch of shares would vest in full by 30 April 2015 in accordance with the vesting conditions (which include the Group's performance targets in 2014), subject to the publication of the full-year results of the Company for the financial year ended 31 December 2014.

## 42. 股票獎勵計劃(續)

股票獎勵計劃詳情及變動(續)

附註:

- 二零一三年四月二十六日,本公司向參與 者授出合共17,569,400股股份,佔本公司 於採納日期的已發行股本0.99%。於已授 出股份總數中,8,425,800股股份乃授予 總裁(亦為本公司執行董事,於二零一六年 九月十五日辭任總裁及執行董事),該等股 份將根據若干歸屬條件(包括本集團表現目 標),分五個批次歸屬,而歸屬日期分別 為自授出日期起第一、二、三、四及五個 週年歸屬,惟須待本公司就截至二零一三 年、二零一四年、二零一五年、二零一六 年及二零一七年十二月三十一日止財政年 度刊發全年業績後,方可歸屬。向本集團 其他董事、高級管理人員、部門主管及其 他僱員授出的股份,根據歸屬條件(包括本 集團表現目標)於二零一四年三月三十一日 悉數歸屬,但須待本公司就截至二零一三 年十二月三十一日止財政年度刊發全年業 績後,方可歸屬。
- 二零一四年四月十七日,本公司根據股票 獎勵計劃進一步向參與者授出6,055,000股 股份,佔本公司於採納日期的已發行股本 約0.34%。該批股份將根據歸屬條件(將包 括本集團於二零一四年表現目標),於二零 一五年四月三十日悉數歸屬,惟須待本公 司就截至二零一四年十二月三十一日止財 政年度刊發全年業績後,方可歸屬。



### 42. SHARE AWARD SCHEME (continued)

### Particulars and movements of share award scheme

(continued)

Notes: (continued)

- On 2 April 2015, the Company further granted 8,725,000 shares under share award scheme to the Participants, representing approximately 0.49% of the issued share capital of the Company as at the Adoption Date. Out of the total shares granted, 2,472,700 shares would vest in three tranches each on the first, second and third anniversaries of the grant date in accordance with the vesting conditions (including the Group's performance targets) subject to the publication of the full-year results of the Company for the financial years ended/ ending 31 December 2015, 2016 and 2017, respectively. The shares granted to other directors, senior management, heads of departments and other employees of the Group would vest in full on 31 March 2016 in accordance with the vesting conditions (including the Group's performance targets) subject to the publication of the full-year results of the Company for the financial year ended 31 December 2015.
- On 11 April 2016, the Company further granted 14,492,753 shares under share award scheme to the participants, representing approximately 0.37% of the issued share capital of the Company as at the Adoption Date. These granted shares would vest in two tranches each on 31 December 2016 and 2017 in accordance with the vesting conditions (including the Participants' performance targets), subject to the Participants' performance results for the financial years ending 31 December 2016 and 2017, respectively.
- On 21 September 2016, the Company further granted 10,653,825 shares under share award scheme to the Participants, representing approximately 0.3% of the issued share capital of the Company as at the Adoption Date. These granted shares would vest in full by 31 March 2017 in accordance with the vesting conditions (which include the Group's performance targets in 2016), subject to the publication of the full-year results of the Company for the financial year ended 31 December 2016.

### 42. 股票獎勵計劃(續)

股票獎勵計劃詳情及變動(續)

附註:

- 二零一五年四月二日,本公司根據股票獎 (C) 勵計劃進一步向參與者授出8,725,000股 股份,佔本公司於採納日期的已發行股本 約0.49%。已授出股份總數中,2,472,700 股股份將根據歸屬條件(包括本集團表現目 標),分三個批次歸屬,而歸屬日期分別為 自授出日期起第一、二及三個週年,惟須 待本公司就截至二零一五年、二零一六年 及二零一十年十二月三十一日止財政年度 分別刊發全年業績後,方可歸屬。已向本 集團其他董事、高級管理人員、部門主管 及其他僱員授出的股份,根據歸屬條件(包 括本集團表現目標),須於二零一六年三月 三十一日悉數歸屬,惟須待本公司就截至 二零一五年十二月三十一日止財政年度刊 發全年業績後,方可歸屬。
- 二零一六年四月十一日,本公司根據股票 獎勵計劃進一步向參與者授出14.492.753 股股份,佔本公司於採納日期的已發行股 本約0.37%。該等授出的股份將各於二零 一六年及二零一七年十二月三十一日分兩 次根據歸屬條件(包括參與者的表現目標) 歸屬,惟須視乎參與者分別於截至二零 一六年及二零一七年十二月三十一日止財 政年度的表現業績而定。
- 二零一六年九月二十一日,本公司根 據股票獎勵計劃進一步向參與者授出 10,653,825股股份,佔本公司於採納日期 的已發行股本約0.3%。此等授出的股份於 二零一七年三月三十一日根據歸屬條件(包 括本集團於二零一六年的表現目標)悉數歸 屬,惟須視乎本公司刊發截至二零一六年 十二月三十一日止財政年度的全年業績, 方能歸屬。





### 42. SHARE AWARD SCHEME (continued)

### Particulars and movements of share award scheme

(continued)

During 2016, 23,337,061 (2015: 16,729,790) shares lapsed due to the unfulfillment of vesting condition under the share award scheme.

The fair value of the shares granted was calculated based on the market prices of the Company's shares at the respective grant dates. No dividend will be considered. The fair value of the shares granted on 11 April 2016 and 21 September 2016 was HK\$12.42 per share and HK\$13.96 per share, respectively (2015: HK\$40.10 per share before bonus issue). During 2016, there was an expense relating to the share award scheme of RMB202,243,000 (2015: RMB277,497,000), and a reversal of expense due to the unfulfillment of vesting condition under the share award scheme of RMB161,304,000 (2015: RMB185,773,000). The Group accordingly recognised a net expense relating to the share award scheme of approximately RMB40,939,000 (2015: RMB91,724,000) in the consolidated statement of profit or loss during the year (note 7).

During the year, the Company acquired 2,094,000 of the Company's shares (2015: 5,447,000) through purchases on the market under the share award scheme. The total amount paid to acquire the shares during the year was HK\$19,786,000 (2015: HK\$166,807,000), equivalent to RMB16,916,000 (2015: RMB135,535,000).

During the year, 5,104,602 (2015: 7,283,000) shares with a total amount of RMB78,269,000 (2015: RMB208,848,000) were vested and exercised under the share award scheme, resulting in the transfer out of RMB53,562,000 (2015: RMB218,197,000) from the share award reserve, with the difference of RMB24,707,000 (2015 credited: RMB9,349,000) debited to the share premium account. The weighted average share price at the date of exercise of these shares was HK\$17.14 (2015: HK\$36.34).

### 42. 股票獎勵計劃(續)

股票獎勵計劃詳情及變動(續)

二零一六年內,共23,337,061股股份(二零 一五年:16.729.790)因未能達到股票獎勵 計劃的歸屬條件而失效。

已授出股份的公允值乃基於本公司股份於各 授出日期的市值計算,當中不會計及股息。 二零一六年四月十一日及二零一六年九月 二十一日授出的股份的公允值分別為每股 12.42港元及13.96港元(二零一五年:發行 紅股前每股40.10港元)。二零一六年內, 股票獎勵計劃支出為人民幣202,243,000元 (二零一五年:人民幣277,497,000元),並 就未能達到股票獎勵計劃的歸屬條件而撥回 支出人民幣161,304,000元(二零一五年:人 民幣185,773,000元)。本集團因此於年內 於綜合損益表中確認股票獎勵計劃淨支出約 人民幣40,939,000元(二零一五年:人民幣 91,724,000元)(附註7)。

年內,本公司根據股票獎勵計劃透過市場 購買本公司2,094,000股股份(二零一五 年:5,447,000股)。年內購買該等股份的 已支付金額總數為19,786,000港元(二零 一五年: 166,807,000港元),相當於人 民幣 16,916,000元(二零一五年:人民幣 135,535,000元)。

年內,總額為人民幣78,269,000元(二 零 一 五 年 : 人 民 幣 208,848,000 元 )的 5,104,602股股份(二零一五年:7,283,000 股)已根據股票獎勵計劃歸屬及行使,導致 自股票獎勵儲備轉出人民幣53,562,000元 (二零一五年:人民幣218,197,000元),差 額人民幣24,707,000元(二零一五年計入: 人民幣9,349,000元)已自股份溢價賬扣除。 此等股份行使日期的加權平均股價為17.14 港元(二零一五年:36.34港元)。



### 43. A PARTLY-OWNED SUBSIDIARY WITH MATERIAL NON-CONTROLLING **INTERESTS**

Details of the Group's subsidiary that has material noncontrolling interests are set out below:

## **43.** 擁有重大非控股股東權益的部分 擁有子公司

本集團擁有重大非控股股東權益的子公司的 詳情如下:

|  |                               | <b>2016</b><br>二零一六年<br><b>RMB'000</b><br>人民幣千元 | 2015<br>二零一五年<br>RMB'000<br>人民幣千元 |
|--|-------------------------------|---|-----------------------------------|
| Percentage of equity interest held by non-controlling interests: Yashili         | 非控股股東權益持有的<br>股權百分比:<br>雅士利   | 48.96%  | 48.96%                            |
| Profit for the year allocated to non-controlling interests: Yashili              | 非控股股東權益分佔的<br>本年利潤:<br>雅士利    | (176,637)                                       | 21,986                            |
| Dividends paid to non-controlling interests: Yashili                             | 向非控股股東權益派付的<br>股息:<br>雅士利     | 16,194  | 36,494                            |
| Accumulated balances of non-controlling interest at the reporting dates: Yashili | 於報告日期非控股股東<br>權益的累計結餘:<br>雅士利 | 3,874,555                                       | 4,029,714                         |





### 43. A PARTLY-OWNED SUBSIDIARY WITH MATERIAL NON-CONTROLLING INTERESTS (continued)

The following tables illustrate the summarised financial information of the above subsidiary. The amounts disclosed are before any inter-company eliminations:

## **43.** 擁有重大非控股股東權益的部分 擁有子公司(續)

下表列示上述子公司的簡明財務資料。所披 露的金額未計任何集團內公司間的抵銷:

|   |                        | Yashili<br>雅士利<br>2016<br>二零一六年<br>RMB'000<br>人民幣千元 | Yashili<br>雅士利<br>2015<br>二零一五年<br>RMB'000<br>人民幣千元 |
|---|------------------------|---|---|
| Revenue   |                        | 2,203,315   | 2,761,571   |
| Total expenses Profit/(loss) for the year               | 現<br>開支總額<br>本年利潤/(虧損) | (2,523,533)<br>(320,218)                            | (2,643,315)<br>118,256                              |
| Other comprehensive income for the year                 | 本年其他全面收益               | 76,667  | 71,354  |
| T. I. I   |                        |   |   |
| Total comprehensive income/(loss) for the year          | 年內全面收益/(虧損)<br>總額      | (243,551)   | 189,610   |
| Current assets  | 流動資產                   | 4,099,891   | 5,041,729   |
| Non-current assets                                      | 非流動資產                  | 3,866,100   | 2,621,960   |
| Current liabilities                                     | 流動負債                   | 2,253,535   | 1,674,798   |
| Non-current liabilities                                 | 非流動負債                  | 10,842  | 8,249   |
| Net cash flows from/(used in) operating                 | 經營活動產生/(所用)的           |   |   |
| activities  Net cash flows used in investing activities | 現金流量淨額<br>投資活動所用的現金流量  | (477,239)   | 80,032  |
| Net cash nows used in investing activities              | 没具有到所用的烧亚加里<br>淨額      | (366,891)   | (1,726,751)   |
| Net cash flows from financing activities                | 融資活動產生的現金流量 淨額         | 94,607  | 2,711,686   |
| Effect of exchange rate changes on cash                 | 匯率對現金及現金等              |   |   |
| and cash equivalents                                    | 價物的影響                  | 23,458  | 2,721   |
| Net increase/(decrease) in cash and                     | 現金及現金等價物               |   |   |
| cash equivalents  | 增加/(減少)淨額              | (726,065)   | 1,067,688   |



### 44. BUSINESS COMBINATION

### **Acquisition of Dumex China**

On 31 May 2016, Yashili, a 51.01% indirectly owned subsidiary of the Company, acquired a 100% equity interest in Dumex China from Danone. Dumex China is mainly engaged in the manufacture and sale of infant milk formula products of Dumex brand. The acquisition was made as part of the Group's strategy to expand its market share of infant milk formula products in Mainland China.

The purchase consideration for the acquisition was in the form of cash, with RMB1,099,695,000 paid at the acquisition date and RMB72,437,000 of purchase price adjustments received from Danone after the closing of the transaction.

The fair values of the identifiable assets and liabilities of Dumex China as at the date of acquisition were as follows:

### 44. 業務合併

### 收購多美滋中國

二零一六年五月三十一日,本公司間接擁有 51.01%股權的子公司雅士利向Danone收購 多美滋中國全部股權。多美滋中國主要從事 製造及銷售多美滋品牌的嬰幼兒配方奶粉。 該項收購為本集團擴大其中國內地的嬰幼兒 配方奶粉市場份額的策略的一環。

收購代價以現金形式支付,於收購日期支付 人民幣1,099,695,000元,購買價格調整人 民幣72,437,000元於交易完成後向Danone 收取。

於收購日期,多美滋中國的可識別資產及負 債公允值如下:

> Fair value recognised on acquisition 於收購時確認的 公允值 Note RMB'000 人民幣千元 附註

| Assets                                      | 資產              |    |           |
|---|-----------------|----|-----------|
| Property, plant and equipment               | 物業、廠房及設備        |    | 68,290    |
| Construction in progress                    | 在建工程            |    | 7,473     |
| Land use rights                             | 土地使用權           |    | 41,527    |
| Other intangible assets                     | 其他無形資產          |    | 283,120   |
| Inventories                                 | 存貨              |    | 64,945    |
| Trade and bills receivables                 | 應收賬款及票據         |    | 63,887    |
| Prepayments, deposits and other receivables | 預付款、按金及其他應收款項   |    | 14,116    |
| Cash and bank balances                      | 現金及銀行結存         |    | 112,071   |
| Total assets                                | 總資產             |    | 655,429   |
| Liabilities                                 | 負債              |    |           |
| Trade and bills payables                    | 應付賬款及票據         |    | (43,626)  |
| Other payables and accruals                 | 其他應付款項及預提費用     |    | (302,909) |
| Current tax payable                         | 當期應付税項          |    | (112)     |
| Total liabilities                           | 總負債             |    | (346,647) |
| Total identifiable net assets at fair value | 按公允值計算之可識別淨資產總額 |    | 308,782   |
| Add: Goodwill arising on acquisition        | 加:收購產生的商譽       | 19 | 718,476   |
| Purchase consideration at fair value        | 按公允值計算的收購代價     |    | 1,027,258 |



### 44. BUSINESS COMBINATION (continued)

### **Acquisition of Dumex China** (continued)

The fair values of the trade receivables and other receivables as at the date of acquisition were same as the gross contractual amounts of trade receivables and other receivables, which amounted to RMB63,887,000 and RMB14,116,000, respectively.

The Group incurred transaction costs of RMB5,510,000 for this acquisition. These transaction costs have been expensed and are included in administrative expenses in the consolidated statement of profit or loss.

An analysis of the cash flows in respect of the acquisition of Dumex China for the current year is as follows:

### 44. 業務合併(續)

### 收購多美滋中國(續)

於收購日期,應收賬款及其他應收款項公 允值分別為人民幣63,887,000元及人民幣 14.116.000元,與應收賬款及其他應收款項 合約總額相同。

本集團就該項收購產生交易成本人民幣 5,510,000元。有關交易成本已於綜合損益 表支銷,並計入行政費用。

收購多美滋中國的本年現金流量分析如下:

RMB'000 人民幣千元

| Cash consideration Receipt of purchase price adjustments Cash and cash equivalents acquired  | 現金代價<br>收取購買價調整<br>收購所得現金及現金等價物                          | 1,099,695<br>(72,437)<br>(112,071) |
|--|--|------------------------------------|
| Net outflow of cash and cash equivalents included in cash flows from investing activities  Transaction costs of the acquisition included in cash flows from operating activities | 計入投資活動所得現金流量的<br>現金及現金等值物流出淨額<br>計入經營活動所得現金流量的<br>收購交易成本 | 915,187<br>5,510                   |

920,697

Since the acquisition, Dumex China contributed RMB101,089,000 to the Group's revenue and caused net loss of RMB55,905,000 to the consolidated loss for the year ended 31 December 2016.

Had the combination taken place at the beginning of the year, the revenue from continuing operations of the Group and net loss of the Group for the year ended 31 December 2016 would have been RMB53,908,797,000 and RMB961,984,000 respectively.

自收購以來,多美滋中國為本集團截至二零 一六年十二月三十一日止年度的收入貢獻人 民幣101,089,000元,並為綜合虧損帶來淨 虧損人民幣55,905,000元。

倘有關合併於年初進行,則截至二零一六年 十二月三十一日止年度來自本集團持續經營 業務的收入及本集團淨虧損將分別為人民幣 53,908,797,000元及人民幣961,984,000元。



### 44. BUSINESS COMBINATION (continued)

### **Acquisition of Inner Mongolia Yiging**

On 26 September 2016, Linxia Yiqing, a 70% indirectly owned subsidiary of the Company, acquired a 70% and 30% equity interest in Inner Mongolia Yiqing from an associate of the Group and independent third parties, respectively. Inner Mongolia Yiqing is mainly engaged in the sale of ice cream products of Yiqing brand. The acquisition was made as part of the Group's strategy to expand its market share of ice cream products in Mainland China.

The purchase consideration for the acquisition was in the form of cash, with RMB5,600,000 and RMB2,400,000 paid at the acquisition date to the associate and independent third parties, respectively.

The fair values of the identifiable assets and liabilities of Inner Mongolia Yiqing as at the date of acquisition were as follows:

### 44. 業務合併(續)

### 收購內蒙壹清

二零一六年九月二十六日,本公司間接擁有 70%股權的子公司臨夏壹清分別向本集團的 聯營公司及獨立第三方收購內蒙壹清70%及 30%股權。內蒙壹清主要從事銷售壹清品牌 的冰淇淋產品。是項收購為本集團擴大其中 國內地的冰淇淋市場份額的策略的一環。

是項收購的收購代價以現金形式支付,於收 購日期分別向聯營公司及獨立第三方支付人 民幣5,600,000元及人民幣2,400,000元。

於收購日期,內蒙壹清的可識別資產及負債 公允值如下:

**Notes** 

附註

Fair value recognised on acquisition 收購時確認 的公允值 RMB'000 人民幣千元

|  |                 | LID HT | 7 ( 10 ( 11 ) 1 ) 1 |
|--|-----------------|--------|---------------------|
|  | Vir shr         |        |                     |
| Assets   | 資產              |        |                     |
| Property, plant and equipment                    | 物業、廠房及設備        |        | 9,763               |
| Other intangible assets                          | 其他無形資產          |        | 24,371              |
| Deferred tax assets                              | 遞延税項資產          | 23     | 7,614               |
| Inventories                                      | 存貨              |        | 11,461              |
| Trade and bills receivables                      | 應收賬款及票據         |        | 5,886               |
| Prepayments, deposits and other receivables      | 預付款、按金及其他應收款項   |        | 8,391               |
| Cash and bank balances                           | 現金及銀行結存         |        | 389                 |
|  |                 |        |                     |
| Total assets                                     | 總資產             |        | 67,875              |
|  |                 |        |                     |
| Liabilities                                      | 負債              |        |                     |
| Trade and bills payables                         | 應付賬款及票據         |        | (67,914)            |
| Other payables and accruals                      | 其他應付款項及預提費用     |        | (40,413)            |
|  |                 |        |                     |
| Total liabilities                                | 總負債             |        | (108,327)           |
|  |                 |        |                     |
| Total identifiable net liabilities at fair value | 按公允值計算的可識別淨負債總額 |        | (40,452)            |
| Add: Goodwill arising on acquisition             | 加:收購產生的商譽       | 19     | 48,452              |
|  |                 |        |                     |
| Purchase consideration at fair value             | 按公允值計算的收購代價     |        | 8,000               |



### 44. BUSINESS COMBINATION (continued)

### Acquisition of Inner Mongolia Yiqing (continued)

The fair values of the trade receivables and other receivables as at the date of acquisition were same as the gross contractual amounts of trade receivables and other receivables, which amounted to RMB5,886,000 and RMB379,000, respectively.

The Group incurred transaction costs of RMB54,000 for this acquisition. These transaction costs have been expensed and are included in administrative expenses in the consolidated statement of profit or loss.

An analysis of the cash flows in respect of the acquisition of Inner Mongolia Yiqing for the current year is as follows:

### 44. 業務合併(續)

### 收購內蒙壹清(續)

於收購日期,應收賬款及其他應收款項的 公允值分別為人民幣5,886,000元及人民幣 379,000元,與應收賬款及其他應收款項的 合約總額相同。

本集團就是項收購產生交易成本人民幣 54.000元。有關交易成本已於綜合損益表支 銷,並計入行政費用。

收購內蒙壹清的本年現金流量分析如下:

RMB'000 人民幣千元

| Cash consideration Cash and cash equivalents acquired   | 現金代價<br>收購所得現金及銀行等價物                           | 8,000<br>(389) |
|---|--|----------------|
| Net outflow of cash and cash equivalents included in cash flows from investing activities Transaction costs of the acquisition included | 計入投資活動所得現金流量的<br>現金及現金等值物流出淨額<br>計入經營活動所得現金流量的 | 7,611          |
| in cash flows from operating activities   | 也購交易成本<br>                                     | 54             |

7,665

Since the acquisition, Inner Mongolia Yiqing contributed RMB5,417,000 to the Group's revenue and caused net loss of RMB6,033,000 to the consolidated loss for the year ended 31 December 2016.

Had the combination taken place at the beginning of the year, the revenue from continuing operations of the Group and net loss of the Group for the year ended 31 December 2016 would have been RMB53,877,738,000 and RMB867,276,000 respectively.

### **Acquisition of Shanghai Mengniu**

On 26 December 2016, the Group acquired an 83% equity interest in Shanghai Mengniu from independent third parties, in which the Group originally had an equity interest of 13%. Shanghai Mengniu is mainly engaged in the sale of liquid milk products. The acquisition was made as part of the Group's strategy to expand its market share of liquid milk products in Mainland China.

自收購以來,內蒙壹清為本集團截至二零 -六年十二月三十一日止年度的收入貢獻人 民幣5,417,000元,並為綜合虧損帶來淨虧 損人民幣6,033,000元。

倘有關合併於年初進行,則截至二零一六年 十二月三十一日止年度來自本集團持續經營 業務的收入及本集團淨虧損將分別為人民幣 53,877,738,000元及人民幣867,276,000元。

### 收購上海蒙牛

二零一六年十二月二十六日,本集團向獨立 第三方收購上海蒙牛83%股權,本集團最初 持有上海蒙牛13%股權。上海蒙牛主要從事 銷售液體奶產品。是項收購為本集團擴大其 中國內地的液體奶產品市場份額的策略的一 環。



Fair value recognised on

### Notes To Financial Statements 財務報表附許

### 44. BUSINESS COMBINATION (continued)

### Acquisition of Shanghai Mengniu (continued)

The purchase consideration for the acquisition was in the form of cash, with RMB77,400,000 paid at the acquisition date and the remaining RMB8,600,000 of cash to be paid when certain transaction terms are completed. Besides, the purchase consideration also consisted an effective settlement of trade receivables due from Shanghai Mengniu with RMB119,312,000.

The fair values of the identifiable assets and liabilities of Shanghai Mengniu as at the date of acquisition were as follows:

### 44. 業務合併(續)

### 收購上海蒙牛(續)

是項收購的收購代價以現金形式支付,於 收購日期支付人民幣77,400,000元,若 干交易條款完成後將以現金支付餘下人民 幣8,600,000元。此外,收購代價亦包括 應收上海蒙牛應收賬款有效結算人民幣 119,312,000元。

於收購日期,上海蒙牛的可識別資產及負債 公允值如下:

acquisition 收購時確認的 公允值 Notes RMB'000 附註 人民幣千元 Assets 資產 Property, plant and equipment 物業、廠房及設備 452 Other intangible assets 其他無形資產 69,721 Deferred tax assets 遞延税項資產 25,709 23 Inventories 存貨 16.812 Trade and bills receivables 應收賬款及票據 38,828 Prepayments, deposits and other receivables 預付款、按金及其他應收款項 1,339 現金及銀行結存 Cash and bank balances 9,314 Total assets 總資產 162,175 Liabilities 負債 Trade and bills payables 應付賬款及票據 (36.587)Other payables and accruals 其他應付款項及預提費用 (32,637)Total liabilities 總負債 (69,224)Total identifiable net assets at fair value 按公允值計算的可識別淨資產總額 92,951 Less: Trade receivables due from Shanghai 減:應收上海蒙牛應收賬款 Mengniu (119, 312)Less: Acquisition-date fair value of the 減:本集團最初持有上海蒙牛13% Group's initial 13% equity interest 股權於收購日期的公允值 in Shanghai Mengniu (12,851)Add: Goodwill arising on acquisition 加: 收購產生的商譽 19 125,212 Add: Effective settlement of trade receivables 加:應收上海蒙牛應收賬款 due from Shanghai Mengniu 有效結算 119,312 Purchase consideration at fair value 按公允值計算的收購代價 205.312



### 44. BUSINESS COMBINATION (continued)

### Acquisition of Shanghai Mengniu (continued)

The fair values of the trade receivables and other receivables as at the date of acquisition were same as the gross contractual amounts of trade receivables and other receivables, which amounted to RMB38,828,000 and RMB1,339,000, respectively.

The Group incurred transaction costs of RMB340,000 for this acquisition. These transaction costs have been expensed and are included in administrative expenses in the consolidated statement of profit or loss.

Fair value gain of RMB9,489,000 arising from re-measuring the Group's initial equity interest in Shanghai Mengniu at acquisition date was recognised in other income and gains.

An analysis of the cash flows in respect of the acquisition of Shanghai Mengniu for the current year is as follows:

### 44. 業務合併(續)

### 收購上海蒙牛(續)

於收購日期,應收賬款及其他應收款項的公 允值分別為人民幣38.828.000元及人民幣 1,339,000元,與應收賬款及其他應收款項 的合約總額相同。

本集團就是項收購產生交易成本人民幣 340,000元。有關交易成本已於綜合損益表 支銷,並計入行政費用。

重新計量本集團於收購日期最初持有的上海 蒙牛股權產生的人民幣9,489,000元公允值 收益,已於其他收入及收益中確認。

收購上海蒙牛的本年現金流量分析如下:

RMB'000 人民幣千元

| Cash consideration Cash and cash equivalents acquired                                     | 現金代價<br>收購所得現金及銀行等價物       | 77,400<br>(9,314) |
|---|----------------------------|-------------------|
| Net outflow of cash and cash equivalents included in cash flows from investing activities | 計入投資活動所得現金流量的 現金及現金等值物流出淨額 | 68,086            |
| Transaction costs of the acquisition included in cash flows from operating activities     | 計入經營活動所得現金流量的收購交易成本        | 340               |

68.426

Since the acquisition, Shanghai Mengniu did not contribute any revenue and profit or loss to the Group's consolidated loss for the year ended 31 December 2016.

Had the combination taken place at the beginning of the year, the revenue from continuing operations of the Group and net loss of the Group for the year ended 31 December 2016 would have been RMB53.951.695.000 and RMB898.218.000 respectively.

### **Acquisition of other subsidiaries**

During 2016, the Group acquired twelve other subsidiaries from third parties. These subsidiaries are mainly engaged in the manufacture and sale of dairy products. These acquisitions were made as part of the Group's strategy to expand its market share of liquid milk products in Mainland China. The total purchase consideration for these acquisitions were in the form of cash of RMB146,497,000 paid at the acquisition date. These business acquisitions gave rise to goodwill of RMB38,573,000 and gain on bargain purchase of RMB9,213,000 in total.

自收購以來,上海蒙牛於截至二零一六年 十二月三十一日止年度並無對本集團產生任 何收入,亦無對綜合虧損產生任何損益。

倘有關合併於年初進行,則截至二零一六年 十二月三十一日止年度來自本集團持續經營 業務的收入及本集團淨虧損將分別為人民幣 53.951.695.000元及人民幣898.218.000元。

### 收購其他子公司

二零一六年內,本集團向第三方收購其他 十二間子公司。此等子公司主要從事生產及 銷售乳製品。此等收購為本集團擴大其中國 內地的液體奶產品市場份額的策略的一環。 此等收購的總收購代價以現金形式支付,於 收購日期支付人民幣146,497,000元。此等 業務收購共產生商譽人民幣38,573,000元以 及議價購入收益人民幣9,213,000元。



### 45. DISPOSAL OF SUBSIDIARIES

### In 2015:

On 19 January 2015, Junlebao, an indirectly owned subsidiary of the Company, exchanged its wholly-owned equity interests in Zhangjiakou Junlebao Dairy Co., Ltd. ("Zhangjiakou Junlebao") for an equity interest in Banner Baby Dairy Company Limited, which was subsequently accounted for as an associate of Junlebao.

Net assets of Zhangjiakou Junlebao disposed of as at 19 January 2015:

### 45. 出售子公司

### 二零一五年:

二零一五年一月十九日,本公司的間接擁有子公司君樂寶以其於張家口君樂寶乳業有限公司(「張家口君樂寶」)的股權換取旗幟嬰兒乳品股份有限公司的股權,該公司交易於結算後列為君樂寶的聯營公司。

於二零一五年一月十九日出售的張家口君樂 寶淨資產:

|   |                    | Notes<br>附註 | RMB'000<br>人民幣千元 |
|---|--------------------|-------------|------------------|
|   | 11 NV -> = 7 AD 14 |             |                  |
| Property, plant and equipment               | 物業、廠房及設備           | 15          | 20,189           |
| Construction in progress                    | 在建工程               | 16          | 267,079          |
| Prepayments, deposits and other receivables | 預付款、按金及其他應收款項      |             | 35,175           |
| Inventories                                 | 存貨                 |             | 18,266           |
| Cash and bank balances                      | 現金及銀行結存            |             | 861              |
| Trade and bills payables                    | 應付賬款及票據            |             | (24,289)         |
| Other payables and accruals                 | 其他應付款項及預提費用        |             | (193,291)        |
| Deferred income                             | 遞延收入               |             | (50,000)         |
|   |                    |             | 73,990           |
|   |                    |             | 70,000           |
| Initial recognition of an associate         | 初步確認為一間聯營公司        |             | 123,979          |
|   |                    |             | 40.000           |
| Gain on disposal of a subsidiary            | 出售一間子公司收益          |             | 49,989           |

An analysis of the net outflow of cash and cash equivalents in respect of disposal of Zhangjiakou Junlebao is as follows:

出售張家口君樂寶的現金及現金等價物流出 淨額分析如下:

> RMB'000 人民幣千元

| Cash and bank balances disposed of  | 已出售現金及銀行結存                   | (861) |
|---|------------------------------|-------|
| Net outflow of cash and cash equivalents in respect of the disposal of Zhangjiakou Junlebao | 與出售張家口君樂寶有關的現金及<br>現金等價物流出淨額 | (861) |





### 45. DISPOSAL OF SUBSIDIARIES (continued)

### In 2015: (continued)

On 4 November 2015, Inner Mongolia Mengniu disposed of its 100% equity interest in Beijing Fangshan Mengniu Dairy Co., Ltd., ("Beijing Fangshan") to an independent third party, for a consideration of RMB153,000,000, payable in cash on the date of completion of the transaction.

Net assets of Beijing Fangshan disposed of as at 4 November 2015:

### 45. 出售子公司(續)

二零一五年:(續)

二零一五年十一月四日,內蒙蒙牛向獨立 第三方出售其於北京房山蒙牛乳業有限公 司(「北京房山」)全部股權,代價為人民幣 153,000,000元,於交易完成日期以現金支 付。

於二零一五年十一月四日北京房山已出售淨 資產:

|                                  |             | Notes<br>附註 | RMB'000<br>人民幣千元 |
|----------------------------------|-------------|-------------|------------------|
|                                  | 1/          |             | _                |
| Property, plant and equipment    | 物業、廠房及設備    | 15          | 6                |
| Construction in progress         | 在建工程        | 16          | 614              |
| Land use rights                  | 土地使用權       | 18          | 141,651          |
| Cash and bank balances           | 現金及銀行結存     |             | 546              |
| Other payables and accruals      | 其他應付款項及預提費用 |             | (60)             |
|                                  |             |             | 142,757          |
| Satisfied by cash consideration  | 以現金代價支付     |             | (153,000)        |
| Gain on disposal of a subsidiary | 出售一間子公司收益   |             | 10,243           |

An analysis of the net inflow of cash and cash equivalents in respect of disposal of Beijing Fangshan is as follows:

出售北京房山的現金及現金等價物流入淨額 分析如下:

RMB'000 人民幣千元 Cash consideration 現金代價 153,000 Less: cash and bank balances disposed of 減:已出售現金及銀行結存 (546)Net inflow of cash and cash equivalents in respect 與出售北京房山有關的現金及 of the disposal of Beijing Fangshan 現金等價物流入淨額 152,454



### **46. CONTINGENT LIABILITIES**

Aside from the disclosure in note 37, the Group had contingent liabilities not provided for in the consolidated financial statements at the end of the reporting period as follows:

### 46. 或然負債

除附註37所披露者外,本集團於報告期末 在綜合財務報表內的未撥備或然負債列載如 下:

|   |                               | <b>2016</b><br>二零一六年<br>RMB'000<br>人民幣千元 | 2015<br>二零一五年<br>RMB'000<br>人民幣千元 |
|---|-------------------------------|--|-----------------------------------|
| Guarantees given to banks in connection with facilities granted to: Third parties | 就以下人士獲授融資而<br>向銀行提供擔保:<br>第三方 | -  | 14,000                            |

### **47. PLEDGE OF ASSETS**

Details of the Group's bills payable, bank loans and long term payables, which are secured by the assets of the Group, are included in notes 30, 32 and 35, respectively, to the financial statements.

### 48. OPERATING LEASE ARRANGEMENTS

### (a) As lessor

At the end of the reporting period, the Group had total future minimum lease receivables under non-cancellable operating leases with its tenants falling due as follows:

### 47. 資產抵押

有關獲本集團的資產作抵押的本集團應付票 據、銀行貸款及長期應付款項詳情,分別載 於財務報表附註30、32及35。

### 48. 經營租賃安排

### (a) 作為出租人

於報告期末,本集團根據不可註銷經 營租賃,日後到期應收其租戶的最低 租金總額如下:

|   |                             | 2016<br>二零一六年<br>RMB'000<br>人民幣千元 | 2015<br>二零一五年<br>RMB'000<br>人民幣千元 |
|---|-----------------------------|-----------------------------------|-----------------------------------|
| Within one year In the second to fifth years, inclusive Over five years | 一年內<br>兩至五年(包括首尾兩年)<br>五年以上 | 3,550<br>3,360<br>1,400           | 10,729<br>8,317<br>1,200          |
|   |                             | 8,310                             | 20,246                            |



### 48. OPERATING LEASE ARRANGEMENTS

### (continued)

### (b) As lessee

At the end of the reporting period, the Group had total future minimum lease payments under non-cancellable operating leases in respect of buildings and certain production equipment as follows:

### 48. 經營租賃安排(續)

### (b) 作為承租人

於報告期末,本集團按照房屋及若干 生產設備的不可註銷經營租賃須於日 後支付的最低租金總額如下:

|   |                             | <b>2016</b><br>二零一六年<br><b>RMB'000</b><br>人民幣千元 | 2015<br>二零一五年<br>RMB'000<br>人民幣千元 |
|---|-----------------------------|---|-----------------------------------|
| Within one year<br>In the second to fifth years, inclusive<br>Over five years | 一年內<br>兩至五年(包括首尾兩年)<br>五年以上 | 178,989<br>324,605<br>59,115                    | 137,567<br>253,174<br>51,780      |
|   |                             | 562,709   | 442,521                           |

### 49. COMMITMENTS

In addition to the operating lease commitments detailed in note 48, the Group had the following outstanding capital commitments in respect of the purchase and construction of property, plant and equipment as at the end of the reporting period:

### 49. 承擔

除附註48詳述的經營租賃承擔外,於報告期 末,本集團有關購置及興建物業、廠房及設 備的資本承擔如下:

|                                  |         | <b>2016</b><br>二零一六年<br>RMB'000<br>人民幣千元 | 2015<br>二零一五年<br>RMB'000<br>人民幣千元 |
|----------------------------------|---------|--|-----------------------------------|
| Contracted, but not provided for | 已訂約但未撥備 | 643,196                                  | 797,598                           |

At the end of the reporting period, the Group did not have any significant commitments.

於報告期末,本集團並無任何重大承擔。



### **50. RELATED PARTY TRANSACTIONS**

### (a) In addition to the transactions and balances which are disclosed elsewhere in these financial statements, the Group had the following significant transactions with its associates and other related parties.

### 50. 關聯人士交易

(a) 除於本財務報表其他段落披露的交易 外,本集團與其聯營公司及其他關聯 人士進行下列重大交易。

|         |   |       |                           | Notes<br>附註 | 2016<br>二零一六年<br>RMB'000<br>人民幣千元 | 2015<br>二零一五年<br>RMB'000<br>人民幣千元 |
|---------|---|-------|---------------------------|-------------|-----------------------------------|-----------------------------------|
| (1)     | Onland of the side of the same decade to  | (1)   | <b>卢琳</b> 紫乃 <b>司 (4)</b> |             |                                   |                                   |
| (I)     | Sales of liquid milk products to          | (I)   | 向聯營公司銷售液態                 | (:)         | 0.400.000                         | 0.440.000                         |
| (11)    | associates                                | (II)  | 奶產品                       | (i)         | 2,136,086                         | 3,449,808                         |
| (II)    | Sales of ice cream products to associates | (11)  | 向聯營公司銷售冰淇<br>淋產品          | (i)         | 29,055                            | 39,859                            |
| (111)   | Sales of other dairy products to          | (   ) | 向聯營公司銷售其他                 | (1)         | 23,000                            | 00,000                            |
| (…)     | associates                                | ( )   | 乳類產品                      | (i)         | 837                               | 8,788                             |
| (IV)    | Sales of products to affiliates           | (IV)  | 向本公司一名主要                  | ()          |                                   | ,                                 |
| , ,     | of a major shareholder of the             | . ,   | 股東的聯屬公司出售                 |             |                                   |                                   |
|         | Company                                   |       | 產品                        | (i)         | 15,884                            | 16,869                            |
| (V)     | Provision of outsourcing services         | (V)   | 向一間聯營公司提供                 |             |                                   |                                   |
|         | to an associate                           |       | 外包服務                      | (i)         | 8,970                             | -                                 |
| (VI)    | Purchases of raw materials from           | (VI)  | 向本公司一名主要                  |             |                                   |                                   |
|         | affiliates of a major shareholder         |       | 股東的聯屬公司購買                 |             |                                   |                                   |
|         | of the Company                            |       | 原材料                       | (i)         | 405,348                           | 225,660                           |
| (VII)   | Purchases of raw materials from           | (VII) | 向聯營公司購買                   |             |                                   |                                   |
| A (111) | associates                                |       | 原材料                       | (i)         | 3,273,880                         | 2,997,453                         |
| (VIII)  | Purchases of outsourcing                  | (VIII | )向一間聯營公司購買                | (1)         |                                   |                                   |
|         | services from an associate                |       | 外包服務<br>                  | (i)         | 3,270                             | -                                 |

### Note:

The considerations were determined with reference to the prevailing market prices/rates and the prices charged to third parties.

### (b) Other transactions with associates

During 2016, the Group acquired 70% equity interest in Linxia Yiging from Fuyuan, an associate of the Group. The transaction was an asset acquisition. The purchase consideration for the acquisition was in the form of cash, with RMB37,580,000 in total paid at the acquisition date. Linxia Yiqing is mainly engaged in the manufacture of ice cream products of Yiqing brand and was still in the process of construction as at the acquisition date.

### 附註:

價格是經參考當時市場價格/費率及 收取第三方的價格釐定。

### (b) 與聯營公司其他交易

二零一六年內,本集團向本集團 聯營公司富源收購臨夏壹清 70% 股權。該項交易為資產收購。 收購的購買代價以現金人民幣 37,580,000元於收購日期悉數支 付。臨夏壹清主要從事生產壹清 品牌的冰淇淋產品,於收購日期 仍然在建。



### 50. RELATED PARTY TRANSACTIONS (continued)

### (b) Other transactions with associates (continued)

During 2016, Linxia Yiqing, a 70% indirectly owned subsidiary of the Company, acquired a 70% and 30% equity interest in Inner Mongolia Yiging from an associate of the Group and independent third parties, respectively. The purchase consideration for the acquisition was in the form of cash, with RMB5,600,000 and RMB2,400,000 paid at the acquisition date to the associate and independent third parties, respectively. Further details of the acquisition are included in note 44 to the financial statements.

### (c) Compensation of key management personnel of the Group

Key management compensation is detailed in notes 9 and 10 to the financial statements.

Except for (a. IV/VI), the above transactions did not constitute connected transactions/continuing connected transactions as defined in the Listing Rules.

### (d) Year-end balances arising from related party transactions are as follows:

### 50. 關聯人士交易(續)

### (b) 與聯營公司其他交易(續)

(ii) 二零一六年內,本公司間接擁 有70%股權的子公司臨夏壹清 分別向本集團聯營公司及獨立第 三方收購內蒙壹清70%及30% 股權。收購的購買代價分別以現 金人民幣5,600,000元及人民幣 2,400,000元於收購日期向聯營 公司及獨立第三方支付。收購進 一步詳情載於財務報表附註44。

### (c) 本集團的主要管理人員的報酬

主要管理人員報酬詳情載於財務報表 附註9及10。

除(a. IV/VI)外,上述交易並不構成上市規則 所界定的關連交易/持續關連交易。

### 關聯人士交易產生的年末結餘如 下:

| Trade and bills receivables from:<br>應收賬款及票據:                       | 2016<br>二零一六年<br>RMB'000<br>人民幣千元 | 2015<br>二零一五年<br>RMB'000<br>人民幣千元 |
|---|-----------------------------------|-----------------------------------|
| Associates 聯營公司 Affiliates of a major shareholder of the Group 聯屬公司 | 526,848<br>3,491                  | 544,834<br>1,223                  |
|   | 530,339                           | 546,057                           |
|   |                                   |                                   |
| Prepayments, deposits and other receivables from:<br>預付款、按金及其他應收款項: | 2016<br>二零一六年<br>RMB'000<br>人民幣千元 | 2015<br>二零一五年<br>RMB'000<br>人民幣千元 |
|   | 二零一六年<br>RMB'000                  | 二零一五年<br>RMB'000                  |



### 50. RELATED PARTY TRANSACTIONS (continued)

## (d) Year-end balances arising from related party transactions are as follows: (continued)

### 50. 關聯人士交易(續)

(d) 關聯人士交易產生的年末結餘如 下:(續)

| Trade and bills payables to:<br>應付賬款及票據:                  |                            | <b>2016</b><br>二零一六年<br><b>RMB'000</b><br>人民幣千元 | 2015<br>二零一五年<br>RMB'000<br>人民幣千元 |
|---|----------------------------|---|-----------------------------------|
| Associates Affiliates of a major shareholder of the Group | 聯營公司<br>本集團一名主要股東的<br>聯屬公司 | 163,011<br>47,196                               | 196,720<br>31,945                 |
|   |                            | 210,207   | 228,665                           |
| Other payables and accruals to:<br>其他應付款項及預提費用:           |                            | 2016<br>二零一六年<br>RMB'000<br>人民幣千元               | 2015<br>二零一五年<br>RMB'000<br>人民幣千元 |
| Associates  | 聯營公司                       | 11,371  | 20,789                            |
|   |                            | 11,371  | 20,789                            |

The above balances are unsecured, non-interestbearing and repayable on credit terms similar to those offered to or by independent third parties.

(e) Other outstanding balances with associates

As at 31 December 2016, the Group had entrusted loans due to certain associates of RMB33,086,000 (2015: Nil), included in the interest-bearing bank and other borrowings. The Group obtained those loans from certain associates via banks. The balances are unsecured, with annual interest rates of 1.15% (2015: Nil).

上述結餘為無抵押、不計息及須於要求時償還,信貸條款與給予或獲自獨立第三方的條款相若。

### (e) 與聯營公司其他結餘

於二零一六年十二月三十一日,本集 團擁有應付若干聯營公司委託貸款 人民幣33,086,000元(二零一五年: 無),並已計入計息銀行及其他借貸。 本集團透過銀行從若干聯營公司取得 該等貸款。結餘為無抵押,年利率為 1.15%(二零一五年:無)。



### **51. FINANCIAL INSTRUMENTS BY CATEGORY**

The carrying amounts of each of the categories of financial instruments as at the end of the reporting period are as follows:

### **Financial assets**

### 51. 按類別劃分的金融工具

於報告期末,各分類的金融工具的賬面值如 下:

### 金融資產

|  |                                |                 | 2016<br>二零一六年                      |  |               | 2015<br>二零一五年   |                              |  |               |
|--|--------------------------------|-----------------|------------------------------------|--|---------------|-----------------|------------------------------|--|---------------|
|  |                                | Amortised       | Fair value<br>through<br>profit or | Fair value through other comprehensive |               | Amortised       | Fair value through profit or | Fair value through other comprehensive |               |
|  |                                | cost            |                                    | income<br>按公允值                         | Total         | cost            | loss                         | income<br>按公允值                         | Total         |
|  |                                |                 | 按公允值<br>計量且其                       | 計量且其<br>變動計入                           |               |                 | 按公允值<br>計量且其                 | 計量且其<br>變動計入                           |               |
|  |                                | 攤銷成本<br>RMB'000 | 變動計入損益<br>RMB'000                  | 其他全面收益<br>RMB'000                      | 總計<br>RMB'000 | 攤銷成本<br>RMB'000 | 變動計入損益<br>RMB'000            | 其他全面收益<br>RMB'000                      | 總計<br>RMB'000 |
|  |                                | 人民幣千元           | 人民幣千元                              | 人民幣千元                                  | 人民幣千元         | 人民幣千元           | 人民幣千元                        | 人民幣千元                                  | 人民幣千元         |
| Trade and bills receivables Financial assets included in prepayments, deposits and | 應收賬款及票據<br>計入預付款、按金及<br>其他應收款項 | 2,340,099       | -                                  | -                                      | 2,340,099     | 1,617,757       | -                            | -                                      | 1,617,757     |
| other receivables  | 的金融資產                          | 859,682         | -                                  | -                                      | 859,682       | 591,654         | -                            | -                                      | 591,654       |
| Equity investments   | 股本投資                           | -               | 38,529                             | 597,595                                | 636,124       | -               | 42,012                       | 503,224                                | 545,236       |
| Unit trust investment  | 單位信託投資                         | -               | -                                  | -                                      | -             | -               | 170,000                      | -                                      | 170,000       |
| Entrusted loans  | 委託貸款                           | 158,177         | -                                  | -                                      | 158,177       | 156,970         | -                            | -                                      | 156,970       |
| Derivative financial instruments   | 衍生金融工具                         | -               | 36,501                             | -                                      | 36,501        | -               | 10,944                       | -                                      | 10,944        |
| Investment deposits  | 投資存款                           | -               | 4,139,490                          | -                                      | 4,139,490     | -               | 5,049,039                    | -                                      | 5,049,039     |
| Pledged deposits   | 保證金存款                          | 960,863         | -                                  | -                                      | 960,863       | 722,402         | -                            | -                                      | 722,402       |
| Long cash receivables  | 長期應收款項                         | 183,960         | -                                  | -                                      | 183,960       | 53,149          | -                            | -                                      | 53,149        |
| Cash and cash equivalents  | 現金及現金等價物                       | 3,355,537       | -                                  | -                                      | 3,355,537     | 6,833,608       | -                            | -                                      | 6,833,608     |
| Restricted deposits  | 受限制存款                          | -               | -                                  | -                                      | -             | 40,229          | -                            | -                                      | 40,229        |
| Time deposits  | 定期存款                           | 4,348,479       | -                                  | -                                      | 4,348,479     | 2,666,195       | -                            | -                                      | 2,666,195     |
|  |                                | 12,206,797      | 4,214,520                          | 597,595                                | 17,018,912    | 12,681,964      | 5,271,995                    | 503,224                                | 18,457,183    |



### **51. FINANCIAL INSTRUMENTS BY** CATEGORY (continued)

### Financial liabilities

### 51. 按類別劃分的金融工具(續)

金融負債

|   |                                     | Amortised                | 2016<br>二零一六年<br>Fair value<br>through<br>profit or |                        | Amortised                | 2015<br>二零一五年<br>Fair value<br>through<br>profit or |                        |
|---|-------------------------------------|--------------------------|---|------------------------|--------------------------|---|------------------------|
|   |                                     | cost                     | loss<br>按公允值<br>計量且其                                | Total                  | cost                     | loss<br>按公允值<br>計量且其<br>變動計入                        | Total                  |
|   |                                     | 攤銷成本<br>RMB'000<br>人民幣千元 | 變動計入損益<br>RMB'000<br>人民幣千元                          | 總計<br>RMB'000<br>人民幣千元 | 攤銷成本<br>RMB'000<br>人民幣千元 | 損益<br>RMB'000<br>人民幣千元                              | 總計<br>RMB'000<br>人民幣千元 |
| Trade and bills payables Financial liabilities included in  | 應付賬款及票據                             | 5,405,620                | -   | 5,405,620              | 4,644,298                | -   | 4,644,298              |
| other payables and accruals Interest-bearing bank loans and | 計入其他應付款項及<br>預提費用的金融負債<br>計息銀行及其他借貸 | 3,824,422                | -   | 3,824,422              | 3,158,554                | -   | 3,158,554              |
| other borrowings  |                                     | 8,587,580                | -   | 8,587,580              | 11,050,262               | -   | 11,050,262             |
| Other loans   | 其他貸款                                | 52,559                   | -   | 52,559                 | 43,915                   | -   | 43,915                 |
| Derivative financial instruments                            | 衍生金融工具                              | -                        | -   | -                      | -                        | 3,160   | 3,160                  |
| Long term payables  | 長期應付款項                              | 94,025                   | -   | 94,025                 | 139,021                  | -   | 139,021                |
| Other non-current financial liabilities                     | 其他非流動金融負債                           | 2,143,378                | -   | 2,143,378              | 2,643,936                | _   | 2,643,936              |
|   |                                     | 20,107,584               | -   | 20,107,584             | 21,679,986               | 3,160   | 21,683,146             |





### 52. FAIR VALUES AND FAIR VALUE HIERARCHY OF FINANCIAL **INSTRUMENTS**

### Fair value

The fair value of the financial assets and liabilities is the amount at which the asset could be sold or the liability transferred in a current transaction between market participants, other than in a forced or liquidation sale.

The following methods and assumptions were used to estimate the fair values:

The fair values of cash and cash equivalents, the current portion of pledged deposits, trade and bills receivables, trade and bills payables, financial assets included in prepayments, deposits and other receivables, financial liabilities included in other payables and accruals, current interest-bearing bank loans and other loans approximate to their carrying amounts largely due to the short term maturities of these instruments.

The fair values of the non-current portion of other financial assets, long term time deposits, long term receivable, the non-current portion of interest-bearing bank loans and long term payables and other non-current financial liabilities have been calculated by discounting the expected future cash flows using rates currently available for instruments with similar terms, credit risk and remaining maturities.

The fair values of listed equity investments are based on quoted market prices.

The Group enters into derivative financial instruments with various counterparties, principally established commodity trading exchanges or financial institutions with good credit ratings. Derivative financial instruments, including commodity futures contracts, forward currency contracts and interest rate forward contracts, are measured using quoted prices from financial institutions with which the forward currency contracts and interests rate forward contracts are entered into. The carrying amounts of commodity futures contracts, forward currency contracts and interest rate forward contracts are the same as their fair values.

### 52. 金融工具的公允值及公允值層級

### 公允值

金融資產及負債的公允值為市場參與者於現 時進行的交易(強迫或清算銷售除外)中可出 售資產或轉讓負債的金額。

下文載列用於估計公允值的方法及假設:

現金及現金等價物、保證金存款的即期部 分、應收賬款及票據、應付賬款及票據、計 入預付款、按金及其他應收款項的金融資 產、計入其他應付款項及預提費用的金融負 債、流動計息銀行貸款及其他貸款的公允值 因短期內到期而與彼等的賬面值相若。

其他金融資產的非流動部分、長期定期存 款、長期應收款項、計息銀行貸款及長期應 付款項的非流動部分以及其他非流動金融負 債的公允值乃採用類似條款、信貸風險及餘 下到期日的工具現時可獲得的利率折現預期 未來現金流量的方式計算。

上市股本投資的公允值乃基於市場報價。

本集團與多名對手方訂立衍生金融工具,主 要為已成立的商品貿易交易所或信貸評級良 好的金融機構。商品期貨合約、遠期外幣合 約及利率遠期合約等衍生金融工具,乃使用 與其訂立有關遠期外幣合約及利率遠期合約 的金融機構的報價計量。商品期貨合約、遠 期外幣合約及利率遠期合約的賬面值與彼等 的公允值相同。



### 52. FAIR VALUES AND FAIR VALUE HIERARCHY OF FINANCIAL **INSTRUMENTS** (continued)

### Fair value (continued)

The following table shows the valuation technique used in the determination of fair values of unit trust investments and investment deposits, which falls within level 3 of the fair value hierarchy, as well as the significant unobservable inputs used in the valuation.

## 52. 金融工具的公允值及公允值層級

### 公允值(續)

下表載列釐定單位信託投資及投資存款公允 值所用的估值技術(屬於公允值層級的第三 級)及估值所用的重大不可觀察輸入數據。

|                                  | Valuation technique<br>估值技術               | Significant<br>unobservable input<br>重大不可觀察輸入數據 | Range<br>範圍  | Sensitivity of fair value to the input<br>輸入數據對公允值的影響   |
|----------------------------------|---|---|--|---|
| Investment deposits<br>投資存款      | Discounted cash flow<br>method<br>折現現金流量法 | Expected yield<br>預期收益率                         | 0.13% to 4.00% (2015: 2.00%<br>to 5.10%)<br>0.13%至4.00%(二零一五年:<br>2.00%至5.10%) | 10% (2015: 10%) increase (decrease) in expected yield would result in increase (decrease) in fair value by RMB2,807,000 (2015: RMB5,168,000) 預期收益率增加(減少)10%(二零一五年: 10%)將 導致公允值增加(減少)人民幣2,807,000元(二零一五年: 人民幣5,168,000元) |
|                                  |   | Discount rate<br>折現率                            | 0.13% to 4.00% (2015: 2.00%<br>to 5.10%)<br>0.13%至4.00%(二零一五年:<br>2.00%至5.10%) | 10% (2015: 10%) increase (decrease) in discount rate would result in decrease (increase) in fair value by RMB2,803,000 (2015: RMB5,107,000) 折現率增加(減少)10%(二零一五年:10%)將導致公允值減少(增加)人民幣2,803,000元(二零一五年:人民幣5,107,000元)       |
| Unit trust investments<br>單位信託投資 | Discounted cash flow<br>method<br>折現現金流量法 | Expected yield<br>預期收益率                         | 2015: 9.20% to 11.00%<br>二零一五年:9.20%至11.00%                                    | 2015: 10% increase (decrease) in expected yield would result in increase (decrease) in fair value by RMB209,000 二零一五年:預期收益率增加(減少)10%將導致公允值增加(減少)人民幣209,000元   |
|                                  |   | Discount rate<br>折現率                            | 2015: 9.20% to 11.00%<br>二零一五年:9.20%至11.00%                                    | 2015: 10% increase (decrease) in discount rate would result in decrease (increase) in fair value by RMB209,000 二零一五年:折現率增加(減少)10%將導致公允值減少(增加)人民幣209,000元  |



### 52. FAIR VALUE AND FAIR VALUE HIERARCHY OF FINANCIAL **INSTRUMENTS** (continued)

Fair value (continued)

other borrowings - non-current portion

Long term payables

The carrying amounts and fair values of the Group's financial instruments, other than those with carrying amounts that reasonably approximate to fair values, are as follows:

其他借貸

長期應付款項

一非流動部分

## 52. 金融工具的公允值及公允值層級

公允值(續)

本集團金融工具(除賬面值與公允值合理地 相若的金融工具外)的賬面值及公允值如下:

|   |                                    |                                   | amounts<br>面值                     | Fair values<br>公允值                |                                   |
|---|------------------------------------|-----------------------------------|-----------------------------------|-----------------------------------|-----------------------------------|
|   |                                    | 2016<br>二零一六年<br>RMB'000<br>人民幣千元 | 2015<br>二零一五年<br>RMB'000<br>人民幣千元 | 2016<br>二零一六年<br>RMB'000<br>人民幣千元 | 2015<br>二零一五年<br>RMB'000<br>人民幣千元 |
| Long term entrusted loans Long term receivables   | 金融資產<br>長期委託貸款<br>長期應收款項<br>長期定期存款 | 101,930<br>123,689<br>1,633,938   | 120,736<br>53,149<br>1,608,795    | 99,324<br>132,182<br>1,630,006    | 122,501<br>47,669<br>1,588,705    |
|   |                                    | 1,859,557                         | 1,782,680                         | 1,861,512                         | 1,758,875                         |
|   |                                    |                                   | amounts<br>面值                     |                                   | ralues<br>仓值                      |
|   |                                    | 2016<br>二零一六年<br>RMB'000<br>人民幣千元 | 2015<br>二零一五年<br>RMB'000<br>人民幣千元 | 2016<br>二零一六年<br>RMB'000<br>人民幣千元 | 2015<br>二零一五年<br>RMB'000<br>人民幣千元 |
| Financial liabilities Other non-current financial liabilities Interest-bearing bank and | 金融負債<br>其他非流動金融負債<br>計息銀行及         | 2,143,378                         | 2,643,936                         | 2,143,378                         | 2,643,936                         |

5,542,163

7,722,455

36,914

4,969,511

7,681,846

68,399

5,751,298

7,929,936

35,260

4,991,684

7,702,947

67,327



### 52. FAIR VALUE AND FAIR VALUE HIERARCHY OF FINANCIAL **INSTRUMENTS** (continued)

### Fair value hierarchy

The Group uses the following hierarchy for determining and disclosing the fair value of financial instruments:

fair values measured based on quoted prices Level 1: (unadjusted) in active markets for identical assets

or liabilities

Level 2: fair values measured based on valuation

techniques for which all inputs which have a significant effect on the recorded fair value are

observable, either directly or indirectly

Level 3: fair values measured based on valuation

> techniques for which any inputs which have a significant effect on the recorded fair value are not based on observable market data (unobservable

inputs)

Assets measured at fair value:

### 52. 金融工具的公允值及公允值層級 (續)

### 公允值層級

本集團採用以下層級釐定及披露金融工具的 公允值:

第一級: 根據相同資產或負債於活躍市場

的報價(未經調整)計量公允值

第二級: 公允值基於估值技術計量,且全

部對所記錄的公允值有重大影響 的輸入數據是可直接或間接觀察

得到

第三級: 公允值基於估值技術計量,且任

何對所記錄的公允值有重大影響 的輸入數據是並非基於可觀察的 市場數據(非可觀察輸入數據)

### 按公允值計量的資產:

|  |                           | Quoted prices<br>in active<br>markets | Significant<br>observable<br>inputs | Significant<br>unobservable<br>inputs |                               |  |
|--|---------------------------|---------------------------------------|-------------------------------------|---------------------------------------|-------------------------------|--|
|  |                           | (Level 1)<br>於活躍市場<br>的報價             | (Level 2)<br>重大可觀察<br>輸入數據          | (Level 3)<br>重大不可觀察<br>輸入數據           | Total                         |  |
|  |                           | (第一級)<br><b>RMB'000</b><br>人民幣千元      | (第二級)<br>RMB'000<br>人民幣千元           | (第三級)<br>RMB'000<br>人民幣千元             | 總計<br>RMB'000<br>人民幣千元        |  |
| Hong Kong listed equity investments  | 香港上市股本投資                  | 597,595                               | _                                   | _                                     | 597,595                       |  |
| Unlisted equity investments Investment deposits Derivative financial instruments | 非上市股本投資<br>投資存款<br>衍生金融工具 | -<br>-<br>-<br>10,783                 | -<br>-<br>-<br>25,718               | 38,529<br>4,139,490                   | 38,529<br>4,139,490<br>36,501 |  |



### 52. FAIR VALUE AND FAIR VALUE HIERARCHY OF FINANCIAL INSTRUMENTS (continued)

Fair value hierarchy (continued)

Assets measured at fair value: (continued)

## 52. 金融工具的公允值及公允值層級

公允值層級(續)

按公允值計量的資產:(續)

|                                     |          | 2015<br>二零一五年 |             |              |           |  |
|-------------------------------------|----------|---------------|-------------|--------------|-----------|--|
|                                     |          | Quoted prices | Significant | Significant  |           |  |
|                                     |          | in active     | observable  | unobservable |           |  |
|                                     |          | markets       | inputs      | inputs       |           |  |
|                                     |          | (Level 1)     | (Level 2)   | (Level 3)    | Total     |  |
|                                     |          | 於活躍市場         | 重大可觀察       | 重大不可觀察       |           |  |
|                                     |          | 的報價           | 輸入數據        | 輸入數據         |           |  |
|                                     |          | (第一級)         | (第二級)       | (第三級)        | 總計        |  |
|                                     |          | RMB'000       | RMB'000     | RMB'000      | RMB'000   |  |
|                                     |          | 人民幣千元         | 人民幣千元       | 人民幣千元        | 人民幣千元     |  |
| Honey Koney Batash assuits          |          |               |             |              |           |  |
| Hong Kong listed equity investments | 香港上市股本投資 | 503,224       | -           | -            | 503,224   |  |
| Unlisted equity investments         | 非上市股本投資  | _             | _           | 42,012       | 42,012    |  |
| Unit trust investments              | 單位信託投資   | _             | _           | 170,000      | 170,000   |  |
| Investment deposits                 | 投資存款     | _             | _           | 5,049,039    | 5,049,039 |  |
| Derivative financial instruments    | 衍生金融工具   | 5,933         | 5,011       | -            | 10,944    |  |

Liabilities measured at fair value:

### 按公允值計量的負債:

|                                  |        | 2015          |             |              |         |
|----------------------------------|--------|---------------|-------------|--------------|---------|
|                                  |        |               | _零-         | 一五年          |         |
|                                  |        | Quoted prices | Significant | Significant  |         |
|                                  |        | in active     | observable  | unobservable |         |
|                                  |        | markets       | inputs      | inputs       |         |
|                                  |        | (Level 1)     | (Level 2)   | (Level 3)    | Total   |
|                                  |        | 於活躍市場         | 重大可觀察       | 重大不可觀察       |         |
|                                  |        | 的報價           | 輸入數據        | 輸入數據         |         |
|                                  |        | (第一級)         | (第二級)       | (第三級)        | 總計      |
|                                  |        | RMB'000       | RMB'000     | RMB'000      | RMB'000 |
|                                  |        | 人民幣千元         | 人民幣千元       | 人民幣千元        | 人民幣千元   |
|                                  |        |               |             |              |         |
| Derivative financial instruments | 衍生金融工具 | _             | 3,160       | -            | 3,160   |
|                                  |        |               |             |              |         |
|                                  |        | _             | 3,160       | _            | 3,160   |



### 52. FAIR VALUE AND FAIR VALUE HIERARCHY OF FINANCIAL INSTRUMENTS (continued)

Fair value hierarchy (continued) Assets for which fair values are disclosed:

## 52. 金融工具的公允值及公允值層級

Notes To Financial Statements 財務報表附註

公允值層級(續) 有披露公允值的資產:

|                           |        |   | 20<br>二零-   |   |                  |
|---------------------------|--------|---|---|---|------------------|
|                           |        | Quoted prices<br>in active<br>markets<br>(Level 1)<br>於活躍市場<br>的報價<br>(第一級) | 一令一<br>Significant<br>observable<br>inputs<br>(Level 2)<br>重大可觀察<br>輸入數據<br>(第二級) | Significant<br>unobservable<br>inputs<br>(Level 3)<br>重大不可觀察<br>輸入數據<br>(第三級) | Tota             |
|                           |        | RMB'000<br>人民幣千元  | RMB'000<br>人民幣千元  | RMB'000<br>人民幣千元  | RMB'000<br>人民幣千元 |
| Long term entrusted loans | 長期委託貸款 | _   | 99,324  | _   | 99,324           |
| Long term receivables     | 長期應收款項 | _   | 132,182   | _   | 132,182          |
| Long term time deposits   | 長期定期存款 | -   | 1,630,006   | -   | 1,630,000        |
|                           |        | -   | 1,861,512   | -   | 1,861,51         |
|                           |        |   | 20  | 15  |                  |
|                           |        |   | 二零-   |   |                  |
|                           |        | Quoted prices   | Significant   | Significant   |                  |
|                           |        | in active   | observable  | unobservable  |                  |
|                           |        | markets   | inputs  | inputs  |                  |
|                           |        | (Level 1)   | (Level 2)   | (Level 3)   | Tota             |
|                           |        | 於活躍市場   | 重大可觀察   | 重大不可觀察  |                  |
|                           |        | 的報價<br>(第一級)  | 輸入數據<br>(第二級)   | 輸入數據<br>(第三級)   | 總言               |
|                           |        | (先一級)<br>RMB'000  | (   | (第二級)<br>RMB'000  | RMB'00           |
|                           |        | 人民幣千元   | 人民幣千元   | 人民幣千元   | 人民幣千万            |
| Long term entrusted loans | 長期委託貸款 | _   | 122,501   | _   | 122,50           |
| Long term receivables     | 長期應收款項 | _   | 47,669  | _   | 47,66            |
| Long term time deposits   | 長期定期存款 | _   | 1,588,705   | _   | 1,588,70         |
|                           |        | _   | 1,758,875   | _   | 1,758,87         |





### 52. FAIR VALUE AND FAIR VALUE HIERARCHY OF FINANCIAL INSTRUMENTS (continued)

Fair value hierarchy (continued)

Liabilities for which fair values are disclosed:

### 52. 金融工具的公允值及公允值層級 (續)

公允值層級(續) 有披露公允值的負債:

|  |  |   | 20  |  |                                 |
|--|--|---|---|--|---------------------------------|
|  |  | Quoted prices<br>in active<br>markets<br>(Level 1)<br>於活躍市場<br>的報價<br>(第一級)<br>RMB'000<br>人民幣千元 | 二零-<br>Significant<br>observable<br>inputs<br>(Level 2)<br>重大可觀察<br>輸入數據<br>(第二級)<br>RMB'000<br>人民幣千元 | -六年 Significant unobservable inputs (Level 3) 重大不可觀察 輸入數據 (第三級) RMB'000 人民幣千元  | Total<br>總計<br>RMB'000<br>人民幣千元 |
| Other non-current financial liabilities Interest-bearing bank and other borrowings | 其他非流動金融負債計息銀行及其他借貸   | -   | 2,143,378   | -  | 2,143,378                       |
| <ul><li>non-current portion</li><li>Long term payables</li></ul>                   | 一非流動部分<br>長期應付款項   | -   | 5,751,298<br>35,260   | -  | 5,751,298<br>35,260             |
|  | NAMES I TOPE ST  | -   | 7,929,936   | -  | 7,929,936                       |
|  |  |   |   |  |                                 |
|  |  | Quoted prices<br>in active<br>markets<br>(Level 1)<br>於活躍市場<br>的報報<br>(第一級)<br>RMB'000<br>人民幣千元 | 二零-<br>Significant<br>observable<br>inputs<br>(Level 2)<br>重大可觀察<br>輸入數據<br>(第二級)<br>RMB'000<br>人民幣千元 | TAT  Significant unobservable inputs (Level 3) 重大不可觀察 輸入數據 (第三級) RMB'000 人民幣千元 | Total<br>總計<br>RMB'000<br>人民幣千元 |
| Other non-current financial liabilities Interest-bearing bank and other borrowings | 其他非流動金融負債計息銀行及其他借貸   | -   | 2,643,936   | -  | 2,643,936                       |
| <ul><li>non-current portion</li><li>Long term payables</li></ul>                   | 一非流動部分<br>長期應付款項   | -   | 4,991,684<br>67,327   | -  | 4,991,684<br>67,327             |
|  | S. Carollin and C. Carollin an | _   | 7,702,947   | _  | 7,702,947                       |



### 53. FINANCIAL RISK MANAGEMENT **OBJECTIVES AND POLICIES**

### Financial risk management

The Group's principal financial instruments, other than derivatives, comprise cash and cash equivalents, trade receivables and payables, other receivables and payables, balances with related parties, interest-bearing bank loans, other loans and long term payables. The main purpose of these financial instruments is to raise finance for the Group's operations. The Group has various other financial assets and liabilities such as trade receivables and trade payables, which arise directly from its operations.

The Group also entered into derivative transactions, mainly commodity futures contracts, forward currency contracts and interest rate forward contracts. The purpose is to manage the commodity risk, the exchange rate and floating rate exposures arising from the Group's operations.

The main risks arising from the Group's financial instruments are interest rate risk, foreign currency risk, credit risk, liquidity risk and equity price risk. The board of directors and senior management meet periodically to analyse and formulate measures to manage the Group's exposure to these risks. Generally, the Group adopts prudent strategies on its risk management.

### (i) Interest rate risk

The Group's exposure to the risk of changes in market interest rates relates primarily to the Group's borrowings with floating interest rates. The Group closely monitors its interest rate risk by performing periodic reviews and evaluations of its debt portfolio and gearing ratio. The interest rates and terms of repayment of the bank loans of the Group are disclosed in note 32 to the financial statements. In the opinion of the directors, the Group has no significant interest rate risk and has not used any interest rate swaps to hedge its exposure to interest rate risk.

### 53. 財務風險管理目標及政策

### 財務風險管理

本集團的主要金融工具(衍生工具除外)包括 現金及現金等價物、應收及應付賬款、其他 應收及應付款項、與關聯人士的結餘、計息 銀行借貸、其他貸款及長期應付款項。該等 金融工具旨在為本集團的營運籌集資金。本 集團擁有各式各樣直接來自其業務的其他金 融資產及負債,例如應收賬款及應付賬款。

本集團亦訂立衍生交易,主要為商品期貨合 約、遠期貨幣合約及利率遠期合約,目的為 管理本集團業務所產生的商品風險、匯率及 浮動利率風險。

來自本集團金融工具的主要風險有利率風 險、外幣風險、信貸風險及流動性風險及股 本價格風險。董事會及高級管理人員定期舉 行會議,分析本集團所承受的風險,並制定 用以管理風險的措施。本集團一般採納審慎 的策略管理風險。

### 利率風險 (i)

本集團承受的市場利率變動風險主要 有關本集團的浮息借貸。本集團定期 檢討和評估其債務組合及資本負債比 率,對其利率風險進行密切注視。本 集團的銀行貸款利率及還款期於財務 報表附註32披露。董事認為,本集團 並無重大利率風險,亦未曾使用任何 利率掉期對沖利率風險。



## 53. FINANCIAL RISK MANAGEMENT OBJECTIVES AND POLICIES (continued)

Financial risk management (continued)

### (i) Interest rate risk (continued)

The following table demonstrates the sensitivity to a reasonably possible change in interest rates, with all other variables held constant, of the Group's profit/ (loss) before tax (through the impact on floating rate borrowings):

### 53. 財務風險管理目標及政策(續)

### 財務風險管理(續)

### (i) 利率風險(續)

下表列示在所有其他變數維持不變的情況下,利率可能出現合理可能變動對本集團稅前利潤/(虧損)(透過浮息借貸的影響)的影響:

|                       |                     | (decrease) in<br>basis points<br>基點增加/<br>(減少) | in profit/(loss) before tax 税前利潤/(虧損) 増加/(減少) RMB'000 人民幣千元 |
|-----------------------|---------------------|--|---|
| 2016<br>RMB<br>RMB    | 二零一六年<br>人民幣<br>人民幣 | 50<br>(50)                                     | (9,640)<br>9,640  |
| Hong Kong dollars     | 港元港元                | 50   | (78)  |
| Hong Kong dollars     |                     | (50)   | 78  |
| United States dollars | 美元                  | 50   | (17,861)  |
| United States dollars | 美元                  | (50)   | 17,861  |
| Euro                  | 歐元歐元                | 50   | (139)   |
| Euro                  |                     | (50)   | 139   |
| 2015<br>RMB<br>RMB    | 二零一五年<br>人民幣<br>人民幣 | 50<br>(50)                                     | (2,255)<br>2,255  |
| Hong Kong dollars     | 港元港元                | 50   | (309)   |
| Hong Kong dollars     |                     | (50)   | 309   |
| United States dollars | 美元美元                | 50   | (13,721)  |
| United States dollars |                     | (50)   | 13,721  |
| Euro                  | 歐元                  | 50   | (203)   |
| Euro                  |                     | (50)   | 203   |



### 53. FINANCIAL RISK MANAGEMENT **OBJECTIVES AND POLICIES** (continued)

Financial risk management (continued)

### Foreign currency risk

The Group's businesses are principally located in Mainland China and substantially all transactions are conducted in RMB, except for the purchases of imported machinery and equipment and sales of dairy products to Hong Kong and Macau. As at 31 December 2016, substantially all of the Group's assets and liabilities were denominated in RMB except for the cash and bank balances of approximately RMB204,524,000 (2015: RMB1,722,071,000), RMB611,330,000 (2015: RMB121,752,000), RMB33,649,000 (2015: RMB52,265,000), RMB8,083,000 (2015: RMB3,165,000) and RMB16,014,000 (2015: RMB28,953,000) which were denominated in United States dollars, Hong Kong dollars, Euro, New Zealand dollars and Danish Krone, respectively, a pledged deposit of approximately RMB11,366,000 (2015: RMB12,182,000) which was denominated in United States dollars, an investment deposit of approximately RMB4,473,000 (2015: Nil) which was denominated in Hong Kong dollars, and the interest-bearing bank and other borrowings of approximately RMB69,325,000 (2015: RMB901,452,000), RMB5,605,820,000 (2015: RMB6,897,340,000) and RMB14,899,000 (2015: RMB28,934,000) which were denominated in Hong Kong dollars, United States dollars and Euro, respectively. The fluctuation of the exchange rates of RMB against foreign currencies could affect the Group's results of operations. However, in the opinion of the directors, the foreign currency risk exposure is under management's control.

### 53. 財務風險管理目標及政策(續)

### 財務風險管理(續)

### 外幣風險

本集團的業務主要位於中國大陸, 除購置進口機器及設備及向港澳出 售乳製品外,絕大部分交易均以人 民幣為本位貨幣。於二零一六年 十二月三十一日,本集團的資產及 負債中,除了現金及銀行結存約人 民幣204,524,000元(二零一五年: 人民幣1,722,071,000元)、人民幣 611,330,000元(二零一五年:人民幣 121,752,000元)、人民幣33,649,000 元(二零一五年:人民幣52,265,000 元)、人民幣8,083,000元(二零一五 年:人民幣3,165,000元)及人民幣 16,014,000元(二零一五年:人民幣 28,953,000元)分別以美元、港元、歐 元、新西蘭元及丹麥克朗計值,已抵 押存款約人民幣11,366,000元(二零 一五年:人民幣12.182.000元)以美元 計值,投資存款約人民幣4,473,000元 (二零一五年:無)以港元計值,計息 銀行及其他借貸約人民幣69,325,000 元(二零一五年:人民幣901,452,000 元)、人民幣5,605,820,000元(二零 一五年:人民幣6,897,340,000元)及 人民幣14,899,000元(二零一五年:人 民幣28,934,000元)分別以港元、美元 及歐元計值之外,本集團絕大部分資 產及負債均以人民幣為單位。人民幣 **兑外幣的匯價若有波動,可能影響本** 集團的經營業績,但董事認為外幣風 險在管理層的控制之中。





### 53. FINANCIAL RISK MANAGEMENT OBJECTIVES AND POLICIES (continued)

Financial risk management (continued)

### Foreign currency risk (continued)

The following table demonstrates the sensitivity to a reasonably possible change in the RMB exchange rates as compared to United States dollars. Hong Kong dollars, Euro, New Zealand dollars and Danish Krone with all other variables held constant, of the Group's profit/(loss) before tax (due to changes in the fair value of monetary assets and liabilities) and equity:

### 53. 財務風險管理目標及政策(續)

### 財務風險管理(續)

### (ii) 外幣風險(續)

下表列示在所有其他變數維持不變的 情況下,人民幣與美元、港元、歐 元、新西蘭元及丹麥克朗的兑換率可 能出現的合理可能變動(因貨幣資產及 負債的公允值變動導致)對本集團稅前 利潤/(虧損)及權益的影響:

|      |       | Increase/<br>(decrease) in<br>RMB rate<br>人民幣匯率<br>上升/(下降)<br>% | Increase/<br>(decrease)<br>in profit/(loss)<br>before tax<br>税前利潤/(虧損)<br>增加/(減少)<br>RMB'000<br>人民幣千元 | Increase/<br>(decrease)<br>in equity<br>權益<br>增加/(減少)<br>RMB'000<br>人民幣千元 |
|------|-------|---|---|---|
| 2016 | 二零一六年 | 5<br>(5)  | 150,872<br>(150,872)  | (122,773)<br>122,773  |
| 2015 | 二零一五年 | 5<br>(5)  | (74,757)<br>74,757  | (79,771)<br>79,771  |

The cash and bank balances, as well as the pledged deposits, of the Group are mainly deposited with stateowned commercial banks in Mainland China.

The majority of the Group's sales are conducted on a cash basis. The Group has implemented policies to ensure that sales of products are made to distributors, who wish to trade on credit terms, with an appropriate credit history which is subject to periodic reviews. Receivable balances are monitored on an ongoing basis and the Group's exposure to bad debts is not significant.

The credit risk of the Group's other financial assets, which comprise deposits and other receivables, arises from default of the counterparty, with a maximum exposure equal to the carrying amounts of these assets.

Except for the above, the Group has no significant concentration of credit risk, with exposure spreading over a number of counterparties.

Further quantitative data in respect of the Group's exposure to credit risk arising from trade receivables are disclosed in note 27 to the financial statements.

### (iii) 信貸風險

本集團的現金及銀行結存及保證金存 款,主要存於中國大陸的國有商業銀

本集團大部分的銷售均按現金基準進 行。本集團已實施政策以確保產品是 售予擁有適當信貸記錄並有意以賒賬 形式進行交易的經銷商,並就其信貸 記錄進行定期的覆檢。本集團一直持 續監察應收款項的結餘,本集團並無 重大壞賬風險。

由於交易方違約產生由按金及其他應 收款項構成的本集團其他金融資產的 信貸風險最高限額相等於此等資產的 賬面值。

除上述者外,本集團的風險涉及多名 對手方,並無重大的集中信貸風險。

有關本集團因應收賬款而須面對的信 貸風險的其他量化數據,披露於財務 報表附註27。



### 53. FINANCIAL RISK MANAGEMENT **OBJECTIVES AND POLICIES** (continued)

Financial risk management (continued)

### (iv) Liquidity risk

The Group closely monitors its liquidity risk by performing periodic reviews and evaluations of its liquidity with regard to the industry characteristics, market conditions, business strategies and changes in the Group's state of affairs and adjusting the current and non-current portions of the Group's debt portfolio on a proper and timely basis. In addition, the Group aims to ensure a continuity of funds and flexibility through the use of various means of financing and by keeping committed credit lines available.

The table below summarises the maturity profile of the Group's financial liabilities at 31 December 2016 based on contractual undiscounted payments.

### 53. 財務風險管理目標及政策(續)

### 財務風險管理(續)

### (iv) 流動性風險

本集團定期會根據行業特點、市場環 境、業務戰略及本集團財務狀況的變 化,對集團的流動性進行檢討及審 視,適當並及時調整本集團負債結構 的即期及非即期部分,以監控流動性 風險。此外,本集團亦透過利用不同 的融資方式及保持一定的承諾信貸額 度以確保資金的連續性及靈活性。

下表載列於二零一六年十二月三十一 日根據合約無折讓付款的本集團金融 負債的到期情況。

|                                |           | On demand<br>按要求<br>RMB'000<br>人民幣千元 | Less than<br>1 year<br>一年以內<br>RMB'000<br>人民幣千元 | 2016<br>二零一六年<br>1 to 5 years<br>一至五年<br>RMB'000<br>人民幣千元 | More than<br>5 years<br>五年以上<br>RMB'000<br>人民幣千元 | Total<br>總計<br>RMB'000<br>人民幣千元 |
|--------------------------------|-----------|--------------------------------------|---|---|--|---------------------------------|
| Interest-bearing bank and      | 計息銀行及其他借貸 |                                      |   |   |  |                                 |
| other borrowings               |           | -                                    | 3,107,443                                       | 5,337,436   | 257,718  | 8,702,597                       |
| Other loans                    | 其他貸款      | 52,559                               | -   | -   | -  | 52,559                          |
| Trade and bills payables       | 應付賬款及票據   | -                                    | 5,405,620                                       | -   | -  | 5,405,620                       |
| Financial liabilities included | 計入其他應付款項及 |                                      |   |   |  |                                 |
| in other payables and          | 預提費用的     |                                      |   |   |  |                                 |
| accruals, excluding            | 金融負債,不包括  |                                      |   |   |  |                                 |
| current portion of             | 長期應付款項的   |                                      |   |   |  |                                 |
| long term payables             | 即期部分      | -                                    | 3,824,422                                       | -   | -  | 3,824,422                       |
| Long term payables             | 長期應付款項    | -                                    | 60,733  | 39,088  | -  | 99,821                          |
| Other financial liabilities    | 其他金融負債    | -                                    | -   | 388,157   | 2,216,730  | 2,604,887                       |



### 53. FINANCIAL RISK MANAGEMENT **OBJECTIVES AND POLICIES** (continued)

Financial risk management (continued)

(iv) Liquidity risk (continued)

### 53. 財務風險管理目標及政策(續)

財務風險管理(續)

(iv) 流動性風險(續)

|  |  |                                      |   | 2015<br>二零一五年                            |  |                                 |
|--|--|--------------------------------------|---|--|--|---------------------------------|
|  |  | On demand<br>按要求<br>RMB'000<br>人民幣千元 | Less than<br>1 year<br>一年以內<br>RMB'000<br>人民幣千元 | 1 to 5 years<br>一至五年<br>RMB'000<br>人民幣千元 | More than<br>5 years<br>五年以上<br>RMB'000<br>人民幣千元 | Total<br>總計<br>RMB'000<br>人民幣千元 |
| Interest-bearing bank and  | 計息銀行及其他借貸  |                                      |   |  |  |                                 |
| other borrowings   |  | _                                    | 6,150,899                                       | 5,014,296                                | _  | 11,165,195                      |
| Other loans  | 其他貸款   | 43,915                               | -   | -  | -  | 43,915                          |
| Trade and bills payables Financial liabilities included in other payables and accruals, excluding current portion of | 應付賬款及票據<br>計入其他應付款項及<br>預提費用的<br>金融負債,不包括<br>長期應付款項的 | -                                    | 4,644,298                                       | -  | -  | 4,644,298                       |
| long term payables   | 即期部分   | _                                    | 3,158,554                                       | _  | _  | 3,158,554                       |
| Long term payables   | 長期應付款項   | -                                    | 74,874  | 75,327                                   | -  | 150,201                         |
| Other financial liabilities  | 其他金融負債   | -                                    | -   | 860,363                                  | 2,478,620  | 3,338,983                       |



### 53. FINANCIAL RISK MANAGEMENT **OBJECTIVES AND POLICIES** (continued)

Financial risk management (continued)

### Equity price risk

Equity price risk is the risk that the fair values of equity securities decrease as a result of changes in the levels of equity indices and the value of individual securities. The Group was exposed to equity price risk arising from individual equity investments classified as equity investments (note 25) as at 31 December 2016.

The following table demonstrates the sensitivity to every 5% change in the fair values of the equity investments, with all other variables held constant and before any impact on tax, based on their carrying amounts at the end of the reporting period. For the purpose of this analysis, for the equity investments, the impact is deemed to be on the financial assets revaluation reserve and no account is given for factors such as impairment which might impact the consolidated statement of profit or loss.

### 53. 財務風險管理目標及政策(續)

### 財務風險管理(續)

### (v) 股本價格風險

股本價格風險為股票指數水平及個別 證券價值變動導致股本證券公允值 下降的風險。於二零一六年十二月 三十一日,本集團面對的股本價格風 險來自分類為股本投資(附註25)的個 別股本投資。

下表顯示在其他所有可變因素維持不 變且未計入任何税務影響的情況下, 股本投資公允值每變動變動5%時的敏 感度,乃按股本投資於報告期末的賬 面值計算。就本分析而言,對於股本 投資,視為對金融資產重估儲備造成 影響,並無計及可能影響綜合損益表 的因素,例如減值。

| 2016<br>二零一六年                       |          | amount<br>of equity<br>investments<br>股本投資的賬面值<br>RMB'000<br>人民幣千元             | Change in<br>equity<br>股本變動<br>RMB'000<br>人民幣千元 |
|-------------------------------------|----------|--|---|
| Hong Kong listed equity investments | 香港上市股本投資 | 597,595  | 29,880  |
| 2015<br>二零一五年                       |          | Carrying<br>amount<br>of equity<br>investments<br>股本投資的賬面值<br>RMB'000<br>人民幣千元 | Change in<br>equity<br>股本變動<br>RMB'000<br>人民幣千元 |
| Hong Kong listed equity investments | 香港上市股本投資 | 503,224  | 25,161  |



### 53. FINANCIAL RISK MANAGEMENT **OBJECTIVES AND POLICIES** (continued)

### Capital management

The primary objectives of the Group's capital management are to safeguard the Group's ability to continue as a going concern and to maintain healthy capital ratios in order to support its business and maximise shareholders' value.

The Group manages its capital structure and makes adjustments to it in light of changes in economic conditions and the risk characteristics of the underlying assets. To maintain or adjust the capital structure, the Group may adjust the dividend payment to shareholders, return capital to shareholders or issue new shares. No changes were made in the objectives, policies or processes for managing capital during the years ended 31 December 2016 and 31 December 2015.

The Group monitors capital using a gearing ratio, which is net debt divided by the capital plus net debt. Net debt includes interest-bearing bank and other borrowings, trade and bills payables, other payables and accruals, other loans, long term payables and other non-current financial liabilities, less cash and bank balances and long term time deposits, and excludes disposal groups. Capital represents equity attributable to owners of the Company. The gearing ratios as at the end of reporting periods were as follows:

### 53. 財務風險管理目標及政策(續)

### 資本管理

本集團資本管理的基本目標乃維持本集團持 續經營的能力及保持穩健的資本比率,以支 持其業務及提高股東價值。

本集團管理其資本架構,並因應經濟環境的 變化及相關資產的風險特徵作出調整。為 維持或調整資本架構,本集團可能會調整派 付予股東的股息、股東的資本回報或發行新 股。於截至二零一六年十二月三十一日及二 零一五年十二月三十一日止年度有關資本管 理的目標、政策或程序並無變動。

本集團以資本負債比率監控資本,資本負債 比率即淨負債除以資本總額加上淨負債之 和。淨負債包括計息銀行及其他借貸、應付 賬款及票據、其他應付款項及預提費用、其 他貸款、長期應付款項,以及其他非流動金 融負債,減現金及銀行結存及長期定期存 款,並不包括處置組。資本指本公司擁有人 應佔權益。於報告期末的資本負債比率如 下:



### 53. FINANCIAL RISK MANAGEMENT **OBJECTIVES AND POLICIES** (continued)

### 53. 財務風險管理目標及政策(續)

Capital management (continued)

資本管理(續)

|   |   | 2016<br>二零一六年<br>RMB'000<br>人民幣千元  | 2015<br>二零一五年<br>RMB'000<br>人民幣千元   |
|---|---|--|---|
| Interest-bearing bank and other borrowings Trade and bills payables Other payables and accruals Other loans Long term payables Other non-current financial liabilities Less: Cash and bank balances Less: Long term time deposits | 計息銀行及其他借貸應付賬款及票據其他應付款項及預提費用其他貸款長期應付款項長期應付款項長地非流動金融負債減:現金及銀行結存減:長期定期存款 | 8,587,580<br>5,405,620<br>6,510,886<br>52,559<br>36,914<br>2,143,378<br>(6,070,078)<br>(1,633,938) | 11,050,262<br>4,644,298<br>4,989,524<br>43,915<br>68,399<br>2,643,936<br>(7,931,237)<br>(1,608,795) |
| Net debt  | 淨負債   | 15,032,921   | 13,900,302  |
| Equity attributable to owners of the Company  | 本公司擁有人應佔權益  | 20,844,913   | 22,136,239  |
| Adjusted capital  | 經調整資本   | 20,844,913   | 22,136,239  |
| Capital and net debt  | 資本與淨負債  | 35,877,834   | 36,036,541  |
| Gearing ratio   | 資本負債比率  | 41.90%   | 38.57%  |





### 54. EVENTS AFTER THE REPORTING PERIOD

As disclosed in note 22 to the financial statements, the Group held 1,347,903,000 shares in China Modern Dairy, representing 25.4% of the issued share capital of China Modern Dairy as at 31 December 2016.

On 7 February 2017, the Group completed the acquisition of 965,465,750 China Modern Dairy shares, with cash consideration of HK\$1,873,003,555, which is equivalent to HK\$1.94 per China Modern Dairy share. As such, up to 7 February 2017, the Group owned an aggregate of 2,313,368,750 China Modern Dairy shares, representing approximately 37.7% of the issued share capital of China Modern Dairy. Accordingly, the Group made a conditional mandatory cash offer (i) for all the issued China Modern Dairy shares (other than those already owned or agreed to be acquired by the Group), and (ii) for cancellation of all outstanding China Modern Dairy options (the "Cash Offer") on 14 February 2017.

On the final closing date of the Cash Offer on 21 March 2017, taking into account the valid acceptances in respect of 1,442,400,662 China Modern Dairy shares, the Group would hold an aggregate of 3,755,769,412 China Modern Dairy shares (representing approximately 61.3% of the issued share capital of China Modern Dairy as of 21 March 2017.

Further details of the above transactions were included in the Company's announcement dated 4 January 2017, 25 January 2017, 7 February 2017, 14 February 2017, 7 March 2017 and 21 March 2017, respectively.

### 54. 報告期後事項

誠如財務報表附註22所披露,於二零 一六年十二月三十一日,本集團持有 1,347,903,000股中國現代牧業股份,相當 於中國現代牧業已發行股本25.4%。

二零一十年二月十日,本集團完成收購 965,465,750股中國現代牧業股份,現金 代價為1,873,003,555港元,相當於每股 中國現代牧業股份1.94港元。因此,直至 二零一七年二月七日,本集團擁有合共 2,313,368,750股中國現代牧業股份,相當 於中國現代牧業已發行股本約37.7%。因 此,本集團於二零一七年二月十四日就(i)收 購全部已發行中國現代牧業股份(本集團已 擁有或同意收購的股份除外);及(ii)註銷所 有尚未行使的中國現代牧業購股權提出有條 件強制性現金要約(「現金要約」)。

於現金要約最後截止日期二零一七年三月 二十一日,鑒於已就1.442.400.662股中國 現代牧業股份接獲有效接納,本集團將持有 合共3,755,769,412股中國現代牧業股份(相 當於截至二零一七年三月二十一日中國現代 牧業已發行股本約61.3%)。

有關上述交易詳情載於本公司日期為二零 一七年一月四日、二零一七年一月二十五 日、二零一七年二月七日、二零一七年二月 十四日、二零一七年三月七日及二零一七年 三月二十一日的公告。



### 55. STATEMENT OF FINANCIAL POSITION OF THE COMPANY 55. 本公司財務狀況表

Information about the statement of financial position of the Company at the end of the reporting period is as follows:

報告期末有關本公司財務狀況表的資料如 下:

|   |  | <b>2016</b><br>二零一六年<br>RMB'000<br>人民幣千元              | 2015<br>二零一五年<br>RMB'000<br>人民幣千元                     |
|---|--|---|---|
| NON-CURRENT ASSETS Property, plant and equipment Loans to a subsidiary Investments in subsidiaries Investments in an associate Non-current financial assets | 非流動資產物業、廠房及設備應收一間子公司貸款於子公司的投資於一間聯營公司的投資非流動金融資產         | 288<br>1,941,087<br>13,410,180<br>2,980,538<br>78,592 | 376<br>1,817,983<br>12,559,704<br>2,791,512<br>89,484 |
| Total non-current assets  | 總非流動資產   | 18,410,685  | 17,259,059  |
| CURRENT ASSETS Derivative financial instruments Prepayments, deposits and other receivables Pledged deposits Cash and bank balances                         | 流動資產<br>衍生金融工具<br>預付款、按金及其他應收款項<br>保證金存款<br>現金及銀行結存    | 32,935<br>3,909,106<br>11,366<br>1,178,735            | 3,835,706<br>12,182<br>2,149,968                      |
| Total current assets  | 總流動資產  | 5,132,142   | 5,997,856   |
| CURRENT LIABILITIES Loans from subsidiaries Other payables and accruals Interest-bearing bank and other borrowings Derivative financial instruments         | 流動負債<br>來自子公司的貸款<br>其他應付款項及預提費用<br>計息銀行及其他借貸<br>衍生金融工具 | 2,996,934<br>265,624<br>-<br>-                        | 3,142,154<br>121,267<br>2,485,890<br>3,160            |
| Total current liabilities   | 總流動負債  | 3,262,558   | 5,752,471   |
| NET CURRENT ASSETS  | 淨流動資產  | 1,869,584   | 245,385   |
| TOTAL ASSETS LESS CURRENT<br>LIABILITIES  | 總資產減流動負債   | 20,280,269  | 17,504,444  |
| NON-CURRENT LIABILITIES Loans from a subsidiary Interest-bearing bank and other borrowings  | <b>非流動負債</b><br>來自一間子公司的貸款<br>計息銀行及其他借貸                | 2,272,856<br>4,827,997                                | -<br>4,515,307  |
| Total non-current liabilities   | 總非流動負債   | 7,100,853   | 4,515,307   |
| NET ASSETS  | 淨資產  | 13,179,416  | 12,989,137  |
| EQUITY Issued capital Treasury shares held under share award scheme Reserves  | 權益<br>股本<br>股票獎勵計劃下持有的<br>庫存股份<br>儲備                   | 357,374<br>(432,678)<br>13,254,720                    | 357,262<br>(415,762)<br>13,047,637                    |
| TOTAL EQUITY  | 總權益  | 13,179,416  | 12,989,137  |
|   |  |   |   |

Ma Jianping 馬建平 Director 董事

Jeffrey, Minfang Lu 盧敏放 Director 董事





### 55. STATEMENT OF FINANCIAL POSITION OF 55. 本公司財務狀況表(續) THE COMPANY (continued)

Note:

附註:

A summary of the Company's reserves is as follows:

本公司儲備如下:

|   |   | Share premium 股份溢價 RMB'000 人民幣千元 | Contributed<br>surplus<br>實繳盈餘<br>RMB'000<br>人民幣千元<br>Note (a)<br>附註(a) | Foreign<br>currency<br>translation<br>differences<br>貨幣<br>換算儲備<br>RMB'000<br>人民幣千元 | Financial<br>assets<br>revaluation<br>reserve<br>金融資產<br>重估儲備<br>RMB'000<br>人民幣千元 | Retained<br>earnings<br>保留利潤<br>RMB'000<br>人民幣千元 | Share option reserve/ share award reserve 股權儲備/股份獎勵儲備 RMB'000 人民幣千元 | Total<br>總計<br>RMB'000<br>人民幣千元 |
|---|---|----------------------------------|---|---|---|--|---|---------------------------------|
| At 1 January 2015   | 於二零一五年一月一日  | 14,249,796                       | 387,574   | (1,424,877)   | (266,110)   | (127,415)  | 217,741   | 13,036,709                      |
| Loss for the year Other comprehensive loss for the year: Changes in fair value of equity investments designated at fair value through other | 本年虧損<br>本年其他全面虧損:<br>指定為以公允值計量<br>且其變動計入其他<br>全面收益的股本 | -                                | -   | -   | -   | (15,568)   | -   | (15,568)                        |
| comprehensive income,<br>net of tax<br>Exchange differences between   | 投資的公允值變動,<br>扣除税項<br>功能貨幣及呈報貨幣的<br>匯兑差額               | -                                | -   | -   | (13,802)  | -  | -   | (13,802)                        |
| functional currency and presentation currency   | <b>匹</b> 兄左祖  | -                                | -   | 764,459   | -   | -  | -   | 764,459                         |
| Total comprehensive loss  | * 年入而彰岩總姫   |                                  |   |   |   |  |   |                                 |
| Total comprehensive loss for the year   | 本年全面虧損總額  | _                                |   | 764,459   | (13,802)  | (15,568)   | _   | 735,089                         |
| Bonus issue   | 發行紅股  | (160,687)                        | _   | -   | (10,002)  | (10,000)   | _   | (160,687)                       |
| Shares issued under equity-settled  |   | (100,001)                        |   |   |   |  |   | (100,001)                       |
| share option arrangements   | 安排發行股份  | 64,771                           | _   | _   | _   | _  | _   | 64,771                          |
| Equity-settled share option   | 以股份支付的購股權安排   | ,                                |   |   |   |  |   | ,                               |
| arrangements  |   | -                                | -   | -   | -   | -  | (69,359)  | (69,359)                        |
| Transfer of share option reserve  | 行使購股權時轉出  |                                  |   |   |   |  |   |                                 |
| upon exercise of share options  | 購股權儲備   | 6,601                            | -   | -   | -   | -  | (6,601)   | -                               |
| Shares vested under share   | 根據股票獎勵計劃  |                                  |   |   |   |  |   |                                 |
| award scheme  | 歸屬的股份   | 25,258                           | -   | -   | -   | -  | (26,084)  | (826)                           |
| Share award scheme  | 股票獎勵計劃  | -                                | -   | -   | -   | -  | (11,137)  | (11,137)                        |
| Dividends paid/payable to   | 已派付/應派付本公司  |                                  |   |   |   |  |   |                                 |
| owners of the Company   | 擁有人股息   | (546,923)                        | -   | -   | -   | -  | -   | (546,923)                       |
| At 31 December 2015   | 於二零一五年十二月三十一日   | 13,638,816                       | 387,574   | (660,418)   | (279,912)   | (142,983)  | 104,560   | 13,047,637                      |



### 55. STATEMENT OF FINANCIAL POSITION OF 55. 本公司財務狀況表(續) THE COMPANY (continued)

Note: (continued) 附註:(續)

A summary of the Company's reserves is as follows: (continued) 本公司儲備如下:(續)

|   |   | Share<br>premium<br>股份溢價<br>RMB'000<br>人民幣千元 | Contributed<br>surplus<br>實繳盈餘<br>RMB'000<br>人民幣千元<br>Note (a)<br>附註(a) | Foreign<br>currency<br>translation<br>differences<br>貨幣<br>換算儲備<br>RMB'000<br>人民幣千元 | Financial<br>assets<br>revaluation<br>reserve<br>金融資產<br>重估儲備<br>RMB'000<br>人民幣千元 | Retained<br>earnings<br>保留利潤<br>RMB'0000<br>人民幣千元 | Share option reserve/share award reserve 股權儲備/股份獎勵儲備RMB'000人民幣千元 | Total<br>總計<br>RMB'000<br>人民幣千元 |
|---|---|--|---|---|---|---|--|---------------------------------|
| At 1 January 2016   | 於二零一六年一月一日  | 13,638,816                                   | 387,574   | (660,418)   | (279,912)   | (142,983)   | 104,560  | 13,047,637                      |
| Loss for the year Other comprehensive loss for the year: Changes in fair value of equity investments designated at fair value through other | 本年虧損<br>本年其他全面虧損:<br>指定為以公允值計量<br>且其變動計入其他<br>全面收益的股本 | -  | -   | -   | -   | (32,116)  | -  | (32,116)                        |
| comprehensive income,<br>net of tax<br>Exchange differences between<br>functional currency and  | 投資的公允值變動,<br>扣除税項<br>功能貨幣及呈報貨幣的<br>匯兑差額               | -  | -   | -   | (10,892)  | -   | -  | (10,892)                        |
| presentation currency   |   | -  | -   | 846,285   | -   | -   | -  | 846,285                         |
| Total comprehensive income/(loss) for the year Shares issued under equity-settled   | 年度全面收益/(虧損)總額 根據以股份支付的購股權                             | -  | -   | 846,285   | (10,892)  | (32,116)  | -  | 803,277                         |
| share option arrangements Transfer of share option reserve  | 安排發行股份<br>行使購股權時轉出                                    | 75,829                                       | -   | -   | -   | -   | -  | 75,829                          |
| upon exercise of share options  | 購股權儲備   | 10,194                                       | -   | -   | -   | -   | (10,194)   | -                               |
| Share award scheme  | 股票獎勵計劃  | (57.040)                                     | -   | -   | -   | -   | (61,707)   | (61,707)                        |
| Share repurchased and cancelled Dividends paid to owners  | 股份購回及註銷<br>已向本公司擁有人                                   | (57,619)                                     | -   | -   | -   | -   | -  | (57,619)                        |
| of the Company  | 派付股息  | (552,697)                                    | -   | -   | -   | -   | -  | (552,697)                       |
| At 31 December 2016   | 於二零一六年<br>十二月三十一日                                     | 13,114,523                                   | 387,574   | 185,867   | (290,804)   | (175,099)   | 32,659   | 13,254,720                      |





### 55. STATEMENT OF FINANCIAL POSITION OF 55. 本公司財務狀況表(續) THE COMPANY (continued)

Note: (continued)

A summary of the Company's reserves is as follows: (continued)

Note:

(a) The contributed surplus of the Company represents the difference between the then combined net asset value of the subsidiaries acquired pursuant to the group reorganisation and the nominal value of the shares of the Company issued in exchange therefor.

### 56. APPROVAL OF THE FINANCIAL **STATEMENTS**

The financial statements were approved and authorised for issue by the board of directors on 29 March 2017.

附註:(續)

本公司儲備如下:(續)

附註:

本公司的實繳盈餘指根據集團重組所收購 子公司的當時合併資產淨值與本公司為換 取上述合併資產淨值所發行股份的面值間 的差額。

### 56. 批准財務報表

董事會已於二零一七年三月二十九日批准及 授權刊發財務報表。



## **FINANCIAL SUMMARY**

## 財務概要

The following is a summary of the published audited financial statements of China Mengniu Dairy Company Limited (the "Company") and its subsidiaries for the respective years.

下列為中國蒙牛乳業有限公司(「本公司」)及其子 公司於下列各年度已發佈的經審核財務報表概要。

**RESULTS** 業績

|   |                        |            |            | Year ended |            |            |
|---|------------------------|------------|------------|------------|------------|------------|
|   |                        |            |            | 截至止年度      |            |            |
|   |                        | 2016       | 2015       | 2014       | 2013       | 2012       |
|   |                        | 二零一六年      | 二零一五年      | 二零一四年      | 二零一三年      | 二零一二年      |
|   |                        | RMB'000    | RMB'000    | RMB'000    | RMB'000    | RMB'000    |
|   |                        | 人民幣千元      | 人民幣千元      | 人民幣千元      | 人民幣千元      | 人民幣千元      |
| Devenue   | 114 3                  | E2 770 220 | 40 000 F16 | E0 040 040 | 40.056.000 | 25 000 000 |
| Revenue   | 收入                     | 53,779,339 | 49,026,516 | 50,049,243 | 43,356,908 | 35,999,990 |
| Profit/(loss) before tax from                         | 來自持續經營業務的              | (464 206)  | 0.000.170  | 0.150.000  | 0.004.500  | 1 700 060  |
| continuing operations                                 | 税前利潤/(虧損)              | (461,386)  | 3,030,170  | 3,150,008  | 2,204,503  | 1,733,863  |
| Income tax expense                                    | 所得税支出                  | (351,379)  | (510,038)  | (459,292)  | (366,713)  | (245,476)  |
| Profit/(loss) for the year from continuing operations | 來自持續經營業務的<br>本年利潤/(虧損) | (010 765)  | 2,520,132  | 2,690,716  | 1,837,790  | 1,488,387  |
| Profit/(loss) for the year from                       | 來自已終止經營業務的             | (812,765)  | 2,020,132  | 2,090,710  | 1,037,790  | 1,400,301  |
| discontinued operation                                | 本年利潤/(虧損)              |            | 122        | (63)       | 24,198     | 429        |
| Profit/(loss) for the year                            | 本年利潤/(虧損)              | (812,765)  | 2,520,254  | 2,690,653  | 1,861,988  | 1,488,816  |
| Attributable to:                                      | 以下各方應佔:                | (012,703)  | 2,020,204  | 2,090,000  | 1,001,900  | 1,400,010  |
| Owners of the Company                                 | 本公司擁有人                 | (751,155)  | 2,367,291  | 2,350,803  | 1,630,925  | 1,303,101  |
| Non-controlling interests                             | 非控股股東權益                | (61,610)   | 152,963    | 339,850    | 231,063    | 185,715    |
| Proposed dividend                                     | 擬派股息                   | 349,327    | 549,357    | 548,406    | 367,053    | 282,917    |
| Earnings/(loss) per share                             | 本公司普通股擁有人              | 0.0,02.    | 0.10,001   | 0 10, 100  | 001,000    | 202,011    |
| attributable to ordinary equity                       | 應佔每股盈利/                |            |            |            |            |            |
| holders of the Company                                | (虧損)(人民幣)              |            |            |            |            |            |
| (RMB) (note (i))                                      | (附註(i))                |            |            | Restated   | Restated   | Restated   |
| For profit/(loss) for the year                        | 本年利潤/(虧損)              |            |            | 經重述        | 經重述        | 經重述        |
| – Basic   | 一基本                    | (0.193)    | 0.609      | 0.605      | 0.452      | 0.369      |
| - Diluted   | - 攤薄                   | (0.193)    | 0.607      | 0.602      | 0.448      | 0.369      |
|   |                        | ,          |            |            |            |            |





### Financial Summary 財務概要

### **ASSETS, LIABILITIES AND EQUITY**

### 資產、負債及權益

At 31 December

|                                  |         | 於十二月三十一日   |            |            |            |            |
|----------------------------------|---------|------------|------------|------------|------------|------------|
|                                  |         | 2016       | 2015       | 2014       | 2013       | 2012       |
|                                  |         | 二零一六年      | 二零一五年      | 二零一四年      | 二零一三年      | 二零一二年      |
|                                  |         | RMB'000    | RMB'000    | RMB'000    | RMB'000    | RMB'000    |
|                                  |         | 人民幣千元      | 人民幣千元      | 人民幣千元      | 人民幣千元      | 人民幣千元      |
|                                  |         |            |            |            |            |            |
| Total assets                     | 總資產     | 49,124,427 | 50,652,541 | 47,080,792 | 40,339,396 | 20,915,894 |
| Total liabilities                | 總負債     | 23,620,699 | 24,037,387 | 22,587,919 | 22,328,258 | 7,794,787  |
| Equity attributable to owners of | 本公司擁有人  |            |            |            |            |            |
| the Company                      | 應佔權益    | 20,844,913 | 22,136,239 | 21,489,400 | 15,360,918 | 12,489,245 |
| Non-controlling interests        | 非控股股東權益 | 4,658,815  | 4,478,915  | 3,003,473  | 2,650,220  | 631,862    |

### Note:

(i) The calculation basis for the earnings/(loss) per share attributable to ordinary equity holders of the Company is set out in note 14 to the consolidated financial statements.

### 附註:

本公司普通股擁有人應佔每股盈利/(虧損)的計 算基準載於綜合財務報表附註14。





## 只爲點滴幸福

# China Mengniu Dairy Company Limited 中國蒙牛乳業有限公司\*

(Incorporated in the Cayman Islands with limited liability)
(於開曼群島註冊成立之有限公司)

Stock Code 股份代號:2319

www.mengniu.com.cn

